WEBSITE

Dated: September 28, 2023

Please read Section 32 of the Companies Act, 2013 (This Draft Red Herring Prospectus will be updated upon filing with the RoC) 100% Book Built Offer



(Please scan this QR code to view this Draft Red Herring Prospectus)

REGISTERED AND CORPORATE OFFICE



**CONTACT PERSON** 



**EMAIL AND TELEPHONE** 

#### POPULAR VEHICLES AND SERVICES LIMITED

CORPORATE IDENTITY NUMBER: U50102KL1983PLC003741

Kuttukaran Centre, Mamangalam, Cochin,		n, Cochin,	Varun T.V.,		Email: cs@popularv.com	www.popularmaruti.com
Ernaku	ılam 682 025, Kerala,	India Com	Company Secretary and Compliance Officer		Tel: +91 484 2341 134	
	THE PROMOTERS OF OUR COMPANY ARE JOHN K. PAUL, FRANCIS K. PAUL AND NAVEEN PHILIP					HILIP
	DETAILS OF THE OFFER					
TYPE	SIZE OF FRESH	SIZE OF OFFER	TOTAL OFFER	ELIGIBIL	ITY AND SHARE RESERVATION A	MONG QIB, NIB, RIB AND
	ISSUE	FOR SALE	SIZE		ELIGIBLE EMPLOYE	
Fresh Issue and	Up to [●] Equity	Up to 14,275,401	Up to [●] Equity	The Offer is being	made pursuant to Regulation 6(1) of the	e Securities and Exchange Board of
Offer for Sale	Shares aggregating	Equity Shares	Shares aggregating		pital and Disclosure Requirements) Reg	
	up to ₹2,500.00	aggregating up to	up to ₹[•] million		ns") as our Company fulfils the require	
	million	₹[•] million			lations. For further details, see "Other R	
				– Eligibility for the	e Offer" on page 356. For details in relati	on to share reservation among QIBs,

NIBS, RIBS and Eligible Employees, see "Offer Structure" on page 373.

DETAILS OF THE SELLING SHAREHOLDER, OFFER FOR SALE AND WEIGHTED AVERAGE COST OF ACQUISITION

NAME OF SELLING

TYPE

NUMBER OF EQUITY SHARES OFFERED/ AMOUNT
SHAREHOLDER

(₹ IN MILLION)

NEGHTED AVERAGE COST OF
ACQUISITION PER EQUITY SHARE (IN ₹)^

BanyanTree Growth Capital II, LLC | Selling Shareholder | Up to 14,275,401 Equity Shares aggregating to ₹[•] million | 30.47

'As certified by R.G.N. Price & Co., Chartered Accountants, by way of their certificate dated September 28, 2023.

#### RISKS IN RELATION TO THE FIRST OFFER

This being the first public issue of Equity Shares of our Company, there has been no formal market for the Equity Shares. The face value of the Equity Shares is ₹2 each. The Floor Price, Cap Price and Offer Price as determined by our Company and Selling Shareholder, in consultation with the Book Running Lead Managers ("BRLMs"), in accordance with the SEBI ICDR Regulations, and on the basis of the assessment of market demand for the Equity Shares by way of the Book Building Process, as stated under "Basis for Offer Price" on page 108 should not be considered to be indicative of the market price of the Equity Shares after the Equity Shares are listed. No assurance can be given regarding an active or sustained trading in the Equity Shares nor regarding the price at which the Equity Shares will be traded after listing.

#### **GENERAL RISK**

Investments in equity and equity-related securities involve a degree of risk and Bidders should not invest any funds in the Offer unless they can afford to take the risk of losing their entire investment. Bidders are advised to read the risk factors carefully before taking an investment decision in the Offer. For taking an investment decision, Bidders must rely on their own examination of our Company and the Offer, including the risks involved. The Equity Shares in the Offer have neither been recommended, nor approved by the Securities and Exchange Board of India ("SEBI"), nor does SEBI guarantee the accuracy or adequacy of the contents of this Draft Red Herring Prospectus. Specific attention of the investors is invited to "Risk Factors" on page 26.

### COMPANY'S AND SELLING SHAREHOLDERS' ABSOLUTE RESPONSIBILITY LISTING

Our Company, having made all reasonable inquiries, accepts responsibility for and confirms that this Draft Red Herring Prospectus contains all information with regard to our Company and the Offer, which is material in the context of the Offer, that the information contained in this Draft Red Herring Prospectus is true and correct in all material aspects and is not misleading in any material respect, that the opinions and intentions expressed herein are honestly held and that there are no other facts, the omission of which makes this Draft Red Herring Prospectus as a whole or any of such information or the expression of any such opinions or intentions misleading in any material respect. The Selling Shareholder accepts responsibility for and confirms only the statements made by it in this Draft Red Herring Prospectus to the extent of information specifically pertaining to itself and its respective portion of the Offered Shares and assumes responsibility that such statements are true and correct in all material respects and not misleading in any material respect.

The Equity Shares that will be offered through the Red Herring Prospectus are proposed to be listed on BSE Limited ("BSE") and National Stock Exchange of India Limited ("NSE" together with BSE, the "Stock Exchanges"). For the purposes of the Offer, [•] shall be the Designated Stock Exchange.

DETAILS OF BOOK RUNNING LEAD MANAGERS			
NAMES AND LOGOS OF THE BRLMS		CONTACT PERSON	TELEPHONE AND E-MAIL
<b>Ø</b>	ICICI Securities Limited		Tel: +91 22 6807 7100
<b><i>icici</i></b> Securities			E-mail: popular.ipo@icicisecurities.com
<b>∼</b> nuvama	Nuvama Wealth Management Limited (formerly	Lokesh Shah	Tel: +91 22 4009 4400
nuvama	known as Edelweiss Securities Limited)		E-mail: Popular.ipo@nuvama.com
C+NTRUM	Centrum Capital Limited	Sooraj Bhatia/ Tanisha Shetty	Tel: +91 22 4215 9000
CTNIKUM	_		E-mail: popular.ipo@centrum.co.in

REGISTRAR TO THE OFFER			
NAME OF THE REGISTRAR	CONTACT PERSON	EMAIL AND TELEPHONE	
Link Intime India Private Limited	Shanti Gopalakrishnan	E-mail: popularvehicles.ipo@linkintime.co.in Tel: +91 22 810 811 4949	

BID/OFFER PERIOD		
ANCHOR INVESTOR OFFER PERIOD	$[ullet]^{(1)}$	
BID/OFFER OPENS ON	[•]	
BID/OFFER CLOSES ON	[●] <sup>(2)(3)</sup>	

<sup>(1)</sup> Our Company and the Selling Shareholder, in consultation with the BRLMs, may consider participation by Anchor Investors in accordance with the SEBI ICDR Regulations. The Anchor Investor Bid/Offer Period shall be one Working Day prior to the Bid/Offer Opening Date.

<sup>(2)</sup> Our Company and the Selling Shareholder, in consultation with the BRLMs, may consider closing the Bid/ Offer Period for QIBs one Working Day prior to the Bid/ Offer Closing Date in accordance with the SEBI ICDR Regulations.

<sup>(3)</sup> The UPI mandate end time and date shall be at 5:00 p.m. on Bid/Offer Closing Day.

(This page is intentionally left blank)

(This Draft Red Herring Prospectus will be updated upon filing with the RoC) 100% Book Built Offer



#### POPULAR VEHICLES AND SERVICES LIMITED

Our Company was originally incorporated as Popular Vehicles and Services Limited on July 5, 1983 at Kochi, Ernakulam, Kerala, India as a public limited company under the Companies Act, 1956 and received its certificate for commencement of business on July 14, 1983. Our Company was converted to a private limited company pursuant to a special resolution passed by our Shareholders at the Extraordinary General Meeting ("EGM") held on December 29, 2014 and the name of our Company was changed to Popular Vehicles and Services Private Limited. A fresh certificate of incorporation consequent upon conversion of our Company to a private limited company was subsequently converted into a public limited company pursuant to a special resolution passed by our Shareholders at the EGM held on June 11, 2018 and the name of our Company was changed to Popular Vehicles and Services Limited. A fresh certificate of incorporation consequent upon conversion of our Company to a public limited company was subsequently converted into a public limited company to a public limited company was subsequently converted into a public limited company to a public limited company was subsequently converted into a public limited company to a public limited company was subsequently converted into a public limited company to a public limited company was subsequently converted into a public limited company to a public limited company was subsequently converted into a public limited company was subsequently converted into a public limited company to a public limited company was subsequently converted into a

Registered and Corporate Office: Kuttukaran Centre, Mamangalam, Cochin, Ernakulam 682 025, Kerala, India; Tel: +91 484 2341 134 Website: www.popularmaruti.com; Contact Person: Varun T.V., Company Secretary and Compliance Officer; E-mail: cs@popularv.com Corporate Identity Number: U50102KL1983PLC003741

THE PROMOTERS OF OUR COMPANY ARE JOHN K. PAUL, FRANCIS K. PAULAND NAVEEN PHILIP
INITIAL PUBLIC OFFER OF UP TO [♠] EQUITY SHARES OF FACE VALUE OF ₹2 EACH ("EQUITY SHARES") OF POPULAR VEHICLES AND SERVICES LIMITED ("COMPANY") FOR CASH AT A
PRICE OF ₹(♠] PER EQUITY SHARE (INCLUDING A SHARE PREMIUM OF ₹(♠) PER EQUITY SHARE) ("OFFER PRICE") AGGREGATING UP TO ₹(♠) MILLION COMPRISING A FRESH ISSUE OF
UP TO [♠] EQUITY SHARES AGGREGATING UP TO ₹2,500.00 MILLION BY OUR COMPANY ("FRESH ISSUE") AND AN OFFER FOR SALE OF UP TO 14,275,401 EQUITY SHARES AGGREGATING
UP TO ₹(♠) MILLION BY BANYANTREE GROWTH CAPITAL II, LLC (THE "SELLING SHAREHOLDER") AND SUCH EQUITY SHARES OFFERED BY THE SELLING SHAREHOLDER ("OFFER FOR

UP TO ₹|•| MILLION BY BANYANTREE GROWTH CAPITAL II, LLC (THE "SELLING SHAREHOLDER") AND SUCH EQUITY SHARES OFFERED BY THE SELLING SHAREHOLDER ("OFFER FOR SALE", AND TOGETHER WITH THE FRESH ISSUE, THE "OFFER").

OUR COMPANY AND THE SELLING SHAREHOLDER IN CONSULTATION WITH THE BRLMS, MAY CONSIDER A FURTHER ISSUE OF SPECIFIED SECURITIES, INCLUDING BY WAY OF A PRIVATE PLACEMENT TO ANY PERSON(S) OF UP TO |•| EQUITY SHARES AGGREGATING UP TO ₹500.00 MILLION, AT ITS DISCRETION, PRIOR TO THE FILING OF THE RED HERRING PROSPECTUS WITH THE ROC ("PRE-IPO PLACEMENT"). IF THE PRE-IPO PLACEMENT IS COMPLETED, THE FRESH ISSUE SIZE WILL BE REDUCED TO THE EXTENT OF SUCH PRE-IPO PLACEMENT, SUBJECT TO THE MINIMUM OFFER CONSTITUTING AT LEAST |•| % OF THE POST-OFFER PAID-UP EQUITY SHARE CAPITAL OF OUR COMPANY IN COMPLIANCE WITH RULE 19(2)(B) OF THE SECURITIES CONTRACTS (REGULATION) RULES, 1957, AS AMENDED.

THE OFFER INCLUDES A RESERVATION OF UP TO |•| EQUITY SHARES, AGGREGATING UP TO ₹|•| MILLION (CONSTITUTING UP TO |•| % OF THE POST-OFFER PAID-UP EQUITY SHARE CAPITAL), FOR SUBSCRIPTION BY ELIGIBLE EMPLOYEES ("EMPLOYEE RESERVATION PORTION"). OUR COMPANY AND THE SELLING SHAREHOLDER IN CONSULTATION WITH THE BRLMS MAY OFFER A DISCOUNT OF UP TO |•| % OF THE OFFER PRICE (EQUITALENT TO ₹|•| PER EQUITY SHARE). TO ELIGIBLE EMPLOYEE BIDDING IN THE EMPLOYEE RESERVATION PORTION ("EMPLOYEE BIDDING IN THE EMPLOYEE RESERVATION PORTION"). BEREINAFTER REFERRED TO AS THE "NET OFFER". THE OFFER AND THE NET OFFER SHALL CONSTITUTE |•| % AND |•| %, RESPECTIVELY, OF THE POST-OFFER PAID-UP EQUITY SHARE CAPITAL OF OUR COMPANY.

OUR COMPANY.

THE FACE VALUE OF EQUITY SHARES IS ₹2 EACH. THE OFFER PRICE IS [•] TIMES THE FACE VALUE OF THE EQUITY SHARES. THE PRICE BAND, EMPLOYEE DISCOUNT AND THE MINIMUM BID LOT SHALL BE DECIDED BY OUR COMPANY AND THE SELLING SHAREHOLDER IN CONSULTATION WITH THE BRLMS AND WILL BE ADVERTISED IN ALL EDITIONS OF [•], AN ENGLISH NATIONAL DAILY NEWSPAPER, ALL EDITIONS OF [•], A HINDI NATIONAL DAILY NEWSPAPER, ALL EDITIONS OF [•], A HINDI NATIONAL DAILY NEWSPAPER AND DAILY NEWSPAPER (MALAYALAM BEING THE REGIONAL LANGUAGE OF KERALA, WHERE OUR REGISTERED AND CORPORATE OFFICE IS LOCATED) EACH WITH WIDE CIRCULATION, AT LEAST TWO WORKING DAYS PRIOR TO THE BID/ OFFER OPENING DATE AND SHALL BE MADE AVAILABLE TO BSE LIMITED ("BSE") AND NATIONAL STOCK EXCHANGES") FOR THE PURPOSE OF UPLOADING ON THEIR RESPECTIVE WEBSITES IN ACCORDANCE WITH THE SEBI LOR REGULATIONS.

In case of any revision in the Price Band, the Bid/ Offer Period will be extended by at least three additional Working Days after such revision in the Price Band, subject to the Bid/ Offer Period not exceeding 10 Working Days. In cases of force majeure, banking strike or similar circumstances, our Company and the Selling Shareholder may, in consultation with the BRLMs, for reasons to be recorded in writing, extend the Bid/ Offer Period for a minimum of three Working Days, subject to the Bid/ Offer Period not exceeding 10 Working Days. Any revision in the Price Band and the revised Bid/ Offer Period, if applicable, shall be widely disseminated by notification to the Stock Exchanges, by issuing a public notice, and also by indicating the change on the respective websites of the BRLMs and at the terminals of the Syndicate Members and by intimation to Self-Certified Syndicate Banks ("SCSBs"), the Designated Intermediaries and the Sponsor Banks, as applicable.

the Designated Intermediaries and the Sponsor Banks, as applicable.

This Offer is being made in terms of Rule 19(2)(b) of the SCER read with Regulation 31 of the SEBI ICDR Regulations. The Offer is being made through the Book Building Process and is in compliance with Regulation 6(1) of the SEBI ICDR Regulations wherein in terms of Regulation 32(1) of the SEBI ICDR Regulations, not more than 50% of the Net Offer shall be available for allocation on a proportionate basis to Qualified Institutional Buyers ("QIBs", and such portion, the "QIB Portion") provided that our Company and the Selling Shareholder in consultation with the BRLMs, may allocate up to 60% of the QIB Portion to Anchor Investors on a discretionary basis in accordance with the SEBI ICDR Regulations ("Anchor Investor Portion," of which at least one-third shall be available for allocation to domestic Mutual Funds, subject to valid Bids being received from domestic Mutual Funds are above the Anchor Investor Allocation Price. In the event of under-subscription or non-lalocation in the Anchor Investors Portion, the balance Equity Shares shall be added to the Net QIB Portion Furdal Portion shall be available for allocation on a proportionate basis to all QIB Bidders (other than Anchor Investors) including Mutual Funds, subject to valid Bids being received at or above the Offer Price. However, if the aggregate demand from Mutual Funds is less than 5% of the QIB Portion, the balance Equity Shares shall be added to the remaining QIB Portion for proportionate allocation to QIBs. Further, not less than 15% of the Net Offer shall be available for allocation to Non-Institutional Bidders out of which (a) one-third of such portion shall be reserved for applicants with application size of more than ₹1.00 million, provided that the unsubscribed portion in either of such sub-categories may be allocated to applicants in the other sub-category of Non-Institutional Bidders and not less than 35% of the Net Offer shall be available for allocation to Retail Individual B the Offer through the ASBA process. For details, see "Offer Procedure" on page 377.

#### RISKS IN RELATION TO THE FIRST OFFER

This being the first public issue of Equity Shares of our Company, there has been no formal market for the Equity Shares. The face value of the Equity Shares is ₹2 each. The Floor Price, Cap Price and Offer Price as determined by our Company and the Selling Shareholder in consultation with the BRLMs, in accordance with the SEBI ICDR Regulations, and on the basis of assessment of market demand for the Equity Shares by way of the Book Building Process, as stated in "Basis for Offer Price" on page 108 should not be considered to be indicative of the market price of the Equity Shares after the Equity Shares are listed. No assurance can be given regarding active or sustained trading in the Equity Shares nor regarding the price at which the Equity Shares will be traded after listing

Investments in equity and equity-related securities involve a degree of risk and Bidders should not invest any funds in the Offer unless they can afford to take the risk of losing their entire investment. Bidders are advised to read the risk factors carefully before taking an investment decision in the Offer. For taking an investment decision, Bidders must rely on their own examination of our Company and the Offer, including the risks involved. The Equity Shares in the Offer have neither been recommended, nor approved by SEBI, nor does SEBI guarantee the accuracy or adequacy of the contents of this Draft Red Herring Prospectus. Specific attention of the Bidders is invited to "Risk Factors" on page 26.

Our Company, having made all reasonable inquiries, accepts responsibility for and confirms that this Draft Red Herring Prospectus contains all information with regard to our Company and the Offer, which is material in the context of the Offer, that the information contained in this Draft Red Herring Prospectus is true and correct in all material aspects and is not misleading in any material respect, that the opinions and infentions expressed herein are honestly held and that there are no other facts, the omission of which makes this Draft Red Herring Prospectus as a whole or any of such information or the expression of any such opinions or intentions misleading in any material respect. The Selling Shareholder accepts responsibility for and confirms only the statements made by it in this Draft Red Herring Prospectus to the extent of information specifically pertaining to itself and its respective portion of the Offered Shares and assumes responsibility that such statements are true and correct in all material respects and not misleading in any material respect

The Equity Shares that will be offered through the Red Herring Prospectus are proposed to be listed on the Stock Exchanges. Our Company has received 'in-principle' approvals from BSE and NSE for the listing of the Equity Shares pursuant to their letters dated [•] and [•], respectively. For the purposes of the Offer, the Designated Stock Exchange shall be [•]. A copy of the Red Herring Prospectus and the Prospectus shall be filed with the RoC in accordance with Sections 32 and 26(4) of the Companies Act, 2013, respectively. For details of the material contracts and documents available for inspection from the date of the Red Herring Prospectus up to the Bid/ Offer Closing Date, see "Material Contracts and Documents for Inspection" on page 404.

	DOOK KUMMING LEAD MANAGERS		REGISTRAR TO THE OFFER
<b>Ficici</b> Securities	nuvama	C#NTRUM	<b>LiNK</b> Intime
ICICI Securities Limited			Link Intime India Private Limited
ICICI Venture House	known as Edelweiss Securities Limited)	Level 9, Centrum House	C-101, 1st Floor, 247 Park
Appasaheb Marathe Marg	801 - 804, Wing A, Building No 3	C.S.T. Road, Vidyanagari Marg	Lal Bahadur Shastri Marg
Prabhadevi	Inspire BKC, G Block, Bandra Kurla Complex,	Kalina, Santacruz (East)	Vikhroli (West)
Mumbai 400 025	Bandra East, Mumbai 400 051	Mumbai 400 098	Mumbai 400 083
Maharashtra, India	Maharashtra, India	Maharashtra, India	Maharashtra, India
Tel: +91 22 6807 7100	Tel: +91 22 4009 4400	Tel: +91 22 4215 9000	Tel: +91 810 811 4949
E-mail: popular.ipo@icicisecurities.com	E-mail: Popular.ipo@nuvama.com	E-mail: popular.ipo@centrum.co.in	E-mail: popularvehicles.ipo@linkintime.co.in
Website: www.icicisecurities.com	Website: www.nuvama.com	Website: www.centrum.co.in	Website: www.linkintime.co.in
Investor Grievance E-mail:	Investor Grievance E-mail:	Investor Grievance E-mail: igmbd@centrum.co.in	Investor Grievance E-mail:
customercare@icicisecurities.com	customerservice.mb@nuvama.com	Contact Person: Sooraj Bhatia/ Tanisha Shetty	popularvehicles.ipo@linkintime.co.in
Contact Person: Harsh Thakkar / Shekher Asnani	Contact person: Lokesh Shah	SEBI Registration No.: INM000010445	Contact Person: Shanti Gopalkrishnan
SEBI Registration No.: INM000011179	SEBI registration no.: INM000013004	_	SEBI Registration No.: INR000004058
BID/ OFFER PERIOD			
BID/ OFFER OPENS ON			](1)
BID/ OFFER CLOSES ON		[●] <sup>(2)(3)</sup>	

- Our Company and the Selling Shareholder, in consultation with the BRLMs, may consider participation by Anchor Investors in accordance with the SEBI ICDR Regulations. The Anchor Investor Bid/ Offer Period shall be one Working Day prior to the Bid/ Offer Opening Date
- Our Company and the Selling Shareholder, in consultation with the BRLMs, may consider closing the Bid/ Offer Period for OIBs one Working Day prior to the Bid/ Offer Closing Date in accordance with the SEBI ICDR Regulatio
- The UPI mandate end time and date shall be at 5:00 p.m. on Bid/Offer Closing Day.

### TABLE OF CONTENTS

SECTION I: GENERAL	1
DEFINITIONS AND ABBREVIATIONS	1
OFFER DOCUMENT SUMMARY	
CERTAIN CONVENTIONS, PRESENTATION OF FINANCIAL, INDUSTRY AND MARKET DATA	
CURRENCY OF PRESENTATION	
FORWARD-LOOKING STATEMENTS	24
SECTION II: RISK FACTORS	26
SECTION III: INTRODUCTION	55
THE OFFER	55
SUMMARY OF RESTATED FINANCIAL INFORMATION	
SUMMARY OF PRO FORMA FINANCIAL INFORMATION	
GENERAL INFORMATION	
CAPITAL STRUCTURE	
OBJECTS OF THE OFFERBASIS FOR OFFER PRICE	
STATEMENT OF SPECIAL TAX BENEFITS	
SECTION IV: ABOUT OUR COMPANY	
INDUSTRY OVERVIEW	
OUR BUSINESSKEY REGULATIONS AND POLICIES	
HISTORY AND CERTAIN CORPORATE MATTERS	
OUR MANAGEMENT	
OUR PROMOTERS AND PROMOTER GROUP	
OUR GROUP COMPANIES	
DIVIDEND POLICY	230
SECTION V: FINANCIAL INFORMATION	231
RESTATED FINANCIAL INFORMATION	231
PRO FORMA FINANCIAL INFORMATION	
OTHER FINANCIAL INFORMATION	
MANAGEMENT'S DISCUSSION AND ANALYSIS OF FINANCIAL CONDITION AND RESULTS	
OPERATIONS	
CAPITALISATION STATEMENTFINANCIAL INDEBTEDNESS	
SECTION VI: LEGAL AND OTHER INFORMATION	
OUTSTANDING LITIGATION AND MATERIAL DEVELOPMENTS	
GOVERNMENT AND OTHER APPROVALSOTHER REGULATORY AND STATUTORY DISCLOSURES	
SECTION VII: OFFER INFORMATION	
TERMS OF THE OFFER	
OFFER STRUCTURE	
OFFER PROCEDURERESTRICTIONS ON FOREIGN OWNERSHIP OF INDIAN SECURITIES	
SECTION VIII: DESCRIPTION OF EQUITY SHARES AND TERMS OF THE ARTICLES OF ASSOCIATION	
SECTION IX: OTHER INFORMATION	
MATERIAL CONTRACTS AND DOCUMENTS FOR INSPECTION	404
DECLADATION	405

#### **SECTION I: GENERAL**

#### **DEFINITIONS AND ABBREVIATIONS**

This Draft Red Herring Prospectus uses certain definitions and abbreviations which, unless the context otherwise indicates or implies, or unless otherwise specified, shall have the meaning as provided below. References to any legislations, acts, regulations, rules, guidelines, circulars, notifications, clarifications, directions, or policies shall be to such legislations, acts, regulations, rules, guidelines, circulars, notifications, clarifications, directions, or policies, as amended, supplemented or reenacted or modified, from time to time, and any reference to a statutory provision shall include any subordinate legislation made from time to time under such provision.

The words and expressions used in this Draft Red Herring Prospectus but not defined herein shall have, to the extent applicable, the same meaning ascribed to such terms under the SEBI ICDR Regulations, the Companies Act, the SEBI Act, the SEBI Listing Regulations, the SCRA, the SCRR, the Depositories Act and the rules and regulations made thereunder.

Notwithstanding the foregoing, the terms used in "Basis for Offer Price", "Statement of Special Tax Benefits", "Industry Overview", "Key Regulations and Policies", "History and Certain Corporate Matters", "Restated Financial Information", "Pro Forma Financial Information", "Financial Indebtedness", "Outstanding Litigation and Material Developments", "Other Regulatory and Statutory Disclosures", "Offer Procedure", "Description of Equity Shares and Terms of Articles of Association" on pages 108, 116, 121, 188, 193, 231, 299, 337, 340, 356, 377 and 397, respectively, shall have the meaning ascribed to such terms in the relevant sections.

#### **General terms**

Term	Description
"our Company", "the Company" or "the Issuer"	Popular Vehicles and Services Limited, a company incorporated under the Companies Act, 1956 and having its Registered and Corporate Office at Kuttukaran Centre, Mamangalam, Cochin, Ernakulam 682 025, Kerala, India
"we", "us" or "our"	Unless the context otherwise indicates or implies, refers to our Company, together with our Subsidiaries, on a consolidated basis

#### **Company related terms**

Term	Description
"Articles of Association" or "Articles" or "AoA"	Articles of association of our Company, as amended from time to time
Audit Committee	The audit committee of our Board, constituted in accordance with the applicable provisions of the Companies Act, 2013 and the SEBI Listing Regulations and as described in "Our Management – Committees of the Board – Audit Committee" on page 212
"Auditors" or "Statutory Auditors"	B S R & Associates LLP, Chartered Accountants, current independent statutory auditors of our Company
"Board" or "Board of Directors"	Board of directors of our Company or a duly constituted committee thereof
Chairman and Non-Executive Independent Director	Chairman of the Board, namely Jacob Kurian, as described in "Our Management" on page 205
"Chief Financial Officer" or "CFO"	Chief Financial Officer of the Company, namely John Verghese, as described in "Our Management" on page 205
Committee(s)	Duly constituted committee(s) of our Board
"Company Secretary and Compliance Officer" or "CS"	Company Secretary and Compliance Officer of the Company, namely Varun T.V., as described in "Our Management – Key Managerial Personnel" on page 221
Corporate Social Responsibility Committee or "CSR Committee"	The corporate social responsibility committee of our Board constituted in accordance with the applicable provisions of the Companies Act, 2013 and as described in "Our Management—Committees of the Board—Corporate Social Responsibility Committee" on page 216
Director(s)	The directors on the Board of our Company, as described in "Our Management" on page 205
Earmarking Agreement	Earmarking agreement entered into amongst our Company, Promoters, BanyanTree and Axis Trustee Services Limited read with the non-disposal undertaking entered into between our Company, Promoters, BanyanTree, Axis Trustee Service Limited and Axis Bank Limited, each dated November 30, 2015, as amended by the amendment agreement dated September 28, 2023
Equity Shares	Equity shares of our Company of face value of ₹2 each
Executive Director(s)	Executive directors of our Company, namely John K. Paul, Francis K. Paul and Naveen Philip, as described in "Our Management" on page 205
Independent Chartered Account	R.G.N. Price & Co., Chartered Accountants
"Independent Director(s)" or "Non-Executive Independent Director(s)"	Independent directors on the Board, as disclosed in "Our Management" on page 205

Term	Description	
IPO Committee	The IPO committee of our Board as described in "Our Management— Committees of the Board - IPO Committee" on page 217	
"Key Managerial Personnel" or "KMP"	Key managerial personnel of our Company in accordance with Section 2(51) of the Companies Act, 2013 and Regulation 2(1)(bb) of the SEBI ICDR Regulations as disclosed in "Our Management – Key Managerial Personnel" on page 221	
KCPL	Kuttukaran Cars Private Limited	
KEPL	Keracon Equipments Private Limited	
KGPL	Kuttukaran Green Private Limited (formerly known as Kuttukaran Pre Owned Cars Private Limited)	
"Managing Director" or "MD"	Managing Director of our Company, namely Naveen Philip, as described in "Our Management" on page 205	
Material Subsidiary(ies)	Together, Popular Mega Motors (India) Private Limited, Vision Motors Private Limited and Popular Auto Dealers Private Limited	
"Memorandum of Association" or "MoA"	Memorandum of association of our Company, as amended from time to time	
"Nomination and Remuneration Committee" or "NRC Committee"	The nomination and remuneration committee of our Company, constituted in accordance with the applicable provisions of the Companies Act, 2013 and the SEBI Listing Regulations and as described in "Our Management—Committees of the Board - Nomination and Remuneration Committee" on page 214	
Non-Executive Director(s)	A director being non-executive and non-independent director on our Board, as described in "Our Management" on page 205	
Non- Executive Nominee Director	Rakesh Kumar Bhutoria, the nominee Director of the Company. For details, see "Our Management" on page 205	
PADL	Popular Auto Dealers Private Limited	
PAWL	Popular Autoworks Private Limited	
PMMIL	Popular Mega Motors (India) Private Limited	
PMPL	Prabal Motors Private Limited	
Promoters	Our promoters, namely, John K. Paul, Francis K. Paul and Naveen Philip	
Promoter Group	Individuals and entities constituting the promoter group of our Company in terms of Regulation 2(1)(pp) of the SEBI ICDR Regulations, as disclosed in "Our Promoters and Promoter Group" on page 225	
Pro Forma Financial Information	The pro forma consolidated financial information of our Company, comprising of pro forma consolidated balance sheet as at March 31, 2023 and pro forma consolidated statement of profit and loss for the years ended March 31, 2023 read with selected explanatory notes thereon.	
	The Pro Forma Financial Information has been prepared by our Company to illustrate the impact of acquisition of KEPL made during the year ended March 31, 2023 and its financial performance for the years ended March 31, 2023 as if the acquisition had taken place at the beginning of the earliest reported year presented	
Registered and Corporate Office	Registered and corporate office of our Company located at Kuttukaran Centre, Mamangalam, Cochin, Ernakulam 682 025, Kerala, India	
"Registrar of Companies" or "RoC"	Registrar of Companies, Kerala at Ernakulam	
Restated Financial Information	The restated consolidated financial information of our Company, comprising of the restated consolidated balance sheet as at March 31, 2023, March 31, 2022 and March 31, 2021, the restated consolidated statements of profit and loss (including other comprehensive income), the restated consolidated statement of changes in equity, the restated consolidated statement of cash flows for the financial years ended March 31, 2023, March 31, 2022 and March 31, 2021, the summary statement of significant accounting policies, the statement of adjustments to restated consolidated financial information and the notes to the restated consolidated financial information prepared in accordance with Ind AS, and restated in accordance with requirements of Section 26 of Part I of Chapter III of Companies Act, the SEBI ICDR Regulations and the Guidance Note on "Reports in Company Prospectuses (Revised 2019)" issued by ICAI, as amended	
Risk Management Committee	The risk management committee of our Board, described in "Our Management - Committees of the Board" on page 216	
"Selling Shareholder" or "BanyanTree"	BanyanTree Growth Capital II, LLC, having its principal office at 48A, Royal Road, Second Floor, Adjacent to Computer Gate, Belle Rose, Mauritius	
"Senior Management Personnel" or "SMP"	Senior management of our Company in accordance with Regulation 2(1)(bbbb) of the SEBI ICDR Regulations, as described in "Our Management – Senior Management Personnel" on page 221	
Shareholder(s)	Shareholders of our Company	
Shareholders' Agreement	Shareholders' agreement dated October 13, 2015 entered into amongst our Company, Promoters and BanyanTree as amended by the (i) deed of amendment executed on November 30, 2015; (ii) letter dated September 5, 2018; and (iii) Waiver Cum Termination Agreement dated September 15, 2023, between our Company, John K. Paul, Francis K. Paul, Naveen Philip and BanyanTree	

Term	Description
Stakeholders' Relationship Committee	The stakeholders' relationship committee of our Company, constituted in accordance with the applicable provisions of the Companies Act, 2013 and the SEBI Listing Regulations and as described in "Our Management—Committees of the Board - Stakeholders' Relationship Committee" on page 215
"Subsidiary" or "Subsidiaries"	The direct and wholly-owned subsidiaries of our Company, namely (i) Keracon Equipments Private Limited; (ii) Kuttukaran Cars Private Limited; (iii) Kuttukaran Green Private Limited (formerly known as Kuttukaran Pre Owned Cars Private Limited); (iv) Popular Auto Dealers Private Limited; (v) Popular Autoworks Private Limited; and (vi) Popular Mega Motors (India) Private Limited; and the step-down subsidiaries of our Company, namely (i) Vision Motors Private Limited; and (ii) Prabal Motors Private Limited
VMPL	Vision Motors Private Limited
Whole-time Director(s)	Whole-time Director of our Company, namely Francis K. Paul and John K. Paul, as described in "Our Management" on page 205

### Offer related terms

Term	Description
Abridged Prospectus	The memorandum containing such salient features of a prospectus as may be specified by SEBI in this regard
Acknowledgement Slip	The slip or document issued by the relevant Designated Intermediary(ies) to a Bidder as proof of registration of the Bid cum Application Form
"Allot" or "Allotment" or "Allotted"	Unless the context otherwise requires, allotment of the Equity Shares pursuant to the Fresh Issue and transfer of Offered Shares pursuant to the Offer for Sale to the successful Bidders
Allotment Advice	A note or advice or intimation of Allotment sent to the successful Bidders who have been or are to be Allotted the Equity Shares after the Basis of Allotment has been approved by the Designated Stock Exchange
Allottee	A successful Bidder to whom the Equity Shares are Allotted
Anchor Investor(s)	A Qualified Institutional Buyer, applying under the Anchor Investor Portion in accordance with the requirements specified in the SEBI ICDR Regulations and the Red Herring Prospectus and who has Bid for an amount of at least ₹100 million
Anchor Investor Allocation Price	Price at which Equity Shares will be allocated to Anchor Investors in terms of the Red Herring Prospectus and the Prospectus, which will be decided by our Company and the Selling Shareholder, in consultation with the BRLMs during the Anchor Investor Bid/Offer Period
Anchor Investor Application Form	Application form used by an Anchor Investor to make a Bid in the Anchor Investor Portion and which will be considered as an application for Allotment in terms of the requirements specified under the SEBI ICDR Regulations and the Red Herring Prospectus and the Prospectus
Anchor Investor Bid/Offer Period	One Working Day prior to the Bid/ Offer Opening Date, on which Bids by Anchor Investors shall be submitted, prior to and after which the Book Running Lead Managers will not accept any Bids from Anchor Investors, and allocation to Anchor Investors shall be completed
Anchor Investor Offer Price	Final price at which the Equity Shares will be Allotted to Anchor Investors in terms of the Red Herring Prospectus and the Prospectus, which price will be equal to or higher than the Offer Price but not higher than the Cap Price.
	The Anchor Investor Offer Price will be decided by our Company and the Selling Shareholder in consultation with the BRLMs
Anchor Investor Pay-in Date	With respect to Anchor Investor(s), the Anchor Investor Bid/ Offer Period, and in the event the Anchor Investor Allocation Price is lower than the Anchor Investor Offer Price, not later than two Working Days after the Bid/ Offer Closing Date
Anchor Investor Portion	Up to 60% of the QIB Portion which may be allocated by our Company and the Selling Shareholder in consultation with the BRLMs, to Anchor Investors on a discretionary basis in accordance with the SEBI ICDR Regulations.
	One-third of the Anchor Investor Portion shall be reserved for domestic Mutual Funds, subject to valid Bids being received from domestic Mutual Funds at or above the Anchor Investor Allocation Price, in accordance with the SEBI ICDR Regulations
"Application Supported by Blocked Amount" or "ASBA"	Application, whether physical or electronic, used by ASBA Bidders to make a Bid and to authorise an SCSB to block the Bid Amount in the ASBA Account and will include applications made by UPI Bidders where the Bid Amount will be blocked by the SCSB upon acceptance of the UPI Mandate Request by UPI Bidders
ASBA Account	The bank account maintained with an SCSB by an ASBA Bidder, as specified in the ASBA Form submitted by ASBA Bidders for blocking the Bid Amount mentioned in the relevant ASBA Form and includes the account of UPI Bidders which is blocked upon acceptance of a UPI Mandate Request in relation to a Bid made by the UPI Bidders
ASBA Bid	A Bid made by an ASBA Bidder
ASBA Bidders	All Bidders except Anchor Investors

Term	Description
ASBA Form	Application form, whether physical or electronic, used by ASBA Bidders to submit Bids, which will be considered as the application for Allotment in terms of the Red Herring Prospectus and the Prospectus
Bankers to the Offer	Collectively, Escrow Collection Bank(s), Public Offer Account Bank(s), Sponsor Bank(s) and Refund Bank(s), as the case may be
Basis of Allotment	Basis on which Equity Shares will be Allotted to successful Bidders under the Offer and which is described in "Offer Structure" on page 373
Bid(s)	Indication to make an offer during the Bid/ Offer Period by an ASBA Bidder pursuant to submission of the ASBA Form, or during the Anchor Investor Bid/ Offer Period by an Anchor Investor, pursuant to submission of the Anchor Investor Application Form, to subscribe to or purchase the Equity Shares at a price within the Price Band, including all revisions and modifications thereto in accordance with the SEBI ICDR Regulations and in terms of the Red Herring Prospectus and the relevant Bid cum Application Form. The term "Bidding" shall be construed accordingly
Bid Amount	The highest value of optional Bids indicated in the Bid cum Application Form and payable by the Bidder or blocked in the ASBA Account of the ASBA Bidders, as the case may be, upon submission of the Bid.
	However, RIBs can apply at the Cut-off Price and the Bid amount shall be Cap Price, multiplied by the number of Equity Shares Bid for by such RIBs mentioned in the Bid cum Application Form.
	Eligible Employees applying in the Employee Reservation Portion can apply at the Cut Off Price and the Bid Amount shall be Cap Price, multiplied by the number of Equity Shares Bid for such Eligible Employee and mentioned in the Bid cum Application Form. The maximum Bid Amount under the Employee Reservation Portion by an Eligible Employee shall not exceed ₹0.50 million. However, the initial Allotment to an Eligible Employee in the Employee Reservation Portion shall not exceed ₹0.20 million. Only in the event of under-subscription in the Employee Reservation Portion, the unsubscribed portion will be available for allocation and Allotment, proportionately to all Eligible Employees who have Bid in excess of ₹0.20 million, subject to the maximum value of Allotment made to such Eligible Employee not exceeding ₹0.50 million
Bid cum Application Form	Anchor Investor Application Form or the ASBA Form, as the context requires
Bid Lot	[●] Equity Shares and in multiples of [●] Equity Shares thereafter
Bid/ Offer Closing Date	Except in relation to any Bids received from the Anchor Investors, the date after which the Designated Intermediaries will not accept any Bids, being [●], which shall be notified in all editions of [●], an English national daily newspaper, all editions of [●], a Hindi national daily newspaper and [●] editions of [●], a Malayalam daily newspaper (Malayalam being the regional language of Kerala, where our Registered and Corporate Office is located), each with wide circulation.
	Our Company and the Selling Shareholder, in consultation with the BRLMs, may consider closing the Bid/Offer Period for QIBs one Working Day prior to the Bid/Offer Closing Date in accordance with the SEBI ICDR Regulations. In case of any revision, the extended Bid/ Offer Closing Date shall also be widely disseminated by notification to the Stock Exchanges by issuing a public notice, and also by notifying on the websites of the BRLMs and at the terminals of the Syndicate Members and communicating to the Designated Intermediaries and the Sponsor Banks, which shall also be notified in an advertisement in the same newspapers in which the Bid/Offer Opening Date was published, as required under the SEBI ICDR Regulations
Bid/ Offer Opening Date	Except in relation to any Bids received from the Anchor Investors, the date on which the Designated Intermediaries shall start accepting Bids, being $[\bullet]$ , which shall be notified in all editions of $[\bullet]$ , an English national daily newspaper, all editions of $[\bullet]$ , a Hindi national daily newspaper and $[\bullet]$ editions of $[\bullet]$ , a Malayalam daily newspaper (Malayalam being the regional language of Kerala, where our Registered and Corporate Office is located), each with wide circulation.
Bid/ Offer Period	Except in relation to Anchor Investors, the period between the Bid/ Offer Opening Date and the Bid/ Offer Closing Date, inclusive of both days, during which prospective Bidders can submit their Bids, including any revisions thereof, in accordance with the SEBI ICDR Regulations and the terms of the Red Herring Prospectus. Provided however, that the Bidding shall be kept open for a minimum of three Working Days for all categories of Bidders, other than Anchor Investors.
	Our Company and the Selling Shareholder in consultation with the Book Running Lead Managers may consider closing the Bid/Offer Period for QIBs one Working Day prior to the Bid/Offer Closing Date in accordance with the SEBI ICDR Regulations
"Bidder" or "Applicant"	Any prospective investor who makes a Bid pursuant to the terms of the Red Herring Prospectus and the Bid cum Application Form and unless otherwise stated or implied, which includes an ASBA Bidder and an Anchor Investor
Bidding Centres	Centres at which the Designated Intermediaries shall accept the Bid cum Application Forms, i.e., Designated Branches for SCSBs, Specified Locations for the Syndicate, Broker Centres for Registered Brokers, Designated RTA Locations for RTAs and Designated CDP Locations for CDPs
Book Building Process	Book building process, as provided in Part A of Schedule XIII of the SEBI ICDR Regulations, in terms of which the Offer is being made
"Book Running Lead Managers" or "BRLMs"	The book running lead managers to the Offer, namely, ICICI Securities Limited, Nuvama Wealth Management Limited (formerly known as Edelweiss Securities Limited) and Centrum Capital Limited

Term	Description
Broker Centres	Centres notified by the Stock Exchanges where ASBA Bidders can submit the ASBA Forms to a Registered Broker
	The details of such Broker Centres, along with the names and contact details of the Registered Brokers are available on the respective websites of the Stock Exchanges (www.bseindia.com and www.nseindia.com)
"CAN" or "Confirmation of Allocation Note"	Notice or intimation of allocation of the Equity Shares sent to Anchor Investors, who have been allocated the Equity Shares, after the Anchor Investor Bid/ Offer Period
Cap Price	Higher end of the Price Band, subject to any revisions thereto, above which the Offer Price and the Anchor Investor Offer Price will not be finalised and above which no Bids will be accepted. The Cap Price shall be at least 105% of the Floor Price and less than or equal to 120% of the Floor Price
Cash Escrow and Sponsor Banks Agreement	The cash escrow and sponsor banks agreement to be entered into amongst our Company, the Selling Shareholder, the BRLMs, the Bankers to the Offer, the Syndicate Member(s) and Registrar to the Offer for, <i>inter alia</i> , collection of the Bid Amounts from Anchor Investors, transfer of funds to the Public Offer Account and where applicable, refund of the amounts collected from the Anchor Investors, on the terms and conditions thereof, in accordance with the UPI Circulars
Centrum	Centrum Capital Limited
Client ID	Client identification number maintained with one of the Depositories in relation to demat account
"Collecting Depository Participant" or "CDP"	A depository participant as defined under the Depositories Act, 1996 registered with SEBI and who is eligible to procure Bids from relevant Bidders at the Designated CDP Locations in terms of circular no. CIR/CFD/POLICYCELL/11/2015 dated November 10, 2015 and other applicable circulars issued by SEBI as per the list available on the respective websites of the Stock Exchanges, as updated from time to time
CRISIL	CRISIL Market Intelligence & Analytics, a division of CRISIL Limited
CRISIL Report	The report titled "An assessment of the automobile dealership industry in India" dated September, 2023 prepared by CRISIL, which has been commissioned by and paid for by our Company pursuant to an engagement letter with CRISIL dated July 24, 2023, exclusively for the purposes of the Offer. The CRISIL Report is available on the website of our Company at www.popularmaruti.com/investor-relations/investor-update/reports/industry-report/
Cut-off Price	Offer Price, finalised by our Company and the Selling Shareholder in consultation with the BRLMs, which shall be any price within the Price Band.  Only RIBs Bidding in the Retail Portion and Eligible Employees Bidding in the Employee Reservation Portion are entitled to Bid at the Cut-off Price. QIBs (including Anchor Investors) and Non-Institutional Bidders are not entitled to Bid at the Cut-off Price
Demographic Details	The demographic details of the Bidders including the Bidders' address, name of the Bidders' father/husband, investor status, occupation, bank account details, PAN and UPI ID, wherever applicable
Designated Branches	Such branches of the SCSBs which shall collect the ASBA Forms from relevant Bidders, a list of which is available on the website of SEBI at https://www.sebi.gov.in/sebiweb/other/OtherAction.do?doRecognised=yes or at such other website as may be prescribed by SEBI from time to time
Designated CDP Locations	Such locations of the CDPs where relevant ASBA Bidders can submit the ASBA Forms.  The details of such Designated CDP Locations, along with names and contact details of the CDPs eligible to accept ASBA Forms are available on the respective websites of the Stock Exchanges
Designated Date	(www.bseindia.com and www.nseindia.com), as updated from time to time  The date on which the Escrow Collection Bank(s) transfer funds from the Escrow Account to the Public Offer Account or the Refund Account, as the case may be, and/or the instructions are issued to the SCSBs (in case of UPI Bidders, instruction issued through the Sponsor Banks) for the transfer of amounts blocked by the SCSBs in the ASBA Accounts to the Public Offer Account or the Refund Account, as the case may be, in terms of the Red Herring Prospectus and the Prospectus after finalization of the Basis of Allotment in consultation with the Designated Stock Exchange, following which Equity Shares will be Allotted in the Offer
Designated Intermediary(ies)	Collectively, the members of the Syndicate, sub-syndicate or agents, SCSBs (other than in relation to RIBs using the UPI Mechanism), Registered Brokers, CDPs and RTAs, who are authorised to collect Bid cum Application Forms from the relevant Bidders, in relation to the Offer.
	In relation to ASBA Forms submitted by RIBs Bidding in the Retail Portion, Eligible Employees Bidding in the Employee Reservation Portion by authorising an SCSB to block the Bid Amount in the ASBA Account and HNIs bidding with an application size of up to ₹0.50 million (not using the UPI Mechanism) by authorising an SCSB to block the Bid Amount in the ASBA Account, Designated Intermediaries shall mean SCSBs.
	In relation to ASBA Forms submitted by UPI Bidders where the Bid Amount will be blocked upon acceptance of UPI Mandate Request by such UPI Bidders, Designated Intermediaries shall mean Syndicate, sub-Syndicate/agents, Registered Brokers, CDPs, SCSBs and RTAs.

Term	Description
	In relation to ASBA Forms submitted by QIBs (excluding Anchor Investors) and Non-Institutional Bidders (not using the UPI mechanism), Designated Intermediaries shall mean Syndicate, sub-Syndicate/agents, SCSBs, Registered Brokers, the CDPs and RTAs
Designated RTA Locations	Such locations of the RTAs where Bidders can submit the ASBA Forms to RTAs.
	The details of such Designated RTA Locations, along with names and contact details of the RTAs eligible to accept ASBA Forms are available on the respective websites of the Stock Exchanges (www.bseindia.com and www.nseindia.com)
Designated SCSB Branches	Such branches of the SCSBs which shall collect the ASBA Forms, a list of which is available on the website of SEBI at www.sebi.gov.in/sebiweb/other/OtherAction.do?doRecognised=yes or at such other website as may be prescribed by SEBI from time to time
Designated Stock Exchange	[•]
"Draft Red Herring Prospectus" or "DRHP"	This draft red herring prospectus dated September 28, 2023 issued in accordance with the SEBI ICDR Regulations, which does not contain complete particulars of the price at which the Equity Shares will be Allotted and the size of the Offer, including any addenda or corrigenda thereto
Eligible Employee(s)	All or any of the following: (a) a permanent employee of our Company and/or Subsidiary (excluding such employees who are not eligible to invest in the Offer under applicable laws) as of the date of filing of the Red Herring Prospectus with the RoC and who continues to be a permanent employee of our Company and/or Subsidiary, until the submission of the Bid cum Application Form; and (b) a Director of our Company, whether whole time or not, who is eligible to apply under the Employee Reservation Portion under applicable law as on the date of filing of the Red Herring Prospectus with the RoC and who continues to be a Director of our Company until the submission of the Bid cum Application Form, but not including Promoters, Promoter Group and Directors who either themselves or through their relatives or through any body corporate, directly or indirectly, hold more than 10% of the outstanding Equity Shares of our Company.
	The maximum Bid Amount under the Employee Reservation Portion by an Eligible Employee shall not exceed ₹0.50 million (net of the Employee Discount). However, the initial Allotment to an Eligible Employee in the Employee Reservation Portion shall not exceed ₹0.20 million. Only in the event of under-subscription in the Employee Reservation Portion, the unsubscribed portion will be available for allocation and Allotment, proportionately to all Eligible Employees who have Bid in excess of ₹0.20 million, subject to the maximum value of Allotment made to such Eligible Employee not exceeding ₹0.50 million (net of the Employee Discount)
Eligible FPI(s)	FPI(s) that are eligible to participate in the Offer in terms of the applicable law and from such jurisdictions outside India where it is not unlawful to make an offer/invitation under the Offer and in relation to whom the Bid cum Application Form and the Red Herring Prospectus constitutes an invitation to subscribe to the Equity Shares offered thereby
Eligible NRI(s)	NRI(s) eligible to invest under Schedule 3 and Schedule 4 of the FEMA Rules, from jurisdictions outside India where it is not unlawful to make an offer or invitation under the Offer and in relation to whom the Bid cum Application Form and the Red Herring Prospectus will constitute an invitation to subscribe to or to purchase the Equity Shares
Employee Discount	Our Company and the Selling Shareholder in consultation with the BRLMs, may offer a discount of up to [●]% to the Offer Price (equivalent of ₹[●] per Equity Share) to Eligible Employee(s) Bidding in the Employee Reservation Portion, subject to necessary approvals as may be required, and which shall be announced at least two Working Days prior to the Bid / Offer Opening Date
Escrow Account(s)	The 'no-lien' and 'non-interest bearing' account(s) to be opened with the Escrow Collection Bank(s) and in whose favour the Bidders (excluding ASBA Bidders) will transfer money through NACH/direct credit/NEFT/RTGS in respect of the Bid Amount when submitting a Bid
Escrow Collection Bank(s)	The bank(s) which are clearing members and registered with SEBI as a banker to an issue under the SEBI BTI Regulations and with whom the Escrow Account(s) will be opened, in this case being [●]
Employee Reservation Portion	The portion of the Offer being up to [●] Equity Shares aggregating ₹[●] million which shall not exceed [●]% of the post-Offer Equity Share capital of our Company, available for allocation to Eligible Employees, on a proportionate basis
"First Bidder" or "Sole Bidder"	Bidder whose name shall be mentioned in the Bid cum Application Form or the Revision Form and in case of joint Bids, whose name shall also appear as the first holder of the beneficiary account held in joint names
Floor Price	The lower end of the Price Band, subject to any revision(s) thereto, not being less than the face value of the Equity Shares, at or above which the Offer Price and the Anchor Investor Offer Price will be finalised and below which no Bids will be accepted
Fraudulent Borrower	A company or person, as the case may be, categorised as a fraudulent borrower by any bank or financial institution (as defined under the Companies Act, 2013) or consortium thereof, in accordance with the guidelines on fraudulent borrowers issued by the RBI and as defined under Regulation 2(1)(III) of the SEBI ICDR Regulations
Fresh Issue	Fresh issue of up to [●] Equity Shares aggregating up to ₹2,500.00 million by our Company
	Our Company and the Selling Shareholder in consultation with the Book Running Lead Managers, may consider a further issue of specified securities, including by way of a private placement to any person(s)

Term	Description
	of up to [•] Equity Shares aggregating up to ₹500.00 million, at its discretion, prior to the filing of the Red Herring Prospectus with the RoC. If the Pre-IPO Placement is completed, the Fresh Issue size will be reduced to the extent of such Pre-IPO Placement, subject to the minimum offer constituting at least [•]% of the post-offer paid-up Equity Share capital of the Company in compliance with Rule 19(2)(b) of the SCRR
Fugitive Economic Offender	An individual who is declared a fugitive economic offender under Section 12 of the Fugitive Economic Offenders Act, 2018
"GID" or "General Information Document"	The General Information Document for investing in public issues prepared and issued in accordance with the SEBI circular no. SEBI/HO/CFD/DIL1/CIR/P/2020/37 dated March 17, 2020 and the UPI Circulars, as amended from time to time. The General Information Document shall be available on the websites of the Stock Exchanges and the BRLMs
Gross Proceeds	The gross proceeds of the Fresh Issue that will be available to our Company
"ICICI" or "I-Sec"	ICICI Securities Limited
Materiality Policy	The policy adopted by our Board in its meetings dated August 14, 2023 and September 28, 2023 for determining identification of Group Companies, material outstanding litigation and outstanding dues to material creditors, in accordance with the disclosure requirements under the SEBI ICDR Regulations
Maximum RIB Allottees	Maximum number of RIBs who can be allotted the minimum Bid Lot. This is computed by dividing the total number of Equity Shares available for Allotment to RIBs by the minimum Bid Lot, subject to valid Bids being received at or above the Offer Price
Monitoring Agency	[●], being a credit rating agency registered with SEBI
Monitoring Agency Agreement	The agreement dated [●] to be entered into between and amongst our Company and the Monitoring Agency
Mutual Fund Portion	Up to 5% of the Net QIB Portion or [●] Equity Shares which shall be available for allocation only to Mutual Funds on a proportionate basis, subject to valid Bids being received at or above the Offer Price
Net Offer	The Offer, less the Employee Reservation Portion
Net Proceeds	Proceeds of the Fresh Issue less our Company's share of the Offer expenses. For details regarding the use of the Net Proceeds and the Offer expenses, see "Objects of the Offer" on page 100
Net QIB Portion	The QIB Portion less the number of Equity Shares allocated to the Anchor Investors
Non-Institutional Bidders	All Bidders that are not QIBs, RIBs or Eligible Employees Bidding in the Employee Reservation Portion and who have Bid for Equity Shares for an amount of more than ₹0.20 million (but not including NRIs other than Eligible NRIs)
Non-Institutional Portion	The portion of the Offer being not less than 15% of the Net Offer comprising [●] Equity Shares which shall be available for allocation to Non-Institutional Bidders in accordance with the SEBI ICDR Regulations, subject to valid Bids being received at or above the Offer Price, in the following manner:
	(a) One-third of the portion available to Non-Institutional Bidders shall be reserved for applicants with application size of more than ₹0.20 million and up to ₹1.00 million; and
	(b) Two-third of the portion available to Non-Institutional Bidders shall be reserved for applicants with an application size of more than ₹1.00 million.
	Provided that the unsubscribed portion in either of the sub-categories specified in clauses (a) or (b), may be allocated to applicants in the other sub-category of Non-Institutional Bidders
"Non-Resident Indians" or "NRI(s)"	A non-resident Indian as defined under the FEMA Non-debt Instruments Rules
Nuvama	Nuvama Wealth Management Limited (formerly known as Edelweiss Securities Limited)
Offer	The initial public offer of up to [•] Equity Shares for cash at a price of ₹2 each (including a share premium of ₹[•] per Equity Share) aggregating up to ₹[•] million comprising of the Fresh Issue and the Offer for Sale, comprising of Net Offer and Employee Reservation Portion
Offer Agreement	The offer agreement dated September 28, 2023 entered into amongst our Company, the Selling Shareholder and the BRLMs, pursuant to which certain arrangements have been agreed upon in relation to the Offer
Offer for Sale	The offer for sale of up to 14,275,401 Equity Shares aggregating up to ₹[•] million by BanyanTree Growth Capital II, LLC
Offer Price	The final price at which Equity Shares will be Allotted to successful ASBA Bidders (except for the Anchor Investors) in terms of the Red Herring Prospectus and the Prospectus. Equity Shares will be Allotted to Anchor Investors at the Anchor Investor Offer Price which will be decided by our Company and the Selling Shareholder in consultation with the BRLMs in terms of the Red Herring Prospectus and the Prospectus.
	The Offer Price will be decided by our Company and the Selling Shareholder in consultation with the BRLMs on the Pricing Date in accordance with the Book Building Process and the Red Herring Prospectus.

Term	Description
	A discount of (a) up to [•]% on the Offer Price (equivalent of ₹ [•] per Equity Share) may be offered to Eligible Employees Bidding in the Employee Reservation Portion, subject to necessary approvals as may be required. The Employee Discount, if any, will be decided by our Company and the Selling Shareholder in consultation with the BRLMs
Offer Proceeds	The proceeds of the Fresh Issue which shall be available to our Company and the proceeds of the Offer for Sale which shall be available to the Selling Shareholder. For further information about use of the Offer Proceeds, see "Objects of the Offer" on page 100
Offered Shares	Up to 14,275,401 Equity Shares aggregating up to ₹[•] million offered by the Selling Shareholder in the Offer for Sale
Pre-IPO Placement	Our Company and the Selling Shareholder in consultation with the Book Running Lead Managers, may consider a further issue of specified securities, including by way of a private placement to any person(s) of up to [●] Equity Shares aggregating up to ₹500.00 million, at its discretion, prior to the filing of the Red Herring Prospectus with the RoC. If the Pre-IPO Placement is undertaken, the Fresh Issue size will be reduced to the extent of such Pre-IPO Placement, subject to the minimum offer constituting at least [●]% of the post-offer paid-up Equity Share capital of the Company in compliance with Rule 19(2)(b) of the SCRR. On utilization of proceeds from the Pre-IPO Placement (if any) prior to the completion of the Offer, our Company shall appropriately intimate the subscribers to the Pre-IPO Placement that there is no guarantee that our Company may proceed with the Offer or the Offer may be successful and will result into listing of the Equity Shares on the Stock Exchanges. Further, relevant disclosures in relation to such intimation to the subscribers to the Pre-IPO Placement (if any) shall be appropriately made in the relevant sections of the Red Herring Prospectus and Prospectus
Price Band	Price band of a minimum price of ₹[•] per Equity Share (i.e., the Floor Price) and the maximum price of ₹[•] per Equity Share (i.e., the Cap Price) including any revisions thereof.  The Price Band and the minimum Bid Lot for the Offer will be decided by our Company and the Selling Shareholder in consultation with the BRLMs, and will be advertised, at least two Working Days prior to the Bid/ Offer Opening Date, in all editions of [•], an English national daily newspaper, all editions of [•], a Hindi national daily newspaper and [•] editions of [•], a Malayalam daily newspaper (Malayalam being the regional language of Kerala, where our Registered and Corporate Office is located), each with wide circulation and will be made available to the Stock Exchanges for the purpose of uploading on their respective websites
Pricing Date	Date on which our Company and the Selling Shareholder in consultation with the BRLMs will finalise the Offer Price
Prospectus	Prospectus to be filed with the RoC on or after the Pricing Date in accordance with Section 26 of the Companies Act, 2013, and the SEBI ICDR Regulations containing, <i>inter alia</i> , the Offer Price, the size of the Offer and certain other information, including any addenda or corrigenda thereto
Public Offer Account	The 'no-lien' and 'non-interest bearing' account to be opened with the Public Offer Account Bank, under Section 40(3) of the Companies Act, 2013 to receive monies from the Escrow Account and ASBA Accounts maintained with the SCSBs on the Designated Date
Public Offer Account Bank(s)	A bank which is a clearing member and which is registered with SEBI as a banker to an issue and with which the Public Offer Account for collection of Bid Amounts from Escrow Accounts and ASBA Accounts will be opened, in this case being [•]
QIB Portion	The portion of the Offer (including the Anchor Investor Portion) being not more than 50% of the Net Offer consisting of [●] Equity Shares which shall be available for allocation on a proportionate basis to QIBs (including Anchor Investors in which allocation shall be on a discretionary basis, as determined by our Company and the Selling Shareholder in consultation with the BRLMs), subject to valid Bids being received at or above the Offer Price or Anchor Investor Offer Price
"Qualified Institutional Buyers" or "QIBs" or "QIB Bidders"	Qualified institutional buyers as defined under Regulation 2(1)(ss) of the SEBI ICDR Regulations
"Red Herring Prospectus" or "RHP"	The red herring prospectus dated [•] to be issued in accordance with Section 32 of the Companies Act, 2013 and the provisions of the SEBI ICDR Regulations, which will not have complete particulars of the Offer Price and the size of the Offer, including any addenda or corrigenda thereto. The Red Herring Prospectus will be filed with the RoC at least three Working Days before the Bid/Offer Opening Date and will become the Prospectus upon filing with the RoC on or after the Pricing Date
Refund Account(s)	The 'no-lien' and 'non-interest bearing' account to be opened with the Refund Bank(s), from which refunds, if any, of the whole or part of the Bid Amount to the Bidders shall be made
Refund Bank(s)	Banker(s) to the Offer and with whom the Refund Account will be opened, in this case being [●]
Registered Brokers	The stock brokers registered under the Securities and Exchange Board of India (Stock Brokers) Regulations, 1992, as amended with the Stock Exchanges having nationwide terminals, other than the BRLMs and the Syndicate Members and eligible to procure Bids in terms of Circular No. CIR/ CFD/ 14/ 2012 dated October 4, 2012 issued by SEBI
Registrar Agreement	The registrar agreement dated September 28, 2023 entered amongst our Company, the Selling Shareholder and the Registrar to the Offer
"Registrar and Share Transfer Agents" or "RTAs"	The registrar and share transfer agents registered with SEBI and eligible to procure Bids from relevant Bidders at the Designated RTA Locations in terms of SEBI circular number

Term	Description
	CIR/CFD/POLICYCELL/11/2015 dated November 10, 2015 issued by SEBI and available on the websites of NSE at www.nseindia.com and BSE at www.bseindia.com
"Registrar to the Offer" or "Registrar"	Link Intime India Private Limited
"Retail Individual Bidder(s)" or "RIB(s)"	Individual Bidders, who have Bid for the Equity Shares for an amount not more than ₹0.20 million in any of the bidding options in the Offer (including HUFs applying through their Karta and Eligible NRIs)
Resident Indian	A person resident in India, as defined under FEMA
Retail Portion	Portion of the Offer being not less than 35% of the Net Offer consisting of [•] Equity Shares which shall be available for allocation to Retail Individual Bidders (subject to valid Bids being received at or above the Offer Price)
Revision Form	Form used by the Bidders to modify the quantity of the Equity Shares or the Bid Amount in any of their Bid cum Application Form(s) or any previous Revision Form(s), as applicable.
	QIB Bidders and Non-Institutional Bidders are not allowed to withdraw or lower their Bids (in terms of quantity of Equity Shares or the Bid Amount) at any stage. Retail Individual Bidders and Eligible Employees Bidding in the Employee Reservation Portion can revise their Bids during the Bid/ Offer Period and withdraw their Bids until Bid/Offer Closing Date
SCORES	SEBI Complaints Redress System, a centralized web-based complaints redressal system launched by SEBI
"Self-Certified Syndicate Bank(s)" or "SCSB(s)"	The banks registered with SEBI, which offer the facility (i) in relation to ASBA (other than through UPI Mechanism), a list of which is available on the website of SEBI at https://www.sebi.gov.in/sebiweb/other/OtherAction.do?doRecognisedFpi=yes&intmId=34 or https://www.sebi.gov.in/sebiweb/other/OtherAction.do?doRecognisedFpi=yes&intmId=35, as applicable, or such other website as updated from time to time, and (ii) in relation to ASBA (through UPI Mechanism), a list of which is available on the website of SEBI at https://sebi.gov.in/sebiweb/other/OtherAction.do?doRecognisedFpi=yes&intmId=40 or such other website as may be prescribed by SEBI and updated from time to time.
	Applications through UPI in the Offer can be made only through the SCSBs mobile applications (apps) whose name appears on the SEBI website. A list of SCSBs and mobile application, which, are live for applying in public issues using UPI Mechanism is provided as Annexure 'A' to the SEBI circular no. SEBI/HO/CFD/DIL2/CIR/P/2019/85 dated July 26, 2019 and SEBI Circular No. SEBI/HO/CFD/DIL2/CIR/P/2022/45 dated April 5, 2022, UPI Bidders may apply through the SCSBs and mobile applications whose names appears on the website of the SEBI (https://www.sebi.gov.in/sebiweb/other/OtherAction.do?doRecognisedFpi=yes&intmId=4 0) and (https://www.sebi.gov.in/sebiweb/other/OtherAction.do?doRecognisedFpi=yes&intmId=43) respectively, as updated from time to time. A list of SCSBs and mobile applications, which are live for applying in public issues using UPI mechanism is provided as 'Annexure A' for the SEBI circular number SEBI/HO/CFD/DIL2/CIR/P/2019/85 dated July 26, 2019
Share Escrow Agent	Share escrow agent appointed pursuant to the Share Escrow Agreement, namely, [●]
Share Escrow Agreement	The share escrow agreement to be entered into amongst our Company, the Selling Shareholder, and the Share Escrow Agent in connection with the transfer of the Offered Shares by the Selling Shareholder and credit of such Equity Shares to the demat account of the Allottees
Specified Locations	Bidding Centres where the Syndicate shall accept ASBA Forms from Bidders
Sponsor Banks	[●] and [●], being the Bankers to the Offer, appointed by our Company to act as a conduit between the Stock Exchanges and NPCI in order to push the mandate collect requests and/or payment instructions of the UPI Bidders and carry out other responsibilities, in terms of the UPI Circulars
Sub Syndicate	The sub syndicate members, if any, appointed by the BRLMs and the Syndicate Members, to collect ASBA Forms and Revision Forms
"Syndicate" or "Members of the Syndicate"	Together, the BRLMs and the Syndicate Members
Syndicate Agreement	The syndicate agreement to be entered into amongst our Company, the Selling Shareholder, the BRLMs, the Syndicate Members and the Registrar, in relation to collection of Bids by the Syndicate
Syndicate Member(s)	Intermediaries (other than BRLMs) registered with SEBI who are permitted to carry out activities in relation to collection of Bids and as an underwriters, namely, [●]
Systemically Important Non- Banking Financial Company	Systemically important non-banking financial company as defined under Regulation 2(1)(iii) of the SEBI ICDR Regulations
Underwriters	[•]
Underwriting Agreement	The underwriting agreement to be entered into amongst our Company, the Selling Shareholder, and the Underwriters on or after the Pricing Date, but prior to filing of the Prospectus with the RoC
UPI	Unified payments interface which is an instant payment mechanism, developed by NPCI
UPI Bidders	Collectively, individual investors applying as (i) Retail Individual Bidders Bidding in the Retail Portion, (ii) Eligible Employees Bidding in Employee Reservation Portion; and (iii) Non-Institutional Bidders

Term	Description
	with an application size of up to ₹0.50 million, Bidding in the Non-Institutional Portion, and Bidding under the UPI Mechanism through ASBA Form(s) submitted with Syndicate Members, Registered Brokers, Collecting Depository Participants and Registrar and Share Transfer Agents.
	Pursuant to circular no. SEBI/HO/CFD/DIL2/P/CIR/P/2022/45 dated April 5, 2022 issued by SEBI, all individual investors applying in public issues where the application amount is up to ₹0.50 million shall use UPI Mechanism and shall provide their UPI ID in the bid-cum-application form submitted with: (i) a syndicate member, (ii) a stock broker registered with a recognized stock exchange (whose name is mentioned on the website of the stock exchange as eligible for such activity), (iii) a depository participant (whose name is mentioned on the website of the stock exchange as eligible for such activity), and (iv) a registrar to an issue and share transfer agent (whose name is mentioned on the website of the stock exchange as eligible for such activity)
UPI Circulars	SEBI circular no. SEBI/HO/CFD/DIL2/CIR/P/2018/138 dated November 1, 2018, SEBI circular no. SEBI/HO/CFD/DIL2/CIR/P/2019/50 dated April 3, 2019, SEBI circular no. SEBI/HO/CFD/DIL2/CIR/P/2019/76 dated June 28, 2019, SEBI circular no. SEBI/HO/CFD/DIL2/CIR/P/2019/85 dated July 26, 2019, SEBI circular no. SEBI/HO/CFD/DCR2/CIR/P/2019/133 dated November 8, 2019, SEBI circular no. SEBI/HO/CFD/DIL2/CIR/P/2020/50 dated March 30, 2020, SEBI circular no. SEBI/HO/CFD/DIL2/CIR/P/2021/2480/1/M dated March 16, 2021, SEBI circular no. SEBI/HO/CFD/DIL2/P/CIR/2021/570 dated June 2, 2021, SEBI circular no. SEBI/HO/CFD/DIL2/P/CIR/P/2022/45 dated April 5, 2022, SEBI circular no. SEBI/HO/CFD/DIL2/CIR/P/2022/51 dated April 5, 2022, SEBI circular no. SEBI/HO/CFD/DIL2/CIR/P/2022/51 dated April 20, 2022, SEBI circular no. SEBI/HO/CFD/DIL2/CIR/2022/75 dated May 30, 2022, SEBI master circular no. SEBI/HO/CFD/PoD-2/P/CIR/2023/00094 dated June 21, 2023, along with the circular issued by the National Stock Exchange of India Limited having reference no. 20220803-40 dated August 3, 2022, and the circular issued by BSE Limited having reference no. 20220803-40 dated August 3, 2022, and any subsequent circulars or notifications issued by SEBI or the Stock Exchanges in this regard
UPI ID	ID created on the UPI for single-window mobile payment system developed by the NPCI
UPI Mandate Request	A request (intimating the UPI Bidders by way of a notification on the UPI linked mobile application as disclosed by SCSBs on the website of SEBI and by way of an SMS on directing the UPI Bidders to such UPI linked mobile application) to the UPI Bidders initiated by the Sponsor Banks to authorise blocking of funds on the UPI application equivalent to Bid Amount and subsequent debit of funds in case of Allotment
UPI Mechanism	The bidding mechanism that may be used by an UPI Bidders in accordance with the UPI Circulars to make an ASBA Bid in the Offer
Wilful Defaulter	A company or person, as the case may be, categorised as a wilful defaulter by any bank or financial institution (as defined under the Companies Act, 2013) or consortium thereof, in accordance with the guidelines on wilful defaulters issued by the RBI and as defined under Regulation 2(1)(lll) of the SEBI ICDR Regulations
Working Day	All days on which commercial banks in Mumbai are open for business. In respect of announcement of Price Band and Bid/Offer Period, Working Day shall mean all days, excluding Saturdays, Sundays, and public holidays, on which commercial banks in Mumbai are open for business. In respect of the time period between the Bid/ Offer Closing Date and the listing of the Equity Shares on the Stock Exchanges, Working Day shall mean all trading days of the Stock Exchanges, excluding Sundays and bank holidays in India, as per circulars issued by SEBI

### Technical/industry related terms/abbreviations

Term	Description
Ather	Ather Energy Private Limited
AEV	All Electric Vehicles
AMC	Annual Maintenance Contract
ARDs	Authorised representative of the dealer
BEV	Battery operated electric vehicles
BharatBenz	Commercial vehicles manufactured by Daimler India Commercial Vehicles Private Limited
CAFÉ	Corporate Average Fuel Efficiency/Economy
CV	Commercial vehicle
DFC	Dedicated Freight Corridors
ECLGS	Emergency Credit Line Guarantee Scheme
EV	Electric Vehicle
FAME	Faster Adoption and Manufacturing of (Hybrid &) Electric Vehicles
FAME-II	Phase II of Faster Adoption and Manufacturing of (Hybrid &) Electric Vehicles
GDP	Gross Domestic Product
GNPA	Gross non- performing assets
GVW	Gross Vehicle Weight
GW	Giga watt
Honda	Honda Cars India Limited
ICE	Internal combustion engines

Term	Description
ICV	Intermediate commercial vehicle
IMF	International Monetary Fund
JLR	Jaguar Land Rover India Limited
KWh	Kilowatt-hour
LCV	Light commercial vehicle
Maruti Suzuki/ MSIL	Maruti Suzuki India Limited
MSME	Micro-small and medium enterprise
Moody's	Moody's Investors Service
M&HCV/ MHCV	Medium and heavy commercial vehicle
NBFC	Non-banking financial company
NEMMP 2020	The National Electric Mobility Mission Plan 2020
NSO	National Statistics Office
OEM	Original Equipment Manufacturer
PHEV	Plug-in hybrid electric vehicles
Piaggio	Piaggio Vehicles Private Limited
PMP	Phased Manufacturing Plan
PV	Passenger vehicle
SCV	Small Commercial Vehicle
Tata Motors (Commercial)	Tata Motors Limited
ULCV	Upper-end light commercial vehicle
3S	Sales-service-spares
1S	Only sales

### Conventional and general terms or abbreviations

Term	Description
₹/Rs./Rupees/INR	Indian Rupees
AIFs	Alternative Investments Funds, as defined in, and registered under the SEBI AIF Regulations
AGM	Annual general meeting
API	Application Programming Interface
BSE	BSE Limited
Category I AIF	AIFs who are registered as "Category I Alternative Investment Funds" under the SEBI AIF Regulations
Category I FPIs	FPIs who are registered as "Category I Foreign Portfolio Investors" under the SEBI FPI Regulations
Category II AIF	AIFs who are registered as "Category II Alternative Investment Funds" under the SEBI AIF Regulations
Category II FPIs	FPIs who are registered as "Category II Foreign Portfolio Investors" under the SEBI FPI Regulations
Category III AIF	AIFs who are registered as "Category III Alternative Investment Funds" under the SEBI AIF Regulations
CBS	Core Banking Solution
CDSL	Central Depository Services (India) Limited
CIN	Corporate Identity Number
Companies Act	Companies Act, 1956 and Companies Act, 2013, as applicable
Companies Act, 1956	The erstwhile Companies Act, 1956, along with the relevant rules, regulations, clarifications and
•	modifications made thereunder
Companies Act, 2013	Companies Act, 2013, along with the relevant rules, regulations, clarifications and modifications made
•	thereunder
COGS	Cost of Goods Sold
CrPC	Code of Criminal Procedure, 1973, as amended
Debt to Equity	Debt to Equity is calculated as Total Borrowings divided by Total Equity, where Total Borrowings
	include both non-current and current borrowings
Depositories	Together, NSDL and CDSL
Depositories Act	Depositories Act, 1996, as amended
DIN	Director Identification Number
DPIIT	Department for Promotion of Industry and Internal Trade, Ministry of Commerce and Industry,
	Government of India (earlier known as the Department of Industrial Policy and Promotion)
DP ID	Depository Participant Identification
DP/ Depository Participant	Depository participant as defined under the Depositories Act
EBIT	EBIT means earnings before interest and Tax. It is calculated by adding the Profit before tax plus finance
	costs
EBITDA	Profit before tax plus finance costs plus depreciation and amortisation. It is calculated by adding the
	restated profit for the year, finance costs plus tax expense/(benefit) and depreciation and amortisation
	expense
EBITDA Margin	EBITDA Margin is calculated as EBITDA divided by Total Income
ECLGS	Emergency Credit Line Guarantee Scheme
EGM	Extraordinary General Meeting
EPS	Earnings Per Share
FDI	Foreign direct investment
FDI Policy	Consolidated Foreign Direct Investment Policy notified by the DPIIT through notification dated October
	15, 2020 effective from October 15, 2020
FEMA Act	Foreign Exchange Management Act, 1999, as amended, read with rules and regulations thereunder
FEMA Non-debt Instruments	Foreign Exchange Management (Non-debt Instruments) Rules, 2019, as amended
Rules	

Term	Description
Financial Year/ Fiscal/ FY	Unless stated otherwise, the period of 12 months ending March 31 of that particular year
FIR	First Information Report
FPI(s)	Foreign portfolio investors as defined under the SEBI FPI Regulations
FVCI(s)	Foreign venture capital investors as defined and registered under the SEBI FVCI Regulations
"GoI" or "Government" or	Government of India
"Central Government"	Government of findia
Gross Profit	Gross Profit is calculated as revenue from operations minus (purchase of stock in trade plus changes in
Gloss Hont	inventories of stock-in-trade)
Gross Margin	Gross Margin is calculated as Gross Profit divided by Revenue from Operations
GST	Goods and Services Tax
HUF	Hindu Undivided Family
ICAI	The Institute of Chartered Accountants of India
Ind AS/ Indian Accounting	
Standards	Companies (Indian Accounting Standards) Rules, 2015, as amended
India	Republic of India
IPO	Initial public offering
IST	Indian Standard Time
IT	Information Technology
IT Act	The Income Tax Act, 1961, as amended
Kuttukaran Group	The group of entities and business operated by our Promoters and their immediate family members
MCA	Ministry of Corporate Affairs
"Mn" or "mn"	Million
Mutual Fund (s)	Mutual Fund(s) means mutual funds registered under the SEBI (Mutual Funds) Regulations, 1996
N/A	Not applicable
NACH	National Automated Clearing House
NEFT	National Electronic Funds Transfer
Net asset value per share	Net asset value per share is calculated by dividing Net worth by number of equity shares outstanding as
Net asset value per share	on the respective date post share split
Net debt/(net cash)	Net debt/(net cash) is calculated as Total Borrowings minus (cash and cash equivalents plus bank
Net debb (net cash)	balances other than cash and cash equivalents)
Net worth	The total equity or total share capital of the Company and other equity as per the Restated Financial
Net worth	Information. The Net worth of the Company, as restated and consolidated, has been defined as the
	aggregate value of the paid-up share capital and all reserves created out of the profits and securities
	premium account and debit or credit balance of profit and loss account, after deducting the aggregate
	value of the accumulated losses, deferred expenditure and miscellaneous expenditure not written off, as
	per the audited balance sheet, but does not include reserves created out of revaluation of assets, write-
	back of depreciation and amalgamation
NI Act	Negotiable Instruments Act, 1881, as amended
NPCI	National Payments Corporation of India
NRE	Non Resident External
NRI	Individual resident outside India, who is a citizen of India
NRO	Non Resident Ordinary
NSDL	National Securities Depository Limited
NSE	National Stock Exchange of India Limited
"OCB" or "Overseas Corporate	A company, partnership, society or other corporate body owned directly or indirectly to the extent of at
Body"	least 60% by NRIs including overseas trusts, in which not less than 60% of beneficial interest is
Body	irrevocably held by NRIs directly or indirectly and which was in existence on October 3, 2003 and
	immediately before such date had taken benefits under the general permission granted to OCBs under
	FEMA. OCBs are not allowed to invest in the Offer
P/E	Price/earnings
P/E Ratio	Price/earnings ratio
PAN	Permanent account number
PAT	Profit after tax/ profit for the year
PAT Margin	PAT Margin is calculated as profit for the year divided by Total Income
PBT	Profit before tax
RBI	The Reserve Bank of India
Regulation S	Regulation S under the U.S. Securities Act
RoE	Return on equity/ Net worth
Return on Net worth	Return on equity/ Net worth
Return on Net worth Return on Capital employed	Return on equity/ Net worth  RoCE is calculated as EBIT divided by sum of Total Equity and Total Borrowings, where EBIT is Profit
Return on Capital employed	before tax plus finance costs and Total Equity includes Equity Share capital and Other Equity and Total
	Borrowings includes both non-current and current borrowings
RoCE	Return on Capital employed
ROU	Right of Use
RTGS	Real Time Gross Settlement
SCRA	Securities Contracts (Regulation) Act, 1956, as amended
SCRR SEBI	Securities Contracts (Regulation) Rules, 1957, as amended
	Securities and Exchange Board of India constituted under the SEBI Act
SEBI Act	Securities and Exchange Board of India Act, 1992, as amended
SEBI AIF Regulations	Securities and Exchange Board of India (Alternative Investments Funds) Regulations, 2012, as amended

Term	Description
SEBI BTI Regulations	Securities and Exchange Board of India (Bankers to an Issue) Regulations, 1994, as amended
SEBI FPI Regulations	Securities and Exchange Board of India (Foreign Portfolio Investors) Regulations, 2019, as amended
SEBI ICDR Regulations	Securities and Exchange Board of India (Foreign Venture Capital Investors) Regulations, 2000, as amended
SEBI Listing Regulations	Securities and Exchange Board of India (Listing Obligations and Disclosure Requirements) Regulations, 2015, as amended
SEBI Merchant Bankers Regulations	Securities and Exchange Board of India (Merchant Bankers) Regulations, 1992, as amended
SEBI SBEB & SE Regulations	Securities and Exchange Board of India (Share Based Employee Benefits and Sweat Equity) Regulations, 2021, as amended
SEBI VCF Regulations	Securities and Exchange Board of India (Venture Capital Fund) Regulations, 1996 as repealed pursuant to the SEBI AIF Regulations, as amended
State Government	The government of a state in India
Stock Exchanges	Together, BSE and NSE
Takeover Regulations	Securities and Exchange Board of India (Substantial Acquisition of Shares and Takeovers) Regulations, 2011, as amended
U.S./USA/United States	United States of America, its territories and possessions, any State of the United States, and the District of Columbia
USD/US\$	United States Dollars
U.S. Securities Act	U.S. Securities Act of 1933, as amended
VCFs	Venture Capital Funds as defined in and registered with SEBI under the SEBI VCF Regulations

#### OFFER DOCUMENT SUMMARY

The following is a general summary of certain disclosures included in this Draft Red Herring Prospectus and is neither exhaustive, nor purports to contain a summary of all the disclosures in this Draft Red Herring Prospectus or the Red Herring Prospectus or the Prospectus, when filed, or all details relevant to prospective investors. This summary should be read in conjunction with, and is qualified in its entirety by, the more detailed information appearing elsewhere in this Draft Red Herring Prospectus, including "Risk Factors", "The Offer", "Capital Structure", "Objects of the Offer", "Industry Overview", "Our Business", "Our Promoters and Promoter Group", "Restated Financial Information", "Pro Forma Financial Information" "Management's Discussion and Analysis of Financial Condition and Results of Operations", "Outstanding Litigation and Material Developments", "Offer Procedure" and "Description of Equity Shares and Terms of Articles of Association" on pages 26, 55, 71, 100, 121, 161, 225, 231, 299, 312, 340, 377 and 397, respectively.

#### Summary of the primary business of our Company

We are a leading diversified automobile dealership in India in terms of revenue for Fiscal 2023, (*Source: CRISIL Report*), having a fully integrated business model. We cater to the complete life cycle of vehicle ownership, right from the sale of new vehicles, servicing and repairing vehicles, distributing spare parts and accessories, to facilitating sale and exchange of preowned vehicles, operating driving schools and facilitating the sale of third-party financial and insurance products.

#### Summary of the industry in which our Company operates (Source: CRISIL Report)

The automobile industry is one of the primary contributors to the Indian economy. It has grown by leaps and bounds over the years. Its contribution to India's GDP has increased from 2.8% in fiscal 1993 to approximately 7.10% currently. The sector employs over 19 million people directly and indirectly. India is one of the largest auto markets in the world, with annual domestic sales of over 20 million vehicles. Domestic automobile industry is dominated by the two-wheeler segment which contributes more than 70% to the automobile industry, followed by passenger vehicles and other vehicles.

#### Name of our Promoters

John K. Paul, Francis K. Paul and Naveen Philip are the Promoters of our Company. For further details, see "Our Promoters and Promoter Group" on page 225.

#### Offer size

The details of the Offer are set out below:

Offer (1)(2)(3)	Up to [•] Equity Shares aggregating up to ₹[•] million
of which:	
(i) Fresh Issue <sup>(1)</sup>	Up to [●] Equity Shares aggregating up to ₹2,500.00 million
(ii) Offer for Sale <sup>(1)(2)</sup>	Up to 14,275,401 Equity Shares aggregating up to ₹[•] million
The Offer comprises:	
Employee Reservation Portion <sup>(3)</sup>	Up to [●] Equity Shares aggregating up to ₹[●] million
Net Offer	Up to [●] Equity Shares aggregating up to ₹[●] million

The Offer including the Fresh Issue has been authorized by our Board pursuant to resolutions passed at its meetings held on August 14, 2023 and August 31, 2023 and by our Shareholders pursuant to a special resolution passed at their meetings held on August 21, 2023 and September 8, 2023. Further, our Board has taken on record the approval for the Offer for Sale by the Selling Shareholder pursuant to its resolutions dated August 14, 2023 and September 28, 2023.

The Selling Shareholder has confirmed and authorized its participation in the Offer for Sale in relation to the Offered Shares. The Selling Shareholder confirm that the Offered Shares have been held by it for a period of at least one year prior to the filing of this Draft Red Herring Prospectus with SEBI in accordance with Regulation 8 of the SEBI ICDR Regulations or are otherwise eligible for being offered for sale in the Offer in accordance with the provisions of the SEBI ICDR Regulations. For details on the authorisation and consent of the Selling Shareholder in relation to the Offered Shares, see "The Offer" and "Other Regulatory and Statutory Disclosures" on pages 55 and 356, respectively.

(3) The Employee Reservation Portion shall not exceed [•]% of our post-Offer paid-up Equity Share capital. For further details, see "Offer Structure" on page 373. Unless the Employee Reservation Portion is under-subscribed, the value of allocation to an Eligible Employee Bidding in the Employee Reservation Portion shall not exceed ₹0.20 million. In the event of under-subscription in the Employee Reservation Portion (if any), the unsubscribed portion will be available for allocation and Allotment, proportionately to all Eligible Employees who have Bid in excess of ₹0.20 million, subject to the maximum value of Allotment made to such Eligible Employee not exceeding ₹0.50 million. The unsubscribed portion, if any, in the Employee Reservation Portion (after such allocation up to ₹0.50 million), shall be added to the Net Offer. Further, an Eligible Employee Bidding in the Employee Reservation Portion can also Bid in the Net Offer and such Bids will not be treated as multiple Bids subject to applicable limits. Our Company and the Selling Shareholder in consultation with the BRLMs, may offer a discount of up to [•]% to the Offer Price (equivalent of ₹ [•] per Equity Share) to Eligible Employees Bidding in the Employee Reservation Portion, subject to necessary approvals as may be required, and which shall be announced at least two Working Days prior to the Bid / Offer Opening Date.

Our Company and the Selling Shareholder in consultation with the Book Running Lead Managers, may consider a further issue of specified securities, including by way of a private placement to any person(s) of up to [●] Equity Shares aggregating up to ₹500.00 million, at its discretion, prior to the filing of the Red Herring Prospectus with the RoC. If the Pre-IPO Placement is undertaken, the Fresh Issue size will be reduced to the extent of such Pre-IPO Placement, subject to the minimum offer constituting at least [●]% of the post-offer paid-up Equity Share capital of the Company in compliance with Rule 19(2)(b) of the SCRR. On utilization of proceeds from the Pre-IPO Placement (if any) prior to the completion of the Offer, our Company shall appropriately intimate the subscribers to the Pre-IPO Placement that there is no guarantee that our Company may proceed with the Offer or the Offer may be successful and will result into listing of the Equity Shares on the Stock Exchanges. Further,

relevant disclosures in relation to such intimation to the subscribers to the Pre-IPO Placement (if any) shall be appropriately made in the relevant sections of the Red Herring Prospectus and Prospectus.

The Offer and Net Offer shall constitute [●]% and [●]% of the post-Offer paid-up Equity Share capital of our Company.

#### Objects of the Offer

The objects for which the Net Proceeds from the Offer shall be utilized are as follows:

Particulars	Amount <sup>(1)(2)</sup> (₹ in million)
Repayment and/or pre-payment, in full or part, of certain borrowings, availed by our Company and certain	1,920.00
of our Subsidiaries, namely, VMPL, PAWL, PMMIL, KGPL, KCPL and PMPL	
General corporate purposes <sup>(1)</sup>	[•]
Total	[•]

<sup>(1)</sup> To be finalised upon determination of the Offer Price and updated in the Prospectus prior to filing with the RoC. The amount utilised for general corporate purposes shall not exceed 25% of the Net Proceeds.

For further details, see "Objects of the Offer" on page 100.

## Aggregate pre-Offer and post-Offer shareholding of our Promoters, members of our Promoter Group, and Selling Shareholder as a percentage of our paid-up Equity Share capital

(a) The aggregate pre-Offer and post-Offer shareholding of our Promoters as a percentage of the pre-Offer and post-Offer paid-up Equity Share capital of our Company, respectively, is set out below:

Sr.	Name of the	Number of Equity	Percentage of the pre-	Number of Equity	Percentage of the post-
No.	Shareholder	Shares pre-Offer	Offer paid-up Equity	Shares post-Offer	Offer paid-up Equity
			Share capital (%)		Share capital (%)
1.	John K. Paul	13,755,625	21.93	[•]	[•]
2.	Francis K. Paul	13,755,625	21.93	[•]	[•]
3.	Naveen Philip	13,755,625	21.93	[•]	[•]
Tota	l	41,266,875	65.79	[•]	[•]

Except as disclosed above, none of the members of our Promoter Group hold any Equity Shares in our Company.

(b) The aggregate pre-Offer and post-Offer shareholding of the Selling Shareholder as a percentage of the pre-Offer and post-Offer paid-up Equity Share capital of the Company, respectively, is set out below:

Sr. No.	Name of the Shareholder	Number of Equity Shares pre-Offer	Percentage of the pre- Offer paid-up Equity	Number of Equity Shares post-Offer	Percentage of the post- Offer paid-up Equity
		•	Share capital (%)	*	Share capital (%)
1.	BanyanTree	21,333,330	34.01	[•]	[•]
Tota	1	21,333,330	34.01	[•]	[•]

For further details, see "Capital Structure" on page 71.

#### **Summary of Selected Financial Information**

The details of our Equity Share capital, Net worth, revenue from operations, profit for the year, earnings per Equity Share (basic and diluted), Net asset value per share and total borrowings (current and non-current) for the financial years ended March 31, 2023, 2022 and 2021 derived from the Restated Financial Information are as follows:

(₹ in million, unless otherwise stated)

Particulars	As at and for the year ended March 31,					
	2023	2022	2021			
Equity Share capital	125.44	125.44	125.44			
Revenue from operations	48,750.02	34,658.79	28,935.25			
Profit for the year	640.74	336.69	324.55			
Earnings per Equity Share						
- Basic (₹)	10.22	5.37	5.17			
- Diluted (₹)	10.22	5.37	5.17			
Total borrowings (current and non-current)	5,050.06	3,719.10	3,530.42			
Net asset value per share (₹)	54.69	44.62	39.22			
Net worth	3,430.44	2,798.86	2,460.02			

<sup>(2)</sup> If the Pre-IPO Placement is undertaken, the Fresh Issue size will be reduced to the extent of such Pre-IPO Placement, subject to the Offer constituting at least [●]% of the post-Offer paid-up Equity Share capital of our Company. Details of the Pre-IPO Placement, if undertaken, shall be included in the Red Herring Prospectus. On utilization of proceeds from the Pre-IPO Placement (if any) prior to the completion of the Offer, our Company shall appropriately intimate the subscribers to the Pre-IPO Placement that there is no guarantee that our Company may proceed with the Offer or the Offer may be successful and will result into listing of the Equity Shares on the Stock Exchanges. Further, relevant disclosures in relation to such intimation to the subscribers to the Pre-IPO Placement (if any) shall be appropriately made in the relevant sections of the Red Herring Prospectus and Prospectus.

For further details, see "Restated Financial Information" and "Other Financial Information" on pages 231 and 309, respectively.

#### Auditor's qualifications which have not been given effect to in the Restated Financial Information

There are no qualifications of Statutory Auditor which has not been given effect to in the Restated Financial Information.

#### **Summary table of outstanding litigations**

A summary of outstanding litigation proceedings involving our Company, Subsidiaries, Promoters and Directors, as applicable, as disclosed in the section titled "Outstanding Litigation and Other Material Developments" in terms of the SEBI ICDR Regulations and the Materiality Policy as of the date of this Draft Red Herring Prospectus is provided below:

Category of individuals / entities	Criminal proceedings	Tax proceedings	Statutory or regulatory proceedings	Disciplinary actions by SEBI or Stock Exchanges against our Promoters in the last five years, including outstanding action	Material civil litigation	Aggregate amount involved (₹ in million) <sup>(1)</sup>		
Company								
By the Company	$20^{*}$	NA	NA	NA	1	18.51		
Against the Company	6	72	16	NA	1	204.15		
Subsidiaries	Subsidiaries							
By the Subsidiary	24*	NA	1	NA	2	6.79		
Against the Subsidiary	1	59**	7#	NA	6	851.02		
<b>Directors (other than Pror</b>	noters)							
By the Directors	Nil	NA	NA	NA	Nil	Nil		
Against the Directors	Nil	Nil	Nil	NA	Nil	Nil		
Promoters								
By Promoters	Nil	NA	NA	NA	Nil	Nil		
Against Promoters	3	Nil	5#	Nil	2	21.69		

<sup>(1)</sup> To the extent ascertainable and quantifiable

As on the date of this Draft Red Herring Prospectus, our Company does not have any group company.

For further details, see "Outstanding Litigation and Material Developments" on page 340.

#### **Risk Factors**

The following is a summary of the top ten risk factors in relation to our Company:

#### Risks relating to our business and operations

- 1. The automotive industry is sensitive to changing economic conditions and various other factors. Any decline in demand for vehicles by individuals or entities may adversely impact our business prospects and results of operations.
- 2. We are subject to the significant influence of, and restrictions imposed by our OEMs pursuant to the terms of our dealership agreements that may adversely impact our business, results of operations, financial condition and prospects, including our ability to expand into new territories and acquire additional dealerships.
- 3. Non-renewal or termination or to require adverse material modifications of our dealership agreements with our OEMs or any adverse material modifications made by our OEMs thereto, will have a material and adverse impact on our business prospects and results of operations.
- 4. A large portion of our business operations are concentrated in the states of Kerala, Tamil Nadu and Karnataka. Any adverse developments in these states could have an adverse effect on our business, results of operations and financial condition.

#### Financial Risks

- 5. We have availed unsecured loans from banks and other financial institutions, which may be recalled on demand thereby impacting our liquidity, and financial position.
- 6. Our business is capital intensive. Difficult conditions in the global as well as Indian capital markets and economy generally may cause us to experience limited availability of funds, which may adversely affect our business and results of operations. We cannot assure you that we will be able to raise sufficient financing on acceptable terms, or at all.
- 7. Our Statutory Auditors have referred to certain emphasis of matter in their examination report on the Restated Financial Information.

<sup>\*</sup> Includes cases filed for alleged violation of Section 138 of NI Act

<sup>\*\*</sup> Includes three material cases involving PMMIL where writ petition has been filed and pending before the concerned High Court

<sup>#</sup> Includes notices issued by statutory and regulatory authorities

#### Other Risks

- 8. Our Promoters, John K Paul, Francis K Paul and Naveen Philip, have provided personal guarantees for loan facilities obtained by us, and any failure or default by us to repay such loans could trigger repayment obligations on our Promoters, which may impact our Promoters' ability to effectively service their obligations as our Promoters and thereby, adversely impact our business and operations.
- 9. Our Company was incorporated in 1983 and we are unable to trace some of our historical records. We cannot assure you that no legal proceedings or regulatory actions will be initiated against our Company in the future in relation to the untraceable filings and corporate records, which may impact our financial condition and reputation.
- 10. Our Promoters, who are also Directors, Key Management Personnel and Senior Management have interests in our business other than reimbursement of expenses incurred or normal remuneration or benefits. They may cause our Company to take actions, or refrain from taking actions, in order to benefit themselves instead of our Company's interests or the interests of its other Shareholders and which may be harmful to our Company's interests or the interests of our other Shareholders, which may materially adversely impact our business, financial condition, results of operations and cash flows.

For details of the risks applicable to us, see "Risk Factors" on page 26.

#### Summary table of contingent liabilities

The following is a summary table of our contingent liabilities as at March 31, 2023 as per Ind AS 37 – Provisions, Contingent Liabilities and Contingent Assets:

(₹ in million)

Particulars	As at March 31, 2023
Service tax related matters	18.93
Excise related matters	3.03
KVAT related matters	112.54
Income tax matters	38.04
Employees state insurance/provident fund demand	7.95
Customer claims	106.82
GST related matters	7.43

For further details of our contingent liabilities as per Ind AS 37 – Provisions, Contingent Liabilities and Contingent Assets, see "Restated Financial Information – Annexure VI – Note 25: Contingent liabilities and commitments" and "Management's Discussion and Analysis of Financial Condition and Results of Operations" on pages 278 and 312, respectively.

#### Summary of related party transactions and balances

The details of related party transactions and balance receivable from/(payable) of our Company for the Fiscal ended March 31, 2023, March 31, 2022 and March 31, 2021, as per Ind AS 24 – Related Party Disclosures as per Restated Financial Information are set forth in the table below:

(₹ in million)

Particulars	Nature of	For the Financial Year ended					
	transactions/balances	March	% of	March	% of	March	% of revenue
		31, 2023	revenue	31, 2022	revenue	31, 2021	from
			from		from		operations
			operations		operations		
	Revenue from operations	0.03	0.00%	-	0.00%	0.04	0.00%
Human Resource							
Development							
Keracon Equipments Private	Revenue from operations	-	0.00%	62.19	0.18%	36.83	0.13%
Limted							
	Revenue from operations	3.06	0.01%	1.90	0.01%	1.37	0.00%
Limited							
Kuttukaran Trading Ventures		0.17	0.00%	-	0.00%	-	0.00%
Keracon Equipments Private	Expense reimbursed by the	-	0.00%	0.06	0.00%	0.06	0.00%
Limted	Company						
Kuttukaran Trading Ventures	Expense reimbursed by the	0.86	0.00%	-	0.00%	-	0.00%
	Company						
Kuttukaran Institute for	1	-	0.00%	-	0.00%	0.04	0.00%
Human Resource	Company						
Development							
Prabal Motors Private		0.14	0.00%	-	0.00%	-	0.00%
Limited	Company						
Kuttukaran Institute for	Expense reimbursed on	0.58	0.00%	0.08	0.00%	0.10	0.00%
Human Resource	behalf of the Company						
Development							

Particulars	Nature of	re of For the Financial Year ended					
1 ar ticulars	transactions/balances	March	% of	March	% of	March	% of revenue
		31, 2023	revenue	31, 2022	revenue	31, 2021	from
			from		from		operations
		0.44	operations	0.24	operations	0.4.5	0.001
Kuttukaran Homes LLP	Expense reimbursed on behalf of the Company	0.41	0.00%	0.24	0.00%	0.16	0.00%
Prabal Motors Private Limited	Expense reimbursed on behalf of the Company	2.36	0.00%	1.46	0.00%	0.68	0.00%
Kuttukaran Trading Ventures	Expense reimbursed on behalf of the Company	0.49	0.00%	-	0.00%	-	0.00%
Kuttukaran Trading Ventures	Repairs and maintenance	0.79	0.00%	_	0.00%	_	0.00%
Francis K. Paul	Rent paid	9.03	0.02%	5.78	0.02%	5.03	0.02%
John K. Paul	Rent paid	0.92	0.00%	0.79	0.00%	0.69	0.00%
Naveen Philip	Rent paid	3.48	0.01%	2.87	0.01%	2.66	0.01%
Kuttukaran Trading Ventures	Rent paid	12.31	0.03%	-	0.00%	-	0.00%
Leela Philip	Rent paid	-	0.00%	-	0.00%	0.05	0.00%
Kuttukaran Homes LLP	Rent paid	20.69	0.04%	19.98	0.06%	15.26	0.05%
Rushil John	Rent paid	0.79	0.00%	0.75	0.00%	0.45	0.00%
Prabal Motors Private Limited	Purchase of assets	-	0.00%	-	0.00%	0.12	0.00%
Prabal Motors Private Limited	Sale of asset	-	0.00%	0.08	0.00%	-	0.00%
Kuttukaran Homes LLP	Sale of asset	-	0.00%	-	0.00%	41.32	0.14%
Francis K. Paul	Loan (availed)/ repaid from directors	(3.12)	0.01%	-	0.00%	-	0.00%
John K. Paul	Loan (availed)/ repaid from directors	(6.12)	0.01%	(1.20)	0.00%	(0.10)	0.00%
Naveen Philip	Loan (availed)/ repaid from directors	(22.04)	0.05%	(35.90)	0.10%	28.82	0.10%
Francis K. Paul	Commission and incentive to KMP	3.00	0.01%	1.50	0.00%	1.50	0.01%
John K. Paul	Commission and incentive to KMP	3.00	0.01%	1.50	0.00%	1.50	0.01%
Naveen Philip	Commission and incentive to KMP	3.00	0.01%	1.00	0.00%	-	0.00%
Others	Commission and incentive to KMP	3.90	0.01%	1.10	0.00%	-	0.00%
Francis K. Paul	Remuneration to KMP	10.75	0.02%	7.38	0.02%	5.67	0.02%
John K. Paul	Remuneration to KMP	8.78	0.02%	7.38	0.02%	5.67	0.02%
Naveen Philip	Remuneration to KMP	8.78	0.02%	7.41	0.02%	7.17	0.02%
1	Remuneration to KMP	-	0.00%	10.00	0.03%	10.61	0.04%
Mundanilkunnathil							
Raj Narayan	Remuneration to KMP	5.60	0.01%	-	0.00%	-	0.00%
Others	Remuneration to KMP	13.35	0.03%	9.53	0.03%	7.51	0.03%
Independent Directors	Sitting fees to independent directors	4.00	0.01%	3.38	0.01%	0.95	0.00%
Prabal Motors Private Limited	Trade receivables	-	0.00%	0.12	0.00%	-	0.00%
Kuttukaran Institute for Human Resource	Trade receivables	0.19	0.00%	-	0.00%	0.01	0.00%
Development							
Keracon Equipments Private	Trade receivables	_	0.00%	9.91	0.03%	2.96	0.01%
Limited							
Kuttukaran Homes LLP	Dues to creditors for expenses and others	(1.06)	0.00%	(1.55)	0.00%	(1.59)	0.01%
Kuttukaran Trading Ventures	Dues to creditors for expenses and others	(0.39)	0.00%	-	0.00%	-	0.00%
Naveen Philip	Payable to KMP	(0.04)	0.00%	(0.27)	0.00%	(1.77)	0.01%
Rushil John	Payable to KMP	(0.06)	0.00%	(0.06)	0.00%	(0.05)	0.00%
John K. Paul	Payable to KMP	(3.00)	0.01%	(1.50)	0.00%	(1.56)	0.01%
Francis K. Paul	Payable to KMP	(3.37)	0.01%	(1.83)	0.01%	(2.05)	0.01%
Others	Payable to KMP	(3.90)	0.01%	(1.10)	0.00%	-	0.00%
John K. Paul	Loan from director	(36.12)	0.07%	(18.25)	0.05%	(17.05)	0.06%
Francis K. Paul	Loan from director	(35.43)	0.07%	(17.55)	0.05%	(17.65)	0.06%
Naveen Philip	Loan from director	(27.30)	0.06%	(37.38)	0.11%	(1.48)	0.01%

For further details, see "Restated Financial Information - Annexure VI - Note 33: Related Party Transactions" on page 289.

### **Financing Arrangements**

Our Promoters, members of our Promoter Group, our Directors and their relatives have not financed the purchase by any other person of securities of our Company other than in the normal course of the business of the financing entity during the period of six months immediately preceding the date of this Draft Red Herring Prospectus.

## Weighted average price at which the specified securities were acquired by our Promoters and Selling Shareholder in the one year preceding the date of this Draft Red Herring Prospectus

Our Promoters and Selling Shareholder have not acquired any specified securities in the one year preceding the date of this Draft Red Herring Prospectus.

#### Average cost of acquisition of Equity Shares of our Promoters and the Selling Shareholder

The average cost of acquisition of our Promoters and the Selling Shareholder as on the date of this Draft Red Herring Prospectus is as follows:

Sr. No.	Name of Promoters/ Selling Shareholder	Number of Equity Shares	Average cost of acquisition per Equity Share* (in ₹)
Promot	ers		
1.	John K. Paul	13,755,625	0.19
2.	Francis K. Paul	13,755,625	0.19
3.	Naveen Philip	13,755,625	0.53
Selling S	Shareholder		
1.	BanyanTree	21,333,330	30.47

<sup>\*</sup> As certified by R.G.N. Price & Co., Chartered Accountants, by way of certificate dated September 28, 2023.

# Details of price at which Equity Shares were acquired by the Promoters, members of our Promoter Group, Selling Shareholder and Shareholders with special rights in the last three years preceding the date of this Draft Red Herring Prospectus

Except as stated below, there are no Equity Shares that were acquired in the last three years preceding the date of this Draft Red Herring Prospectus, by the Promoters, members of our Promoter Group, Selling Shareholder and Shareholders with special rights in the Company.

The details of the price at which the acquisition of Equity Shares were undertaken in the last three years preceding the date of this Draft Red Herring Prospectus are stated below:

Sr.	Name of Promoter/	Category	Date of acquisition	Number of equity	Face	Acquisition price per
No.	Selling Shareholder		of the Equity Shares	shares acquired	value^	<b>Equity Share* (in ₹)</b>
1.	John K. Paul	Promoter	Nil	Nil	2	Nil
2.	Francis K. Paul	Promoter	Nil	Nil	2	Nil
3.	Naveen Philip	Promoter	Nil	Nil	2	Nil
4.	BanyanTree	Selling Shareholder	Nil	Nil	2	Nil

<sup>\*</sup> As certified by R.G.N. Price & Co., Chartered Accountants, by way of certificate dated September 28, 2023.

## Weighted average cost of acquisition of specified securities transacted in one year, eighteen months and three years preceding the date of this Draft Red Herring Prospectus:

Period	Weighted average cost of acquisition per Equity Share (in ₹)*	Cap Price is 'x' times the weighted average cost of acquisition^	Range of acquisition price per Equity Share: lowest price – highest price (in ₹)*
Last one year preceding the date of this Draft Red Herring Prospectus	Nil	[•]	Nil
Last 18 months preceding the date of this Draft Red Herring Prospectus	Nil	[•]	Nil
Last three years preceding the date of this Draft Red Herring Prospectus	Nil	[•]	Nil

<sup>\*</sup> As certified by R.G.N. Price & Co., Chartered Accountants by way of their certificate dated September 28, 2023.

#### Details of the pre-IPO placement

Our Company and the Selling Shareholder in consultation with the Book Running Lead Managers, may consider a further issue of specified securities, including by way of a private placement to any person(s) of up to [●] Equity Shares aggregating up to ₹500.00 million prior to the filing of the Red Herring Prospectus with the RoC. If the Pre-IPO Placement is undertaken, the Fresh Issue size will be reduced to the extent of such Pre-IPO Placement, subject to the minimum offer constituting at least [●]% of the post-offer paid-up Equity Share capital of the Company in compliance with Rule 19(2)(b) of the SCRR. On

<sup>^</sup> Pursuant to a resolution passed by our Board on August 31, 2023 and a resolution passed by the Shareholders on September 8, 2023, each equity share of face value of ₹ 10 each has been sub-divided into 5 Equity Shares of face value of ₹ 2 each. Accordingly, the authorised share capital of our Company was sub-divided from 15,000,000 equity shares of face value of ₹ 10 each to 75,000,000 Equity Shares of face value of ₹ 2 each. Further, issued, subscribed and paid-up capital of our Company was sub-divided from 12,544,289 equity shares of face value of ₹ 10 each to 62,721,445 Equity Shares of face value of ₹ 2 each.

<sup>^</sup> To be updated upon finalisation of the Price Band

utilization of proceeds from the Pre-IPO Placement (if any) prior to the completion of the Offer, our Company shall appropriately intimate the subscribers to the Pre-IPO Placement that there is no guarantee that our Company may proceed with the Offer, or the Offer may be successful and will result into listing of the Equity Shares on the Stock Exchanges. Further, relevant disclosures in relation to such intimation to the subscribers to the Pre-IPO Placement (if any) shall be appropriately made in the relevant sections of the Red Herring Prospectus and Prospectus.

#### Issuance of Equity Shares in the last one year for consideration other than cash

Our Company has not issued any Equity Shares for consideration other than cash in the last one year preceding the date of this Draft Red Herring Prospectus.

#### Any split/consolidation of Equity Shares in the last one year

Pursuant to a resolution passed by our Board on August 31, 2023 and a resolution passed by the Shareholders on September 8, 2023, each equity share of face value of ₹10 each has been sub-divided into 5 Equity Shares of face value of ₹2 each. Accordingly, the authorised share capital of our Company was sub-divided from 15,000,000 equity shares of face value of ₹10 each to 75,000,000 Equity Shares of face value of ₹2 each. Further, issued, subscribed and paid-up capital of our Company was sub-divided from 12,544,289 equity shares of face value of ₹10 each to 62,721,445 Equity Shares of face value of ₹2 each. For details, see "Capital Structure – Notes to the Capital Structure – Equity share capital history of our Company" on page 71.

#### Exemption from complying with any provisions of securities laws, if any, granted by SEBI

As on the date of this Draft Red Herring Prospectus, our Company has not obtained any exemption from the SEBI from strict compliance with any provisions of securities laws including the SEBI ICDR Regulations.

### CERTAIN CONVENTIONS, PRESENTATION OF FINANCIAL, INDUSTRY AND MARKET DATA AND CURRENCY OF PRESENTATION

#### **Certain Conventions**

All references to "India" in this Draft Red Herring Prospectus are to the Republic of India and its territories and possessions and all references herein to the "Government", "Indian Government", "Gol", "Central Government" or the "State Government" are to the Government of India, central or state, as applicable. All references to the "US", "U.S." "USA" or "United States" are to the United States of America and its territories and possessions.

Unless otherwise specified, any time mentioned in this Draft Red Herring Prospectus is in IST. Unless indicated otherwise, all references to a year in this Draft Red Herring Prospectus are to a calendar year.

Unless stated otherwise, all references to page numbers in this Draft Red Herring Prospectus are to the page numbers of this Draft Red Herring Prospectus.

#### **Financial Data**

Our Company's Financial Year commences on April 1 of the immediately preceding calendar year and ends on March 31 of that particular calendar year. Unless stated otherwise, all references in this Draft Red Herring Prospectus to the terms Fiscal or Financial Year or FY unless stated otherwise, are to the 12 month period commencing on April 1 of the immediately preceding calendar year and ending on March 31 of that particular calendar year.

Unless stated otherwise or where the context otherwise requires, the financial information and financial ratios in this Draft Red Herring Prospectus is derived from the Restated Financial Information and Pro Forma Financial Information.

The restated consolidated financial information of our Company, comprising of the restated consolidated balance sheet as at March 31, 2023, March 31, 2022 and March 31, 2021, the restated consolidated statements of profit and loss (including other comprehensive income), the restated consolidated statement of changes in equity, the restated consolidated statement of cash flows for the financial years ended March 31, 2023, March 31, 2022 and March 31, 2021, the summary statement of significant accounting policies, the statement of adjustments to restated consolidated financial information and the notes to the restated consolidated financial information prepared in accordance with Ind AS, and restated in accordance with requirements of Section 26 of Part I of Chapter III of Companies Act, the SEBI ICDR Regulations and the Guidance Note on "Reports in Company Prospectuses (Revised 2019)" issued by ICAI, as amended.

We have also included in this Draft Red Herring Prospectus, the Pro Forma Financial Information comprising of pro forma consolidated balance sheet as at March 31, 2023 and pro forma consolidated statement of profit and loss for the years ended March 31, 2023 read with selected explanatory notes thereon. The Pro Forma Financial Information has been prepared by our Company to illustrate the impact of acquisition of KEPL made during the year ended March 31, 2023 and its financial performance for the years ended March 31, 2023 as if the acquisition had taken place at the beginning of the earliest reported year presented. For further details, see "History and Certain Corporate Matters – Details regarding material acquisitions or divestments of business/ undertakings, mergers, amalgamations or any revaluation of assets, in the last ten years" and "Risk Factors – The Pro Forma Financial Information included in this Draft Red Herring Prospectus has been prepared by our Independent Chartered Accountant and is not indicative of our expected results or operations in the future periods or our future financial position or a substitute for our past results" on pages 197 and 31, respectively.

For further information, see "Restated Financial Information" and "Pro Forma Financial Information" on pages 231 and 299, respectively.

In this Draft Red Herring Prospectus, any discrepancies in any table between the total and the sums of the amounts listed are due to rounding off. All figures in decimals have been rounded off to the second decimal and all percentage figures have been rounded off to two decimal places. In certain instances, (i) the sum or percentage change of such numbers may not conform exactly to the total figure given; and (ii) the sum of the numbers in a column or row in certain tables may not conform exactly to the total figure given for that column or row. However, where any figures that may have been sourced from third-party industry sources are rounded-off to other than two decimal points in their respective sources, such figures appear in this Draft Red Herring Prospectus as rounded-off to such number of decimal points as provided in such respective sources.

Unless the context otherwise indicates, any percentage amounts, or ratios (excluding certain operational metrics), relating to the financial information of our Company as set forth in "Risk Factors", "Our Business", "Management's Discussion and Analysis of Financial Condition and Results of Operations" and "Other Financial Information" on pages 26, 161, 312 and 309, respectively, and elsewhere in this Draft Red Herring Prospectus have been calculated on the basis of amounts derived from our Restated Financial Information.

#### **Non-GAAP Financial Measures**

Certain Non-GAAP financial measures relating to our financial performance such as, EBIT, EBITDA, EBITDA Margin, Gross Profit, Gross Margin, PAT Margin and other financial parameters such as Net debt/ (net cash), Net worth, Return on Net worth, Return on Capital employed, Net asset value per share and Debt to Equity (together, "Non-GAAP Measures"), and certain

other industry metrics and financial parameters have been included in this Draft Red Herring Prospectus. We compute and disclose such financial measures relating to our financial performance as we consider such information to be useful measures of our business and financial performance for investors and other users. These Non-GAAP financial measures and other information relating to financial performance may not be computed on the basis of any standard methodology that is applicable across the industry and therefore may not be comparable to financial measures of similar nomenclature that may be computed and presented by other companies and are not measures of operating performance or liquidity defined by Ind AS. Such supplemental financial and operational information should not be considered in isolation or as a substitute for an analysis of our Restated Financial Information disclosed elsewhere in this Draft Red Herring Prospectus. For further details see "Management's Discussion and Analysis of Financial Condition and Results of Operations" on page 312 and "Other Financial Information" on page 309.

#### **Currency and Units of Presentation**

All references to:

- "Rupees" or "₹" or "INR" or "Rs." are to Indian Rupee, the official currency of the Republic of India; and
- "USD" or "US\$" or "\$" are to United States Dollar, the official currency of the United States of America.

Our Company has presented certain numerical information in this Draft Red Herring Prospectus in "million" units or in whole numbers where the numbers have been too small to represent in such units. One million represents 1,000,000,000, one billion represents 1,000,000,000 and one trillion represents 1,000,000,000. One lakh represents 100,000 and one crore represents 10,000,000.

Figures sourced from third-party industry sources may be expressed in denominations other than millions or may be rounded off to other than two decimal points in the respective sources, and such figures have been expressed in this Draft Red Herring Prospectus in such denominations or rounded-off to such number of decimal points as provided in such respective sources.

#### **Exchange Rates**

This Draft Red Herring Prospectus contains conversion of certain other currency amounts into Indian Rupees that have been presented solely to comply with the SEBI ICDR Regulations. These conversions should not be construed as a representation that these currency amounts could have been, or can be converted into Indian Rupees, at any particular rate or at all.

The following table sets forth, for the periods indicated, information with respect to the exchange rate between the Rupee and other currencies:

(Amount in ₹, unless otherwise specified)

Currency		As at			
	March 31, 2023 March 31, 2022 March 31, 2021				
1 USD	82.22	75.81	73.50		

 $Source: For eign\ exchange\ reference\ rates\ as\ available\ on\ www.fbil.org. in$ 

Note: Exchange rate is rounded off to two decimal point

Please note that the above exchange rates have been provided for indicative purposes only and the amounts reflected in our Restated Financial Information or Pro Forma Financial Information may not have been converted using any of the above-mentioned exchange rates.

#### **Industry and Market Data**

Unless stated otherwise, information pertaining to the industry in which our Company operates in and market data used in this Draft Red Herring Prospectus has been obtained or derived from the CRISIL Report and publicly available information as well as other industry publications and sources.

CRISIL is an independent agency which has no relationship with our Company, our Promoters, any of our Directors, KMPs, SMPs or the Book Running Lead Managers. The CRISIL Report has been commissioned by and paid for by our Company pursuant to an engagement letter with CRISIL dated July 24, 2023, exclusively for the purposes of confirming our understanding of the industry in which the Company operates, in connection with the Offer. The CRISIL Report is available on the website of our Company at www.popularmaruti.com/investor-relations/investor-update/reports/industry-report/ until the Bid/ Offer Closing Date.

Unless otherwise indicated, industry and market data used throughout this Draft Red Herring Prospectus has been obtained or derived from the CRISIL Report has been commissioned by our Company for an agreed fee, and which is subject to the following disclaimer:

"CRISIL Market Intelligence & Analytics (CRISIL MI&A), a division of CRISIL Limited (CRISIL) has taken due care and caution in preparing this report (Report) based on the Information obtained by CRISIL from sources which it considers reliable (Data). However, CRISIL does not guarantee the accuracy, adequacy or completeness of the Data / Report and is not responsible for any errors or omissions or for the results obtained from the use of Data / Report. This Report is not a

recommendation to invest / disinvest in any entity covered in the Report and no part of this Report should be construed as an expert advice or investment advice or any form of investment banking within the meaning of any law or regulation. CRISIL especially states that it has no liability whatsoever to the subscribers / users / transmitters/ distributors of this Report. Without limiting the generality of the foregoing, nothing in the Report is to be construed as CRISIL providing or intending to provide any services in jurisdictions where CRISIL does not have the necessary permission and/or registration to carry out its business activities in this regard. Popular Vehicles and Services Limited will be responsible for ensuring compliances and consequences of non-compliances for use of the Report or part thereof outside India. CRISIL MI&A operates independently of, and does not have access to information obtained by CRISIL Ratings Limited, which may, in their regular operations, obtain information of a confidential nature. The views expressed in this Report are that of CRISIL MI&A and not of CRISIL Ratings Limited. No part of this Report may be published/reproduced in any form without CRISIL's prior written approval."

Industry publications generally state that the information contained in such publications has been obtained from publicly available documents from various sources believed to be reliable, but their accuracy, completeness and underlying assumptions are not guaranteed, and their reliability cannot be assured. Accordingly, no investment decisions should be based on such information. Although we believe that the industry and market data used in this Draft Red Herring Prospectus is reliable, the data used in these sources may have been re-classified by us for the purposes of presentation. Data from these sources may also not be comparable.

The extent to which the market and industry data used in this Draft Red Herring Prospectus is meaningful depends on the reader's familiarity with and understanding of the methodologies used in compiling such data. There are no standard data gathering methodologies in the industry in which business of our Company is conducted, and methodologies and assumptions may vary widely among different industry sources. There can be no assurance that such third-party statistical, financial and other industry information is either complete or accurate. Such data involves risks, uncertainties and numerous assumptions and is subject to change based on various factors, including those discussed in "Risk Factors – This Draft Red Herring Prospectus contains information from industry sources including the industry report commissioned from CRISIL exclusively for the Offer and paid for by the Company. Investors are advised not to place undue reliance on such information", on page 44.

In accordance with the SEBI ICDR Regulations, "Basis for Offer Price" on page 108 includes information relating to our peer group companies. Such information has been obtained from publicly available sources believed to be reliable, but their accuracy, completeness and underlying assumptions are not guaranteed, and their reliability cannot be assured. Accordingly, no investment decisions should be based on such information.

#### FORWARD-LOOKING STATEMENTS

This Draft Red Herring Prospectus contains certain "forward-looking statements". All statements contained in this Draft Red Herring Prospectus that are not statements of historical fact constitute "forward-looking statements". All statements regarding our expected financial condition and results of operations, business, plans and prospects are "forward-looking statements".

These forward-looking statements generally can be identified by words or phrases such as "aim", "anticipate", "believe", "expect", "estimate", "intend", "likely to", "seek to", "shall", "objective", "plan", "project", "propose", "will", "will continue", "will pursue" or other words or phrases of similar import. Similarly, statements that describe our expected financial condition, results of operations, business, prospects, strategies, objectives, plans or goals are also forward-looking statements. All forward-looking statements whether made by us or any third parties in this Draft Red Herring Prospectus are based on our current plans, estimates, presumptions and expectations and are subject to risks, uncertainties and assumptions about us that could cause actual results to differ materially from those contemplated by the relevant forward-looking statement, including but not limited to, regulatory changes pertaining to the industry in which we have businesses and our ability to respond to them, our ability to successfully implement our strategy, our growth and expansion, technological changes, our exposure to market risks, general economic and political conditions which have an impact on our business activities or investments, the monetary and fiscal policies of India, inflation, deflation, unanticipated turbulence in interest rates, foreign exchange rates, equity prices or other rates or prices, the performance of the financial markets in India and globally, changes in domestic laws, regulations and taxes and changes in competition in the industries in which we operate, incidence of natural calamities and/or acts of violence.

Certain important factors that could cause actual results to differ materially from our expectations include, but are not limited to, the following:

- The automotive industry is sensitive to changing economic conditions and various other factors. Any decline in demand for vehicles by individuals or entities may adversely impact our business prospects and results of operations.
- We are subject to the significant influence of, and restrictions imposed by our OEMs pursuant to the terms of our dealership agreements that may adversely impact our business, results of operations, financial condition and prospects, including our ability to expand into new territories and acquire additional dealerships.
- Non-renewal or termination or to require adverse material modifications of our dealership agreements with our OEMs or any adverse material modifications made by our OEMs thereto, will have a material and adverse impact on our business prospects and results of operations.
- A large portion of our business operations are concentrated in the states of Kerala, Tamil Nadu and Karnataka. Any adverse developments in these states could have an adverse effect on our business, results of operations and financial condition.
- We have availed unsecured loans from banks and other financial institutions, which may be recalled on demand thereby impacting our liquidity, and financial position.
- Our business is capital intensive. Difficult conditions in the global as well as Indian capital markets and economy generally may cause us to experience limited availability of funds, which may adversely affect our business and results of operations. We cannot assure you that we will be able to raise sufficient financing on acceptable terms, or at all.
- Our Statutory Auditors have referred to certain emphasis of matter in their examination report on the Restated Financial Information.
- Our Promoters, John K Paul, Francis K Paul and Naveen Philip, have provided personal guarantees for loan facilities obtained by us, and any failure or default by us to repay such loans could trigger repayment obligations on our Promoters, which may impact our Promoters' ability to effectively service their obligations as our Promoters and thereby, adversely impact our business and operations.
- Our Company was incorporated in 1983 and we are unable to trace some of our historical records. We cannot assure you that no legal proceedings or regulatory actions will be initiated against our Company in the future in relation to the untraceable filings and corporate records, which may impact our financial condition and reputation.
- Our Promoters, who are also Directors, Key Management Personnel and Senior Management have interests in our business other than reimbursement of expenses incurred or normal remuneration or benefits. They may cause our Company to take actions, or refrain from taking actions, in order to benefit themselves instead of our Company's interests or the interests of its other Shareholders and which may be harmful to our Company's interests or the interests of our other Shareholders, which may materially adversely impact our business, financial condition, results of operations and cash flows.

Certain information in "Industry Overview", "Our Business" and "Management's Discussion and Analysis of Financial Condition and Results of Operations on pages 121, 161 and 312, respectively, of this Draft Red Herring Prospectus have been obtained from the CRISIL Report. The CRISIL Report is available on the website of our Company at www.popularmaruti.com/investor-relations/investor-update/reports/industry-report/.

For further discussion of factors that could cause the actual results to differ from the expectations, see "Risk Factors", "Our Business" and "Management's Discussion and Analysis of Financial Condition and Results of Operations" on pages 26, 161 and 312, respectively. By their nature, certain market risk disclosures are only estimates and could be materially different from what actually occurs in the future. As a result, actual future gains or losses could materially differ from those that have been estimated and are not a guarantee of future performance.

Forward-looking statements reflect current views as of the date of this Draft Red Herring Prospectus and are not a guarantee of future performance. There can be no assurance to Bidders that the expectations reflected in these forward-looking statements will prove to be correct. Given these uncertainties, Bidders are cautioned not to place undue reliance on such forward-looking statements and not to regard such statements to be a guarantee of our future performance.

These statements are based on our management's belief and assumptions, which in turn are based on currently available information. Although we believe the assumptions upon which these forward-looking statements are based on are reasonable, any of these assumptions could prove to be inaccurate and the forward-looking statements based on these assumptions could be incorrect. Given these uncertainties, Bidders are cautioned not to place undue reliance on such forward-looking statements and not to regard such statements as a guarantee of future performance. Neither our Company, our Promoters, our Directors, the BRLMs nor any of their respective affiliates have any obligation to update or otherwise revise any statements reflecting circumstances arising after the date hereof or to reflect the occurrence of underlying events, even if the underlying assumptions do not come to fruition.

In accordance with the requirements of the SEBI ICDR Regulations, our Company shall ensure that Bidders in India are informed of material developments from the date of the Red Herring Prospectus in relation to the statements and undertakings made by them in this Draft Red Herring Prospectus until the time of the grant of listing and trading permission by the Stock Exchanges for this Offer. Further, the Selling Shareholder shall ensure that Bidders in India are informed of material developments from the date of the Red Herring Prospectus in relation to the statements and undertakings specifically made or confirmed by the Selling Shareholder in the Red Herring Prospectus and the Prospectus until the time of the grant of listing and trading permission by the Stock Exchanges for this Offer.

#### **SECTION II: RISK FACTORS**

An investment in Equity Shares involves a high degree of risk. You should carefully consider each of the following risk factors and all other information set forth in this Draft Red Herring Prospectus, including the risks and uncertainties described below, before making an investment in the Equity Shares. In order to obtain a complete understanding about us, investors should read this section together with "Industry Overview", "Our Business", "Key Regulations and Policies" and "Management's Discussion and Analysis of Financial Condition and Results of Operations" on pages 121, 161, 188 and 312, respectively, as well as the Restated Financial Information, and other financial information included elsewhere in this Draft Red Herring Prospectus. You should consult your tax, financial and legal advisors about the particular consequences to you of an investment in the Equity Shares.

The risks and uncertainties described below are not the only risks that we currently face or are relevant to us, our Equity Shares, the industry in which we operate or to India. Additional risks and uncertainties not presently known to us or that we currently believe to be immaterial may also materially and adversely affect our business, prospects, financial condition and results of operations and cash flows. If any or some combination of the following risks, or other risks that we do not currently know about or believe to be material, actually occur, our business, financial condition and results of operations and cash flows could suffer, the trading price of, and the value of your investment in, our Equity Shares could decline, and you may lose all or part of your investment. In making an investment decision, you must rely on your own examination of our Company and the terms of this Offer, including the merits and risks involved.

Unless specified in the relevant risk factors below, we are not in a position to quantify the financial or other implication of any of the risks mentioned in this section. Prospective investors should pay particular attention to the fact that our Company is incorporated under the laws of India and is subject to a legal and regulatory environment, which may differ in certain respects from that of other countries.

Unless otherwise indicated, industry and market information included in this section is derived from the report titled "An assessment of the automobile dealership industry in India" dated September, 2023 prepared by CRISIL and commissioned and paid for by our Company exclusively in connection with the Offer. Also see "Risk Factors - This Draft Red Herring Prospectus contains information from industry sources including the industry report commissioned from CRSIL exclusively for the Offer and paid for by the Company. Investors are advised not to place undue reliance on such information" on page 44.

This Draft Red Herring Prospectus also contains forward-looking statements that involve risks and uncertainties. Our results could differ materially from such forward-looking statements as a result of certain factors, including the considerations described below and elsewhere in this document. For details, see "Forward Looking Statements" on page 24.

Unless otherwise indicated or the context requires otherwise, the financial information included herein are based on our Restated Financial Information, included in this Draft Red Herring Prospectus. For further information, see "Financial Information" on page 231.

#### INTERNAL RISK FACTORS

#### Risks Relating to our Business and Operations

1. The automotive industry is sensitive to changing economic conditions and various other factors. Any decline in demand for vehicles by individuals or entities may adversely impact our business prospects and results of operations.

There are several factors which affect the sales of new and pre-owned vehicles in India which are difficult to predict, including but not limited to the state of the economy, fuel prices, credit availability, interest rates, consumer preferences, the level of personal discretionary spending, unemployment rates, vehicle production levels and capacity, auto emission and fuel economy standards, the rate of inflation, currency exchange rates, tariffs, incentives, intensity of industry competition, product quality, the rise of ride-sharing platforms, improvement in public transport infrastructure, technological innovations, restrictions under environmental laws etc. As a result, the overall demand for our new and pre-owned vehicles may decline, which could adversely affect our business. Further, the rise in demand for electric vehicles and the growth in electric vehicles segment may adversely affect the demand for other passenger and commercial vehicles sold by us. As on date of this draft red herring prospectus, most of our OEMs have not started producing electric vehicles to cater to the increasing demand for such vehicles in the market. This may lead to decline in demand for our OEMs resulting in a decrease in demand for our car dealerships. Furthermore, since our sale of new and pre-owned vehicles is closely integrated with our authorised service centres, any decline in demand for new and pre-owned vehicles will also affect demand for our services provided in our authorized service centres. While we have been able to achieve significant growth in our revenue and profits in the last Fiscal, we may not be able to maintain the same level of growth in the coming fiscals.

Demand for certain types of pre-owned vehicles may suddenly decline due to the introduction of innovative technologies for new vehicles, such as autonomous driving systems or change in laws pertaining to carbon emission by cars and creation of new legal norms such as ban of diesel cars in major cities in India. The pre-owned vehicles procured by us may not offer such innovative features or cater to the change in laws of India. There can be no assurance that our entire pre-owned vehicle inventory will be sold in the future.

Our vehicle sales, service and spares businesses could also be adversely affected by changes in the automotive industry driven by new technologies, including autonomous and electric vehicles, and accident-avoidance technology. If new vehicle production exceeds the new vehicle industry selling rate, our new vehicle gross profit per vehicle sold could be adversely impacted by excess supply and any resulting changes in incentive, marketing, and other programs of OEMs.

Any tightening of the credit markets and credit conditions in India may decrease the availability of automotive loans and adversely impact our new and pre-owned vehicle sales and margins. In particular, if banks and NBFCs apply higher credit standards in respect of loans provided by them generally or in respect of vehicle loans or if there is a decline in the overall availability of credit in the lending market, the ability of consumers to purchase vehicles could be adversely impacted, which could have a material adverse effect on our business and results of operations.

The imposition of new tariffs, duties, withdrawal of incentive schemes or any increase in prices for vehicles and vehicle components imported into India can adversely impact demand for such vehicles. For instance, the GoI has announced the withdrawal of the faster adoption and manufacturing of electric vehicles II scheme ("FAME II") from March 2024. FAME II provided subsidies to manufacturers and buyers of electric vehicles and also provided incentives for setting up charging infrastructure for such electric vehicles. Withdrawal of incentives provided under FAME II has led to the increase in prices of certain electric vehicles, including electric three-wheeler and privately registered electric two-wheelers, and has therefore reduced its demand, affecting our sales of electric two-wheeler and three-wheeler vehicles. Further, the Ministry of Road Transport and Highways recently amended the Automotive Industry Standards (AIS) 156 and AIS -038 (Rev 2) norms, a stringent testing and certification standard, to ensure better safety following reports of several fire related incidents involving electric vehicles, in the summer. The amended AIS156 norms requires certification of certain electric vehicles which has affected the short term sales of such electric vehicles. Any such decline in demand for our electric two wheeler and three wheeler vehicles may have an adverse impact on our business, prospects and results of operation.

2. We are subject to the significant influence of, and restrictions imposed by our OEMs pursuant to the terms of our dealership agreements that may adversely impact our business, results of operations, financial condition and prospects, including our ability to expand into new territories and acquire additional dealerships.

We operate the passenger vehicle dealerships of Maruti Suzuki, Honda and JLR, commercial vehicle dealership of Tata Motors (Commercial) and BharatBenz and electric two-wheeler and three-wheeler vehicle dealership of Ather and Piaggio, respectively.

The table below indicates the percentage contribution of each OEM towards the total number of vehicles sold by us and the percentage contribution of such sales to our consolidated revenue, in Fiscal 2023:

Particulars	% of total number of vehicles sold in Fiscal 2023	% of consolidated revenue in Fiscal 2023
Maruti Suzuki	64.72	51.32
Honda	5.43	6.59
JLR	0.29	3.81
Tata Motors (Commercial)	21.68	29.35
BharatBenz	0.82	2.64
Piaggio	1.04	0.32
Ather	6.04	0.81

We have entered into dealership agreements with various OEMs in order to operate our dealerships and spare parts and accessories distributions business. Pursuant to the terms of the dealership agreements, the OEMs are able to exert influence over the day-to-day operations of our dealerships. For instance, the OEMs may unilaterally discontinue associations with vendors where we might have entered into long term contracts and made advance payments to such vendors for services. The OEMs are also entitled from time to time to prescribe the minimum requirements and specifications that each of our showrooms and service centres are required to adhere to which may require significant capital expenditure from time to time. For instance, we are subject to numerous operational requirements and restrictions relating to inventory levels, working capital levels, the sales process, marketing and branding, showroom and service facilities, signage, personnel, changes in management, technology implemented and monthly financial reporting, among other things. We are also required to adhere to certain service and customer satisfaction levels prescribed by the OEMs in operating our dealerships and our failure to do so may lead to the termination of the dealership agreement.

Our dealership agreements have a list of vehicles or car models which are included within the scope of our dealership. Such list is updated upon renewal of the dealership agreements for some of our OEMs and some of our OEMs enter into specific letters of intent to enable us to sell vehicles which are not included in such list. For instance, the JLR dealership agreement excludes vehicles powered by sources other than or in addition to a petrol or diesel internal combustion engine. There can be no assurance that all the vehicles and models sold at our dealerships will be covered under the OEM dealership agreement. Further, we may have to enter into separate arrangements with our OEMs to sell such excluded vehicles at our dealerships. Such arrangements can carry additional restriction which can further impact sales of vehicles at our dealerships.

The terms and conditions of our dealership arrangements and the OEMs' interests and objectives may, in certain circumstances, conflict with our interests and objectives. Further, though the license is non-exclusive, there are certain restrictions. For instance, we are precluded under these agreements from acquiring additional dealerships with other OEMs and expand our network of outlets, unless we obtain prior consent from the OEMs. Our OEMs' also have the right to terminate our dealership agreements with them upon breach of any of the terms of the agreement by us and can unilaterally change the price of their vehicles being sold in our showrooms and sales outlets.

Further, we are not entitled to an exclusive right to any given geographic area. The OEMs are also entitled to establish new dealerships in the same geographical area or relocate existing dealerships. The establishment of or relocation of dealerships in our markets could have a material adverse effect on the business, financial condition and results of operations of our dealerships in the market in which the action is taken. Sale of vehicles for use as taxis, car rentals or as a reward in any competition is subject to the prior consent of the OEMs. Further, any reduction in margins or capping of service fees by the OEMs may impact our revenues and profitability. For further details, see "Risk factors - Margins earned from our services and repair vertical and our spare parts and accessories distribution vertical may be impacted by pricing guidelines set by our OEMs which may adversely affect our financial condition and results of operations" on page 31. The significant influence of and restrictions imposed by OEMs could impact our business financial condition, results of operations, cash flows, and prospects.

3. Non-renewal or termination or to require adverse material modifications of our dealership agreements with our OEMs or any adverse material modifications made by our OEMs thereto, will have a material and adverse impact on our business prospects and results of operations.

We operate the passenger vehicle dealerships of Maruti Suzuki, Honda and JLR, commercial vehicle dealership of Tata Motors (Commercial), BharatBenz and electric two-wheeler and three-wheeler vehicles dealerships of Ather and Piaggio.

The table below indicates the percentage contribution of each OEM towards the total number of vehicles sold by us and the percentage contribution of such sales to our consolidated revenue, in Fiscal 2023:

Particulars	% of total number of vehicles sold in Fiscal 2023	% of consolidated revenue in Fiscal 2023
Maruti Suzuki	64.72	51.32
Honda	5.43	6.59
JLR	0.29	3.81
Tata Motors (Commercial)	21.68	29.35
BharatBenz	0.82	2.64
Piaggio	1.04	0.32
Ather	6.04	0.81

Further, we have also entered into dealership agreements for spare parts and accessories distribution with various OEMs. Pursuant to the dealership agreements entered into with the OEMs, we have been authorized as a dealer of such OEMs, on a non-exclusive and non-transferable basis, in identified geographies. Most of the aforesaid dealership agreements have been entered into for fixed periods of time and any renewal is subject to the mutual consent of both parties. There can be no assurance that we will be able to successfully obtain a renewal of such dealership agreements on similar or more favourable terms, as and when necessary, in a timely manner or at all. Additionally, there can be no assurance that the OEMs will not impose any additional onerous restrictions or conditions in the dealership agreements.

Further, in accordance with the terms of such dealership agreements, the respective OEMs are entitled to unilaterally terminate such dealership agreements without cause by providing written notice ranging from 30 days to 12 months. Furthermore, in certain instances, forthwith, the agreement can be terminated with immediate effect, upon breach of terms of the agreement or upon the occurrence of certain events, including, *inter alia*, bankruptcy, change in control or ownership without prior intimation to the OEM, failure to honour repayment terms under our loan agreements, conduct of our business not being satisfactory to the relevant OEMs etc.

Although we have been successful in obtaining renewals for our dealership agreements in the past, there can be no assurance that we may be able to continue to do so in the future. In the event that one or more OEMs are unwilling to renew such agreements or impose terms and conditions at the time of renewal that are less favourable to us than existing terms and conditions, or in the event one or more OEMs exercise their right to unilaterally terminate their dealership agreements, whether upon the occurrence of any of the events described hereinabove or otherwise, or in the event that there are any disputes initiated between us and the OEMs, it may materially and adversely impact our ability to carry on our business operations and also impact our future financial performance.

4. A large portion of our business operations are concentrated in the states of Kerala, Tamil Nadu and Karnataka. Any adverse developments in these states could have an adverse effect on our business, results of operations and financial condition.

The table below indicates concentration of our business operations in the states of Kerala, Tamil Nadu and Karnataka:

State	Total consolidated revenue in %		
	Fiscal 2023	Fiscal 2022	Fiscal 2021
Kerala	71.45	73.38	73.83
Tamil Nadu	22.41	20.56	19.61
Karnataka	5.49	6.06	6.55

Further, we expanded our business operations and entered Maharashtra in Fiscal 2023. The concentration of a large portion of our operations in Kerala, Tamil Nadu and Karnataka heightens our exposure to adverse developments in these states.

In the event of a slowdown in the economic activities in these states/cities, or any other developments including natural disasters, political unrest, disruption or sustained economic downturn, we may experience an adverse impact on our financial condition and results of operations, which are largely dependent on the performance and other prevailing conditions affecting the economies of these states. For example, the increase in fuel prices in these states and the increase of cess tax in Kerala has affected our vehicle sales in the recent past. Further, there have been instances of unprecedented monsoons and high alerts due to various climatic changes in the states and cities in which we have a business presence such as various districts of Kerala and in Chennai, Chengalpet, Chithod, Coimbatore, Dharmapuri, Hosur, Karur, Mettupalayam, Nagercoil, Namakkal, Palladam, Salem and Thiruvallur cities in Tamil Nadu. There have been instances of damage to our property as well as our inventory of new and pre-owned vehicles at our showrooms, yards, warehouses and service centres in the past on account of such natural disasters. There can be no assurance that the sales of vehicles will grow or will not decrease in the future in these states and that there will not be any significant disruptions in our operations in the future. Any such significant disruption or adverse developments in these states could have an adverse effect on our business, results of operations and financial condition.

# 5. A large portion of our business revenue is derived from our dealership of Maruti and Tata Motors (Commercial). Any adverse developments in the growth, demand or sales for these OEMs could have an adverse effect on our business, results of operations and financial condition.

Our Company's growth is highly dependent on the growth of our OEMs like Maruti and Tata Motors (Commercial). The table below indicates concentration of our business revenue derived from Maruti and Tata Motors (Commercial):

State	Total consolidated revenue from vehicle sales in %			
	Fiscal 2023	Fiscal 2022	Fiscal 2021	
Maruti	51.32	53.57	58.06	
Tata Motors (Commercial)	29.35	27.52	23.87	

We are subject to concentration risk in the event of any adverse events or financial distress, including bankruptcy, impacting Maruti or Tata Motors (Commercial). Our OEMs are entitled to unilaterally terminate and could attempt to terminate all or certain of their dealership arrangements with us in the event of breach of any of the terms and conditions agreed upon under the dealership agreements. If our OEMs become insolvent or bankrupt we can terminate the dealership agreement with them but we may be unable to collect some or all of the receivables due from such OEM(s). For details, see "- Non-renewal or termination or to require adverse material modifications of our dealership agreements with our OEMs or any adverse material modifications made by our OEMs thereto, will have a material and adverse impact on our business prospects and results of operations" on page 28. Further, these OEMs may be adversely impacted by economic downturns, governmental laws and regulations, import restrictions, significant declines in the sales of their new vehicles, natural disasters, pandemics such as COVID-19, increases in interest rates, decline in their credit ratings, labor strikes, supply shortages or rising raw material costs, rising employee benefit costs, vehicle recall campaigns, product defects, unappealing vehicle designs, adverse publicity that may reduce consumer demand for their vehicles, competition from other OEMs, failure to appropriately adapt to changing customer preferences, poor product mix or other adverse events. These and other risks could materially adversely affect the Maruti and Tata Motors (Commercial) and impact their ability to profitably design, market, produce or distribute new vehicles, which in turn could materially adversely affect our business, results of operations and financial condition.

## 6. Increasing competition among automotive dealerships through online and offline marketing reduces our profit margins on vehicle sales and related businesses.

Automobile selling is a highly competitive business. Our competitors include private and public companies, some of whom may be larger with access to greater financial and marketing resources than us. Our competitors sell the same or similar makes of new and pre-owned vehicles that we offer in our markets at competitive prices.

Further, the internet has become a significant part of the sales process in our industry. Customers are using the internet to compare pricing for vehicles and related finance and insurance services, which may further reduce margins for new and pre-owned vehicles and profits for related finance and insurance services. Our competitors may align themselves with services offered on the internet or invest in the development of their own internet capabilities. Apart from the existing competitors, we also face competition from online portal dealers and other new age disruptive models. Further, our OEMs may seek to directly sell their vehicles through online platforms, thus decreasing their reliance on us, which could materially adversely affect our business, results of operations, financial condition and cash flows. We cannot

assure that we will be able to match the online presence that is being offered by our competitors or maintain creativity in our existing online presence.

In addition, our dealership agreements do not grant us the exclusive right to sell vehicles manufactured by the OEMs within a given geographic area. Our revenues or profitability could be materially adversely affected if any of the OEMs award dealerships to others in the same markets where we operate or if existing dealerships increase their market share in our markets. Our OEMs could in certain cases set up their own dealerships in the markets in which we operate. Further, our revenues may also be impacted on account of expansion of dealerships of competing brands of vehicles in the markets in which we operate.

We may also face increasingly significant competition as we strive to gain market share through acquisitions or otherwise. Our operating margins may decline over time as we expand into markets where we do not have a leading position.

7. Our success depends on the value, perception, marketing and overall competitiveness of our brand and our OEMs in India. Any damage to ours or our OEMs' brands or our failure to compete effectively in India could materially and adversely affect our business, results of operations and financial condition.

Our Maruti Suzuki dealership is operated under the 'Popular' brand, our Honda dealership is operated under the 'Vision' brand and our JLR dealership is operated under the 'Marqland' brand, for our passenger vehicles. Further, our Tata Motors dealership is operated under the 'Popular Mega Motors' brand and our BharatBenz dealership is operated under 'Prabal Trucking' brand, for our commercial vehicles and our electric two-wheeler and three-wheeler vehicles are operated under the 'Ecomarq' brand. We believe that our continued success will depend on our ability to maintain and enhance the value of our brands. Consumers are increasingly shopping for new and pre-owned vehicles, automotive repair and maintenance services, and other automotive products and services online and through mobile applications, including through online sales platforms. Further, we may not be able to invest adequately in marketing or customer engagement which could lead to loss of customers to competitors. If we fail to preserve the value of our retail brands, maintain our reputation, or attract consumers to our own digital channels, or provide good after-sale services to our customers, our business could be adversely impacted. Further, our business is dependent on customers' perception of our OEMs' brands also. Our brands could be damaged by negative publicity in traditional or social media or by claims or perceptions about the quality, reliability and safety of the vehicles sold by us and our OEMs. This can affect our business operations and brand value. For further details, see "- Our vehicle sales are impacted by the incentive, marketing, and other programs of the OEMs. Further, any adverse impact on our sales directly impacts our profit margins and adversely affects our financial conditions and results of operations'

Our success is also dependent on the success and continued financial stability of our OEMs, namely Maruti Suzuki, Honda, JLR, Tata Motors (Commercial), BharatBenz, Piaggio, Ather as well as the OEMs with whom we have entered into spare parts and accessories distribution arrangements. The table below indicates the percentage contribution of each OEM towards the total number of vehicles sold by us and the percentage contribution of such sales to our consolidated revenue, in Fiscal 2023:

Particulars	% of total number of vehicles sold in Fiscal 2023	% of consolidated revenue in Fiscal 2023
Maruti Suzuki	64.72	51.32
Honda	5.43	6.59
JLR	0.29	3.81
Tata Motors (Commercial)	21.68	29.35
BharatBenz	0.82	2.64
Piaggio	1.04	0.32
Ather	6.04	0.81

We rely exclusively on our OEMs for our new passenger and/or commercial vehicle inventory. Our ability to sell new passenger and/or commercial vehicles is dependent on the OEM's ability to produce and allocate an attractive and desirable product mix to our showrooms, in line with our requirements and at the appropriate time, in order to satisfy customer demand.

The OEMs also provide extended warranty and maintenance contracts to customers. Our authorised service centres perform warranty work for vehicles under OEM product warranties and maintenance contracts and directly bill the OEM as opposed to invoicing the customer. At any particular time, we have significant receivables from our OEMs for warranty work performed for customers under manufacturer product warranties and maintenance contracts.

The table below indicates our total pending receivables from our OEMs as of Fiscal 2023, 2022 and 2021:

Particulars	Fiscal 2023	Fiscal 2022	Fiscal 2021
Total receivable pending	678.75	561.09	526.70

In addition, we rely on our OEMs to varying extents for OEM-authorised replacement parts, training, product brochures and point of sale materials, and other items for our showrooms and sales outlets.

The OEMs may also be adversely impacted by economic downturns, governmental laws and regulations, import restrictions, significant declines in the sales of their new vehicles, natural disasters including floods, earthquakes, landslides etc., pandemics such as COVID-19, increase in interest rates, decline in their credit ratings, labour strikes, supply shortages or rising raw material costs, rising employee benefit costs, vehicle recall campaigns, product defects, unappealing vehicle designs, adverse publicity that may reduce consumer demand for their vehicles, competition from other OEMs, poor product mix or other adverse events. This could materially adversely affect the OEMs and impact their ability to profitably design, market, produce or distribute new vehicles, which in turn could materially adversely affect our business operations.

8. Our vehicle sales are impacted by the incentive, marketing, and other programs of the OEMs. Further, any adverse impact on our sales directly impacts our profit margins and adversely affects our financial conditions and results of operations.

Our OEMs establish various marketing and sales incentive programs from time to time, designed to increase consumer demand for their vehicles, particularly during Indian festivals or periods of excess supply and/or in a flat or declining new or pre-owned vehicle market. These programs impact our operations, particularly our sales margins of new vehicles. Since these programs are often not announced in advance, they can be difficult to plan for when budgeting for inventory. Furthermore, OEMs may modify or discontinue these marketing and incentive programs from time to time depending on various factors which could have a material adverse effect on our results of operations and cash flows. Our business is also dependent on customers' perception of our OEM's brands and marketing campaigns. Any negative public sentiment towards a particular OEM or its marketing campaigns could also have a bearing on our financial condition and results of operations.

9. Margins earned from our services and repair vertical and our spare parts and accessories distribution vertical may be impacted by pricing guidelines set by our OEMs which may adversely affect our financial condition and results of operations.

We offer fully integrated services and repair offerings through our authorised service centres at each of our dealerships.

The table below indicates percentage contributions from our authorised service centres and our spare parts and accessories distribution vertical to our total revenue and EBIDTA during Fiscals 2023, 2022 and 2021:

Particulars	Fiscal 2023	Fiscal 2022	Fiscal 2021	
Authorised service centres				
Total Revenue (in %)	14.60	15.29	14.82	
EBIDTA (in %)	55.48	54.10	53.44	
Spare parts and accessories distribution				
Total Revenue (in %)	5.19	5.06	4.87	
EBIDTA (in %)	7.39	7.70	6.24	

We serviced 791,360 passenger vehicles and 163,013 commercial vehicles through our network of 123 authorised service centres during Fiscal 2023.

Pursuant to the terms of our dealership agreements, our OEMs are entitled to determine the prices we may charge for certain types of repairs and services undertaken at our authorised service centres or certain spare parts sold by us. The OEMs are entitled to change the prices, or the discounts offered thereon, without prior notice and without incurring any liability towards us. Margins earned from our services and repairs vertical and a spare parts and accessories distribution vertical may be impacted by the ability of our vehicle manufacturers to periodically revise rates to be charged by our dealerships for the services and repair work done by us or the spare parts sold by us, to keep the total cost low for the customers. For instance, certain OEM fix the per hour labour charges for services and repair work undertaken by us which varies from city to city, while such caps are not applicable to collision repair services undertaken by us, we cannot assure you that such caps will not be introduced in future for collision repair services or that such caps will not be further revised to our detriment. Further, we are restricted from undertaking and selling services which are not approved by our OEMs. For instance, certain OEMs restrict us from providing certain value-added services which do not form part of their portfolio, thereby reducing the scope of services that we may offer. Given the volume of vehicles serviced by us, any capping of services fees or restrictions on scope of service offerings may significantly affect our business operations and profitability.

10. The Pro Forma Financial Information included in this Draft Red Herring Prospectus has been prepared by our Independent Chartered Accountant and is not indicative of our expected results or operations in the future periods or our future financial position or a substitute for our past results.

Pro Forma Financial Information as of and for the Fiscal 2023 has been included in this Draft Red Herring Prospectus on a voluntary basis and it illustrates the impact of acquisition of KEPL (including its subsidiary PMPL) made during the year ended March 31, 2023 and its financial performance for the year ended March 31, 2023 as if the acquisition had taken place at the beginning of the earliest reported year presented. For further details, see "History and Certain Corporate Matters - Details regarding material acquisitions or divestments of business/ undertakings, mergers,

amalgamations or any revaluation of assets, in the last ten years" and "Pro Forma Financial Information" on page 299.

The Pro Forma Financial Information has been prepared by our Independent Chartered Accountant and not by our Statutory Auditor. It addresses a hypothetical situation and does not represent our actual financial condition or results of operations and is not intended to be indicative of our future financial condition and results of operations. The adjustments set forth in the Pro Forma Financial Information are based on available information and assumptions that our management believes to be reasonable. As the Pro Forma Financial Information is prepared for illustrative purposes only, it is, by its nature, subject to change and may not give an accurate picture of the actual financial results that would have occurred had such transactions by us been effected on the dates they are assumed to have been effected, and is not intended to be indicative of our future financial performance. The Pro Forma Financial Information does not include all of the information required for financial statements under Ind AS.

Accordingly, investors should not unduly rely on our Pro Forma Financial Information. If the various assumptions underlying the preparation of the Pro Forma Financial Information do not come to pass, our actual results could be materially different from those indicated in the Pro Forma Financial Information. Accordingly, the Pro Forma Financial Information included in this Draft Red Herring Prospectus is not intended to be indicative of expected results or operations in the future periods or the future financial position of our Company or a substitute for our past results, and the degree of reliance placed by investors on our Pro Forma Financial Information should be limited.

11. We may fail to successfully implement our growth strategy, which includes acquiring existing dealerships, diversifying our portfolio and penetrating deeper into existing geographic locations which may adversely affect our financial condition and results of operations.

In order to continuously grow our operations, we need to increase our penetration by partnering with new OEMs, expand our existing dealerships by opening new showrooms, sales outlets and service centres or acquire existing dealerships and integrating them into our business which is dependent on a multitude of factors including our ability to identify suitable locations or suitable businesses to acquire, receipt of consent from the OEMs, limitation on our capital resources etc. Our ability to partner with different brands of OEMs may also depend on certain additional factors such as overall product mix, customer preferences, brand value etc.

In determining whether to approve an acquisition or set up a new showroom, the OEMs may consider many factors, including our financial condition, ownership structure, the number of dealerships currently operated by us and our performance in such dealerships, frequency of acquisitions, ownership of dealerships in adjoining markets, percentage of market share that may be controlled by our dealerships etc. Further, in determining whether to approve any proposal for us to partner with different brands of OEMs, our existing OEMs may evaluate factors such as competition, geographical considerations, financial performance etc. Obtaining consent of the OEMs may also take a considerable amount of time. We cannot assure you that the OEMs will approve future acquisitions or expansions in a timely manner or at all.

Further, we may not be able to complete future acquisitions at acceptable costs and terms or identify suitable brands or dealerships. In addition, increased competition in the future for acquisition targets could result in fewer acquisition opportunities for us and higher acquisition prices. Further, we may also face additional risks encountered with growth through acquisitions. These risks include, without limitation:

- failing to assimilate the operations and personnel of acquired dealerships;
- straining our existing systems, procedures, structures and personnel;
- failing to achieve predicted sales levels;
- incurring significantly higher capital expenditures and operating expenses, which could substantially limit our operating or financial flexibility;
- entering new, unfamiliar markets;
- encountering undiscovered liabilities and operational difficulties at acquired dealerships;
- disrupting our ongoing business;
- diverting our management resources;
- failing to maintain uniform standards, controls and policies;
- impairing relationships with employees, OEMs and customers;
- incurring increased expenses for accounting and computer systems, as well as integration difficulties;

- incorrectly valuing entities to be acquired; and
- incurring additional facility renovation costs or other expenses required by the OEM.

Although we conduct what we believe to be a prudent level of investigation, an unavoidable level of risk remains regarding the actual operating condition of acquired dealerships and we may not have an accurate understanding of each acquired dealership's financial condition and performance. However, in the event that the dealerships that we acquire do not have financial statements, we may not have an accurate understanding of the historical financial condition and performance of our acquired businesses. Until we assume control of the business, we may not be able to ascertain the actual value or understand the potential liabilities of the acquired businesses and their earnings potential. These risks may not be adequately mitigated by the indemnification obligations that we may have negotiated with sellers. Further, limitations on our capital resources would restrict our ability to complete new acquisitions or could limit our operating or financial flexibility.

12. Our operations are subject to various governmental laws and regulations and certain state specific notifications and guidelines. If we are found to be in violation of or subject to liabilities under any of these laws or regulations, or if new laws or regulations are enacted that adversely affect our operations, our business, operating results, and prospects could suffer.

The automotive sale industry, including our facilities and operations, are subject to certain state specific guidelines and notifications pertaining to display of number plates, road transport office rules and various other laws and regulations, including those relating to new and pre-owned motor vehicle sales, finance and insurance, consumer protection, consumer privacy, environment, vehicle emissions and fuel economy, health and safety, and employment practices. For details, see "Key Regulations and Policies" on page 188. We currently devote significant resources to comply with applicable laws and regulations and we may need to spend additional time, effort, and money to keep our operations and existing or acquired facilities in compliance therewith. Further, the approvals that we obtain may stipulate certain conditions requiring our compliance. If we fail to abide by the conditions mentioned in our existing approvals or fail to obtain any of the approvals or licenses required for our operations, or renewals thereof, in a timely manner, or non-compliance with applicable laws and regulations could result in imposition of fines and penalties which could adversely impact our business, results of operations, financial condition, cash flow, and prospects. For further details, please see the section entitled "Government and Other Approvals" on page 353.

Further, OEMs are subject to government-mandated fuel economy and greenhouse gas, or GHG, emission standards, which continue to change and become more stringent over time. New vehicles in India are currently required to be Bharat Emission Stage VI compliant. These and other laws and regulations could materially adversely affect, the ability of OEMs to produce, and our ability to sell, vehicles in demand by consumers at affordable prices, which could materially adversely impact our business, results of operations, financial condition, cash flow, and prospects.

13. The agreements governing our indebtedness contain certain restrictive covenants which could adversely affect our financial condition and results of operations.

As of July 31, 2023, our consolidated indebtedness aggregated ₹6,836.72 million including fund based and non-fund based facilities. We have entered into agreements for short-term and long-term loans, working capital facilities and other borrowings. Some of these agreements contain requirements to maintain certain security margins, financial ratios and contain restrictive covenants relating to issuance of new shares, changes in capital structure, making material changes to constitutional documents, implementing any expansion scheme, incurring further indebtedness, encumbrances on or disposal of assets, paying dividends and making investments over certain thresholds. Further, our lenders have the right to nominate a director on our Company's Board in terms of these agreements and also have the option of converting their debt into equity in the event that we default on our payments to them. For further details, see "Financial Indebtedness" on page 337. Furthermore, some of our financing arrangements specify that upon the occurrence of an event of default, the lender shall have the right to, inter alia, cancel the outstanding facilities available for drawdown, declare the loan to be immediately due and payable with accrued interest, impose a penal interest on the principal amount and enforce rights over the security created. There can be no assurance that we will be able to comply with these financial or other covenants.

Our lenders also have the ability to recall or accelerate all or part of the amounts owed by us, subject to the terms of the financing arrangement. Such recalls may be contingent on happening of an event beyond our control and there can be no assurance that we will be able to persuade our lenders to give us extensions or to refrain from exercising such recalls. There can be no assurance that we will be able to repay our loans in full, or at all, at the receipt of a recall or acceleration notice, or otherwise. Our inability to comply with the conditions prescribed under the financing arrangements, or repay the loans as per the repayment schedule, may have an adverse impact on our credit rating, business operations and future financial performance. Further, if we are unable to service our existing debt, our ability to raise debt in the future will be adversely affected, which will have a significant adverse effect on our results of operations, financial condition and our business.

14. We are required to obtain certain licenses, regulatory permits and approvals for setting up our dealership and undertake our operation. Any delay or inability to obtain such approvals may have an adverse impact on our business.

We are required to obtain certain statutory and regulatory permits, licenses and approvals to operate our business, including approvals from the pollution control board. Applications need to be made at appropriate stages for such approvals, as and when the approvals expire. While we have applied for some of these approvals and permits, we cannot assure you that we will receive these approvals on time or at all in relation to execution of our business operations. If we fail to obtain the necessary approvals and permits or if there is any delay in obtaining such approvals and permits, it may disrupt our operations, result in the application of penalties and may materially and adversely affect our business and financial condition. For instance, while we have applied for the consents from pollution control board for our Company's service centre branch in Calicut and we have not yet been able to make an application for the consents from pollution control board for our Company's service centre branch in Keelkkatil. There can be no assurance that we will be able to obtain such consents, in time or at all. In the event we are unable to obtain such consents, we will be unable to operate our Company's service centre branches in Calicut and Keelkkatil. Similarly, we need to renew some of these approvals and permits. While we have applied for renewal of some of these approvals and permits, there may be a delay in renewing the licenses. For further details on the status of our approvals and permits applications, see "Government and other Approvals" on page 353. Furthermore, there have been instances where notices were issued to our Company by the certain State Pollution Control Boards ("SPCBs") for not obtaining consent from the concerned SPCBs and alleged violation of the applicable environmental laws. For further details in relation to the notices issued to our Company, see "Outstanding Litigation and Material Developments" on page 340.

In the future we will be required to apply for fresh approvals and permits for any new dealerships. While we believe we will be able to obtain such approvals or permits at such times as may be required, there can be no assurance that the relevant authorities will issue any of such permits or approvals in the time frames anticipated by us or at all.

15. KEPL became our wholly owned subsidiary pursuant to the acquisition of its shares by our Company. Since PMPL was a wholly owned subsidiary of KEPL, PMPL also became a step down subsidiary of our Company. Any failure to realize the anticipated benefits of these acquisitions or any acquisition, joint venture or partnership that we may undertake in the future, may have an adverse effect on our business, results of operations, cash flows and financial condition.

Our Company acquired shares in KEPL, which became a wholly owned subsidiary of our Company. Since PMPL was a wholly owned subsidiary of Keracon, PMPL became a step down subsidiary of our Company. As a result, our Company acquired the BharatBenz dealership from Daimler India Commercial Vehicles Pvt. Limited which was operated by PMPL under the 'Prabal Trucking' brand.

The success of these acquisitions or any other acquisition or joint venture that we may undertake in the future will depend, in part, on our ability to realize the anticipated growth opportunities and synergies from combining these businesses. Integrating the business of KEPL or another entity with ours is a task that will require substantial time, expense and effort from our management. If the management's attention is diverted or there are any difficulties associated with integrating these businesses, our results of operations and cash flows could be adversely affected.

Even if we are able to successfully combine the business operations, it may not be possible to realize the full benefits of the integration opportunities, the synergies and other benefits that we currently expect will result from this acquisition, or realize these benefits within the time frame that we currently expect.

16. We are highly dependent on our Key Managerial Personnel and our Senior Management Personnel for our business. The loss of or our inability to attract or retain such persons could have a material adverse effect on our business performance.

Our business and the implementation of our strategy is dependent upon our Directors, Key Managerial Personnel and our Senior Management Personnel, who oversee our day-to-day operations, strategy and growth of our business. If one or more members of our Key Managerial Personnel and Senior Management Personnel are unable or unwilling to continue in their present positions, such persons could be difficult to replace in a timely and cost-effective manner. There can be no assurance that we will be able to retain these personnel. The loss of our Key Managerial Personnel or members of our Senior Management or our inability to replace such Key Managerial Personnel or members of our Senior Management may restrict our ability to grow, to execute our strategy, to raise the profile of our brand, to raise funding, to make strategic decisions and to manage the overall running of our operations, which would have a material adverse impact on our business, results of operations, financial position and cash flows.

During Fiscals 2023, 2022, 2021, we have experienced certain changes to our Key Managerial Personnel and our Senior Management Personnel.

The table below indicates the attrition rates of our Key Managerial Personnel and Senior Management Personnel for Fiscals 2023, 2022 and 2021:

<b>Particulars</b>	Fiscal 2023	Fiscal 2022	Fiscal 2021
Attrition rate of KMPs and SMPs (in	3.70	4.00	0.00
%)			

For details in relation to the changes in our Key Managerial Personnel and our Senior Management team, see "Our Management – Changes in our Key Managerial Personnel and Senior Management Personnel" on page 224.

We cannot assure you that we will not lose our Key Managerial Personnel or member of Senior Management in the future, or we will be able to replace any Key Managerial Personnel or member of Senior Management in a timely manner or at all, which could have a material adverse impact on our business, results of operations, financial position and cash flows.

# 17. Our success depends upon our ability to attract, develop and retain trained manpower while also maintaining low labour costs.

Our customers expect a high standard of customer service and product knowledge from our technicians and our store representatives. Further, modern vehicles are increasingly complex and require sophisticated equipment and specially trained technicians to perform certain services. For details, see 'Our Business' on page 161. To meet the needs and expectations of our customers, we must attract, train and retain a number of qualified service technicians, store managers and sales representatives, while maintaining low labour costs. While we undertake in-house training for our store managers and sales representatives, we cannot assure you that we will be able to retain these specially skilled personnel. Further, in case of any disputes with the employees in connection with tasks performed by them in the course of their employment, including in relation to the collection of payments from customers may have an adverse impact on the business operations and financial collections.

As of July 31, 2023, we have a total of 10,275 employees and lay significant emphasis on our employees' overall welfare. However, there can be no assurance that there will not be any future disruptions in our operations due to any disputes with our employees or that such disputes will not adversely affect our business and results of operations.

We will need to continue to recruit, train and retain a greater number of sales representatives and trained manpower, including service labour like technicians and service staff, at various levels. Our ability to maintain low labour costs is subject to numerous external factors, including prevailing wage rates, as well as the impact of legislation or regulations governing labour relations and minimum wages. An inability to provide wages and/or benefits that are competitive within the markets in which we operate could adversely affect our ability to retain and attract qualified personnel, which in turn may affect our business, prospects and financial condition.

Further, in the event of a labour dispute, protracted negotiations and strike action may impair our ability to carry on our day-to-day operations, which could materially and adversely affect our business, future financial performance and results of operations.

# 18. There are outstanding legal proceedings involving our Company, Subsidiaries, Promoters and Directors, and adverse outcomes in such proceedings may negatively affect our business, reputation and results of operations.

As on the date of this Draft Red Herring Prospectus, our Company, Subsidiaries, Promoters and Directors are involved in certain legal proceedings which are pending at different levels of adjudication before various courts, tribunals and appellate authorities. A summary of outstanding litigation in relation to criminal matters, tax proceedings and certain other material civil and consumer litigation involving our Company, Subsidiaries, Promoters and Directors has been set out below.

A summary of such outstanding material legal proceedings as on the date of this Draft Red Herring Prospectus is set out below:

Category of individuals / entities	Criminal proceedings	Tax proceedings	Statutory or regulatory proceedings	Disciplinary actions by SEBI or Stock Exchanges against our Promoters in the last five years, including outstanding action	Material civil litigation	Aggregate amount involved (₹ in million) <sup>(1)</sup>
Company						
By the Company	20*	NA	NA	NA	1	18.51
Against the Company	6	72	16	NA	1	204.15
Subsidiaries						
By the Subsidiary	24*	NA	1	NA	2	6.79
Against the Subsidiary	1	59**	7#	NA	6	851.02
Directors (other than	n Promoters)					
By the Directors	Nil	NA	NA	NA	Nil	Nil
Against the Directors	Nil	Nil	Nil	NA	Nil	Nil
Promoters						
By Promoters	Nil	NA	NA	NA	Nil	Nil

Category of individuals / entities	Criminal proceedings	Tax proceedings	Statutory or regulatory proceedings	Disciplinary actions by SEBI or Stock Exchanges against our Promoters in the last five years, including outstanding action	Material civil litigation	Aggregate amount involved (₹ in million) <sup>(1)</sup>
Against Promoters	3	Nil	5#	Nil	2	21.69

- (1) To the extent ascertainable and quantifiable
- \* Includes cases filed for alleged violation of Section 138 of NI Act
- \*\* Includes three material cases involving PMMIL where writ petition has been filed and pending before the concerned High Court
- # Includes notices issued by statutory and regulatory authorities

As on the date of this Draft Red Herring Prospectus, our Company does not have any group company.

The amounts claimed in these proceedings have been disclosed to the extent ascertainable and include amounts claimed jointly and severally. Such proceedings could divert management time and attention and consume financial resources in their defence or prosecution. If any new developments arise, such as a change in Indian law or rulings against us by appellate courts or tribunals, we may need to make provisions in our financial statements that could increase our expenses and current liabilities. For further details of legal proceedings involving our Company, Subsidiaries, Promoters and Directors, see "Outstanding Litigation and Material Developments" on page 340. We cannot assure you that these legal proceedings will be decided in favour of our Company, Subsidiaries, Promoters and Directors, or that no further liability will arise out of these proceedings. Decisions in any of the aforesaid proceedings adverse to our interests may have a material adverse effect on our business, results of operations, financial condition and prospects. Even if we are successful in defending such cases, we will be subject to legal and other associated costs, which may be substantial.

# 19. We may be subject to labour unrest, slowdowns and increased wage costs. Increase in any such cost could impact our profitability which may adversely affect our business and results of operations.

As of July 31, 2023, we operate through our expansive network of 59 showrooms, 126 sales outlets and booking offices, 134 authorised service centres, 31 pre-owned vehicle showrooms and outlets, 40 retail outlets, and 24 warehouses located across the states of Kerala, Tamil Nadu, Karnataka and Maharashtra and are subject to stringent labour legislations to protect the interests of workers. While our employees are not unionized currently, there is no assurance that our employees will not seek unionization in the future. In the event that employees at our showrooms, stores or service centres seek to unionize, it may become difficult for us to maintain flexible labour policies and may increase our costs and adversely affect our business. Any strikes or lock-outs, work stoppages, slowdowns, shutdowns, supply interruptions or costs or other factors beyond our control, may disrupt our operations and could negatively impact our financial performance or financial condition.

# 20. Our inability or failure to maintain optimum inventory levels or any theft of inventory may adversely affect our business, results of operations and financial condition.

We sell multiple models of vehicles through each of our dealerships and also service new passenger and commercial vehicles through our service centers. Additionally, we sell spare parts and accessories of vehicles through our distributorship channel. For undertaking the above activities, we are required to have strong inventory management in place. We strive to keep optimum inventory at our showrooms, service centers, retail outlets and warehouses to control our costs and working capital requirements. We are also required to accurately predict the market demand for each of the vehicle models that we sell as well as for the levels of inventory including oils, paints and lubricants that we utilize at our service centers and retail outlets. Our inability or failure to maintain adequate inventory levels may affect our quality of service, relationships with the OEM and our business reputation. Conversely, an inaccurate forecast may result in an over-supply or shortage of products, which may lead to increase inventory costs, negatively impact cash flow and ultimately lead to reduction in margins. Further, even though we have obtained insurance, any inability on our part to prevent theft of inventory, or any illegal use/ misuse of the inventory can have an adverse impact on our operations. For further details, see "- Our insurance coverage may not be adequate to protect us against all potential losses, which may have a material adverse effect on our business, financial condition and results of operations" on page 42.

# 21. A failure of our information systems or any security breach or unauthorized disclosure of confidential information could have a material adverse effect on our business.

Our business is dependent upon the efficient operation of our information systems. We rely on our information systems to manage, among other things, our sales, inventory, and service efforts, including through our digital channels, and customer information, as well as to prepare our consolidated financial and operating data. The failure of our information systems to perform as designed or the failure to maintain and enhance or protect the integrity of these systems could disrupt our business operations, impact sales and results of operations, expose us to customer or third-party claims, or result in adverse publicity, however, there have been no such instances in the past of this nature. Additionally, we collect, process, and retain sensitive and confidential customer information in the normal course of our business. Despite the security measures we have in place and any additional measures we may implement in the

future, our facilities and systems, and those of our third-party service providers, could experience security breaches, computer viruses, lost or misplaced data, programming errors, human errors, acts of vandalism or other events.

Any security breach or event resulting in the misappropriation, loss, or other unauthorized disclosure of confidential information, whether by us directly or our third-party service providers, could damage our reputation, expose us to the risks of litigation and liability, disrupt our business or otherwise affect our results of operations.

With the enactment of the Digital Personal Data Protection Act, 2023 ("**PPDP Act**"), the privacy and data protection laws are set to be closely administered in India, and we may become subject to additional potential compliance requirements and penalties. The DPDP Act provides for the processing of digital personal data in a manner that recognises both the right of individuals to protect their personal data and the need to process such personal data for lawful purposes and for matters connected therewith or incidental thereto. The DPDP Act defines data principal as individuals to whom the personal data relates and data fiduciary as people determining the purpose and means of processing personal data. By virtue of the DPDP Act, all data fiduciaries are required to obtain free, informed and unconditional consent from individuals before processing their data.

As part of our operations, we are required to comply with the IT Act and the rules thereof, which provides for civil and criminal liability including compensation to persons affected, penalties and imprisonment for various cyber related offenses, including unauthorized disclosure of confidential information and failure to protect sensitive personal data. India has already implemented certain privacy laws, including the Information Technology (Reasonable Security Practices and Procedures and Sensitive Personal Data or Information) Rules, 2011 and the Information Technology (Intermediary Guidelines and Digital Media Ethics Code) Rules, 2021 as amended, which impose limitations and restrictions on the collection, use, disclosure and transfer of personal information.

We may be required to make significant capital investments to our existing showrooms, sales outlets, service centers and other premises, the cost of which we may be unable to recoup.

In order to maintain the look and feel in terms of branding and to keep up with requirements of our OEMs, we are required to make significant capital improvements to our existing showrooms, sales outlets, service centers and other premises. This includes carrying out regular repairs and maintenance, replacement of furniture and adopting new interiors in line with the OEM requirements. We may also be required to invest in additional power supply infrastructure at our locations. We cannot assure you that we will be able to obtain such approvals, in a timely manner or at all, and this may have an adverse effect on our business, financial condition and results of operations.

We cannot assure you that investments made in upgrading or refurbishments in our showrooms, sales outlets, service stations and other premises or further capital expenditure in newer locations or power infrastructure will result in maintaining or increasing our customer base or sales, resulting in increased profits. This may in turn have an adverse effect on our business, financial condition and results of operations.

23. We have licensed certain trademarks that we use as part of our operations from Kuttukaran Trading Ventures. We do not have control on the other activities of Kuttukaran Trading Ventures under the same brand name, i.e. "Popular". Any change in operation of this entity could adversely affect our reputation and results of operations.

Our Company has executed a brand license agreement with Kuttukaran Trading Ventures, a partnership firm, in which two of our Promoters and certain Promoter Group members are partners, for a non-exclusive and assignable license to use the trademarks "Kuttukaran Group", "Kuttukaran", "Popular", "Popular", "Kuttukaran" (logo) and "Kuttukaran journeys with you" (logo). Kuttukaran Trading Ventures has obtained trademark registration for the trademarks "Kuttukaran", "Kuttukaran" (logo) and "Kuttukaran journeys with you" (logo) for a one-time license fee of ₹53.00 million.

In addition, there may be instances of infringement or passing-off of our brands in markets where we operate. Our failure to adequately protect our brands, trademarks and other related intellectual property rights may adversely affect our business, financial condition and results of operations. Further, the Kuttukaran Group uses the aforesaid marks for its other businesses, including businesses managed by our Promoters or our Promoter Group members. We have no control over these businesses, and any negative impact on their business may adversely affect our reputation and consequently, our business, financial condition, results of operations and cash flows.

Further, in the event of expiration of the right to use the trademarks under the brand license arrangements with our OEMs, we may not be able to renew the right to use such trademarks which may in turn adversely affect our business operations.

24. We use certain brands which are not registered trademarks, or specifically licensed to us. Any subsequent registration of this brand as a registered trademark by a third party would adversely affect our operations.

We use certain brands which are not registered trademarks, and without having obtained specific licenses or authorization to use these names or brands. For example, we operate our Honda and BharatBenz dealerships under the brands 'Vision' and 'Prabal Trucking', respectively, which we have not registered as trademarks. Similarly, our Subsidiary PADL operates a multi-brand pre-owned vehicle retail outlet under the brand 'Kartrenz', which we have

not registered as a trademark. Further, the trademark "Kuttukaran Group" which we have licensed through the brand licensing agreement with Kuttukaran Trading Ventures, is not a registered trademark.

Our failure to register the brand names as a registered trademark can potentially impact our business on account of any infringement suits filed by any future registered owner of such names or brands.

# 25. Accidents and natural disasters could result in the slowdown or stoppage of our business and could also cause us to incur liabilities arising from human fatalities and damage to property.

Our machines and operations at our service centers are subject to hazards inherent to our operations. Risks related to work accidents, fire or explosion, including hazards that may cause injury and loss of life, severe loss or damage to property and environment may be present on our premises. For instance, in 2020, one of the vehicles that we were servicing caught fire in one of our service centres. Similarly, in 2017, six parked vehicles at one of our service centres caught fire. While no legal proceedings or penalties were imposed on us on account of this in the past, any such incidents in future, may result in imposition of civil or criminal penalties on us irrespective of whether the incidents were caused by our negligence or any fault on our part. In addition, such events could affect our business, reputation, financial condition or results of operations. Further, natural disasters or severe weather conditions, including earthquakes, fires, heavy rains, flooding etc. could adversely affect our business operations. Owing to the rains and consequent flooding in various parts of Kerala, during August 2018, the sales of our dealerships declined during August 2018 by 22.00%, as compared to sales in August 2017. Further, there were certain instances of damage to our inventory of new and pre-owned vehicles at our showrooms, yard, warehouses and service centres owing to the floods in August 2018, which may have an adverse impact on our results of operations.

# 26. Our passenger vehicles and commercial vehicles sale is subject to seasonality, which may contribute to fluctuations in our results of operations and financial condition.

Sale of passenger cars and commercial vehicles is subject to seasonality as we typically see a dip in sales during the first quarter of each financial year. Our sales are considerably higher during the second and third quarter of the year due to the festival season like Onam and Diwali. Accordingly, our results of operations in one quarter may not accurately reflect the trends for the entire financial year and may not be comparable with our results of operations for other quarters.

# 27. Fraud or misconduct by our employees could adversely affect our reputation, business, results of operations and financial condition.

Our business is susceptible to acts of fraud committed by our employees. Fraudulent and unauthorised conduct by our employees could also include binding us to transactions that exceed authorised limits or present unacceptable risks or concealing unauthorised or unlawful activities from us. Employee's misconduct could also involve *inter alia* misappropriation of funds, cheating our customers, which could result in regulatory sanctions and serious reputational or financial harm. It is not always possible to deter fraud or misconduct by employees and the precautions we take and the systems we have put in place to prevent and deter such activities may not be effective in all cases. In the past, we have been subject to act of fraud, cheating and misappropriation. For details in relation to criminal cases filed by us, see "Outstanding Litigation and Material Developments –Litigation filed by our Company –Criminal Litigations" on page 344. Any instances of such fraud or misconduct could adversely affect our reputation, business, results of operations and financial condition.

# 28. We are subject to risks associated with leasing space subject to lease agreements, sub-leasing and rental models and we may not be able to operate our dealerships and our showrooms, sales outlets and booking offices, authorized service centres, retail outlets and warehouses successfully.

All the properties occupied by our showrooms, sales outlets and booking offices, authorized service centres, retail outlets and warehouses are on leased premises. The duration of such property leases ranges from 11 months to 30 years.

The table below indicates payments under the leases which accounted for a significant portion of our cash outflow for the Fiscals 2023, 2022 and 2021:

Particulars	Fiscal 2023	Fiscal 2022	Fiscal 2021
Payments under the leases (in ₹	661.15	554.51	468.40
million)			

We expect any showrooms/service centres/outlets which we open in the future to be on leased property. Further, a number of lease deeds are currently under renewal process and we cannot assure that we will be able to renew the lease deeds on favorable terms. As our leases expire, we may fail to negotiate renewals, either on commercially acceptable terms or at all, which could cause us to pay increased occupancy costs or to close showrooms, sales outlets, service centres in desirable locations or to shift them, which may not necessarily yield best results. Furthermore, a number of the long-term leases are not renewable or extendable, and the lessee would be required to vacate the premises on the expiry of the lease period.

Further, a significant number of our lease agreements, sub-lease agreements and rental models for our showrooms, sales outlets and booking offices, authorized service centres, retail outlets and warehouses may not be duly registered or adequately stamped. The effect of inadequate stamping and non-registration is that the document is not admissible as evidence in legal proceedings, and parties to that agreement may not be able to legally enforce it, except after paying a penalty for inadequate stamping and non-registration. Further, the insolvency of the lessor or instances of litigations involving the lessor are also a major concern. In the event of any dispute arising out of such unstamped or inadequately stamped and/or unregistered lease agreements, we may not be able to effectively enforce our leasehold rights arising out of such agreements which may have a material adverse impact on our business.

Further, in most of the leases for our showrooms, sales outlets and booking offices, authorized service centres, retail outlets and warehouses, we cannot terminate the lease agreement, unless we provide the owners with a written notice for the same. Most of the lease agreements entitle the lessor to terminate the agreement with cause or on specific breach of the terms and conditions. Moreover, several of the agreements provide for termination with immediate effect, such as if the lessee fails to obtain statutory government approvals.

29. Any termination of existing dealership or closure of our showrooms, retail outlets and service centres, may have an adverse impact on our revenue and result of operations.

We have in the past permanently terminated certain dealerships owing to market conditions. For instance, we closed our dealership for Skoda cars in 2011 which we operated for a period of 3 years on account of commercial considerations.

Further, our facilities were required to be closed down on account of the COVID-19 induced lock-down restrictions imposed by State Governments in the jurisdictions in which we operate. Such opposition or circumstances may be beyond our control. Permanent or temporary closure of a large number of our showrooms, sales outlets or service centres for prolonged periods of time or termination of dealerships in the future may result in a reduction of revenue and materially affect our business and results of our operations.

30. We rely on independent contractors and third party customer service providers to execute ancillary services and any failure on their part to perform their obligations could adversely affect our reputation, business, results of operations and cash flows.

We utilize independent contractors to execute certain ancillary services such as security services and housekeeping. Further, we also outsource some of our services to third party customer service providers. The timely execution of these services depends on the availability and skill of these contractors, as well as contingencies affecting them, including labour shortages due to various reasons including the COVID-19 pandemic and industrial action such as strikes and lockouts. If a contractor fails to perform its obligations satisfactorily or within the prescribed time periods with regard to payment to its labour, we shall be liable to perform their obligations and restore the due amount to labour which could result in reduced profits or, in some cases, significant penalties and losses which we may not be able to recover from the relevant independent contractor. Since we utilize third-party service providers, we cannot control all of the factors that might affect the quality and fulfilment of these services and products. If the third parties on which we depend are unable to continue to provide their services, experience difficulty in meeting our requirements or standards, or revoke or fail to renew our service contracts or license agreements with them, we could have difficulty operating key aspects of our business, which could damage our business and reputation. We cannot assure you that the services rendered by any of our independent contractors will always be satisfactory or match our requirements for quality, which may affect our results of operations and cash flows.

### **Financial Risks**

31. We have availed unsecured loans from banks and other financial institutions, which may be recalled on demand thereby impacting our liquidity, and financial position.

We have availed unsecured loans aggregating ₹166.54 million as of July 31, 2023. These loans are not repayable in accordance with any agreed repayment schedule and may be recalled by the relevant lender at any time. In such cases, we may be required to repay the entirety of the unsecured loans together with accrued interest. We may not be able to generate sufficient funds at short notice to be able to repay such loans and may resort to refinancing such loans at a higher rate of interest and on terms not favorable to it. Failure to repay unsecured loans in a timely manner may have a material adverse effect on our business, results of operation financial condition and cash flow. For further details of our unsecured loans, please see "Financial Indebtedness" on page 337.

32. Our business is capital intensive. Difficult conditions in the global as well as Indian capital markets and economy generally may cause us to experience limited availability of funds, which may adversely affect our business and results of operations. We cannot assure you that we will be able to raise sufficient financing on acceptable terms, or at all.

Our business is capital intensive, requiring substantial capital to maintain our inventory, showrooms and service centres. To the extent our planned expenditure requirements exceed our available resources, we will be required to seek additional debt or equity financing. There may be limited availability of financing due to market disruptions,

volatile financial market conditions and restrictive regulations. Further, additional debt financing, if available, could increase our interest cost and require us to comply with additional restrictive covenants in our financing agreements.

Our ability to obtain additional financing on favourable commercial terms, if at all, will depend on a number of factors, including our results of operations and cash flows; the amount and terms of our existing indebtedness; general market conditions in India; and general condition of the global and Indian debt and equity markets. In addition, changes in the global and Indian credit and financial markets may affect the availability of credit to our customers and decrease in demand for our development.

Our inability to obtain funding on reasonable terms, or at all, would have an adverse effect on our business and results of operations.

# 33. Our Statutory Auditors have referred to certain emphasis of matter in their examination report on the Restated Financial Information.

Our Statutory Auditors have reproduced emphasis of matter paragraphs in their examination report on the Restated Financial Information based on the emphasis of matters paragraphs included in their audit reports on the consolidated Ind AS financial statements for Fiscal 2021. The details of these emphasis of matters are as follows:

a) the extent to which the COVID-19 pandemic will have impact on the Company's financial performance is dependent on future developments, which are highly uncertain.

The opinion of our Statutory Auditors has not modified in respect of this matter. For further details in relation to the above matter, see "*Restated Financial Information*" on page 231.

There can be no assurance that any similar emphasis of matter or remarks will not form part of our financial statements for the future fiscal periods, or that such remarks will not affect our financial results in future fiscal periods. Investors should consider the remarks and observations in evaluating our financial condition, results of operations and cash flows. Any such remarks or emphasis of matter in the auditor's report and/ or CARO report on our financial statements in the future may also affect our financial condition and the trading price of the Equity Shares.

# 34. We have entered into, and will continue to enter into, related party transactions in future, which may potentially involve conflicts of interest.

In the ordinary course of our business, we have entered into, and will continue to enter into, transactions with related parties. We have entered into certain transactions with related parties, including with respect to the payment of remuneration of certain of our Directors and our Key Managerial Personnel, receipt and repayment of loans obtained from our Promoters and purchase, payment of rent to our Promoters etc. While we believe that all such related party transactions that we have entered into are legitimate business transactions conducted on an arms' length basis, we cannot assure you that we could not have achieved more favorable terms had such arrangements not been entered into with related parties. Further, we cannot assure you that these or any future related party transactions that we may enter into, individually or in the aggregate, will not have an adverse effect on our business, financial condition, results of operations and prospects. Further, the transactions we have entered into and any future transactions with our related parties have involved or could potentially involve conflicts of interest which may be detrimental to our Company. For further details regarding our related party transactions, see the section "Other Financial Information – Related Party Transactions" as disclosed on page 311.

# 35. We have had negative cash flows in the past and it is possible that we may experience negative cash flows in the future which could adversely affect our cash flow requirements, our ability to operate our business and implement our growth plans, thereby affecting our financial performance.

We have had negative cash flows in Fiscal 2022. The table below sets forth selected information from our statements of cash flows in Fiscal 2022 indicated below:

(₹ in million)

Particulars	Fiscal 2022
Net cash generated from/(used in) operating activities	696.92
Net cash generated from/(used in) investing activities	(413.84)
Net cash (used in)/generated from financing activities	(652.53)
Net increase/(decrease) in cash and cash equivalents	(369.45)
Cash and cash equivalents at the beginning of the year	553.41
Cash and cash equivalents at the end of the year	183.96

For further details, see "Financial Information" and "Management's Discussion and Analysis of Financial Condition and Results of Operations" on pages 231 and 312, respectively. We cannot assure you that we will not experience negative cash flows in the future.

# 36. We have certain contingent liabilities and commitments, which, if they materialize, may affect our financial condition.

(₹ in million)

	(\tau million)
Particulars	As of March 31, 2023
Contingent Liabilities	
Claims against the Group not acknowledged as debts	
Service tax related matters	18.93
Excise Related Matters	3.03
KVAT related matters	112.54
Income tax matters	38.04
Employee's state insurance / provident fund demand	7.95
Customer claims	106.82
GST Related matters	7.43
Commitments	
Estimated amount of contracts remaining to be executed on capital account (net	346.53
of advances) and not provided for	

For details, see "Financial Information" and "Management's Discussion and Analysis of Financial Condition and Results of Operations - Contingent Liabilities" on pages 231 and 333, respectively, for more information. Any or all of these contingent liabilities may become actual liabilities. In the event that any of our contingent liabilities become non-contingent, our business, financial condition and results of operations may be adversely affected. Furthermore, there can be no assurance that we will not incur similar or increased levels of contingent liabilities in the current fiscal year or in the future.

#### Other Risks

37. Our Promoters, John K Paul, Francis K Paul and Naveen Philip, have provided personal guarantees for loan facilities obtained by us, and any failure or default by us to repay such loans could trigger repayment obligations on our Promoters, which may impact our Promoters' ability to effectively service their obligations as our Promoters and thereby, adversely impact our business and operations.

As of July 31, 2023, majority of our secured and unsecured loans are backed by personal guarantees provided by our Promoters, John K Paul, Francis K Paul and Naveen Philip. Any default or failure by us to repay our loans in a timely manner or at all could trigger repayment obligations on the part of our Promoters in respect of such loans. This, in turn, could have an impact on their ability to effectively service their obligations as Promoters of our Company, thereby having an adverse effect on our business, results of operation and financial condition. Further, in the event that our Promoters withdraw or terminate the guarantees, our lenders for such facilities may ask for alternate guarantees, repayment of amounts outstanding under such facilities, or even terminate such facilities. We may not be successful in procuring guarantees satisfactory to the lenders, and as a result may need to repay outstanding amounts under such facilities or seek additional sources of capital, which could affect our business prospects, financial condition, results of operations and cash flows.

38. Our Company has not received the required approval from the Central Government for appointment of John K. Paul as a Whole-time Director of our Company. We cannot assure you that such approval will be received in a timely manner.

Pursuant to the Shareholders' resolution dated September 28, 2021, John K. Paul was re-appointed as a Managing Director of our Company for a period of April 1, 2022 to March 31, 2024 ("**Appointment 1**"), and was subsequently redesignated as a Whole-time Director pursuant to a Shareholders' resolution dated July 14, 2022 for the period from June 15, 2022 till March 31, 2024 ("**Appointment 2**").

Previously, John K. Paul was one of the directors of Kerala Chamber of Commerce and Industries ("**KCCI**") for the financial years 2012-13, 2013-14 and 2014-15 during which KCCI was found in violation of Sections 209(1) and 217(3) of the Companies Act, 1956 pursuant to which he pleaded guilty and remitted a fine of ₹10,000 in ST 43/19 and ₹5,000 in ST 42/19 before the Chief Judicial Magistrate (Economic Offences) Court at Ernakulam, Kerala for the aforesaid violations.

Subsequently, in terms of the clause (a)(vi), Part I, Schedule V read with Section 201 of the Companies Act, 2013, our Company is required to file Form MR 2 for aforesaid Appointment 1 and Appointment 2, which is currently pending as on the date of this Draft Red Herring Prospectus. Our Company has also filed an application dated September 15, 2022 for condonation of delay in relation to the delayed filing of the Form MR 2 for Appointment 1. We cannot assure you that our Company will receive the central government approval in a timely manner.

39. Our Company was incorporated in 1983 and we are unable to trace some of our historical records. We cannot assure you that no legal proceedings or regulatory actions will be initiated against our Company in the future in relation to the untraceable filings and corporate records, which may impact our financial condition and reputation.

We have been unable to trace certain secretarial records, including the form filings made by the Company. We may be unable to obtain copies of these documents in the future to ascertain details of the relevant transactions. For instance, we have been unable to trace copies of the following corporate records and regulatory filings of our Company:

- Copies of certain internal secretarial records, including board and shareholders minutes and certain RoC form filings from the date of incorporation until 2005;
- Form-2 filed with the RoC, along with board and shareholders minutes, in relation to the allotment of 43,000 Equity Shares of our Company to K.P. Paul, John K. Paul, Francis K. Paul, Saju K. Thomas and Elsy Thomas on December 30, 1983;
- Form-2 filed with the RoC, along with board and shareholders minutes, in relation to the allotment of 50,700 Equity Shares of our Company to 584 erstwhile employees of the erstwhile entities associated with our Company on June 25, 1985; and
- Form 8 filed by the Company for registration of charge created in favour of various banks.

We have been unable to trace these documents despite commissioning a search at the RoC through an independent practicing company secretary and may be unable to obtain copies of these documents in the future to ascertain details of the relevant transactions.

While no legal proceedings or regulatory action has been initiated against our Company in relation to the unavailable filings and statutory lapses as of the date of this Draft Red Herring Prospectus, we cannot assure you that such proceedings or regulatory actions will not be initiated against our Company in the future in relation to the missing filings and corporate records. The actual amount of the penalty which may be imposed or loss which may be suffered by our Company cannot be ascertained at this stage and depends on the circumstances of any potential action which may be brought against our Company. We cannot assure you that any such proceedings will not have a material adverse effect on our financial condition or reputation.

# 40. As on date of this Draft Red Herring Prospectus, 91,310 Equity Shares are held by 85 Shareholders of our Company who are untraceable.

As on the date of this Draft Red Herring Prospectus, our Company has 85 Shareholders who hold 91,310 Equity Shares and are currently not traceable or unresponsive. While our Company has made multiple attempts, we have been unable to establish contact with the 85 Shareholders, as they are either untraceable or non-responsive. Our Company has also made further attempts to establish contact informing such Shareholders of the sub-division of the face value of the Equity Shares of our Company from ₹10 each to ₹2 each on September 8, 2023. In respect of the 85 Shareholders, we have credited the Equity Shares, as adjusted for sub-division to a demat suspense account "Popular Vehicles and Services Limited Suspense Escrow Demat Account". The Equity Shares credited to the demat suspense account "Popular Vehicles and Services Limited Suspense Escrow Demat Account" shall be subject to lock-in for a period of six months from the date of Allotment, as required under the SEBI ICDR Regulations. If any of the 85 Shareholders become responsive and establish communication with our Company, we will take necessary corporate actions in accordance with applicable laws. We are unable to ascertain if we will be subject to any adverse response from any such Shareholder, in case we are able to establish contact with them.

41. Our Promoters, who are also Directors, Key Management Personnel and Senior Management have interests in our business other than reimbursement of expenses incurred or normal remuneration or benefits. They may cause our Company to take actions, or refrain from taking actions, in order to benefit themselves instead of our Company's interests or the interests of its other Shareholders and which may be harmful to our Company's interests or the interests of our other Shareholders, which may materially adversely impact our business, financial condition, results of operations and cash flows.

Our Promoters who are also Directors, Key Management Personnel and Senior Management are interested in our Company, in addition to regular remuneration or benefits and reimbursement of expenses, to the extent of their shareholding in our Company. Further, our Executive Directors receive payments towards repayment of unsecured interest-free borrowings provided by them to certain Subsidiaries and towards rent for property provided by them to the Company and certain Subsidiaries on lease, amounting to ₹13.43 million for Fiscal 2023. For further information on the interest of our Promoters and Directors of our Company, other than reimbursement of expenses incurred or normal remuneration or benefits, see "Our Management" and "Our Promoters and Promoter Group" on pages 205 and 225, respectively.

42. Our insurance coverage may not be adequate to protect us against all potential losses, which may have a material adverse effect on our business, financial condition and results of operations.

In Fiscal 2023, Fiscal 2022, and Fiscal 2021, the total amount of our insurance coverage was ₹13,615 million, ₹11,820 million, and ₹12,061 million, respectively. Our policies are subject to standard limitations, including with respect to the maximum amount that can be claimed. For example, in the case of business interruption, limitations apply with

respect to the length of the interruption covered and the maximum amount that can be claimed. Therefore, our insurance policies might not necessarily cover all losses incurred by us and we cannot provide any assurance that we will not incur losses or suffer claims beyond the limits of, or outside the relevant coverage of, our insurance policies.

Further, several of our insurance policies exclude the insurer's liability in relation to loss or damage arising directly or indirectly from any communicable disease or pandemic. The clause expressly clarifies that 'communicable disease' would include Covid-19 and any variation or mutation thereof. Thus, any loss arising in connection with a communicable disease or pandemic would be excluded from our insurance cover, which may have a material adverse effect on our business, financial condition and results of operations.

# 43. A downgrade in our credit ratings could materially adversely affect our business and financial condition and our ability to raise capital in the future.

The credit ratings assigned to us and our borrowing facilities could change based upon, among other things, our results of operations and financial condition. On April 24, 2023, we were assigned a long term rating of BBB+ with an outlook of Stable by CRISIL. These ratings are subject to ongoing evaluation by credit rating agencies, and we cannot assure you that any rating will not be changed or withdrawn by a rating agency in the future if, in its judgment, circumstances warrant. Moreover, these credit ratings are not recommendations to buy, sell or hold the equity securities. If any of the credit rating agencies that have rated us and our borrowing facilities downgrades or lowers our credit ratings, or if any credit rating agency indicates that it has placed any such rating on a so-called "watch list" for a possible downgrading or lowering or otherwise indicates that its outlook for that rating is negative, it could have a material adverse effect on our costs and availability of capital, which could in turn have a material adverse effect on our financial condition, results of operations, cash flows and our ability to raise capital in the future. However, we cannot assure you that our credit ratings will not be lowered or withdrawn by credit rating agencies that rate us, which could have a material adverse effect on our financial condition, results of operations, cash flows and our ability to raise capital in the future.

# 44. COVID-19 pandemic has affected our business, financial condition and results of operations in the past, we cannot assure you of the extent to which COVID-19 or any other future calamities which are uncertain and cannot be predicted, will have a material and adverse impact on our business, financial condition and results of operations.

On March 14, 2020, India declared COVID-19 as a 'notified disaster' and imposed a nationwide lockdown announced on March 24, 2020. Subsequently, progressive relaxations had been granted for movement of goods and people and cautious re-opening of businesses and offices. India faced the second wave of the impact of COVID-19 in Q1 of FY 22 and different states in India faced lockdown restrictions, due to which there was a slowdown in certain business which were not falling in the essential category. The third wave of the pandemic in India started in January 2022 and lasted till March 2022 during which there were restrictions in travel and our business got affected. The scale of the pandemic and the speed at which the local and global community had been impacted, had affected our quarterly and annual revenue growth rates, particularly, in FY 2021 and FY 2022. As a result of the complete suspension of commercial activities (excluding essential services), due to lockdown restrictions in India and globally, followed by partial and gradual easing of the lockdown, we experienced overall low consumer demand in the automotive markets, and consequently reduced footfalls at our showrooms. We faced de-growth in revenue of 19% and 8% in FY 20 and FY 21 respectively. FY 22 reflected 19% growth on lower previous year base.

The impact of the pandemic on our business, operations and financial performance may include, but are not limited to, the following:

- a complete or partial closure of, or disruptions or restrictions on our ability to conduct business operations to comply with government imposed measures;
- a significant percentage of our workforce being unable to work, including because of travel or government restrictions in connection with COVID-19, which could result in a slowdown in our operations;
- disruptions in supply of spare parts or equipment due to lockdown or any other measures imposed by government;
- impact on production levels of our OEMs;
- impact our ability to travel, pursue partnerships and other business transactions and delayed shipments of our vehicles;
- reduced demand for our vehicles due to lockdown restrictions;
- our inability to access debt and equity capital on acceptable terms, or at all; and
- the potential negative impact on the health of our employees, particularly if a significant number of them are afflicted by COVID-19, could result in a deterioration in our ability to ensure business continuity during this disruption

# 45. We may be subject to significant liability should there be any deficiencies in any of the vehicles sold by us or services provided by us resulting in injury or death.

There could be deficiencies in vehicles sold by us or services performed by us at our service centers which could lead to serious injury or death. Claims, including product liability claims may be asserted against us (along with our OEMs) with respect to any of the vehicles we sell or service. Until date, we have not been involved in any matter where the financial impact is material or where the judgement has been unfavorable, however, a product liability judgment against us, with material financial impact, could have a material, adverse effect on our business, financial condition or results of operations. There have been certain instances where our customers have filed litigations against us alleging *inter alia* deficiency of service. For further details see, "Outstanding Litigation and Material Developments" on page 340.

# 46. This Draft Red Herring Prospectus contains information from industry sources including the industry report commissioned from CRISIL exclusively for the Offer and paid for by the Company. Investors are advised not to place undue reliance on such information.

This Draft Red Herring Prospectus includes information derived from third party industry sources and from a report dated September 2023, titled "An assessment of the automobile dealership industry in India" prepared by CRISIL which has been commissioned and paid for by our Company exclusively for the Offer. Such data may also be produced on different bases from those used in the industry publications we have referenced and paid by Company. Further, the reports use certain methodologies for market sizing and forecasting. There are no standard data gathering methodologies in the markets in which we operate, and methodologies and assumptions vary widely among different industry sources. Such assumptions may change based on various factors. We cannot assure you that such assumptions are correct or will not change and, accordingly, our position in the market may differ from that presented in this Draft Red Herring Prospectus. Industry sources and publications are also prepared based on information as of specific dates and may no longer be current or reflect current trends. Industry sources and publications may also base their information on estimates, projections, forecasts and assumptions that may prove to be incorrect.

Further, the CRISIL Report or any other industry data or sources are not recommendations to invest in our Company. You should consult your own advisors and undertake an independent assessment of information in this Draft Red Herring Prospectus based on, or derived from, the CRISIL Report. You are advised not to place undue reliance on the CRISIL Report or extracts thereof as included in this Draft Red Herring Prospectus, when making your investment decision. Also see *Certain Conventions, Presentation of Financial, Industry and Market Data—Industry and Market Data* and "*Industry Overview*" on pages 21 and 121, respectively.

# 47. Our Promoters will continue to hold a significant equity stake in our Company after the Offer and their interests may differ from those of the other shareholders.

Upon completion of the Offer, our Promoters will hold [●]% of our paid-up Equity Share capital. For details, see "Capital Structure" on page 71. Our Promoters will therefore have the ability to influence our operations significantly. This will include the ability to appoint Directors to our Board and the right to approve significant actions at Board and at shareholders' meetings including issue of Equity Shares, payment of dividends, determining business plans and mergers and acquisitions strategies. Further, if, in the future, our Promoters are unwilling to dilute their equity stake in our Company and do not, or are unable to, fund us, our growth may be affected. In addition, the trading price of the Equity Shares could be materially adversely affected if potential new investors are disinclined to invest in us because they perceive disadvantages to a large shareholding being concentrated in the hands of our Promoters.

# 48. Our Subsidiaries may not pay cash dividends on shares that we hold in them. Consequently, our Company may not receive any return on investments in our Subsidiaries.

Our Subsidiaries are separate and distinct legal entities, having no obligation to pay dividends and may be restricted from doing so by law or contract, including applicable laws, charter provisions and the terms of their financing arrangements. We cannot assure you that our Subsidiaries will generate sufficient profits and cash flows, or otherwise be able to pay dividends to us in the future.

# 49. We cannot assure you that the deployment of the Net Proceeds in the manner intended by us will result in an increase in the value of your investment.

We intend to use the Net Proceeds of the Fresh Issue for the purposes described in "Objects of the Offer" on page 100. The objects of the Fresh Issue have not been appraised by any bank or financial institution. Whilst a monitoring agency will be appointed for monitoring utilization of the Net Proceeds, the proposed utilization of Net Proceeds is based on current conditions, internal management estimates, contracts and are subject to changes in external circumstances or costs, or in other financial condition, business or strategy, as discussed further below. Based on the competitive nature of our industry, we may have to revise our business plan and/ or management estimates from time to time and consequently our funding requirements may also change. Our internal management estimates may exceed fair market value or the value that would have been determined by third party appraisals, which may require us to reschedule or reallocate our project and capital expenditure and may have an adverse impact on our business, financial condition, results of operations and cash flows.

Our Company, in accordance with the policies established by the Board from time to time, will have flexibility to deploy the Net Proceeds. Further, pending utilization of Net Proceeds towards the Objects of the Offer, our Company will have the flexibility to deploy the Net Proceeds and to deposit the Net Proceeds temporarily in deposits with one or more scheduled commercial banks included in Second Schedule of Reserve Bank of India Act, 1939, as may be approved by our Board or IPO Committee. Accordingly, prospective investors in the Offer will need to rely upon our management's judgment with respect to the use of Net Proceeds.

# 50. Any variation in the utilisation of the Net Proceeds or in the terms of any contract as disclosed in this Draft Red Herring Prospectus would be subject to certain compliance requirements, including prior shareholders' approval.

We propose to utilise the Net Proceeds for (i) repayment and/or pre-payment, in full or part, of certain borrowings, availed by our Company and certain of our Subsidiaries, namely, VMPL, PAWL, PMMIL, KGPL, KCPL and PMPL; and (ii) general corporate purposes.

For further details of the proposed objects of the Offer, see "Objects of the Offer" on page 100. At this stage, we cannot determine with any certainty if we would require the Net Proceeds to meet any other expenditure or fund any exigencies arising out of competitive environment, business conditions, economic conditions or other factors beyond our control. In accordance with Section 27 of the Companies Act, 2013, we cannot undertake any variation in the utilisation of the Net Proceeds or in the terms of any contract as disclosed in this Draft Red Herring Prospectus without obtaining the shareholders' approval through a special resolution. In the event of any such circumstances that require us to undertake variation in the disclosed utilisation of the Net Proceeds, we may not be able to obtain the shareholders' approval in a timely manner, or at all. Any delay or inability in obtaining such shareholders' approval may adversely affect our business or operations.

Further, our Promoters or controlling shareholders would be required to provide an exit opportunity to the shareholders who do not agree with our proposal to change the objects of the Offer or vary the terms of such contracts, at a price and manner as prescribed by SEBI. Additionally, the requirement on Promoters or controlling shareholders to provide an exit opportunity to such dissenting shareholders may deter the Promoters or controlling shareholders from agreeing to the variation of the proposed utilisation of the Net Proceeds, even if such variation is in the interest of our Company. Further, we cannot assure you that the Promoters or the controlling shareholders of our Company will have adequate resources at their disposal at all times to enable them to provide an exit opportunity at the price prescribed by SEBI.

In light of these factors, we may not be able to undertake variation of objects of the Offer to use any unutilized proceeds of the Fresh Issue, if any, or vary the terms of any contract referred to in this Draft Red Herring Prospectus, even if such variation is in the interest of our Company. This may restrict our Company's ability to respond to any change in our business or financial condition by re-deploying the unutilised portion of Net Proceeds, if any, or varying the terms of contract, which may adversely affect our business and results of operations.

# 51. A portion of the Net Proceeds may be utilized for repayment or pre-payment of loans taken from ICICI Bank Limited which is an affiliate of our Book Running Lead Manager, ICICI Securities Limited.

We propose to repay or pre-pay certain loans obtained from ICICI Bank Limited from the Net Proceeds as disclosed in "Objects of the Offer" on page 100. ICICI Bank Limited is an affiliate of our Book Running Lead Manager, ICICI Securities Limited. While the repayment or pre-payment of loans will result in reduction of our total debt, however, such transactions may give rise to current or potential conflicts of interest. The deployment of the Net Proceeds will be at the discretion of our Board. For further details, see "Objects of the Offer" on page 100.

# 52. Pursuant to listing of the shares, the Company may be subject to pre-emptive surveillance measures like Additional Surveillance Measure ("ASM") and Graded Surveillance Measures ("GSM") by the Stock Exchanges in order to enhance market integrity and safeguard the interest of investors

SEBI and the Stock Exchanges have introduced various pre-emptive surveillance measures in order to enhance market integrity and safeguard the interests of investors, including ASM and GSM. ASM and GSM are imposed on securities of companies based on various objective criteria such as significant variations in price and volume, concentration of certain client accounts as a percentage of combined trading volume, average delivery, securities which witness abnormal price rise not commensurate with financial health and fundamentals such as earnings, book value, fixed assets, net worth, price / earnings multiple, market capitalization etc.

Upon listing, the trading of our Equity Shares would be subject to differing market conditions as well as other factors which may result in high volatility in price, low trading volumes, and a large concentration of client accounts as a percentage of combined trading volume of our Equity Shares. The occurrence of any of the abovementioned factors or other circumstances may trigger any of the parameters prescribed by SEBI and the Stock Exchanges for placing our securities under the GSM and/or ASM framework or any other surveillance measures, which could result in significant restrictions on trading of our Equity Shares being imposed by SEBI and the Stock Exchanges. These restrictions may include requiring higher margin requirements, requirement of settlement on a trade for trade basis without netting off, limiting trading frequency, reduction of applicable price band, requirement of settlement on gross basis or freezing of price on upper side of trading, as well as mentioning of our Equity Shares on the surveillance dashboards of the Stock

Exchanges. The imposition of these restrictions and curbs on trading may have an adverse effect on market price, trading and liquidity of our Equity Shares and on the reputation and conditions of our Company.

# **EXTERNAL RISKS**

53. Any downturn in the macroeconomic environment in India and globally would adversely affect our business, financial condition, results of operations and cash flows.

Our performance and the growth of our business are necessarily dependent on the health of the overall Indian economy. Therefore, any downturn in the macroeconomic environment in India could adversely affect our business, financial condition, results of operations and cash flows. The Indian economy could be adversely affected by various factors, such as the impact of COVID-19 or other pandemics, epidemics, political and regulatory changes, including adverse changes in the Government's liberalisation policies, social disturbances, religious or communal tensions, terrorist attacks and other acts of violence or war, natural calamities, volatility in interest rates, volatility in commodity and energy prices, a loss of investor confidence in other emerging market economies and any worldwide financial instability. In addition, an increase in India's trade deficit, a downgrading in India's sovereign debt rating or a decline in India's foreign exchange reserves could increase interest rates and adversely affect liquidity, which could adversely affect the Indian economy and thereby adversely affect our business, financial condition, results of operations and cash flows.

54. The occurrence of natural disasters and man-made disasters could adversely affect our business, financial condition results of operations and cash flows. In addition, terrorist attacks and other acts of violence or war as well as civil unrest or rioting in India could create a perception that investment in Indian companies involves a higher degree of risk, thereby adversely affecting the market price of the Equity Shares.

The occurrence of natural disasters, including cyclones, storms, floods, earthquakes, tsunamis, fires, explosions, pandemics (such as COVID-19) and epidemics, and man-made disasters, including acts of terrorism, other acts of violence and war, could adversely affect our business, financial condition, results of operations and cash flows. In addition, terrorist attacks and other acts of violence or war as well as civil unrest or rioting in India could create a perception that investment in Indian companies involves a higher degree of risk, thereby adversely affecting the market price of the Equity Shares.

55. Changing laws, rules and regulations and legal uncertainties, including any adverse application of tax laws and regulations across the multiple states we operate in, could have a material adverse effect on our business, financial condition, results of operations and cash flows.

In India, our business is governed by various laws and regulations including, amongst others, the Batteries (Management and Handling) Rules, 2001, the Legal Metrology Act, 2009, the Sale of Goods Act, 1930, Motor Vehicles Act, 1988, Central Motor Vehicles Rules, 1989, as amended from time to time, and various laws relating to employment. For details, see "Key Regulations and Policies" on page 188. Any failure or alleged failure to comply with the applicable laws, regulations or requirements could subject us to inspection, enforcement actions and penalties imposed by authorities.

Our business could be adversely affected by any change in laws, municipal plans or interpretation of existing laws, or promulgation of new laws, rules and regulations applicable to us. Any political instability in India, such as corruption, scandals and protests against certain economic reforms, which have occurred in the past, could slow the pace of liberalization and deregulation. The rate of economic liberalization could change, and specific laws and policies affecting foreign investment, currency exchange rates and other matters affecting investment in India could change as well.

There can be no assurance that the Government of India may not implement new regulations and policies which will require us to obtain approvals and licenses from the Government of India and other regulatory bodies or impose onerous requirements and conditions on our operations. Any such changes and the related uncertainties with respect to the applicability, interpretation and implementation of any amendment or change to governing laws, regulation or policy in the jurisdictions in which we operate may have a material adverse effect on our business, financial condition, results of operations and cash flows. In addition, we may have to incur expenditures to comply with the requirements of any new regulations, which may also materially harm our results of operations and cash flows. Any unfavorable changes to the laws and regulations applicable to us could also subject us to additional liabilities.

In addition, unfavorable changes in or interpretations of existing, or the promulgation of new laws, rules and regulations including foreign investment laws governing our business, operations and group structure could result in us being deemed to be in contravention of such laws or may require us to apply for additional approvals. We may incur increased costs and other burdens relating to compliance with such new requirements, which may also require significant management time and other resources, and any failure to comply may adversely affect our business, results of operations, cash flows and prospects. Uncertainty in the applicability, interpretation or implementation of any amendment to, or change in, governing law, regulation or policy, including by reason of an absence, or a limited body, of administrative or judicial precedent may be time consuming as well as costly for us to resolve and may affect the viability of our current business or restrict our ability to grow our business in the future.

### 56. Regulation of greenhouse gas emissions and climate change issues may adversely affect our operations.

Many governments are moving to enact climate change legislation and treaties at the international, national, state, provincial and local levels. Where legislation already exists, regulations relating to emission levels and energy efficiency are generally becoming more stringent. Some of the costs associated with meeting more stringent regulations can be offset by increased energy efficiency and technological innovation. However, if the current regulatory trend continues, meeting more stringent regulations is anticipated to result in increased costs, and this may have a material adverse impact on our financial condition and results of operations. Further, India and many other nations are signatories to international agreements related to climate change including the 1992 United Nations Framework Convention on Climate Change, which is intended to limit or capture emissions of greenhouse gas, such as carbon dioxide and the 2016 Paris Agreement, which extended the potentially binding set of emissions targets to all nations. Our compliance with any new environmental laws or regulations, particularly relating to greenhouse gas emissions, may require significant capital expenditure or result in the incurrence of fees and other penalties in the event of non-compliance. We cannot guarantee that future legislative, regulatory, international law, industry, trade or other developments will not negatively impact our operations and the demand for the products we sell. If any of the foregoing were to occur, our business, financial condition and results of operations may be adversely affected.

## 57. If inflation rises in India, increased costs may result in a decline in profits.

Inflation rates in India have been volatile in recent years, and such volatility may continue. India has experienced high inflation in the recent past. Increasing inflation in India could cause a rise in the costs of rent, wages, raw materials and other expenses. High fluctuations in inflation rates may make it more difficult for us to accurately estimate or control our costs. Any increase in inflation in India can increase our expenses, which we may not be able to adequately pass on to our clients, whether entirely or in part, and may adversely affect our business and financial condition. If we are unable to increase our revenues sufficiently to offset our increased costs due to inflation, it could have an adverse effect on our business, prospects, financial condition, results of operations and cash flows. Further, the GoI has previously initiated economic measures to combat high inflation rates, and it is unclear whether these measures will remain in effect. There can be no assurance that Indian inflation levels will not worsen in the future.

## 58. Investors may not be able to enforce a judgment of a foreign court against our Company outside India.

Our Company is incorporated under the laws of India. Our Company's assets are located in India and all of our Company's Directors and Key Managerial Personnel are residents of India. As a result, it may not be possible for investors to effect service of process upon our Company or such persons in jurisdictions outside India, or to enforce against them judgments obtained in courts outside India. Moreover, it is unlikely that a court in India would award damages on the same basis as a foreign court if an action were brought in India or that an Indian court would enforce foreign judgments if it viewed the amount of damages as excessive or inconsistent with Indian public policy.

India has reciprocal recognition and enforcement of judgments in civil and commercial matters with a limited number of jurisdictions, which includes, the United Kingdom, UAE, Singapore and Hong Kong. A judgment from certain specified courts located in a jurisdiction with reciprocity must meet certain requirements of the Civil Code. The United States and India do not currently have a treaty providing for reciprocal recognition and enforcement of judgments in civil and commercial matters. Therefore, a final judgment for the payment of money rendered by any federal or state court in a non-reciprocating territory, such as the United States, for civil liability, whether or not predicated solely upon the general securities laws of the United States, would not be enforceable in India under the Civil Code as a decree of an Indian court.

The United Kingdom, UAE, Singapore and Hong Kong have been declared by the Government of India to be reciprocating territories for purposes of Section 44A of the Civil Code. A judgment of a court of a country which is not a reciprocating territory may be enforced in India only by a suit on the judgment under Section 13 of the Civil Code, and not by proceedings in execution. Section 13 of the Civil Code provides that foreign judgments shall be conclusive regarding any matter directly adjudicated on except (i) where the judgment has not been pronounced by a court of competent jurisdiction, (ii) where the judgment has not been given on the merits of the case, (iii) where it appears on the face of the proceedings that the judgment is founded on an incorrect view of international law or refusal to recognize the law of India in cases to which such law is applicable, (iv) where the proceedings in which the judgment was obtained were opposed to natural justice, (v) where the judgment has been obtained by fraud or (vi) where the judgment sustains a claim founded on a breach of any law then in force in India. Under the Civil Code, a court in India shall, on the production of any document purporting to be a certified copy of a foreign judgment, presume that the judgment was pronounced by a court of competent jurisdiction, unless the contrary appears on record. The Civil Code only permits the enforcement of monetary decrees, not being in the nature of any amounts payable in respect of taxes, other charges, fines or penalties. Judgments or decrees from jurisdictions which do not have reciprocal recognition with India cannot be enforced by proceedings in execution in India. Therefore, a final judgment for the payment of money rendered by any court in a non-reciprocating territory for civil liability, whether or not predicated solely upon the general laws of the non-reciprocating territory, would not be enforceable in India. Even if an investor obtained a judgment in such a jurisdiction against us, our officers or directors, it may be required to institute a new proceeding in India and obtain a decree from an Indian court.

However, the party in whose favour such final judgment is rendered may bring a new suit in a competent court in India based on a final judgment that has been obtained in the United States or other such jurisdiction within three years of obtaining such final judgment. It is unlikely that an Indian court would award damages on the same basis as a foreign court if an action is brought in India. Moreover, it is unlikely that an Indian court would award damages to the extent awarded in a final judgment rendered outside India if it believes that the amount of damages awarded were excessive or inconsistent with Indian practice. In addition, any person seeking to enforce a foreign judgment in India is required to obtain the prior approval of the RBI to repatriate any amount recovered.

# 59. Significant differences exist between Ind AS and other accounting principles, such as US GAAP and IFRS, which may be material to investors' assessments of our financial condition.

The financial statements included in this Draft Red Herring Prospectus have been prepared in accordance with Ind AS, restated in accordance with the requirements of Section 26 of part I of the Companies Act, 2013, the SEBI ICDR Regulations and the Guidance Note on "Reports in Company Prospectus (Revised 2019)" issued by the ICAI. Ind AS differs from accounting principles with which prospective investors may be familiar, such as Indian GAAP, IFRS and U.S. GAAP. We have not attempted to quantify the impact of US GAAP or IFRS on the financial data included in this Draft Red Herring Prospectus, nor do we provide a reconciliation of our financial statements to those of US GAAP or IFRS. US GAAP and IFRS differ in significant respects from Ind AS. Accordingly, the degree to which the Ind AS financial statements, which are restated in accordance with the SEBI ICDR Regulations included in this Draft Red Herring Prospectus, will provide meaningful information is entirely dependent on the reader's level of familiarity with Indian accounting practices. Any reliance by persons not familiar with Indian accounting practices on the financial disclosures presented in this Draft Red Herring Prospectus should be limited accordingly.

## 60. Rights of shareholders under Indian laws may be more limited than under the laws of other jurisdictions.

Indian legal principles related to corporate procedures, directors' fiduciary duties and liabilities, and shareholders' rights may differ from those that would apply to a company in another jurisdiction. Shareholders' rights including in relation to class actions, under Indian law may not be as extensive as shareholders' rights under the laws of other countries or jurisdictions. Investors may have more difficulty in asserting their rights as shareholder in an Indian company than as shareholder of a corporation in another jurisdiction.

# 61. We may be affected by competition laws, the adverse application or interpretation of which could adversely affect our business.

The Competition Act was enacted for the purpose of preventing practices that have or are likely to have an adverse effect on competition in India and has mandated the Competition Commission of India to regulate such practices. Under the Competition Act, any arrangement, understanding or action, whether formal or informal, which causes or is likely to cause an appreciable adverse effect on competition is void and attracts substantial penalties.

Further, any agreement among competitors which, directly or indirectly, involves determination of purchase or sale prices, limits or controls production, or shares the market by way of geographical area or number of subscribers in the relevant market is presumed to have an appreciable adverse effect in the relevant market in India and shall be void. The Competition Act also prohibits abuse of a dominant position by any enterprise. On March 4, 2011, the Central Government notified and brought into force the Competition Commission of India (Procedure in regard to the transaction of business relating to combinations) Regulations ("Combination Regulations") under the Competition Act with effect from June 1, 2011. The Combination Regulations require acquisitions of shares, voting rights, assets or control or mergers or amalgamations that cross the prescribed asset and turnover based thresholds to be mandatorily notified to, and pre-approved by, the Competition Commission of India. Additionally, on May 11, 2011, the Competition Commission of India issued the Competition Commission of India (Procedure for Transaction of Business Relating to Combinations) Regulations, 2011, which sets out the mechanism for implementation of the merger control regime in India. The Competition Act aims to, among other things, prohibit all agreements and transactions which may have an appreciable adverse effect in India. Consequently, all agreements entered into by us could be within the purview of the Competition Act. Further, the Competition Commission of India has extra-territorial powers and can investigate any agreements, abusive conduct or combination occurring outside of India if such agreement, conduct or combination has an appreciable adverse effect in India. However, the impact of the provisions of the Competition Act on the agreements entered into by us cannot be predicted with certainty at this stage. We do not have any outstanding notices in relation to non-compliance with the Competition Act or the agreements entered into by us.

The Government of India has also passed the Competition (Amendment) Act, 2023 on April 11, 2023, which has made several amendments to the Competition Act. These amendments include the introduction of deal value thresholds for assessing whether a merger or acquisition qualifies as a "combination", expedited merger review timelines, codification of the lowest standard of "control" and enhanced penalties for providing false information or a failure to provide material information. Such amendment to the Competition Act result in additional costs for compliance, which in turn may adversely affect our business, results of operations, cash flows and prospects.

### 62. Our business is substantially affected by prevailing economic, political and other conditions.

We are incorporated in and substantially all our operations are located in India. As a result, we are highly dependent on prevailing economic conditions in India and our results of operations and cash flows are significantly affected by factors influencing the Indian economy. Factors that may adversely affect the Indian economy, and hence our results of operations and cash flows, may include:

- any increase in Indian interest rates or inflation;
- any exchange rate fluctuations;
- any scarcity of credit or other financing in India, resulting in an adverse impact on economic conditions in India and scarcity of financing for our expansions;
- prevailing income conditions among Indian consumers and Indian corporates;
- volatility in, and actual or perceived trends in trading activity on India's principal stock exchanges;
- changes in India's tax, trade, fiscal or monetary policies;
- political instability, terrorism or military conflict in India or in countries in the region or globally, including in India's various neighbouring countries;
- occurrence of natural or man-made disasters;
- prevailing regional or global economic conditions, including in India's principal export markets;
- any downgrading of India's debt rating by a domestic or international rating agency;
- financial instability in financial markets; and
- other significant regulatory or economic developments in or affecting India or its construction sector.

On February 24, 2022, Russian military forces invaded Ukraine. Although the length, impact and outcome of the ongoing military conflict in Ukraine is highly unpredictable, this conflict and responses from international communities could lead to significant market and other disruptions, including significant volatility in commodity prices and supply of energy resources, instability in financial markets, supply chain interruptions, political and social instability, changes in consumer or purchaser preferences as well as increase in cyberattacks and espionage.

To date, we have not experienced any material interruptions in our supply chain, manufacturing facility and distribution network in connection with this conflicts. We have no way to predict the progress or outcome of the conflict in Ukraine as the conflict, and any resulting government reactions, are rapidly developing and beyond our control. The extent and duration of the military action, sanctions and resulting market disruptions could be significant and could potentially have a substantial impact on the global economy and our business for an unknown period of time. Any of the abovementioned factors could affect our business, financial condition and results of operations.

In addition, any slowdown or perceived slowdown in the Indian economy, or in specific sectors of the Indian economy, could adversely affect our business, results of operations, cash flows and financial condition and the price of the Equity Shares.

# 63. Terrorist attacks, communal disturbances, civil unrest and other acts of violence or war involving India and other countries in which we have operations may adversely affect the financial markets and our business.

Terrorist attacks and other acts of violence or war may negatively affect the Indian markets on which our Equity Shares trade and also adversely affect markets in which we have operations, as well as the worldwide financial markets. These acts may also result in a loss of business confidence, and adversely affect our business. In addition, any deterioration in relations between India and its neighboring countries might result in investor concern about stability in the region, which may adversely affect the price of our Equity Shares.

Some states in India have also witnessed civil unrest including communal disturbances in recent years and it is possible that future civil unrest, as well as other adverse social, economic and political events in India may have a negative impact on us. Such incidents may also create a greater perception that investment in Indian companies involves a higher degree of risk and may have an adverse impact on our business and the price of our Equity Shares.

# 64. Any adverse change in India's credit rating by an international rating agency could materially adversely affect the Group's business and profitability.

Any adverse credit rating outlook on India would impact the country's outlook and cascade into interest rate and currency depreciation. In September 2014, S&P affirmed the "BBB minus" sovereign credit rating on India and revised the outlook on India's long-term rating from "negative" to "stable", citing improvement in the Government's ability to implement reforms and encourage growth, which in turn would lead to improving the country's fiscal performance. In April 2015, Moody's revised India's sovereign rating outlook from "stable" to "positive" and retained the long-term rating at "Baa3" as it expected actions of policymakers to enhance India's economic strength in the medium term. In July 2016, Fitch revised its outlook for the Indian banking sector to "Negative" from "Stable" due to the increase in

nonperforming loans. In November 2017, Moody's has raised India's credit rating from the lowest investment grade of Baa3 to Baa2 and changed the outlook to stable from positive. In November 2019, Moody's cut India's rating outlook to negative, while retaining the rating to Baa2, citing worsening shadow banking crunch, prolonged slowdown in the economy and rising public debt. Further, on June 1, 2020, Moody's downgraded Government of India's foreign currency and local currency long-term issuer ratings to "Baa3" from "Baa2" while maintaining the "negative outlook" due to relatively weak implementation of reforms since 2017, sustained period of relatively low growth, significant deterioration in the fiscal position of the government and the rising stress in the financial sector. On June 18, 2020, Fitch Ratings downgraded the outlook on India's long-term foreign currency Issuer Default Rating to "negative" from "stable" and affirmed the rating at BBB. This was due to the coronavirus pandemic having significantly weakened India's growth outlook for the year and the challenges associated with a high public debt burden. However, India's sovereign ratings from S&P is BBB- with a "stable" outlook in September 2020.

There can be no assurance that these ratings will not be further revised or changed by S&P, Fitch or Moody's or that any of the other global rating agencies will not downgrade India's credit rating. As the Group's foreign currency ratings are pegged to India's sovereign ratings any adverse revision to India's credit rating for international debt will have a corresponding effect on the ratings of the Company's business. Therefore, any adverse revisions to India's credit ratings for domestic and international debt by international rating agencies may adversely impact the ability of the Company's business to raise additional financing and the interest rates and other commercial terms at which such financing is available. Any of these developments may materially and adversely affect the Group's business, cash flows, financial condition and results of operations.

65. If the rate of Indian price inflation increases, our business and results of operations may be adversely affected.

In the recent past, India has experienced fluctuating wholesale price inflation as compared to historical levels due to the global economic downturn. An increase in inflation in India could cause a rise in the price of raw materials and wages, or any other expenses that we incur. If this trend continues, we may be unable to accurately estimate or control our costs of production or pass on increase in costs to our clients and this could have a material adverse effect on our business and results of operations.

66. Financial instability in Indian financial markets could adversely affect our results of operations and financial condition.

The Indian financial market and the Indian economy are influenced by economic and market conditions in other countries, particularly in the emerging market in Asian countries. Financial turmoil in Asia, Europe, the United States and elsewhere in the world in recent years has affected the Indian economy. Although economic conditions are different in each country, investors' reactions to developments in one country can have a material adverse effect on the securities of companies in other countries, including India. A loss in investor confidence in the financial systems of other emerging markets may cause increased volatility in Indian financial markets and, indirectly, in the Indian economy in general. Any global financial instability, including continued volatility in global financial markets due to the economic slowdown in China and the increase in the federal interest rates by the United States Federal Reserve, could also have a negative impact on the Indian financial markets and economy.

### RISKS RELATING TO THE EQUITY SHARES AND THE OFFER

67. The determination of the Price Band is based on various factors and assumptions and the Offer Price of the Equity Shares may not be indicative of the market price of the Equity Shares upon listing on the Stock Exchanges. Investors bear the risk of fluctuations in the price of Equity Shares and there can be no assurance that a liquid market for our Equity Shares will develop following the listing of our Equity Shares on the Stock Exchanges.

There has been no public market for our Equity Shares prior to the Offer. The determination of the Price Band is based on various factors and assumptions and will be determined by our Company and the Selling Shareholder in consultation with the BRLMs. Furthermore, the Offer Price of the Equity Shares will be determined by our Company and the Selling Shareholder, in consultation with the BRLMs, through the Book Building Process. This price will be based on numerous factors, as described under in "Basis for Offer Price" on page 108. This price may not necessarily be indicative of the market price of the Equity Shares after the Offer is completed. You may not be able to re-sell your Equity Shares at or above the Offer price and may as a result lose all or part of your investment.

The price at which the Equity Shares will trade at after the Offer will be determined by the marketplace and may be influenced by many factors, including:

- our financial condition, results of operations and cash flows;
- the history of and prospects for our business;
- an assessment of our management, our past and present operations and the prospects for as well as timing of our future revenues and cost structures;
- the valuation of publicly traded companies that are engaged in business activities similar to ours;
- quarterly variations in our results of operations;

- results of operations that vary from the expectations of securities analysts and investors;
- results of operations that vary from those of our competitors;
- changes in expectations as to our future financial condition, including financial estimates by research analysts and investors;
- a change in research analysts' recommendations;
- announcements by us or our competitors of significant acquisitions, strategic alliances, joint operations or capital commitments;
- announcements of significant claims or proceedings against us;
- new laws and government regulations that directly or indirectly affect our business;
- additions or departures of Key Managerial Personnel;
- changes in interest rates;
- fluctuations in stock market prices and volume; and
- general economic conditions.

The Indian stock markets have, from time to time, experienced significant price and volume fluctuations that have affected market prices for the securities of Indian companies. As a result, investors in the Equity Shares may experience a decrease in the value of the Equity Shares regardless of our financial condition, results of operations and cash flows.

The Equity Shares are expected to trade on NSE and BSE after the Offer, but there can be no assurance that active trading in our Equity Shares will develop after the Offer, or if such trading develops that it will continue. Investors may not be able to sell our Equity Shares at the quoted price if there is no active trading in our Equity Shares.

# 68. A third party could be prevented from acquiring control of our Company because of anti-takeover provisions under Indian law.

There are provisions in Indian law that may delay, deter or prevent a future takeover or change in control of our Company, even if a change in control would result in the purchase of your Equity Shares at a premium to the market price or would otherwise be beneficial to you. Such provisions may discourage or prevent certain types of transactions involving actual or threatened change in control of our Company. Under the takeover regulations in India, an acquirer has been defined as any person who, directly or indirectly, acquires or agrees to acquire shares or voting rights or control over a company, whether individually or acting in concert with others. Although these provisions have been formulated to ensure that interests of investors/shareholders are protected, these provisions may also discourage a third party from attempting to take control of our Company. Consequently, even if a potential takeover of our Company would result in the purchase of the Equity Shares at a premium to their market price or would otherwise be beneficial to its stakeholders, it is possible that such a takeover would not be attempted or consummated because of the Indian takeover regulations.

# 69. Our Equity Shares have never been publicly traded, and after the Offer, the Equity Shares may experience price and volume fluctuations, and an active trading market for the Equity Shares may not develop. Further, the Offer Price may not be indicative of the market price of the Equity Shares after the Offer.

Prior to the Offer, there has been no public market for the Equity Shares, and an active trading market on the Stock Exchanges may not develop or be sustained after the Offer. Listing and quotation does not guarantee that a market for the Equity Shares will develop, or if developed, the liquidity of such market for the Equity Shares. The Offer Price of the Equity Shares is proposed to be determined through a book-building process and may not be indicative of the market price of the Equity Shares at the time of commencement of trading of the Equity Shares or at any time thereafter. The market price of the Equity Shares may be subject to significant fluctuations in response to, among other factors, variations in our operating results, market conditions specific to the industry we operate in, developments relating to India, volatility in securities markets in jurisdictions other than India, variations in the growth rate of financial indicators, variations in revenue or earnings estimates by research publications, and changes in economic, legal and other regulatory factors. Consequently, the price of our Equity Shares may be volatile, and you may be unable to resell your Equity Shares at or above the Offer Price, or at all.

There has been significant volatility in the Indian stock markets in the recent past, and our Equity Share price could fluctuate significantly because of market volatility. A decrease in the market price of our Equity Shares could cause investors to lose some or all of their investment.

# 70. Investors will not be able to immediately sell on an Indian stock exchange any of the Equity Shares they purchase in the Offer.

The Equity Shares will be listed on the Stock Exchanges. Pursuant to applicable Indian laws, certain actions must be completed before the Equity Shares can be listed and trading in the Equity Shares may commence. The Allotment of Equity Shares in this Offer and the credit of such Equity Shares to the applicant's demat account with depository

participant could take approximately six Working Days from the Bid/ Offer Closing Date and trading in the Equity Shares upon receipt of final listing and trading approvals from the Stock Exchanges is expected to commence within six Working Days of the Bid/ Offer Closing Date. There could be a failure or delay in listing of the Equity Shares on the Stock Exchanges. Any failure or delay in obtaining the approval or otherwise any delay in commencing trading in the Equity Shares would restrict investors' ability to dispose their Equity Shares. There can be no assurance that the Equity Shares will be credited to investors' demat accounts, or that trading in the Equity Shares will commence, within the time periods specified in this risk factor. We could also be required to pay interest at the applicable rates if allotment is not made, refund orders are not dispatched or demat credits are not made to investors within the prescribed time periods.

### 71. We will not receive any proceeds from the Offer for Sale.

The Offer consists of a Fresh Issue and an Offer for Sale. The Selling Shareholder will be entitled to their respective portion of the proceeds from the Offer for Sale in proportion of the Equity Shares offered by the Selling Shareholder as part of the Offer for Sale. Our Company will not receive any proceeds from the Offer for Sale. See "Objects of the Offer" on page 100.

# 72. Our ability to pay dividends in the future will depend on our financial condition, results of operations, cash flows, capital requirements, capital expenditures and restrictive covenants of our financing arrangements

We have adopted the dividend distribution policy on June 10, 2021. While our declaration of dividends is at the discretion of our Board and subject to Shareholder approval as set out in the section titled "Dividend Policy" on page 230, the amount of future dividend payments by our Company, if any, will depend upon our future earnings, financial condition, cash flows, working capital requirements, capital expenditures, applicable Indian legal restrictions and other factors. Our Company may decide to retain all of its earnings to finance the development and expansion of its business and therefore, we may not declare dividends on the Equity Shares. Additionally, we may, in the future, be restricted by the terms of our loan agreements to make any dividend payments unless otherwise agreed with our lenders.

# 73. Any future issuance of Equity Shares, or convertible securities or other equity-linked securities by us may dilute your shareholding and any sales of the Equity Shares by our major shareholders may adversely affect the trading price of the Equity Shares.

Any future issuance of the Equity Shares, convertible securities or securities linked to the Equity Shares by us, including through exercise of employee stock options, if any, issued by us in future, shareholders may dilute your shareholding in our Company. Further any such future issuance of the Equity Shares or future sales of the Equity Shares by any of our major shareholders may also adversely affect the trading price of the Equity Shares and our ability to raise capital through an issue of our securities. Additionally, the disposal, pledge or encumbrance of the Equity Shares by any of our major shareholders, or the perception that such transactions may occur, may affect the trading price of the Equity Shares. There can be no assurance that we will not issue further Equity Shares or that our existing Shareholders including our Promoters will not dispose of further Equity Shares after the completion of the Offer (subject to compliance with the lock-in provisions under the SEBI ICDR Regulations) or pledge or encumber their Equity Shares. Any future issuances could also dilute the value of shareholder's investment in the Equity Shares and adversely affect the trading price of our Equity Shares. Such securities may also be issued at prices below the Offer Price. In addition, any perception by investors that such issuances or sales might occur could also affect the trading price of the Equity Shares.

# 74. Holders of Equity Shares may be restricted in their ability to exercise pre-emptive rights under Indian law and thereby suffer future dilution of their ownership position.

Under the Companies Act, a company incorporated in India must offer its equity shareholders pre-emptive rights to subscribe and pay for a proportionate number of equity shares to maintain their existing ownership percentages prior to issuance of any new equity shares, unless the pre-emptive rights have been waived by the adoption of a special resolution by shareholders of such company.

However, if the law of the jurisdiction that you are in does not permit the exercise of such pre-emptive rights without our filing an offering document or registration statement with the applicable authority in such jurisdiction, you will be unable to exercise such pre-emptive rights, unless we make such a filing. To the extent that you are unable to exercise pre-emptive rights granted in respect of the Equity Shares, your proportional interests in our Company may be reduced.

### 75. You may be subject to stamp duty and Indian taxes arising out of capital gains on the sale of the Equity Shares.

Under current Indian tax laws, unless specifically exempted, capital gains arising from the sale of equity shares held as investments in an Indian company are generally taxable in India. A securities transaction tax ("STT") is levied on and collected by an Indian stock exchange on which equity shares are sold. Any capital gain exceeding ₹100,000, realized on the sale of listed equity shares on a Stock Exchange, held for more than 12 months immediately preceding the date of transfer, will be subject to long term capital gains in India at the rate of 10% (plus applicable surcharge and cess). This beneficial provision is, *inter alia*, subject to payment of STT. Further, any gain realized on the sale of listed equity shares in an Indian company, held for more than 12 months, which are sold using any platform other than a

recognized stock exchange and on which no STT has been paid, will be subject to long term capital gains tax in India at the rate of 10% (plus applicable surcharge and cess), without indexation benefits.

Further, any gain realized on the sale of the Equity Shares held for a period of 12 months or less immediately preceding the date of transfer, will be subject to short-term capital gains tax in India at the rate of 15% (plus applicable surcharge and cess), subject to STT being paid at the time of sale of such shares. Otherwise, such gains will be taxed at the applicable rates.

Capital gains arising from the sale of the Equity Shares will not be chargeable to tax in India in cases where relief from such taxation in India is provided under a treaty between India and the country of which the seller is resident and the seller is entitled to avail benefits thereunder. Generally, Indian tax treaties do not limit India's ability to impose tax on capital gains. As a result, residents of other countries may be liable for tax in India as well as in their own jurisdiction on a gain upon the sale of the Equity Shares. We cannot predict whether any tax laws or other regulations impacting it will be enacted or predict the nature and impact of any such laws or regulations or whether, if at all, any laws or regulations would have an adverse effect our business, financial condition and results of operations. Investors are advised to consult their own tax advisors and to carefully consider the potential tax consequences of owning the Equity Shares.

# 76. QIBs and Non-Institutional Bidders are not permitted to withdraw or lower their Bids (in terms of quantity of Equity Shares or the Bid Amount) at any stage after submitting a Bid.

Pursuant to the SEBI ICDR Regulations, QIBs and Non-Institutional Bidders are required to pay the Bid Amount on submission of the Bid and are not permitted to withdraw or lower their Bids (in terms of quantity of Equity Shares or the Bid Amount) at any stage after submitting a Bid. Therefore, QIBs and Non-Institutional Bidders would not be able to withdraw or lower their Bids, notwithstanding adverse changes in international or national monetary policy, financial, political or economic conditions, our business, results of operations or financial condition, or otherwise, between the dates of the submission of their Bids and the Allotment.

While our Company is required to complete all necessary formalities for listing and commencement of trading of the Equity Shares on all Stock Exchanges where such Equity Shares are proposed to be listed, including Allotment, within six Working Days from the Bid/ Offer Closing Date or such other period as may be prescribed by the SEBI, events affecting the Bidders' decision to invest in the Equity Shares, including adverse changes in international or national monetary policy, financial, political or economic conditions, our business, results of operation or financial condition may arise between the date of submission of the Bid and Allotment. Our Company may complete the Allotment of the Equity Shares even if such events occur, and such events may limit the Bidders' ability to sell the Equity Shares Allotted pursuant to the Offer or cause the trading price of the Equity Shares to decline on listing.

# 77. Fluctuations in the exchange rate between the Rupee and other currencies could have an adverse effect on the value of the Equity Shares in those currencies, independent of our results of operations.

The Equity Shares will be quoted in Rupees on the Stock Exchanges. Any dividends in respect of our Equity Shares will be paid in Rupees. Any adverse movement in currency exchange rates during the time it takes to undertake such conversion may reduce the net dividend received by investors. In addition, any adverse movement in currency exchange rates during a delay in repatriating the proceeds from a sale of Equity Shares outside India, for example, because of a delay in regulatory approvals that may be required for the sale of Equity Shares, may reduce the net proceeds received by investors. The exchange rate between the Rupee and other currencies (such as the U.S. dollar, the Euro, the pound sterling, the Hong Kong dollar and the Singapore dollar) has changed substantially in the past and could fluctuate substantially in the future, which may have an adverse effect on the value of our Equity Shares and returns from our Equity Shares in foreign currency terms, independent of our operating results.

# 78. Foreign investors are subject to investment restrictions under Indian law that limit our ability to attract foreign investors, which may adversely affect the trading price of the Equity Shares.

Under foreign exchange regulations currently in force in India, transfers of shares between non-residents and residents are freely permitted (subject to certain restrictions), if they comply with the valuation and reporting requirements specified under applicable law. If a transfer of shares is not in compliance with such requirements and does not fall under any of the exceptions, then prior approval of the relevant regulatory authority is required. Additionally, shareholders who seek to convert Rupee proceeds from a sale of shares in India into foreign currency and repatriate that foreign currency from India require a no-objection or a tax clearance certificate from the Indian income tax authorities. Further, this conversion is subject to the shares having been held on a repatriation basis and, either the security having been sold in compliance with the pricing guidelines or, the relevant regulatory approval having been obtained for the sale of shares and corresponding remittance of the sale proceeds. We cannot assure you that any required approval from the RBI or any other governmental agency can be obtained with or without any particular terms or conditions. Further, in accordance with Press Note No. 3 (2020 Series), dated April 17, 2020, issued by the Department for Promotion of Industry and Internal Trade, Government of India, and the Foreign Exchange Management (Non-debt Instruments) Amendment Rules, 2020, which came into effect from April 22, 2020, investments where the beneficial owner of the Equity Shares is situated in or is a citizen of a country which shares land border with India, can only be made through the Government approval route, as prescribed in the FDI Policy.

These investment restrictions shall also apply to subscribers of offshore derivative instruments. For further information, see "*Restrictions on Foreign Ownership of Indian Securities*" on page 396. Our ability to raise foreign capital under the FDI route is therefore constrained by Indian law, which may adversely affect our business, financial condition, results of operations and cash flows.

#### **SECTION III: INTRODUCTION**

#### THE OFFER

The following table summarizes the Offer details:

Offer $^{\#(1)(2)}$	Up to [●] Equity Shares aggregating up to ₹[●] million
of which:	
(i) Fresh Issue <sup>(1)</sup>	Up to [•] Equity Shares aggregating up to ₹2,500.00 million
(ii) Offer for Sale <sup>(2)</sup>	Up to 14,275,401 Equity Shares aggregating up to ₹[•] million
of which:	
Employee Reservation Portion <sup>(3)</sup>	Up to [●] Equity Shares aggregating up to ₹[●] million
Net Offer	Up to [●] Equity Shares aggregating up to ₹[●] million
The Net Offer consists of:	
A) QIB Portion <sup>(4)(5)</sup>	Not more than [●] Equity Shares
of which:	
Anchor Investor Portion <sup>(5)</sup>	Up to [●] Equity Shares
Net QIB Portion (assuming the Anchor Investor Portion is fully	[●] Equity Shares
subscribed)	
of which:	
Available for allocation to Mutual Funds only (5% of the Net QIB	[•] Equity Shares
Portion)	
Balance of QIB Portion for all QIBs including Mutual Funds	[•] Equity Shares
B) Non-Institutional Portion <sup>(7)</sup>	Not less than [●] Equity Shares
Of which:	
One-third of the Non-Institutional Portion available for allocation to	[•] Equity Shares
Bidders with an application size of more than ₹0.20 million and up to	
₹1.00 million	
Two-thirds of the Non-Institutional Portion available for allocation to	[•] Equity Shares
Bidders with an application size of more than ₹1.00 million	
C) Retail Portion <sup>(6)</sup>	Not less than [●] Equity Shares
C) Retail Foltion (*)	Not less than [•] Equity Shales
Pre- Offer and post-Offer Equity Shares	
Equity Shares outstanding prior to the Offer (as on the date of this	62 721 445 Equity Shares
Draft Red Herring Prospectus)	02,721,443 Equity Shares
Equity Shares outstanding after the Offer	[•] Equity Shares
Equity Shares subtaining after the Offer	[1-] Equity onato
Use of Net Proceeds	See "Objects of the Offer" on page 100 for details regarding the use
	of Net Proceeds. Our Company will not receive any proceeds from
	the Offer for Sale

- (1) The Offer including the Fresh Issue has been approved by our Board pursuant to the resolutions passed at its meetings held on August 14, 2023 and August 31, 2023 and by our Shareholders pursuant to a special resolutions passed at their meetings held on August 23, 2023 and September 8, 2023. Further, our Board has taken on record the approval for the Offer for Sale by the Selling Shareholder pursuant to its resolutions dated August 14, 2023 and September 28, 2023.
- (2) The Selling Shareholder has confirmed and authorized its participation in the Offer for Sale in relation to the Offered Shares. The Selling Shareholder confirm that the Offered Shares have been held by it for a period of at least one year prior to the filing of this Draft Red Herring Prospectus with SEBI in accordance with Regulation 8 of the SEBI ICDR Regulations or are otherwise eligible for being offered for sale in the Offer in accordance with the provisions of the SEBI ICDR Regulations. The details of such authorisation and consent are provided below:

Name of the Selling	Aggregate amount of	Number of Equity Shares	Date of board resolution/	Date of consent letter
Shareholder	Offer for Sale (₹ million)	offered in the Offer for Sale	authorization	
BanyanTree	Up to [●]	Up to 14,275,401	September 22, 2023	September 28, 2023

- (3) The Employee Reservation Portion shall not exceed [•]% of our post-Offer paid-up Equity Share capital. For further details, see "Offer Structure" on page 373. Unless the Employee Reservation Portion is under-subscribed, the value of allocation to an Eligible Employee Bidding in the Employee Reservation Portion shall not exceed ₹0.20 million. In the event of under-subscription in the Employee Reservation Portion (if any), the unsubscribed portion will be available for allocation and Allotment, proportionately to all Eligible Employees who have Bid in excess of ₹0.20 million, subject to the maximum value of Allotment made to such Eligible Employee not exceeding ₹0.50 million. The unsubscribed portion, if any, in the Employee Reservation Portion (after such allocation up to ₹0.50 million), shall be added to the Net Offer. Further, an Eligible Employee Bidding in the Employee Reservation Portion can also Bid in the Net Offer and such Bids will not be treated as multiple Bids subject to applicable limits. Our Company and the Selling Shareholder in consultation with the BRLMs, may offer a discount of up to [•]% to the Offer Price (equivalent of ₹ [•] per Equity Share) to Eligible Employees Bidding in the Employee Reservation Portion, subject to necessary approvals as may be required, and which shall be announced at least two Working Days prior to the Bid / Offer Opening Date.
- (4) Subject to valid bids being received at or above the Offer Price, undersubscription, if any, in any category, except in the QIB Portion, would be allowed to be met with spill-over from any other category or combination of categories of Bidders at the discretion of our Company and the Selling Shareholder in consultation with the Book Running Lead Managers, and the Designated Stock Exchange, subject to applicable laws. In case of under-subscription in

Our Company and the Selling Shareholder in consultation with the Book Running Lead Managers, may consider a Pre-IPO Placement prior to the filing of the Red Herring Prospectus with the RoC. If the Pre-IPO Placement is undertaken, the Fresh Issue size will be reduced to the extent of such Pre-IPO Placement, subject to the minimum Offer constituting at least [•]% of the post-offer paid-up Equity Share capital of the Company in compliance with Rule 19(2)(b) of the SCRR. On utilization of proceeds from the Pre-IPO Placement (if any) prior to the completion of the Offer, our Company shall appropriately intimate the subscribers to the Pre-IPO Placement that there is no guarantee that our Company may proceed with the Offer or the Offer may be successful and will result into listing of the Equity Shares on the Stock Exchanges. Further, relevant disclosures in relation to such intimation to the subscribers to the Pre-IPO Placement (if any) shall be appropriately made in the relevant sections of the Red Herring Prospectus and Prospectus.

- the Offer, after meeting the minimum subscription requirement of 90% of the Fresh Issue, the balance subscription in the Offer will be met in the following order of priority: (i) through the sale of Offered Shares being offered by the Selling Shareholder in the Offer for Sale in a proportional manner; and (ii) through the issuance of balance part of the Fresh Issue. In the event of under-subscription in the Offer, Equity Shares shall be allocated in the manner specified in "Terms of the Offer" on page 367.
- Our Company and the Selling Shareholder in consultation with the BRLMs may allocate up to 60% of the QIB Portion to Anchor Investors on a discretionary basis. One-third of the Anchor Investor Portion shall be reserved for domestic Mutual Funds, subject to valid Bids being received from domestic Mutual Funds at or above the Anchor Investor Allocation Price. In the event of under-subscription or non-Allotment in the Anchor Investor Portion, the remaining Equity Shares shall be added to the Net QIB Portion. Further, 5% of the Net QIB Portion shall be available for allocation on a proportionate basis to Mutual Funds only, and the remainder of the QIB Portion shall be available for allocation on a proportionate basis to all QIB Bidders (other than Anchor Investors), including Mutual Funds, subject to valid Bids being received at or above the Offer Price. However, if the aggregate demand from Mutual Funds is less than [•] Equity Shares, the balance Equity Shares available for allotment in the Mutual Fund Portion will be added to the QIB Portion and allocated proportionately to the QIB Bidders (other than Anchor Investors) in proportion to their Bids. For details, see "Offer Procedure" on page 377. Allocation to all categories shall be made in accordance with the SEBI ICDR Regulations.
- (6) Allocation to Bidders in all categories except the Anchor Investor Portion, Non-Institutional Portion and the Retail Portion shall be made on a proportionate basis subject to valid Bids received at or above the Offer Price. The allocation to each RIB shall not be less than the minimum Bid Lot, subject to availability of Equity Shares in the Retail Portion, and the remaining available Equity Shares, if any, shall be allocated on a proportional basis. For further details, see "Offer Procedure" on page 377.
- (7) The Equity Shares available for allocation to Non-Institutional Bidders under the Non-Institutional Portion, shall be subject to the following: (i) one-third of the portion available to Non-Institutional Bidders shall be reserved for applicants with an application size of more than ₹0.20 million and up to ₹1.00 million, and (ii) two-third of the portion available to Non-Institutional Bidders shall be reserved for applicants with application size of more than ₹1.00 million, provided that the unsubscribed portion in either of the aforementioned sub-categories may be allocated to applicants in the other subcategory of Non-Institutional Bidders. The allotment to each Non-Institutional Bidder shall not be less than the minimum application size, subject to the availability of Equity Shares in the Non- Institutional Portion, and the remaining Equity Shares, if any, shall be allotted on a proportionate basis.

Allocation to Anchor Investors shall be on a discretionary basis in accordance with the SEBI ICDR Regulations. For further details, see "Offer Procedure" and "Offer Structure" on pages 377 and 373, respectively. For details of the terms of the Offer, see "Terms of the Offer" on page 367.

### SUMMARY OF RESTATED FINANCIAL INFORMATION

The following tables set forth the summary financial information derived from the Restated Financial Information for the Financial Year ended March 31, 2023, March 31, 2022 and March 31, 2021. The summary financial information presented below should be read in conjunction with "Restated Financial Information" and "Management's Discussion and Analysis of Financial Condition and Results of Operations" on pages 231 and 312, respectively.

(The remainder of this page has intentionally been left blank)

# SUMMARY OF RESTATED BALANCE SHEET

Particulars	(All amou As at 31 March 2023	nts in ₹ million exce As at 31 March 2022	As at 31 March 2021
Assets			
Non-current assets			
Property, plant and equipment	2,935.35	2,464.05	2,244.20
Capital work-in-progress	77.26	123.28	173.09
Right-of-use assets	3,479.87	3,129.94	2,329.47
Goodwill	115.47	11.80	11.80
Other intangible assets	182.28	39.05	49.87
Intangible assets under development	2.42		
Financial assets			
Investments	57.69	44.31	49.21
Other financial assets	379.17	329.37	277.57
Other tax assets (net)	97.60	85.46	67.73
Deferred tax assets (net)	161.22	157.69	177.84
Other non-current assets	193.26	176.90	143.19
Total non-current assets	7,681.59	6,561.85	5,523.97
Current assets	Í	,	,
Inventories	4,349.47	3,620.38	3,116.83
Financial assets	1,51711	2,020.20	5,110,00
Investments	2.24	15.89	_
Trade receivables	2,237.84	1,766.01	1,607.27
Cash and cash equivalents	238.25	183.96	555.08
Bank balances other than cash and cash equivalents	43.35	19.56	38.92
Other financial assets	44.73	58.93	46.36
Other current assets	424.91	390.88	285.51
Total current assets	7,340.79	6,055.61	5,649.97
Assets classified as held for sale	15.42	15.42	15.42
Total assets	15,037.80	12,632.88	11,189.36
Equity and liabilities	15,057.00	12,032.00	11,107.50
Equity and habilities  Equity			
Equity share capital	125.44	125.44	125.44
Other equity	3,305.00	2,673.42	2,334.58
Total equity	3,430.44	2,798.86	2,354.38 2,460.02
Liabilities	3,730.77	2,770.00	2,400.02
Non-current liabilities			
Financial liabilities			
Borrowings	911.32	880.55	893.29
Lease liabilities	3,998.02	3,570.07	2,665.08
Provisions Provisions	59.43	62.79	48.19
	2.46	1.05	2.09
Non-current tax liabilities (net) Other non-current liabilities	2.40	97.14	204.48
Total non-current liabilities	4,971.23	4,611.60	3,813.13
	4,971.23	4,011.00	3,013.13
Current liabilities Financial liabilities			
	4 120 74	2.020.55	2 (27 12
Borrowings	4,138.74	2,838.55	2,637.13
Lease liabilities	335.39	269.94	304.35
Trade payables	45.00	27.5	1.04
- Total outstanding dues of micro and small enterprises	45.80	27.67	1.94
- Total outstanding dues of creditors other than micro and small enterprises	861.94	840.63	661.49
Other financial liabilities	228.00	164.16	156.90
Other current liabilities	981.27	1,054.34	1,114.76
Provisions	32.70	27.13	36.49
Current tax liabilities (net)	12.29	-	3.15
Total current liabilities	6,636.13	5,222.42	4,916.21
Total equity and liabilities	15,037.80	12,632.88	11,189.36

# SUMMARY OF RESTATED STATEMENT PROFIT AND LOSS

(All amounts in ₹ million except otherwise stated)

			pt otherwise stated)
Particulars	Year ended 31 March 2023	Year ended 31 March 2022	Year ended 31 March 2021
Income			
Revenue from operations	48,750.02	34,658.79	28,935.25
Other income	176.26	183.20	257.27
Total income	48,926.28	34,841.99	29,192.52
Expenses			
Purchases of stock-in-trade	41,751.51	29,671.24	24,573.83
Changes in inventories of stock-in-trade	(325.52)	(503.55)	(243.55)
Employee benefits expenses	3,082.06	2,420.12	2,035.07
Finance costs	705.34	608.60	551.10
Depreciation and amortisation	794.45	692.57	724.91
Impairment loss on financial assets and contract assets	30.53	9.42	24.76
Other expenses	2,039.24	1,458.13	1,053.88
Total expenses	48,077.61	34,356.53	28,720.00
Profit before tax	848.67	485.46	472.52
Tax expense			
Current tax	240.10	129.42	99.86
Deferred tax (credit) / charge	(32.17)	19.35	48.11
Total tax expense	207.93	148.77	147.97
Profit for the year	640.74	336.69	324.55
Other comprehensive income			
Items that will not be reclassified subsequently to profit or loss			
Remeasurement of net defined benefit plan income / (loss)	(12.47)	2.94	9.09
Income tax charge / (credit) relating to the above	3.31	(0.79)	(1.34)
Other comprehensive (loss) / income for the year, net of income tax	(9.16)	2.15	7.75
Total comprehensive income for the year	631.58	338.84	332.30
Profit attributable to:			
Owners of the company	640.74	336.69	324.55
Non-controlling interest			
Profit for the year	640.74	336.69	324.55
Other comprehensive (loss) / income attributable to:			
Owners of the company	(9.16)	2.15	7.75
Non-controlling interest			
Other comprehensive (loss) / income for the year, net of income tax	(9.16)	2.15	7.75
Total Comprehensive Income attributable to:			
Owners of the company	631.58	338.84	332.30
Non-controlling interest	522.00		222.00
2	631.58	338.84	332.30
Earnings per share (equity share of face value of INR 2 each)	522300		
Basic (in ₹)	10.22	5.37	5.17
Diluted (in ₹)	10.22	5.37	5.17

# SUMMARY OF RESTATED STATEMENT OF CASH FLOWS

(All amounts in ₹ million except otherwise stated)

D (* 1	,	umounts in ₹ million ex	
Particulars Particulars	Year ended 31 March 2023	Year ended 31 March 2022	Year ended 31 March 2021
Cash flows from operating activities			
Profit / (loss) before tax and exceptional item	848.67	485.46	472.52
Adjustments:			
Finance costs	705.34	608.60	551.10
Depreciation and amortisation	794.45	692.57	724.91
Impairment loss on financial assets and contract assets	30.53	9.42	24.76
Liabilities/ provisions no longer required written back	(66.40)	(60.01)	(56.67)
Interest income	(19.03)	(31.98)	(26.13)
Rent concession received	-	(34.82)	(70.35)
Gain on derecognition of right-of-use assets	(36.21)	(0.78)	(28.10)
Impairment on non-current investments	-	-	-
Net gain on financial assets measured at fair value through profit and loss	(0.64)	(6.89)	(19.24)
Gain on sale of non-current investment (net)	-	-	-
(Gain)/ loss on sale of property, plant and equipment (net)	11.24	(8.20)	(20.74)
Operating cash flow before working capital changes	2,267.95	1,653.37	1,552.06
Working capital movements:	,	·	
Increase in inventories	(325.52)	(503.55)	(243.55)
Increase in trade receivables	(394.47)	(168.16)	(543.12)
(Increase) / decrease in loans and other financial assets and other assets	(30.04)	(236.19)	604.90
(Decrease) / increase in liabilities and provisions	(175.76)	102.79	(423.10)
Cash generated from operations	1,342.16	848.26	947.19
Income taxes (paid) / refund, net	(253.23)	(151.34)	4.55
Net cash generated from operating activities (A)	1,088.93	696.92	951.74
Cash flows from investing activities			
Sale / (acquisition) of investments (net)	0.91	(4.10)	81.85
Interest received	19.03	31.98	15.68
Acquisition of property, plant and equipment	(540.20)	(478.57)	(273.41)
Acquisition of intangible assets including intangible assets under development	(26.86)	(2.47)	(20.87)
Proceeds from sale of property, plant and equipment	36.76	39.32	130.25
Acquisition of subsidiary net of cash	(285.84)	-	-
Net cash used in investing activities (B)	(796.20)	(413.84)	(66.50)
Cash flows from financing activities			
Finance costs paid	(332.46)	(286.70)	(277.86)
Long-term borrowings availed	352.19	266.43	638.99
Long-term borrowings repaid	(359.89)	(250.32)	(194.67)
Short-term borrowings (repaid) / availed, net	762.87	172.57	(404.82)
Interest on lease liabilities	(363.40)	(322.57)	(280.92)
Principal payment of lease liabilities	(297.75)	(231.94)	(187.48)
Net cash used in financing activities (C)	(238.44)	(652.53)	(706.76)
Net (decrease) / increase in cash and cash equivalents (A+B+C)	54.29	(369.45)	178.48
Cash and cash equivalents at the beginning of the year	183.96	553.41	374.93
Cash and cash equivalents at the end of the year	238.25	183.96	553.41

#### SUMMARY OF PRO FORMA FINANCIAL INFORMATION

The following tables set forth the summary pro forma financial information derived from the Pro Forma Financial Information for the Financial Year ended March 31, 2023. The summary pro forma financial information presented below should be read in conjunction with "Pro Forma Financial Information" and "Management's Discussion and Analysis of Financial Condition and Results of Operations" on pages 299 and 312, respectively. For further details, see "History and Certain Corporate Matters – Details regarding material acquisitions or divestments of business/undertakings, mergers, amalgamations or any revaluation of assets, in the last ten years" and "Risk Factors – The Pro Forma Financial Information included in this Draft Red Herring Prospectus has been prepared by our Independent Chartered Accountant and is not indicative of our expected results or operations in the future periods or our future financial position or a substitute for our past results" on pages 197 and 31, respectively.

(The remainder of this page has intentionally been left blank)

# SUMMARY OF PRO FORMA CONSOLIDATED BALANCE SHEET

(All amounts in ₹ million except otherwise stated)

	ll amounts in ₹ million except otherwise stated,
Particulars	As at March 31, 2023
Assets	
Non-current assets	
Property, plant and equipment	2,935.35
Capital work-in-progress	77.26
Right-of-use assets	3,479.87
Goodwill	115.47
Other Intangible assets	182.28
Intangible assets under development	2.42
Financial assets	
Investments	57.69
Other financial assets	379.17
Other tax assets (net)	97.60
Deferred tax assets (net)	161.22
Other non-current assets	193.26
Total non-current assets	7,681.59
Current assets	
Inventories	4,349.47
Financial assets	,
Investments	2.24
Trade receivables	2,237.84
Cash and cash equivalents	238.25
Bank balances other than cash and cash equivalents	43.35
Other financial assets	44.73
Other current assets	424.91
Total current assets	7,340.79
Assets classified as held for sale	15.42
Total assets	15,037.80
Equity and liabilities	.,,
Equity	
Equity share capital	125.44
Other equity	3,305.00
Total equity	3,430.44
Liabilities	,,,,,,,,,,,,,,,,,,,,,,,,,,,,,,,,,,,,,,,
Non-current liabilities	
Financial liabilities	
Borrowings	911.32
Lease liabilities	3,998.02
Provisions	59.43
Non-current tax liabilities (net)	2.46
Total non-current liabilities	4,971.23
Current liabilities	1,5 / 1/20
Financial liabilities	
Borrowings	4,138.74
Lease liabilities	335.39
Trade payables	333.37
Total outstanding dues of micro and small enterprises	45.80
Total outstanding dues of creditors other than micro and small enterprises	861.94
Other financial liabilities	228.00
Provisions	32.70
Current tax liabilities (net)	12.29
Other current liabilities	981.27
Total current liabilities	
	6,636.13
Total equity and liabilities	15,037.80

# SUMMARY OF PRO FORMA CONSOLIDATED STATEMENT OF PROFIT AND LOSS

(All amounts in ₹ million except otherwise stated)

D 4 1	(All amounts in ₹ million except otherwise stated)
Particulars	Year ended March 31, 2023
Income	
Revenue from operations	51,346.21
Other income	194.10
Total income	51,540.31
Expenses	
Purchases of stock-in-trade	44,126.38
Changes in inventories of stock-in-trade	(407.98)
Employee benefits expenses	3,197.00
Finance costs	736.66
Depreciation and amortisation	843.56
Impairment loss on financial assets and contract assets	32.79
Other expenses	2,100.10
Total expenses	50,628.52
Profit before tax	911.79
Tax expense	
Current tax	273.15
Deferred tax (credit) / charge	(35.99)
Total tax expense	237.16
Profit after tax for the year	674.63
Other comprehensive income	
Items that will not be reclassified subsequently to profit or loss	
Remeasurement of net defined benefit plan income / (loss)	(12.47)
Income tax charge / (credit) relating to the above	3.31
Other comprehensive (loss) / income for the year, net of income tax	(9.16)
Total comprehensive income for the year	665.47
Profit attributable to :	
Owners of the company	674.63
Non-controlling interest	
Profit for the year	674.63
Other comprehensive (loss) / income attributable to:	
Owners of the company	(9.16)
Non-controlling interest	()
Other comprehensive (loss) / income for the year, net of income tax	(9.16)
Total Comprehensive Income attributable to:	(* 1-3)
Owners of the company	665.47
Non-controlling interest	005.47
The solutioning messes	665.47
Earnings per share (equity share of face value of INR 2 each)	005.47
Basic (in ₹)	10.76
Diluted (in ₹)	10.76
Diama (iii v)	10.70

#### GENERAL INFORMATION

### **Registered and Corporate Office**

### **Popular Vehicles and Services Limited**

Kuttukaran Centre Mamangalam, Cochin Ernakulam 682 025 Kerala, India

CIN: U50102KL1983PLC003741

**Registration number:** 003741

Address of the RoC

Our Company is registered with the RoC situated at the following address:

### Registrar of Companies, Kerala at Ernakulam

Company Law Bhawan B. M. C. Road, Thrikkakara Kochi 682 021 Kerala, India

### **Company Secretary and Compliance Officer**

Varun T. V.

Kuttukaran Centre Mamangalam, Kochi Ernakulam 682 025 Kerala, India

Tel: +91 484 2341 134 E-mail: cs@popularv.com

### **Board of Directors**

As on the date of this Draft Red Herring Prospectus, our Board comprises of the following:

Name	Designation	DIN	Address	
Jacob Kurian	Chairman and Non-Executive	00213259	104 Tefilah Tranquille, 154 Wheeler Road, Near Sameer House,	
	Independent Director		Fraser Town, Bangalore 560 005, Karnataka, India	
John K. Paul	Whole-time Director	00016513	42/1058, Kuttukaran House, St. Benedict Road, Ernakulam,	
			Kochi 682 018, Kerala, India	
Francis K. Paul	Whole-time Director	00018825	34/542, A1 Kuttukaran House, N.H. Bye Pass Road	
			Padivattom, Edapally. P.O., Ernakulam 682 024, Kerala, India	
Naveen Philip	Managing Director	00018827	Valiyathottathil House, Dewans Road, Kochi, M.G. Road,	
			Ernakulam 680 016, Kerala, India	
Preeti Reddy	Non-Executive Independent	07248280	C 478, Second Floor, Defence Colony, Lajpat Nagar, South	
	Director		Delhi 110 024, Delhi, India	
George Joseph	Non-Executive Independent	00253754	Melazhakath, Idukki, Arakulam 685 591, Kerala, India	
	Director			
Rakesh Kumar Bhutoria	Non-Executive Nominee	08449728	Flat 1102, Satguru Sanskar, Plot 19, 3rd Rd, TPS-IV,	
	Director		Bandra West, Mumbai 400 050, Maharashtra, India	

For details of our Board of Directors, see "Our Management" on page 205.

### Filing of this Draft Red Herring Prospectus and the Red Herring Prospectus

A copy of this Draft Red Herring Prospectus shall be uploaded on the SEBI intermediary portal at https://siportal.sebi.gov.in as specified in Regulation 25(8) of the SEBI ICDR Regulations and the SEBI master circular SEBI/HO/CFD/PoD-2/P/CIR/2023/00094 dated June 21, 2023. It will also be filed with the SEBI at:

### Securities and Exchange Board of India

Corporation Finance Department Division of Issues and Listing SEBI Bhavan, Plot No. C4 A, 'G' Block Bandra Kurla Complex Bandra (E), Mumbai 400 051 Maharashtra, India A copy of the Red Herring Prospectus, along with the material contracts and documents required to be filed under Section 32 of the Companies Act, 2013 shall be filed with the RoC and a copy of the Prospectus shall be filed under Section 26 of the Companies Act, 2013 with the RoC.

#### **Book Running Lead Managers**

**ICICI Securities Limited** 

ICICI Venture House Appasaheb Marathe Marg

Prabhadevi Mumbai 400 025 Maharashtra, India **Tel:** +91 22 6807 7100

E-mail:

popular.ipo@icicisecurities.com Website: www.icicisecurities.com **Investor Grievance E-mail:** customercare@icicisecurities.com **Contact Person:** Harsh Thakkar /

Shekher Asnani

**SEBI Registration No.:** 

INM000011179

**Nuvama Wealth Management** Limited

(formerly known as Edelweiss Securities C.S.T. Road, Vidyanagari Marg Limited)

801 - 804, Wing A, Building No 3

Inspire BKC, G Block

Bandra Kurla Complex, Bandra East

Mumbai 400 051 Maharashtra, India **Tel:** +91 22 4009 4400

E-mail: Popular.ipo@nuvama.com Website: www.nuvama.com

**Investor Grievance E-mail:** customerservice.mb@nuvama.com Contact Person: Lokesh Shah

**SEBI Registration No.:** INM000013004

**Centrum Capital Limited** 

Level 9, Centrum House Kalina, Santacruz (East)

Mumbai 400 098 Maharashtra, India **Tel:** +91 22 4215 9000

E-mail: popular.ipo@centrum.co.in Website: www.centrum.co.in **Investor Grievance E-mail:** igmbd@centrum.co.in

**Contact Person:** Sooraj Bhatia /

Tanisha Shetty

**SEBI Registration No.:** 

INM000010445

### **Syndicate Members**

 $[\bullet]$ 

### Legal Counsel to the Company as to Indian Law

### **Cyril Amarchand Mangaldas**

3<sup>rd</sup> Floor, Prestige Falcon Towers 19, Brunton Road Bengaluru 560 025 Karnataka, India

Tel: +91 80 6792 2000

### **Statutory Auditors to our Company**

### BSR & Associates LLP, Chartered Accountants

49/179 A, 3rd Floor, Syama Business Centre NH Bypass Road, Vyttila

Kochi 682 019 Kerala, India

**Tel:** +91 484 4148 500

Email: babypaul@bsraffiliates.com

Firm Registration Number: 116231W/W-100024 **Peer Review Certificate Number:** 014273

There have been no changes in our auditors in the last three years preceding the date of filing of this Draft Red Herring Prospectus.

## Registrar to the Offer

#### **Link Intime India Private Limited**

C-101, 1st Floor, 247 Park Lal Bahadur Shastri Marg Vikhroli (West) Mumbai 400 083 Maharashtra, India Tel: +91 810 811 4949

E-mail: popularvehicles.ipo@linkintime.co.in

Website: www.linkintime.co.in

Investor Grievance E-mail: popularvehicles.ipo@linkintime.co.in

**Contact Person**: Shanti Gopalkrishnan SEBI Registration No.: INR000004058

#### Bankers to the Offer

### Escrow Collection Bank(s), Refund Banks and Public Offer Account Bank

[•]

Sponsor Banks

[•]

### **Bankers to our Company**

#### State Bank of India

1st floor Joy's Building Padma Junction, MG Road Ernakulam 682 035 Kerala, India **Tel**: +91 75063 37909

E-mail: sbi.05387@sbi.co.in

#### The Federal Bank Limited

Federal Towers, Aluva Ernakulam 683 101 Kerala, India

Tel: +91 0484 2634350

E-mail: arunip@federalbank.co.in

### **Axis Bank Limited**

WCB Kochi, I Floor Pukalakkat City centre and Sivadas Towers M K K Nair Road, Palarivattom Kochi 682 025 Kerala, India

**Tel**: +91 9176615850

E-mail: Rajeev.vg@axisbank.com

## **Designated Intermediaries**

### **Self-Certified Syndicate Banks**

The banks registered with SEBI, which offer the facility of ASBA services, (i) in relation to ASBA, where the Bid Amount will blocked by authorising an SCSB, a list of which is available on the website of SEBI at https://www.sebi.gov.in/sebiweb/other/OtherAction.do?doRecognisedFpi=yes&intmId=34 and updated from time to time and at such other websites as may be prescribed by SEBI from time to time, (ii) in relation to UPI Bidders using the UPI Mechanism, of which is available on the website of **SEBI** https://sebi.gov.in/sebiweb/other/OtherAction.do?doRecognisedFpi=yes&intmId=40 or such other website as updated from time to time.

In accordance with SEBI RTA Master Circular, SEBI Circular No. SEBI/HO/CFD/DIL2/CIR/P/2022/45 dated April 5, 2022. and SEBI Circular No. SEBI/HO/CFD/DIL2/CIR/P/2022/51 dated April 20, 2022, read with other applicable UPI Circulars, UPI Bidders Bidding through UPI Mechanism may apply through the SCSBs and mobile applications, using UPI handles, whose name appears on the SEBI website. A list of SCSBs and mobile applications, which, are live for applying in public issues UPI using mechanism is provided in the list available on the website of **SEBI** www.sebi.gov.in/sebiweb/other/OtherAction.do?doRecognisedFpi=yes&intmId=43 and updated from time to time and at such other websites as may be prescribed by SEBI from time to time.

### **Syndicate SCSB Branches**

In relation to Bids (other than Bids by Anchor Investor) submitted to a member of the Syndicate, the list of branches of the SCSBs at the Specified Locations named by the respective SCSBs to receive deposits of Bid cum Application Forms from the members of the Syndicate is available the website of the **SEBI** (http://www.sebi.gov.in/sebiweb/other/OtherAction.do?doRecognised=yes) and updated from time to time. For more information on such branches collecting Bid cum Application Forms from the Syndicate at Specified Locations, see the website of the SEBI at http://www.sebi.gov.in/sebiweb/other/OtherAction.do?doRecognised=yes as updated from time to time.

#### **Registered Brokers**

Bidders can submit ASBA Forms in the Offer using the stockbroker network of the stock exchange, i.e. through the Registered Brokers at the Broker Centres. The list of the Registered Brokers, including details such as postal address, telephone number and e-mail address, is provided on the websites of the respective Stock Exchanges at https://www.bseindia.com/ and https://www.nseindia.com, as updated from time to time.

### **Registrar and Share Transfer Agents**

The list of the RTAs eligible to accept ASBA Forms at the Designated RTA Locations, including details such as address, telephone number and e-mail address, is provided on the websites of Stock Exchanges at www.bseindia.com/Static/Markets/PublicIssues/RtaDp.aspx and https://www.nseindia.com/products-services/initial-public-offerings-asba-procedures, respectively, as updated from time to time.

### **Collecting Depository Participants**

The list of the CDPs eligible to accept ASBA Forms at the Designated CDP Locations, including details such as name and contact details, is provided on the websites of BSE at www.bseindia.com/Static/Markets/PublicIssues/RtaDp.aspx? and on the website of NSE at www.nseindia.com/products-services/initial-public-offerings-asba-procedures, as updated from time to time.

#### **Experts to the Offer**

Except as stated below, our Company has not obtained any expert opinions:

Our Company has received written consent dated September 28, 2023 from B S R & Associates LLP, Chartered Accountants, to include their name as required under Section 26(1) of the Companies Act, 2013 read with SEBI ICDR Regulations, in this Draft Red Herring Prospectus and as an "expert" as defined under Section 2(38) of the Companies Act, 2013 to the extent and in their capacity as our Statutory Auditors, and in respect of their (i) examination report, dated September 28, 2023 on our Restated Financial Information; and (ii) their report dated September 28, 2023 on the statement of special tax benefits in this Draft Red Herring Prospectus. Such consent has not been withdrawn as on the date of this Draft Red Herring Prospectus. However, the term "expert" shall not be construed to mean an "expert" as defined under the U.S. Securities Act.

Our Company has received written consent dated September 28, 2023 from R.G.N. Price & Co., Chartered Accountants, to include their name as required under Section 26(1) of the Companies Act, 2013 read with the SEBI ICDR Regulations, in this Draft Red Herring Prospectus and as an "expert" as defined under Section 2(38) of the Companies Act, 2013 to the extent and in their capacity as our Independent Chartered Accountants, and in respect of their reports, including the examination report dated September 28, 2023 on the Pro Forma Financial Information and read with selected explanatory notes thereon, and certificates/letters included in this Draft Red Herring Prospectus and such consent has not been withdrawn as on the date of this Draft Red Herring Prospectus. However, the term "expert" shall not be construed to mean an "expert" as defined under the U.S. Securities Act.

### **Monitoring Agency**

In accordance with Regulation 41 of SEBI ICDR Regulations, our Company will appoint a monitoring agency to monitor utilization of the Net Proceeds prior to the filing of the Red Herring Prospectus with the RoC. For details in relation to the proposed utilisation of the Net Proceeds, see "Objects of the Offer" on page 100.

## **Appraising Entity**

None of the objects for which the Net Proceeds will be utilised have been appraised by any agency.

## **Credit Rating**

As this is an Offer of Equity Shares, there is no credit rating required for the Offer.

### **IPO Grading**

No credit agency registered with SEBI has been appointed in respect of obtaining grading for the Offer.

### **Debenture Trustees**

As this is an offer of Equity Shares, the appointment of debenture trustees is not required.

### **Green Shoe Option**

No green shoe option is contemplated under the Offer.

# Inter-se allocation of responsibilities

The following table sets forth the inter-se allocation of responsibilities for various activities among the BRLMs:

Sr. No	Activity	Responsibility	Co-ordinator (s)
1.	Capital structuring, positioning strategy and due diligence of the Company including its operations/management/business plans/legal etc.	All BRLMs	I-Sec
	Drafting and design of the Draft Red Herring Prospectus and of statutory advertisements including a memorandum containing salient features of the Prospectus. The Managers shall ensure compliance with stipulated requirements and completion of prescribed formalities with the Stock Exchanges, RoC and SEBI including finalisation of Prospectus and RoC filing.		
2.	Drafting and approval of all statutory advertisement.	All BRLMs	I-Sec
3.	Drafting and approval of all publicity material other than statutory advertisement as mentioned in point 2 above including corporate advertising, brochure, etc. and filing of media compliance report with SEBI.	All BRLMs	Nuvama
4.	Appointment of Registrar, advertising agency and printer to the Offer and including co- ordination for their respective agreements.	All BRLMs	I-Sec
5.	Appointment of all other intermediaries and including co-ordination for all other agreements.	All BRLMs	Nuvama
6.	Preparation of road show presentation and frequently asked questions	All BRLMs	Centrum
7.	International institutional marketing of the Offer, which will cover, inter alia:	All BRLMs	Nuvama
	Finalizing the list and division of international investors for one-to-one meetings		
	Finalizing international road show and investor meeting schedules		
8.	Domestic institutional marketing of the Offer, which will cover, inter alia:	All BRLMs	I-Sec
	Finalizing the list and division of domestic investors for one-to-one meetings		
	Finalizing domestic road show and investor meeting schedules		
9.	Retail marketing of the Offer, which will cover, inter-alia:	All BRLMs	Centrum
	• Finalising media, marketing, public relations strategy and publicity budget including list of frequently asked questions at retail road shows		
	Finalising collection centres		
	Finalising commission structure		
	Follow-up on distribution of publicity and Offer material including form, RHP/Prospectus and deciding on the quantum of the Offer material;		
10.	Non-institutional marketing of the Offer, which will cover, inter alia,	All BRLMs	Nuvama
	<ul> <li>Finalising media, marketing and public relations strategy including list of frequently asked questions at non-institutional road shows; and</li> </ul>		
	• Finalising centres for holding conferences for brokers, etc.;		
11.	Anchor coordination, Anchor CAN and intimation of anchor allocation, book building software, bidding terminals, payment of 1% security deposit to the Designated Stock Exchange.	All BRLMs	Centrum
12.	Managing the book and finalization of pricing in consultation with the Company and Selling Shareholder, as applicable.	All BRLMs	Nuvama
	Post bidding activities including mock trading, management of escrow accounts, coordinate non-institutional allocation, coordination with Registrar, SCSBs and Bankers to the Offer, intimation of allocation and dispatch of refund to Bidders, etc.	All BRLMs	Nuvama
	Post-Offer activities, which shall involve essential follow-up steps including allocation to Anchor Investors, follow-up with Bankers to the Offer and SCSBs to get quick estimates of collection and advising the Company about the closure of the Offer, based		

Sr. No	Activity	Responsibility	Co-ordinator (s)
	on correct figures, finalisation of the basis of allotment or weeding out of multiple applications, listing of instruments, dispatch of certificates or demat credit and refunds/unblocking of application monies and coordination with various agencies connected with the post-Offer activity such as registrar to the Offer, Bankers to the Offer, SCSBs including responsibility for underwriting arrangements, as applicable.		
	• Payment of the applicable securities transactions tax/with-holding tax on sale of unlisted equity shares by the Selling Shareholder under the Offer for Sale to the Government and filing of the securities transactions tax return by the prescribed due date as per Chapter VII of Finance (No. 2) Act, 2004.		
	<ul> <li>Co-ordination with SEBI and Stock Exchanges for refund of 1% security deposit and submission of all post Offer reports including the initial and final post Offer report to SEBI.</li> </ul>		

#### **Book Building Process**

Book Building Process, in the context of the Offer, refers to the process of collection of Bids from investors on the basis of the Red Herring Prospectus, the Bid cum Application Forms and the Revision Forms within the Price Band. The Price Band, and minimum Bid Lot size will be decided by our Company and the Selling Shareholder in consultation with the BRLMs, and advertised in all editions of [•], an English national daily newspaper and all editions of [•], a Hindi national daily newspaper and [•] editions of [•], a Malayalam daily newspaper (Malayalam being the regional language of Kerala, where our Registered and Corporate Office is located), each with wide circulation, at least two Working Days prior to the Bid/ Offer Opening Date and shall be made available to the Stock Exchanges for the purpose of uploading on their respective websites. The Offer Price shall be determined by our Company and the Selling Shareholder in consultation with the BRLMs after the Bid/ Offer Closing Date. For further details, see 'Offer Procedure' on page 377.

All Bidders, except Anchor Investors, are mandatorily required to use the ASBA process for participating in the Offer by providing details of their respective ASBA Account in which the corresponding Bid Amount will be blocked by SCSBs. In addition to this, the RIBs may participate through the ASBA process by either (a) providing the details of their respective ASBA Account in which the corresponding Bid Amount will be blocked by the SCSBs; or (b) through the UPI Mechanism. Anchor Investors are not permitted to participate in the Offer through the ASBA process.

In terms of the SEBI ICDR Regulations, QIBs and Non-Institutional Bidders are not permitted to withdraw their Bid(s) or lower the size of their Bid(s) (in terms of the number of Equity Shares or the Bid Amount) at any stage. Anchor Investors are not allowed to withdraw their Bids after the Anchor Investor Bid/Offer Period. RIBs Bidding in the Retail Portion and Eligible Employees Bidding in the Employee Reservation Portion can revise their Bids during the Bid/Offer Period and withdraw their Bids until Bid/Offer Closing Date. Except for Allocation to RIBs, Non-Institutional Bidders and the Anchor Investors, allocation in the Offer will be on a proportionate basis. Further, allocation to Anchor Investors will be on a discretionary basis and allocation to the Non-Institutional Investors will be in a manner as may be introduced under applicable laws.

Each Bidder will be deemed to have acknowledged the above restrictions and the terms of the Offer, by submitting their Bid in the Offer.

The process of Book Building under the SEBI ICDR Regulations and the Bidding Process are subject to change from time to time and the investors are advised to make their own judgment about investment through this process prior to submitting a Bid in the Offer.

Bidders should note that the Offer is also subject to obtaining (i) final approval of the RoC after the Prospectus is filed with the RoC; and (ii) final listing and trading approvals from the Stock Exchanges, which our Company shall apply for after Allotment.

For details on the method and procedure for Bidding, see "Terms of the Offer", "Offer Structure" and "Offer Procedure" on pages 367, 373 and 377, respectively.

#### Illustration of Book Building and Price Discovery Process

For an illustration of the Book Building Process and the price discovery process, see "Offer Procedure" on page 377.

#### **Underwriting Agreement**

After the determination of the Offer Price and allocation of Equity Shares, but prior to the filing of the Prospectus with the RoC, our Company and the Selling Shareholder will enter into an Underwriting Agreement with the Underwriters for the Equity Shares proposed to be offered through the Offer. Pursuant to the terms of the Underwriting Agreement, the obligations of each of the Underwriters will be several and will be subject to certain conditions specified therein.

The Underwriters have indicated their intention to underwrite the following number of Equity Shares:

(The Underwriting Agreement has not been executed as on the date of this Draft Red Herring Prospectus. This portion has been intentionally left blank and will be filled in before filing of the Prospectus with the RoC.)

Name, address, telephone number and e- mail address of the Underwriters	Indicative number of Equity Shares to be underwritten	Amount underwritten (in ₹ million)
[•]	[•]	[•]

(The above table has been intentionally left blank and will be filled in before filing of the Prospectus with the RoC)

The abovementioned underwriting commitments are indicative and will be finalised after pricing of the Offer, the Basis of Allotment and actual allocation in accordance with provisions of the SEBI ICDR Regulations.

In the opinion of our Board/IPO Committee, the resources of the abovementioned Underwriters are sufficient to enable them to discharge their respective underwriting obligations in full. The abovementioned Underwriters are registered with the SEBI under Section 12(1) of the SEBI Act or registered as brokers with the Stock Exchanges. Our Board/ IPO Committee, at its meeting held on [●], has accepted and entered into the Underwriting Agreement mentioned above on behalf of our Company.

Allocation among the Underwriters may not necessarily be in proportion to their underwriting commitment set forth in the table above.

Notwithstanding the above table, the Underwriters shall be severally responsible for ensuring payment with respect to the Equity Shares allocated to investors respectively procured by them in accordance with the Underwriting Agreement. The extent of underwriting obligations (including any defaults in payment for which the respective Underwriter is required to procure purchasers for or purchase the Equity Shares to the extent of the defaulted amount) and the Bids to be underwritten in the Offer by each Book Running Lead Manager shall be as per the Underwriting Agreement.

#### CAPITAL STRUCTURE

The share capital of our Company, as on the date of this Draft Red Herring Prospectus is set forth below.

Sr. No.	Particulars	Aggregate value at face value (in ₹)	Aggregate value at Offer Price* (in ₹)
A.	AUTHORIZED SHARE CAPITAL(1)#	· · · · ·	, .
	75,000,000 Equity Shares of face value of ₹2 each	150,000,000	-
В.	ISSUED, SUBSCRIBED AND PAID-UP SHARE CAPITAL BEFORE TH	E OFFER#	
	62,721,445 Equity Shares of face value of ₹2 each	125,442,890	-
C.	PRESENT OFFER IN TERMS OF THIS DRAFT RED HERRING PROS		
	Offer of up to [•] Equity Shares of face value of ₹2 each aggregating up to ₹[•] million <sup>(2)(3)(4)</sup>	[•]	[•]
	of which		
	Fresh Issue of up to [●] Equity Shares of face value of ₹2 each aggregating up to ₹2,500.00 million	[•]	[•]
	Offer for Sale of up to 14,275,401 Equity Shares of face value of ₹2 each aggregating up to ₹[•] million <sup>(4)</sup>	[•]	[•]
	Which includes		
	Employee Reservation Portion of up to [●] Equity Shares of face value of ₹2 each <sup>(5)</sup>	[•]	[•]
	Net Offer of up to [●] Equity Shares	[•]	[•]
D.	ISSUED, SUBSCRIBED AND PAID-UP CAPITAL AFTER THE OFFER	*	
	[•] Equity Shares (assuming full subscription in the Offer)	[•]	[•]
Е.	SECURITIES PREMIUM ACCOUNT		
	Before the Offer		636,676,670
	After the Offer		[•]

<sup>\*</sup> To be included upon finalisation of Offer Price.

(1) For details in relation to the changes in the authorised share capital of our Company, see "History and Certain Corporate Matters – Amendments to our Memorandum of Association" on page 193.

- Our Company and the Selling Shareholder in consultation with the Book Running Lead Managers, may consider a Pre-IPO Placement. If the Pre-IPO Placement is undertaken, the Fresh Issue size will be reduced to the extent of such Pre-IPO Placement, subject to the minimum Offer constituting at least [•]% of the post-Offer paid-up Equity Share capital of the Company in compliance with Rule 19(2)(b) of the SCRR. On utilization of proceeds from the Pre-IPO Placement (if any) prior to the completion of the Offer, our Company shall appropriately intimate the subscribers to the Pre-IPO Placement that there is no guarantee that our Company may proceed with the Offer or the Offer may be successful and will result into listing of the Equity Shares on the Stock Exchanges. Further, relevant disclosures in relation to such intimation to the subscribers to the Pre-IPO Placement (if any) shall be appropriately made in the relevant sections of the Red Herring Prospectus and Prospectus.
- (3) The Offer including the Fresh Issue has been authorized by our Board pursuant to resolutions passed at its meetings held on August 14, 2023 and August 31, 2023 and by our Shareholders pursuant to a special resolution passed at their meetings held on August 21, 2023 and September 8, 2023. Further, our Board has taken on record the approval for the Offer for Sale by the Selling Shareholder pursuant to its resolutions dated August 14, 2023 and September 28, 2023.
- (4) The Selling Shareholder confirms that the Offered Shares have been held by the Selling Shareholder for a period of at least one year prior to filing of this Draft Red Herring Prospectus with SEBI in accordance with Regulation 8 of the SEBI ICDR Regulations and accordingly, are eligible for the Offer in accordance with the provisions of the SEBI ICDR Regulations. For details on the authorization and consent of the Selling Shareholder in relation to the Offered Shares, see "The Offer" on page 55.
- (5) Eligible Employees bidding in the Employee Reservation Portion must ensure that the maximum Bid Amount does not exceed ₹0.50 million (net of Employee Discount). However, the initial Allotment to an Eligible Employee in the Employee Reservation Portion shall not exceed ₹0.20 million (net of Employee Discount). Only in the event of an under-subscription in the Employee Reservation Portion post the initial Allotment, such unsubscribed portion may be Allotted on a proportionate basis to Eligible Employees Bidding in the Employee Reservation Portion, for a value in excess of ₹0.20 million (net of Employee Discount), subject to the total Allotment to an Eligible Employee not exceeding ₹0.50 million (net of Employee Discount). Our Company and the Selling Shareholder in consultation with the Book Running Lead Managers, may offer a discount of up to [•]% to the Offer Price (equivalent of ₹[•] per Equity Share) to Eligible Employees Bidding in the Employee Reservation Portion, subject to necessary approvals as may be required, and which shall be announced at least two Working Days prior to the Bid / Offer Opening Date.

## Notes to the capital structure

# 1. Share capital history of our Company

## (a) Equity Share capital

The history of the Equity Share capital of our Company is set forth in the table below:

<sup>&</sup>lt;sup>#</sup> Pursuant to a resolution passed by our Board on August 31, 2023 and a resolution passed by the Shareholders on September 8, 2023, each equity share of face value of ₹10 each has been sub-divided into 5 Equity Shares of face value of ₹2 each. Accordingly, the authorised share capital of our Company was sub-divided from 15,000,000 equity shares of face value of ₹10 each to 75,000,000 equity shares of face value of ₹2 each. Further, issued, subscribed and paid-up capital of our Company was sub-divided from 12,544,289 equity shares of face value of ₹10 each to 62,721,445 equity shares of face value of ₹2 each.

Date of allotment of equity shares	Number of equity shares allotted	Details of allottees	Face value per equity share (₹)	Issue price per equity share (₹)	Nature of consideration	Nature of allotment	Cumulative number of equity shares	Cumulative paid-up equity share capital (₹)
June 28, 1983	7,000	1,000 equity shares were allotted to K.P. Paul, 1,000 equity shares were allotted to Francis K. Paul, 1,000 equity shares were allotted to John K. Paul, 1,000 equity shares were allotted to Saju K. Thomas, 1,000 equity shares were allotted to Daisy Paul, 1,000 equity shares were allotted to Susan Francis and 1,000 equity shares were allotted to Elsy Thomas	10	10.00	Cash	Initial subscription to the MoA	7,000	70,000
December 30, 1983 <sup>^</sup>	43,000	10,000 equity shares were allotted to K.P. Paul, 10,000 equity shares were allotted to Francis K. Paul, 11,000 equity shares were allotted to John K. Paul, 11,000 equity shares were allotted to Saju K. Thomas and 1,000 equity shares were allotted to Elsy Thomas	10	10.00	Cash	Preferential allotment	50,000	500,000
June 25, 1985 <sup>^</sup>	50,700	600 equity shares were allotted to P K Viswanathan, 300 equity shares were allotted to M A Sunny, 150 equity shares were allotted to Anto P Varghese, 100 equity shares were allotted to P D Varghese, 50 equity shares were allotted to KandibaRamjiSukpal, 50 equity shares were allotted to K L Sasidharan, 50 equity shares were allotted to Raju C Thomas, 50 equity shares were allotted to P.P.George, 50 equity shares were allotted to C.D. Jose, 50 equity shares were allotted to P.A. Mukundan, 50 equity shares were allotted to M.K. Barsoma, 50 equity shares were allotted to P.J. Sabu, 50 equity shares were allotted to Laxman Sakaram Sukpal, 100 equity shares were allotted to K KChandran, 100 equity shares were allotted to K.J. Davis, 100 equity shares were allotted to E.L. George, 100 equity shares kere allotted to Immanuel Justine TD, 1,000 equity shares were allotted to A.R. Jose, 100 equity shares were allotted to T N Jayabalan, 100 equity shares were allotted to E.A. Johney, 100 equity shares were allotted to V.L. Ouseph, 100 equity shares were allotted to V.P. Peter, 100 equity shares were allotted to P K Rajan, 100 equity shares were allotted to N.O. Rajan, 100 equity shares were allotted to N.D. Rajan, 100 equity shares were allotted to N.D. Rajan, 100 equity shares were allotted to Shaligram Sharma, 300 equity shares were allotted to A.O. Devassy, 1,000 equity shares were allotted to P. Lakshmanan, 150 equity shares were allotted to C.C. Santharam, 50 equity shares were allotted to P.K. Paul, 50 equity shares were allotted to T.K. Joshi, 200 equity shares were allotted to C.S. Santharam, 50 equity shares were allotted to N.C. Unnikrishnan Nair, 300 equity shares were allotted to N.G. Janardhanan, 100 equity shares were allotted to A.C. Jose, 300 equity shares were allotted to N.G. Janardhanan, 100 equity shares were allotted to A.C. Jose, 300 equity shares were allotted to N.G. Jose, 600 equity shares were allotted to A.C. Jose, 300 equity shares were allotted to N.G. Saseendran, 100 equity shares were allotte	10	10.00*	Cash	Preferential allotment <sup>(1)</sup>	100,700*	1,007,000

Date of allotment of equity shares	Number of equity shares allotted	Details of allottees	Face value per equity share (₹)	Issue price per equity share (₹)	Nature of consideration	Nature of allotment	Cumulative number of equity shares	Cumulative paid-up equity share capital (₹)
		allotted to P.V. Vijayan, 100 equity shares were allotted to Jeemon Mendez V.L,						
		50 equity shares were allotted to P A Venugopal, 50 equity shares were allotted						
		to M R Simon, 50 equity shares were allotted to A.C. Kochappan, 50 equity shares were allotted to Sarachandra Bose, 50 equity shares were allotted to P.M						
		Raphel, 50 equity shares were allotted to V.P. Benny, 50 equity shares were						
		allotted to P T Joy, 50 equity shares were allotted to K.S. Hariharan, 50 equity						
		shares were allotted to E.S Vinod Kumar, 50 equity shares were allotted to Babu						
		Joseph P, 50 equity shares were allotted to K. Parameswaran, 50 equity shares						
		were allotted to V S Rajeevan, 50 equity shares were allotted to P.G. Vijayan,						
		50 equity shares were allotted to A.D. Jose, 50 equity shares were allotted to						
		Louis M.L., 50 equity shares were allotted to K.N Venu, 50 equity shares were						
		allotted to V K Sathyan, 50 equity shares were allotted to K M Vareed, 50 equity						
		shares were allotted to K V Antony, 50 equity shares were allotted to T.P.						
		Thomas, 50 equity shares were allotted to Abraham P.C., 50 equity shares were						
		allotted to O K Suresh Babu, 50 equity shares were allotted to E.S. Sundaran,						
		50 equity shares were allotted to P.N. Krishnankutty, 50 equity shares were						
		allotted to A.A Cheru, 50 equity shares were allotted to C.D. Lawrence, 50						
		equity shares were allotted to C X Tomy, 50 equity shares were allotted to M A						
		Thomas, 50 equity shares were allotted to V.O. Varghese, 50 equity shares were						
		allotted to PT Varghese, 50 equity shares were allotted to P.I. George, 50 equity shares were allotted to M.I Tharu, 50 equity shares were allotted to K.S.						
		Prabhakaran, 50 equity shares were allotted to Suran K K, 50 equity shares were						
		allotted to T.T Antony, 50 equity shares were allotted to Albert Figaredo, 50						
		equity shares were allotted to T.C. Lonappan, 50 equity shares were allotted to						
		P.P. Wilson, 50 equity shares were allotted to V.J. Thomas, 50 equity shares						
		were allotted to K C Jacob, 50 equity shares were allotted to K V Paul, 50 equity						
		shares were allotted to K.J. Francis, 50 equity shares were allotted to N.J.						
		Varghese, 50 equity shares were allotted to V.K Johnson, 50 equity shares were						
		allotted to Shaji Rapheal, 50 equity shares were allotted to Edison Job Panakal,						
		50 equity shares were allotted to T.V Pushparaj, 50 equity shares were allotted						
		to K.A Stephon, 50 equity shares were allotted to K. Ravindran, 50 equity shares						
		were allotted to C.G Jose, 50 equity shares were allotted to P.A Martin, 50 equity						
		shares were allotted to M.G. Joy, 50 equity shares were allotted to M.J. Benny,						
		50 equity shares were allotted to P.R. Francis, 50 equity shares were allotted to						
		N.A. Joseph, 50 equity shares were allotted to K.V. Subramanian, 50 equity						
		shares were allotted to Sunny K Poulose, 50 equity shares were allotted to C.D.						
		Wilson, 50 equity shares were allotted to Roy Thomas, 50 equity shares were allotted to R.A. Jose 50 equity shares were allotted to N.T. Ousenh, 50 equity						
		allotted to P.A. Jose, 50 equity shares were allotted to N T Ouseph, 50 equity shares were allotted to Jaison Varghese, 50 equity shares were allotted to K. G.						
		Joseph, 50 equity shares were allotted to M M Varghese, 50 equity shares were						
		allotted to M G Muraleedharan, 50 equity shares were allotted to Rajendran T						
		K, 50 equity shares were allotted to V.K. Joseph, 50 equity shares were allotted						
		to P J Albi, 50 equity shares were allotted to K.S. Sasidharan, 50 equity shares						
		were allotted to Johnkutty Karyan, 50 equity shares were allotted to K R						

Date of allotment of equity shares	Number of equity shares allotted	Details of allottees	Face value per equity share (₹)	Issue price per equity share (₹)	Nature of consideration	Nature of allotment	Cumulative number of equity shares	Cumulative paid-up equity share capital (₹)
		Varghese, 50 equity shares were allotted to A Venugopal, 50 equity shares were allotted to K.M. Jacob, 50 equity shares were allotted to Paul Pereira, 50 equity						
		shares were allotted to T.O. Varghese, 50 equity shares were allotted to Joju P.						
		Varghese, 50 equity shares were allotted to C. Ramdas, 50 equity shares were						
		allotted to Sunny T.A, 50 equity shares were allotted to C.V. Wilson, 50 equity						
		shares were allotted to Sunny P.P, 50 equity shares were allotted to C.						
		Muralidharan, 50 equity shares were allotted to K K James, 50 equity shares						
		were allotted to P Gokulan, 50 equity shares were allotted to M.K.						
		Ravindranathan, 50 equity shares were allotted to P L Tony, 50 equity shares						
		were allotted to K.A. Chakkunny, 50 equity shares were allotted to P J Joy, 50						
		equity shares were allotted to P.K Radhakrishnan, 50 equity shares were allotted to E.N Prakasan, 50 equity shares were allotted to P.T. Babu, 50 equity shares						
		were allotted to Baby Mathew, 50 equity shares were allotted to M C Antony,						
		50 equity shares were allotted to K. Raveendran, 50 equity shares were allotted						
		to A K Joseph, 50 equity shares were allotted to K R Antony, 50 equity shares						
		were allotted to Venugopalan M.V., 50 equity shares were allotted to P G						
		Krishnakumar, 50 equity shares were allotted to A.V. Ulahannan, 50 equity						
		shares were allotted to V.C. Scaria, 50 equity shares were allotted to V.K. Sunil						
		Kumar, 50 equity shares were allotted to K.D. Varghese, 50 equity shares were						
		allotted to T N Radhakrishnan, 50 equity shares were allotted to M S Rajeev,						
		150 equity shares were allotted to P.P Cheriyan, 50 equity shares were allotted						
		to M C Johnson, 50 equity shares were allotted to P R Kuttappan, 50 equity						
		shares were allotted to K.J Scaria, 150 equity shares were allotted to V K Paul,						
		50 equity shares were allotted to A.A. Sukumaran, 50 equity shares were allotted to K.B Surendran, 150 equity shares were allotted to J. Johnson, 50 equity shares						
		were allotted to M.L. Thomas, 50 equity shares were allotted to P.K. Francis, 50						
		equity shares were allotted to Babu V.R., 50 equity shares were allotted to						
		Antony Cementhy, 50 equity shares were allotted to M.V Gopalakrishnan, 300						
		equity shares were allotted to K.D Joy, 50 equity shares were allotted to Mohan						
		P.C, 50 equity shares were allotted to K.G Varghese, 50 equity shares were						
		allotted to A.P Xavier, 50 equity shares were allotted to K.S. Sumukhen, 50						
		equity shares were allotted to M.K. Raveendran, 50 equity shares were allotted						
		to P.L Babu, 50 equity shares were allotted to P.N Nandakumar, 50 equity shares						
		were allotted to Ramakrishnan K.K, 50 equity shares were allotted to T.B.						
		Prabhakaran, 50 equity shares were allotted to V.K. Gopi, 300 equity shares						
		were allotted to Davis Malyakal, 50 equity shares were allotted to Paily P.K., 50						
		equity shares were allotted to V.C Augustine, 50 equity shares were allotted to P.D Sreenivasan, 50 equity shares were allotted to N.J Jose, 50 equity shares						
		were allotted to K.K Anto, 50 equity shares were allotted to M.M Mukundan,						
		50 equity shares were allotted to A. Manoharan, 50 equity shares were allotted						
		to D. Venkataraman, 50 equity shares were allotted to S. Nimal James, 100						
		equity shares were allotted to M.A. Vincent, 50 equity shares were allotted to R.						
		Shanmugom, 50 equity shares were allotted to V. Nagarajan, 50 equity shares						
		were allotted to P.L. Varghese, 50 equity shares were allotted to K.P Joseph, 50						

Date of allotment of equity shares	Number of equity shares allotted	Details of allottees	Face value per equity share (₹)	Issue price per equity share (₹)	Nature of consideration	Nature of allotment	Cumulative number of equity shares	Cumulative paid-up equity share capital (₹)
		equity shares were allotted to Y. Sundararajan, 50 equity shares were allotted to						
		M.A. Anto, 50 equity shares were allotted to M. Radhakrishnan, 50 equity shares						
		were allotted to P. James Paul, 50 equity shares were allotted to P. Kesavankutty, 50 equity shares were allotted to P.I Jose, 50 equity shares were allotted to N.V.						
		Mohandas, 50 equity shares were allotted to P.A Jacob, 50 equity shares were						
		allotted to M.D Joseph, 50 equity shares were allotted to K.A Johnson, 50 equity						
		shares were allotted to K.M Padmanabhan, 50 equity shares were allotted to K.						
		Pankajakshan, 50 equity shares were allotted to P. Vikraman, 50 equity shares						
		were allotted to E.V. Sunny, 50 equity shares were allotted to P.V Varghese, 50						
		equity shares were allotted to K.G. Suresh Babu, 50 equity shares were allotted						
		to M.G. Johnson, 100 equity shares were allotted to G. Sampath Kumar, 50						
		equity shares were allotted to Antony Francis, 50 equity shares were allotted to						
		A.P. Rafi, 50 equity shares were allotted to V. Selvaraj, 50 equity shares were						
		allotted to K.R Ouseph, 50 equity shares were allotted to C.S.Harikumar, 50						
		equity shares were allotted to A.C. Davis, 50 equity shares were allotted to T.						
		Venkatesh, 150 equity shares were allotted to M. Arumugam, 50 equity shares						
		were allotted to M. Mahalingam, 100 equity shares were allotted to P.V Jacob,						
		50 equity shares were allotted to C.D Wilson, 50 equity shares were allotted to						
		S.M Rajendran, 50 equity shares were allotted to K. Ramachandran, 50 equity						
		shares were allotted to L. Peter, 50 equity shares were allotted to B. Sakthivel, 50 equity shares were allotted to S. Chandramohan, 50 equity shares were						
		allotted to P. Prabhu, 50 equity shares were allotted to E.J. Babu, 50 equity						
		shares were allotted to R. Sampath Raj, 50 equity shares were allotted to P.V.						
		Job, 50 equity shares were allotted to K.J Jose, 50 equity shares were allotted to						
		K.O. Poulose, 50 equity shares were allotted to K.J. Thomas, 300 equity shares						
		were allotted to P. Soundararajan, 300 equity shares were allotted to Albert						
		Gomez, 50 equity shares were allotted to P.C. Paul, 100 equity shares were						
		allotted to V. I Anto, 50 equity shares were allotted to M. Selvaraj, 100 equity						
		shares were allotted to C. Palanisamy, 1,000 equity shares were allotted to P.J						
		John, 50 equity shares were allotted to E.R. Thomas, 600 equity shares were						
		allotted to P.C. Antony, 50 equity shares were allotted to N. Ravunnikutty, 50						
		equity shares were allotted to R. Balan, 50 equity shares were allotted to P.						
		Haridas, 50 equity shares were allotted to Sebastian Kuruvilla, 50 equity shares						
		were allotted to J. Rajkumar, 50 equity shares were allotted to D. Ravi, 50 equity						
		shares were allotted to K.P. Ravi, 50 equity shares were allotted to T.Achuthan,						
		50 equity shares were allotted to K. Jacob Paul, 50 equity shares were allotted to Polanizyamy, P. 50 equity shares were allotted to K. M. April Kymer, 50 equity						
		to Palaniswamy R, 50 equity shares were allotted to K.M Anil Kumar, 50 equity						
		shares were allotted to P. Mohan, 50 equity shares were allotted to P.K. Udayakumar, 50 equity shares were allotted to S.R. Sankara Narayanan, 50						
		equity shares were allotted to L. Vincent Antony Raj, 50 equity shares were						
		allotted to K. Mani, 50 equity shares were allotted to G. Ravi, 50 equity shares						
		were allotted to V. Ramakrishnan, 50 equity shares were allotted to M.						
		Varghese, 50 equity shares were allotted to T. Sridharan, 50 equity shares were						
		allotted to M.Arul, 50 equity shares were allotted to B. Uthaman, 50 equity						

shares were allotted to C. Dural Swamy, 50 equity shares were allotted to A. Mohammed Raffis, 50 equity shares were allotted to U.M Nazar, 50 equity shares were allotted to U.S. Schwalmar, 50 equity shares were allotted to V. Schwalmar, 50 equity shares were allotted to V. Schwalmar, 50 equity shares were allotted to N. Schwalmar, 50 equity shares were allotted to N. Schwalmar, 50 equity shares were allotted to N. Schwalmar, 50 equity shares were allotted to T.S. Unrikrishma, 50 equity shares were allotted to L. Voa Bathmin, 100 equity shares were allotted to EV. Francis, 50 equity shares were allotted to EV. Francis, 50 equity shares were allotted to F.S. Schwalmar, 100 equity shares were allotted to V. Joseph, 50 equity shares were allotted to V. K. Schwalmar, 50 equity shares were allotted to V. K. Grijan, 50 equity shares were allotted to V. K. Grijan, 50 equity shares were allotted to V. K. Grijan, 50 equity shares were allotted to V. K. Grijan, 50 equity shares were allotted to V. K. Pushparajan, 50 equity shares were allotted to V. K. R. Schwalmar, 50 equity shares were allotted to V. K. Pushparajan, 50 equity shares were allotted to C. J. Collegity shares were allotted to C. J. Group shares were allotted to C	Date of allotment of equity shares	Number of equity shares allotted	Details of allottees	Face value per equity share (₹)	Issue price per equity share (₹)	Nature of consideration	Nature of allotment	Cumulative number of equity shares	Cumulative paid-up equity share capital (₹)
equity shares were allotted to S. Selvakumar, 50 equity shares were allotted to U.M. Nazar, 50 equity shares were allotted to S. Gagadevan, 50 equity shares were allotted to T.S. Unmikrishman, 50 equity shares were allotted to S. Idling, 50 equity shares were allotted to T.S. Ulmikrishman, 50 equity shares were allotted to I.S. Alling, 50 equity shares were allotted to T.S. Ulmikrishman, 50 equity shares were allotted to I.S. Alling, 50 equity shares were allotted to T.S. Maring, 50 equity shares were allotted to I.S. Alling, 50 equity shares were allotted to E.S. Maring, 50 equity shares were allotted to T.S. Alling, 50 equity shares were allotted to T.S. Alling, 50 equity shares were allotted to T.S. Alling shares were allotted to T.S. Al									
U.M Nazar, 50 equity shares were allotted to M. Nagadevan, 50 equity shares were allotted to S. Chendran, 50 equity shares were allotted to R. Allimi, 50 equity shares were allotted to T.S. Unnikrishana, 50 equity shares were allotted to D. An Raphel, 300 equity shares were allotted to L. Ves Raphel, 300 equity shares were allotted to L. Ves Raphel, 300 equity shares were allotted to L. Ves Raphel, 300 equity shares were allotted to L. Ves Raphel, 300 equity shares were allotted to L. Ves Raphel, 300 equity shares were allotted to L. Ves Raphel, 300 equity shares were allotted to L. Ves Raphel, 300 equity shares were allotted to L. Ves Raphel, 300 equity shares were allotted to L. Ves Raphel, 300 equity shares were allotted to R. V. Joseph, 50 equity shares were allotted to R. V. Joseph, 50 equity shares were allotted to R. Raphel, 50 equity shares were allotted to A. J. Satiles, 100 equity shares were allotted to L. Washers, 50 equity shares were allotted to L. V. Raphel, 50 equity shares were allotted to L. Raphel, 50 equity shares were allotted to L. Raphel, 50 equity shares were allotted to R. Raphel, 50 equity shares were allotted to R. V. Raphel, 50 equity shares were allotted to R. V. Raphel, 50 equity shares were allotted to R. Raphel, 50 equity shares were allotted to C. D. Johny, 50 equity shares were allotted to R. Raphel, 50 equity share									
were allotted to K. Chandran, 50 equity shares were allotted to T. S. Umnikrishnan, 50 equity shares were allotted to T. S. Umnikrishnan, 50 equity shares were allotted to I. Dan Raphel, 300 equity shares were allotted to I. Area S.									
caguity shares were allotted to R. Allfinii, 50 equity shares were allotted to T.S.  Umnikrishnan, 50 equity shares were allotted to P. Nagaraj, 50 equity shares were allotted to D.4 Anto, 50 equity shares were allotted to L. Yes and shinham, 100 equity shares were allotted to L. Yes and shinham, 100 equity shares were allotted to L. Yes and shinham, 100 equity shares were allotted to P. Y. Poshy, 50 equity shares were allotted to Raju Manuel, 50 equity shares were allotted to V. J. Oseph, 50 equity shares were allotted to R. Pair, 50 equity shares were allotted to V. J. Oseph, 50 equity shares were allotted to P. Pair, 50 equity shares were allotted to V. J. Oseph, 50 equity shares were allotted to V. Pair, 50 equity shares were allotted to V. Shares were allotted to C. P. Wair, 50 equity shares were allotted to V. Sha									
Umikirshuan, 50 equity shares were allotted to Lona Raphel, 300 equity shares were allotted to D. JAno, 150 equity shares were allotted to E.V Francis, 50 equity shares were allotted to E.V Foshy, 50 equity shares were allotted to E.O. Thomas, 100 equity shares were allotted to V.J. Surendran, 150 equity shares were allotted to V.J. Sarlies, 100 equity shares were allotted to V.J. Sarlies, 100 equity shares were allotted to V.J. Sarlies, 100 equity shares were allotted to E.V. Sarlies, 100 equity shares were allotted to V.J. Sarlies, 100 equity shares were allotted to E.V. K.Grijnn, 50 equity shares were allotted to V.K.Grijnn, 50 equity shares were allotted to E.V. Sarlies, 100 equity shares were allotted to E.V. Sarlies, 100 equity shares were allotted to E.V. David, 50 equity shares were allotted to V.K. Pashparajan, 50 equity shares were allotted to E.D. David, 50 equity shares were allotted to V.K. Pashparajan, 50 equity shares were allotted to P.G. Pashpalal, 50 equity shares were allotted to P.V. Davidar, 50 equity shares were allotted to E.V. Sarlies, 50 equity sha									
were allotted to O.J.Anio. 50 equity shares were allotted to P. Naganai, 50 equity shares were allotted to L. Ve Rathinam. 100 equity shares were allotted to L. Ve Francis, 50 equity shares were allotted to R. V. Desty, 50 equity shares were allotted to R. V. Suendran, 150 equity shares were allotted to R. V. Dosty, 50 equity shares were allotted to R. P. Dosty, 50 equity shares were allotted to R. P. Nar, 50 equity shares were allotted to P. J. Manuel, 50 equity shares were allotted to V. J. J. J. J. Sueph, 50 equity shares were allotted to P. J. Manuel, 50 equity shares were allotted to V. K. Girijan, 50 equity shares were allotted to T.F. Otseph, 100 equity shares were allotted to V. K. Girijan, 50 equity shares were allotted to T.F. Otseph, 100 equity shares were allotted to N. K. Francis, 50 equity shares were allotted to N. K. Pushparajan, 50 equity shares were allotted to T. B. David, 50 equity shares were allotted to P. D. Davidan, 50 equity shares were allotted to P. D. Davidan, 50 equity shares were allotted to P. D. Davidan, 50 equity shares were allotted to P. Davidan, 50 equity shares were allotted to P. Davidan, 50 equity shares were allotted to P. Davidan, 50 equity shares were allotted to N. T. Davis, 50 equity shares were allotted to E. K. Manilal, 50 equity shares were allotted to T. T. Davidan, 50 equity shares were allotted to E. Manilal, 50 equity shares were allotted to E. Manilal, 50 equity shares were allotted to C. D. Johny, 50 equity shares were allotted to P. Davidan, 50 equity shares were allotted to C. Davidan, 50 equity shares were allotted to P. Davidan, 50 equity shares were allotted to C. A. San, 61 equity shares were allotted to C. V. Sankaran, 50 equity shares were allotted to C. V. Sankaran, 50 equity sha									
shares were allotted to L.Yesu Rathinam, 100 equity shares were allotted to E.V Francis. 50 equity shares were allotted to K.P Joshy, 50 equity shares were allotted to C.F. Joshy, 50 equity shares were allotted to C.F. Joshy, 50 equity shares were allotted to C.F. Joshy, 50 equity shares were allotted to V.J. Joseph, 50 equity shares were allotted to D.Y. Sarrise, 100 equity shares were allotted to V.J. Surise, 100 equity shares were allotted to V.J. Surise, 100 equity shares were allotted to V.K. Girijan, 50 equity shares were allotted to V.K. Girijan, 50 equity shares were allotted to V.K. Davis, 50 equity shares were allotted to V.K. Pashparajan, 50 equity shares were allotted to N.K. Francis, 50 equity shares were allotted to N.K. Pashparajan, 50 equity shares were allotted to R.J. Davis, 50 equity shares were allotted to V.B. Pashparajan, 50 equity shares were allotted to B.G. Pashpalal, 50 equity shares were allotted to P.J. Davis, 50 equity shares were allotted to P.G. Pashpalal, 50 equity shares were allotted to P.J. Davis, 50 equity shares were allotted to R.J. Pashpalal, 50 equity shares were allotted to R.J. Joseph, 50 equity shares were allotted to R.J. Joseph, 50 equity shares were allotted to T.R. Joseph, 50 equity shares were allotted to T.J. J									
Francis, 50 equity shares were allotted to Rajin Manuel, 50 equity shares were allotted to K. Surendran, 150 equity shares were allotted to K.P Joshy, 50 equity shares were allotted to M.P Nair, 50 equity shares were allotted to V.J Joseph, 50 equity shares were allotted to M.P Nair, 50 equity shares were allotted to V.J Surendran, 50 equity shares were allotted to P.I Manuel, 50 equity shares were allotted to V.K. Girijan, 50 equity shares were allotted to P.I Manuel, 50 equity shares were allotted to C.K. Vidhyan, 50 equity shares were allotted to V.K. Poshparajan, 50 equity shares were allotted to T.F. Ouseph, 100 equity shares were allotted to N.T. Parail, 50 equity shares were allotted to V.K. Poshparajan, 50 equity shares were allotted to P.G. Pushpalal, 50 equity shares were allotted to P.J. Divasta, 50 equity shares were allotted to B.A. David, 50 equity shares were allotted to B.A. David, 50 equity shares were allotted to P.J. David, 50 equity shares were allotted to P.J. David, 50 equity shares were allotted to R.J. Davis, 50 equity shares were allotted to T.R. Joseph, 50 equity shares were allotted to T.R. Joseph, 50 equity shares were allotted to T.R. Joseph, 50 equity shares were allotted to C.D. Joseph, 50 equity shares were allotted to C.J. Ouseph, 50 equity shares were allotted to C.J. Ouseph, 50 equity shares were allotted to C.J. Ouseph, 50 equity shares were allotted to D.A. Saacendran, 150 equity shares were allotted to T.A. Joseph, 50 equity shares were allotted to T.A. Joseph, 50 equity shares were allotted to T.A. Joseph, 50 equity shares were allotted to T.A. Saac, 100 equity share									
allorted to V.K. Surendran, 150 equity shares were allotted to K.P. Joshy, 50 equity shares were allotted to G.O. Thomas, 100 equity shares were allotted to V.J. Joseph, 50 equity shares were allotted to M.P. Nair, 50 equity shares were allotted to V.K. Girijan, 50 equity shares were allotted to V.K. Girijan, 50 equity shares were allotted to V.K. Girijan, 50 equity shares were allotted to K.F. Tankin, 50 equity shares were allotted to K.F. David, 50 equity shares were allotted to N.K. Pushyarijan, 50 equity shares were allotted to K.J. David, 50 equity shares were allotted to V.K. Pushyarijan, 50 equity shares were allotted to P.G. Pushpalla, 50 equity shares were allotted to P.G. Pushpalla, 50 equity shares were allotted to F.G. Pushpalla, 50 equity shares were allotted to K.K. Sudhakaran, 50 equity shares were allotted to B.E. Manila, 50 equity shares were allotted to T.R. Joseph, 50 equity shares were allotted to E.K. Manila, 50 equity shares were allotted to T.R. Joseph, 50 equity shares were allotted to N.M. Saesendran, 150 equity shares were allotted to C.D. Johny, 50 equity shares were allotted to T.R. Joseph, 50 equity shares were allotted to V.M. Saesendran, 150 equity shares were allotted to P.D. Saesendran, 150 equity shares were allotted to P.D. Saesendran, 150 equity shares were allotted to T.P. Joseph, 50 equity shares were allotted to T.P. Joseph, 300 equity shares were allotted to T.A. Joseph, 300 equity shares were allotted to T.J. Henry, 150 equity shares were allotted to T.A. Joseph, 300 equity shares were allotted to M.D. John, 300 equity shares were allotted to M.D. John, 300 equity shares were allotted to M.D. John, 300 equity shares were allotted to K.P. A. Joseph, 300 equity shares were allotted to C.P. Sankaran, 400 equity shares were allotted to D.P									
VJ Joseph, 50 equity shares were allotted to M.P. Nair, 50 equity shares were allotted to A.J Sarlies, 100 equity shares were allotted to P.P. Manuel, 50 equity shares were allotted to V.K. Girijan, 50 equity shares were allotted to T.F. Osspeh, 100 equity shares were allotted to N.K. Francis, 50 equity shares were allotted to K.T. David, 50 equity shares were allotted to V.K. Pushparajan, 50 equity shares were allotted to V.K. Pushparajan, 50 equity shares were allotted to V.K. Pushparajan, 50 equity shares were allotted to P.G. Pushparajan, 50 equity shares were allotted to P.G. Pushparajan, 50 equity shares were allotted to F.G. Pushparajan, 50 equity shares were allotted to M.M. Varghese, 50 equity shares were allotted to K.K. Sudhakaran, 50 equity shares were allotted to M.M. Varghese, 50 equity shares were allotted to K.K. Sudhakaran, 50 equity shares were allotted to T.R. Ossph, 50 equity shares were allotted to E.M. Pushparajan, 50 equity shares were allotted to E.M. Pushpara, 50 equity shares were allotted to T.R. Ossph, 50 equity shares were allotted to J.P. Sudhakaran, 50 equity shares were allotted to C.D. John, 50 equity shares were allotted to V.M. Sascendran, 150 equity shares were allotted to C.D. John, 50 equity shares were allotted to P.D. Jose, 200 equity shares were allotted to P.D. Jose, 200 equity shares were allotted to C.P. Joseph, 300 equity shares were allotted to T.A. Isae, 1,000 equity shares were allotted to T.A. Isae									
allotted to A.J Sarlies, 100 equity shares were allotted to P.I. Manuel, 50 equity shares were allotted to V.K. Girijan, 50 equity shares were allotted to V.K. Girijan, 50 equity shares were allotted to T.F. Ouseph, 100 equity shares were allotted to N.K. Francis, 50 equity shares were allotted to V.K. Pushparajan, 50 equity shares were allotted to V.G. Pushparajan, 50 equity shares were allotted to P.G. Pushpalal, 50 equity shares were allotted to P.J. Objects and S. Os equity shares were allotted to P.V. Divishar, 50 equity shares were allotted to P.J. Divishar, 50 equity shares were allotted to V.G. S. Os equity shares were allotted to E.M. Allotted to E.M. Allotted to E.M. S. Os equity shares were allotted to E.M. S. Os equity shares were allotted to C.D. Os equity shares were allotted to D. Disoe, 200 equity shares were allotted to C.J. Ose, 150 equity shares were allotted to P.P. Devassy, 350 equity shares were allotted to P.P. Devassy, 350 equity shares were allotted to P.K. George, 600 equity shares were allotted to C.J. Ose, 1,000 equity shares were allotted to M.C. Darly, 300 equity shares were allotted to C.J. Ose, 1,000 equity shares were allotted to M.J. Charly, 300 equity shares were allotted to C.J. Ose, 1,000 equity shares were allotted to M.J. Charly, 300 equity shares were allotted to M.J. Ose, 1,000 equity shares were allotted to M.J. Ose, 100 equity shares were allotted to C.J. Ose, 1,000 equity shares were allotted to M.J. Ose, 100 equity shares were allotted to C.J. Ose, 1,000									
shares were allotted to C.K.Vidhyan, 50 equity shares were allotted to T.F.Ouseph, 100 equity shares were allotted to N.K Francis, 50 equity shares were allotted to N.K. Pancis, 50 equity shares were allotted to N.K. Pancis, 50 equity shares were allotted to V.K. Pusharajian, 50 equity shares were allotted to P.G.V.Divakar, 50 equity shares were allotted to Benny Paul, 50 equity shares were allotted to M.M. Varphese, 50 equity shares were allotted to M.M. Varphese, 50 equity shares were allotted to M.M. Varphese, 50 equity shares were allotted to K.K. Sudhakaran, 50 equity shares were allotted to N.T.Davis, 50 equity shares were allotted to C.K. Sudhakaran, 50 equity shares were allotted to T.R. Joseph, 50 equity shares were allotted to Lower allotted to L.C.Dohny, 50 equity shares were allotted to L.C.Dohny, 50 equity shares were allotted to P.D. Jose, 200 equity shares were allotted to C.C.D.Joseph, 300 equity shares were allotted to C.C.D. Soeph, 300 equity shares were allotted to C.C.D. Soeph, 300 equity shares were allotted to P.D. Jose, 200 equity shares were allotted to C.C.D. Soeph, 300 equity shares were allotted to D.C.D. Soeph, 300 equity shares were allotted to T.D. Jose, 200 equity shares were allotted to C.C.D. Soeph, 300 equity shares were allotted to T.D. So			V.J Joseph, 50 equity shares were allotted to M.P Nair, 50 equity shares were						
V.K.Girijan, 50 equity shares were allotted to T.F.Ouseph, 100 equity shares were allotted to N.K. Francis, 50 equity shares were allotted to V.K. Pushparajan, 50 equity shares were allotted to P.G.Pushpalal, 50 equity shares were were allotted to P.G.Pushpalal, 50 equity shares were allotted to P.W.Divakar, 50 equity shares were allotted to P.G.Pushpalal, 50 equity shares were allotted to P.M. Varghese, 50 equity shares were allotted to K.K. Sudhakaran, 50 equity shares were allotted to N.T.Davis, 50 equity shares were allotted to C.K. Sudhakaran, 50 equity shares were allotted to T.R. Joseph, 50 equity shares were allotted to D. E. Division, 50 equity shares were allotted to C.D.Johny, 50 equity shares were allotted to T.M. Sacsendran, 150 equity shares were allotted to C.D. Johny, 50 equity shares were allotted to P.D. Jose, 200 equity shares were allotted to P.P.Devassy, 350 equity shares were allotted to P.P.Devassy, 350 equity shares were allotted to P.F. George, 600 equity shares were allotted to P.P.Devassy, 350 equity shares were allotted to M.L.Charly, 300 equity shares were allotted to T.J.Henry, 150 equity shares were allotted to K.P. Lonappan, 100 equity shares were allotted to T.J.Henry, 150 equity shares were allotted to K.P. Lonappan, 100 equity shares were allotted to M.O.dohn, 300 equity shares were allotted to C.V. Sankarankutty, 150 equity shares were allotted to K.A. Vasu, 150 equity shares were allotted to C.V. Sankarankutty, 150 equity shares were allotted to K.A. Ali, 600 equity shares were allotted to K.S. Sankaran, 400 equity shares were allotted to F.J. Jose, 100 equity shares were allotted to K.C.Mohanan, 100 equity shares were allotted to D.P. Dissers were al			allotted to A.J Sarlies, 100 equity shares were allotted to P.I Manuel, 50 equity						
were allotted to N.K. Francis, 50 equity shares were allotted to Kurian Paul, 100 equity shares were allotted to K.I. David, 50 equity shares were allotted to V.K. Pushparajan, 50 equity shares were allotted to P.C. Disphanal, 50 equity shares were allotted to P.V. Divakar, 50 equity shares were allotted to Benny Paul, 50 equity shares were allotted to M.X. Aughes, 50 equity shares were allotted to E.K. Sudhakaran, 50 equity shares were allotted to E.K. Amainal, 50 equity shares were allotted to E.K. Amainal, 50 equity shares were allotted to E.C. Disphanases were allotted to E.M. Amainal, 50 equity shares were allotted to C.D.Johny, 50 equity shares were allotted to C.D. Soe, 150 equity shares were allotted to C.D. Soe, 150 equity shares were allotted to C.D. Soe, 150 equity shares were allotted to P.D. Soe, 150 equity shares were allotted to T.D. Soe, 150 equity shares were allotted to C.D. Sankarankutty, 150 equity shares were allotted to D.S. Sankarankutty, 150 equity shares were allotted to D. Sankarankutty, 150 equity shares were allotted to D.S. Sankarankutty, 150 equity shares were allotted to D.S. Sankarankutty, 15									
equity shares were allotted to K.I David, 50 equity shares were allotted to V.K. Pushparajan, 50 equity shares were allotted to P.C.Pushpalal, 50 equity shares were allotted to M.M. Varghese, 50 equity shares were allotted to K.K. Sudhakaran, 50 equity shares were allotted to N.T.Davis, 50 equity shares were allotted to K.K. Sudhakaran, 50 equity shares were allotted to C.D.Johny, 50 equity shares were allotted to T.R. Joseph, 50 equity shares were allotted to J. S. Joseph, 50 equity shares were allotted to J. S. Joseph, 50 equity shares were allotted to D. S. Joseph, 50 equity shares were allotted to P.D. Joseph, 50 equity shares were allotted to P.D. Joseph, 50 equity shares were allotted to P.D. Joseph, 500 equity shares were allotted to P.P. Devassy, 350 equity shares were allotted to P.D. Joseph, 300 equity shares were allotted to D. Joseph, 300 equity shares were allotted to D. Joseph, 300 equity shares were allotted to T.J. S. Joseph, 300 equity shares were allotted to T.J. S. Joseph, 300 equity shares were allotted to T.J. S. Joseph, 300 equity shares were allotted to T.J. S. Joseph, 300 equity shares were allotted to T.J. Henry, 150 equity shares were allotted to M.J. S. Joseph, 300 equity shares were allotted to T.J. S. Joseph, 300 equity shares were allotted to T.J. S. Joseph, 300 equity shares were allotted to K.J. Joseph, 300 equity shares were allotted to K.J. S. Joseph, 300 equity shares were allotted to T.J. S. Joseph, 300 equity shares were allotted to K.J. S. Joseph, 300 equity shares were allotted to T.J. S. Joseph, 300 equity shares were allotted to T.J. Joseph, 300 equity shares were allotted to S. Joseph, 300 equity shares were allotted to K. Joseph, 300 equity shares were allotted to K. Joseph, 300 equity shares were allotted to Joseph, 300 equity shares were allotted to S. Joseph, 300 equity shares were allotted to S. Joseph, 300 equity shares were all									
Pushparajan, 50 equity shares were allotted to P.G.Pushpalal, 50 equity shares were allotted to P.V.Divakar, 50 equity shares were allotted to Benny Paul, 50 equity shares were allotted to M.M. Varghese, 50 equity shares were allotted to K.K. Sudhakaran, 50 equity shares were allotted to N.T.Davis, 50 equity shares were allotted to E.K. Manilal, 50 equity shares were allotted to T.R. Joseph, 50 equity shares were allotted to D.A. Saseendran, 150 equity shares were allotted to C.D.Johny, 50 equity shares were allotted to V.M. Saseendran, 150 equity shares were allotted to C.D. Joseph, 300 equity shares were allotted to D.Sose, 200 equity shares were allotted to C.D. Joseph, 300 equity shares were allotted to D.P.B. Devassy, 350 equity shares were allotted to P.K. George, 600 equity shares were allotted to P.P.D. Devassy, 350 equity shares were allotted to M.L.Charly, 300 equity shares were allotted to T.J.Sase, 1,000 equity shares were allotted to T.J.Henry, 150 equity shares were allotted to T.A.Issae, 1,000 equity shares were allotted to T.J. Santha Narayanan, 150 equity shares were allotted to K.P. Santha Narayanan, 150 equity shares were allotted to N.V. Raman, 150 equity shares were allotted to N.V. Santha Narayanan, 150 equity shares were allotted to D.V. Sankarankuty, 150 equity shares were allotted to K.A. Asa, 150 equity shares were allotted to E.V. Sankarankuty, 150 equity shares were allotted to K.A. Asa, 150 equity shares were allotted to E.V. Sankarankuty, 150 equity shares were allotted to K.A. Dase, 100 equity shares were allotted to E.V. Sankarankuty, 150 equity shares were allotted to K.A. Dase, 150 equity shares were allotted to C.M. George Santha Narayanan, 400 equity shares were allotted to K.A. Jose, 150 equity shares were allotted to E.V. Sankarankuty, 150 equity shares were all									
were allotted to P.V. Divakar, 50 equity shares were allotted to Benny Paul, 50 equity shares were doubted to M.M. Varghese, 50 equity shares were allotted to K.K. Sudhakaran, 50 equity shares were allotted to T.R. Joseph, 50 equity shares were allotted to E.K. Manilal, 50 equity shares were allotted to T.R. Joseph, 50 equity shares were allotted to C.D. Johny, 50 equity shares were allotted to P.D. Jose, 200 equity shares were allotted to C.D. Johny, 50 equity shares were allotted to P.D. Jose, 200 equity shares were allotted to C.P. Joseph, 300 equity shares were allotted to P.P. Doseph, 300 equity shares were allotted to P.P. Doseph, 300 equity shares were allotted to P.P. Doseph, 300 equity shares were allotted to D. Joseph, 300 equity shares were allotted to T.A.Issac, 1,000 equity shares were allotted to T.J. Henry, 150 equity shares were allotted to K.P. Lonappan, 100 equity shares were allotted to T.J. Henry, 150 equity shares were allotted to K.P. Lonappan, 100 equity shares were allotted to C.D. John, 300 equity shares were allotted to S.D. Santha Narayanan, 150 equity shares were allotted to N.V. Raman, 150 equity shares were allotted to K.A. Osan, 150 equity shares were allotted to E.V. Sankaran, 400 equity shares were allotted to K.A. John, 600 equity shares were allotted to E.V. Sankaran, 400 equity shares were allotted to K.A. Jose, 150 equity shares were allotted to K.A. Mohanan, 100 equity shares were allotted to L.Y. Sankaran, 400 equity shares were allotted to P.L. Lawrance, 200 equity shares were allotted to James C. Mechery, 50 equity shares were allotted to P.L. Lawrance, 200 equity shares were allotted to D.P. Thimothy, 1,000 equity shares were allotted to D.P. Thimothy, 1,000 equity shares were allotted to K.A. Mathew, 100 equity shares were allotted to K.A. Satheesan, 50									
equity shares were allotted to M.M. Varghese, 50 equity shares were allotted to K.K Sudhakaran, 50 equity shares were allotted to T.R. Joseph, 50 equity shares were allotted to E.K Manilal, 50 equity shares were allotted to C.D.Johny, 50 equity shares were allotted to T.R. Joseph, 50 equity shares were allotted to U.C.D.Johny, 50 equity shares were allotted to V.M. Sascendran, 150 equity shares were allotted to C.D.Johny, 50 equity shares were allotted to P.D. Jose, 200 equity shares were allotted to C.P. Joseph, 300 equity shares were allotted to P.P. Devassy, 350 equity shares were allotted to P.K. George, 600 equity shares were allotted to C.L.Jose, 1,000 equity shares were allotted to M.L.Charly, 300 equity shares were allotted to T.A.Issac, 1,000 equity shares were allotted to T.Henry, 150 equity shares were allotted to K.P. Lonappan, 100 equity shares were allotted to T.J.Henry, 150 equity shares were allotted to Santha Narayanan, 150 equity shares were allotted to N.V. Raman, 150 equity shares were allotted to C.V. Sankarankutty, 150 equity shares were allotted to K.A. Vasu, 150 equity shares were allotted to E.V. Sankarankutty, 150 equity shares were allotted to K.A. Osu, 160 equity shares were allotted to E.V. Sankaran, 400 equity shares were allotted to P.L.Jose, 100 equity shares were allotted to K.C.Mohanan, 100 equity shares were allotted to E.V. Sankaran, 400 equity shares were allotted to D.P. Lawrance, 50 equity shares were allotted to M.A. Osa, 150 equity shares were allotted to D.P. Lawrance, 50 equity shares were allotted to D.P. Thimothy, 1,000 equity shares were allotted to P.P. Thimothy, 1,000 equity shares were allotted to K.Y. Sankessan, 50									
K.K Sudhakaran, 50 equity shares were allotted to N.T.Davis, 50 equity shares were allotted to E.K Manilal, 50 equity shares were allotted to T.R. Joseph, 50 equity shares were allotted to Jnanasekharan, 50 equity shares were allotted to C.D.Johny, 50 equity shares were allotted to V.M Saseendran, 150 equity shares were allotted to C.D. Joseph, 300 equity shares were allotted to C.P. Joseph, 300 equity shares were allotted to P.D. Joseph, 300 equity shares were allotted to P.P. Joseph, 300 equity shares were allotted to C.L.Jose, 1,000 equity shares were allotted to M.L.Charly, 300 equity shares were allotted to T.A.Issac, 1,000 equity shares were allotted to T.J.Henry, 150 equity shares were allotted to K.P. Lonappan, 100 equity shares were allotted to T.J.Henry, 150 equity shares were allotted to S.A. Shares were allotted to M.D.John, 300 equity shares were allotted to S.A. Shares were allotted to N.V. Raman, 150 equity shares were allotted to N.V. Raman, 150 equity shares were allotted to N.V. Sanharan, 150 equity shares were allotted to N.V. Sanharan, 150 equity shares were allotted to E.V. Sankaran, 400 equity shares were allotted to P.J. Lawrance, 100 equity shares were allotted to K.C.Mohanan, 100 equity shares were allotted to T.J. Sankaran, 400 equity shares were allotted to P.J. Lawrance, 200 equity shares were allotted to Lawrance, 50 equity shares were allotted to D.A. Sankaran, 400 equity shares were allotted to P.P. Lawrance, 50 equity shares were allotted to D.A. Sankaran, 600 equity shares were allotted to E.D. Joshy, 50 equity shares were allotted to K.Y. Satheessan, 50 equity shares were allotted to E.D.Joshy, 50 equity shares were allotted to K.Y. Satheessan, 50			, 1 5						
were allotted to E.K Manilal, 50 equity shares were allotted to T.R. Joseph, 50 equity shares were allotted to L.D. Johny, 50 equity shares were allotted to V.M Saseendran, 150 equity shares were allotted to C.D. Johny, 50 equity shares were allotted to V.M Saseendran, 150 equity shares were allotted to C.P. Joseph, 300 equity shares were allotted to C.P. Joseph, 300 equity shares were allotted to D.P. Devassy, 350 equity shares were allotted to P.K. George, 600 equity shares were allotted to C.L. Jose, 1,000 equity shares were allotted to M.L.Charly, 300 equity shares were allotted to K.P. Lonappan, 100 equity shares were allotted to T.J.Henry, 150 equity shares were allotted to K.P. Lonappan, 100 equity shares were allotted to T.J. Henry, 150 equity shares were allotted to Santha Narayanan, 150 equity shares were allotted to N.O. John, 300 equity shares were allotted to Santha Narayanan, 150 equity shares were allotted to C.V. Sankarankutty, 150 equity shares were allotted to K.A. Vasu, 150 equity shares were allotted to E.V. Sankaran, 400 equity shares were allotted to T.J. Lone, 100 equity shares were allotted to K.A. Jose, 150 equity shares were allotted to K.C. Mochanan, 100 equity shares were allotted to J.D. Lawrance, 200 equity shares were allotted to J.D. Mechery, 50 equity shares were allotted to P.P. Lawrance, 50 equity shares were allotted to K.D. Sankarankuty, 100 equity shares were allotted to R.D. P. Thimothy, 1,000 equity shares were allotted to M.I. Allotted to M.D. John, 100 equity shares were al									
equity shares were allotted to Jnanasekharan, 50 equity shares were allotted to C.D.Johny, 50 equity shares were allotted to V.D. Jose, 200 equity shares were allotted to C.C. Jose, 150 equity shares were allotted to P.D. Jose, 200 equity shares were allotted to P.D. Jose, 200 equity shares were allotted to P.P.Devassy, 350 equity shares were allotted to P.K. George, 600 equity shares were allotted to C.L.Jose, 1,000 equity shares were allotted to M.L.Charly, 300 equity shares were allotted to T.A.Issac, 1,000 equity shares were allotted to T.J.Henry, 150 equity shares were allotted to K.P. Lonappan, 100 equity shares were allotted to T.J.Henry, 150 equity shares were allotted to Santha Narayanan, 150 equity shares were allotted to N.V. Raman, 150 equity shares were allotted to L.V. Sankarankutty, 150 equity shares were allotted to K.A. Vasu, 150 equity shares were allotted to C.V. Sankarankutty, 150 equity shares were allotted to K.A. Jose, 100 equity shares were allotted to K.C.Mohanan, 100 equity shares were allotted to E.V. Sankaran, 400 equity shares were allotted to K.A. Jose, 150 equity shares were allotted to K.C.Mohanan, 100 equity shares were allotted to P.P. Lawrance, 200 equity shares were allotted to Dames C. Mechery, 50 equity shares were allotted to P.P. Thimothy, 1,000 equity shares were allotted to K.L. Mathew, 100 equity shares were allotted to K.P. Thimothy, 1,000 equity shares were allotted to K.D. Joshy, 50 equity shares were allotted to K.V. Satheesan, 50									
C.D.Johny, 50 equity shares were allotted to V.M Saseendran, 150 equity shares were allotted to C.C Jose, 150 equity shares were allotted to P.D. Jose, 200 equity shares were allotted to P.P. Devassy, 350 equity shares were allotted to P.K. George, 600 equity shares were allotted to P.P. Devassy, 350 equity shares were allotted to M.L.Charly, 300 equity shares were allotted to T.A.Issac, 1,000 equity shares were allotted to T.J.Henry, 150 equity shares were allotted to M.D. opan, 100 equity shares were allotted to T.J.Henry, 150 equity shares were allotted to Santha Narayanan, 150 equity shares were allotted to N.V. Raman, 150 equity shares were allotted to K.A. Vasu, 150 equity shares were allotted to C.V.Sankarankutty, 150 equity shares were allotted to K.A. Ali, 600 equity shares were allotted to E.V. Sankaran, 400 equity shares were allotted to P.I. Jose, 100 equity shares were allotted to K.C.Mohanan, 100 equity shares were allotted to J.M. Jose, 150 equity shares were allotted to J.M. Jose, 150 equity shares were allotted to J.M. Jose, 150 equity shares were allotted to J.M. Jose, 160 equity shares were allotted to J.M. Jose, 170 equity shares were									
were allotted to C.C Jose, 150 equity shares were allotted to P.D Jose, 200 equity shares were allotted to P.P.Devassy, 350 equity shares were allotted to P.K George, 600 equity shares were were allotted to C.L.Jose, 1,000 equity shares were allotted to M.L.Charly, 300 equity shares were allotted to T.A.Issac, 1,000 equity shares were allotted to T.J.Henry, 150 equity shares were allotted to K.P. Lonappan, 100 equity shares were allotted to M.O.John, 300 equity shares were allotted to Santha Narayanan, 150 equity shares were allotted to N.V. Raman, 150 equity shares were allotted to K.A. Vasu, 150 equity shares were allotted to E.V. Sankarankuty, 150 equity shares were allotted to K.A. Ali, 600 equity shares earled to E.V. Sankaran, 400 equity shares were allotted to P.I.Jose, 100 equity shares were allotted to K.C.Mohanan, 100 equity shares were allotted to James C. Mechery, 50 equity shares were allotted to P.P. Lawrance, 50 equity shares were allotted to Somasekharan C, 50 equity shares were allotted to P.P. Thimothy, 1,000 equity shares were allotted to K.I. Mathew, 100 equity shares were allotted to A.R. Ravindran, 100 equity shares were allotted to K.D. Mathew, 100 equity shares were allotted to E.D.Joshy, 50 equity shares were allotted to K.V.Satheesan, 50									
shares were allotted to C.P. Joseph, 300 equity shares were allotted to P.P.Devassy, 350 equity shares were allotted to P.K. Goorge, 600 equity shares were allotted to C.L.Jose, 1,000 equity shares were allotted to M.L.Charly, 300 equity shares were allotted to T.A.Issac, 1,000 equity shares were allotted to T.J.Henry, 150 equity shares were allotted to K.P. Lonappan, 100 equity shares were allotted to M.O.John, 300 equity shares were allotted to Santha Narayanan, 150 equity shares were allotted to N.V. Raman, 150 equity shares were allotted to C.V.Sankarankutty, 150 equity shares were allotted to K.A. Vasu, 150 equity shares were allotted to E.V. Sankaran, 400 equity shares were allotted to P.J.Jose, 100 equity shares were allotted to K.C.Mohanan, 100 equity shares were allotted to James C. Mechery, 50 equity shares were allotted to P.P. Lawrance, 200 equity shares were allotted to James C. Mechery, 50 equity shares were allotted to P.P. Lawrance, 50 equity shares were allotted to A.R. Ravindran, 100 equity shares were allotted to P.P. Thimothy, 1,000 equity shares were allotted to M.I. Mathew, 100 equity shares were allotted to A.R. Ravindran, 100 equity shares were allotted to K.J. Wathew, 100 equity shares were allotted to E.D.Joshy, 50 equity shares were allotted to K.V.Satheesan, 50									
P.P.Devassy, 350 equity shares were allotted to P.K George, 600 equity shares were allotted to C.L.Jose, 1,000 equity shares were allotted to M.L.Charly, 300 equity shares were allotted to T.A.Issac, 1,000 equity shares were allotted to T.J.Henry, 150 equity shares were allotted to K P Lonappan, 100 equity shares were allotted to M.O.John, 300 equity shares were allotted to Santha Narayanan, 150 equity shares were allotted to N.V Raman, 150 equity shares were allotted to K.A Vasu, 150 equity shares were allotted to C.V.Sankarankutty, 150 equity shares were allotted to K.A Ali, 600 equity shares were allotted to E.V Sankaran, 400 equity shares were allotted to P.I.Jose, 100 equity shares were allotted to K.C.Mohanan, 100 equity shares were allotted to K.A Jose, 150 equity shares were allotted to P.L. Lawrance, 200 equity shares were allotted to James C. Mechery, 50 equity shares were allotted to P.P. Lawrance, 50 equity shares were allotted to P.P. Thimothy, 1,000 equity shares were allotted to K.L. Mathew, 100 equity shares were allotted to A R Ravindran, 100 equity shares were allotted to M I Paul, 50 equity shares were were allotted to E.D.Joshy, 50 equity shares were allotted to K.V.Satheesan, 50									
were allotted to C.L.Jose, 1,000 equity shares were allotted to M.L.Charly, 300 equity shares were allotted to T.A.Issac, 1,000 equity shares were allotted to T.J.Henry, 150 equity shares were allotted to K P Lonappan, 100 equity shares were swere allotted to M.O.John, 300 equity shares were allotted to Santha Narayanan, 150 equity shares were allotted to N.V Raman, 150 equity shares were allotted to K.A Vasu, 150 equity shares were allotted to C.V.Sankarankutty, 150 equity shares were allotted to K.A Ali, 600 equity shares were allotted to E.V Sankaran, 400 equity shares were allotted to P.L.Jose, 100 equity shares were allotted to K.C.Mohanan, 100 equity shares were allotted to K.A. Jose, 150 equity shares were allotted to P.L. Lawrance, 200 equity shares were allotted to James C. Mechery, 50 equity shares were allotted to P.P. Lawrance, 50 equity shares were allotted to P.P. Thimothy, 1,000 equity shares were allotted to P.P. Thimothy, 1,000 equity shares were allotted to M I Paul, 50 equity shares were allotted to E.D.Joshy, 50 equity shares were allotted to K.V.Satheesan, 50									
equity shares were allotted to T.A.Issac, 1,000 equity shares were allotted to T.J.Henry, 150 equity shares were allotted to K P Lonappan, 100 equity shares were allotted to M.O.John, 300 equity shares were allotted to Santha Narayanan, 150 equity shares were allotted to N.V Raman, 150 equity shares were allotted to to K.A Vasu, 150 equity shares were allotted to C.V.Sankarankutty, 150 equity shares were allotted to K.A Ali, 600 equity shares were allotted to E.V Sankaran, 400 equity shares were allotted to P.I.Jose, 100 equity shares were allotted to K.C.Mohanan, 100 equity shares were allotted to K.A Jose, 150 equity shares were allotted to P.I. Lawrance, 200 equity shares were allotted to James C. Mechery, 50 equity shares were allotted to P.L. Lawrance, 50 equity shares were allotted to Somasekharan C, 50 equity shares were allotted to P.P. Thimothy, 1,000 equity shares were allotted to K.I. Mathew, 100 equity shares were allotted to A R Ravindran, 100 equity shares were allotted to K.V.Satheesan, 50									
were allotted to M.O.John, 300 equity shares were allotted to Santha Narayanan, 150 equity shares were allotted to N.V Raman, 150 equity shares were allotted to K.A Vasu, 150 equity shares were allotted to C.V.Sankarankutty, 150 equity shares were allotted to K.A Ali, 600 equity shares were allotted to E.V Sankaran, 400 equity shares were allotted to P.I.Jose, 100 equity shares were allotted to K.C.Mohanan, 100 equity shares were allotted to K.A Jose, 150 equity shares were allotted to P.L Lawrance, 200 equity shares were allotted to James C. Mechery, 50 equity shares were allotted to P.P. Lawrance, 50 equity shares were allotted to Somasekharan C, 50 equity shares were allotted to P.P Thimothy, 1,000 equity shares were allotted to K.L Mathew, 100 equity shares were allotted to A R Ravindran, 100 equity shares were allotted to M I Paul, 50 equity shares were were allotted to E.D.Joshy, 50 equity shares were allotted to K.V.Satheesan, 50									
150 equity shares were allotted to N.V Raman, 150 equity shares were allotted to K.A Vasu, 150 equity shares were allotted to C.V.Sankarankutty, 150 equity shares were allotted to K.A Ali, 600 equity shares were allotted to E.V Sankaran, 400 equity shares were allotted to P.I.Jose, 100 equity shares were allotted to K.C.Mohanan, 100 equity shares were allotted to K.A Jose, 150 equity shares were allotted to P.L Lawrance, 200 equity shares were allotted to James C. Mechery, 50 equity shares were allotted to P.L. Lawrance, 50 equity shares were allotted to Somasekharan C, 50 equity shares were allotted to P.P. Thimothy, 1,000 equity shares were allotted to K.L. Mathew, 100 equity shares were allotted to A R Ravindran, 100 equity shares were allotted to M I Paul, 50 equity shares were allotted to E.D.Joshy, 50 equity shares were allotted to K.V.Satheesan, 50			T.J.Henry, 150 equity shares were allotted to K P Lonappan, 100 equity shares						
to K.A Vasu, 150 equity shares were allotted to C.V.Sankarankutty, 150 equity shares were allotted to K.A Ali, 600 equity shares were allotted to E.V Sankaran, 400 equity shares were allotted to F.I.Jose, 100 equity shares were allotted to K.C.Mohanan, 100 equity shares were allotted to K.A Jose, 150 equity shares were allotted to P.L Lawrance, 200 equity shares were allotted to James C. Mechery, 50 equity shares were allotted to P. Lawrance, 50 equity shares were allotted to Somasekharan C, 50 equity shares were allotted to P.P. Thimothy, 1,000 equity shares were allotted to K.L Mathew, 100 equity shares were allotted to A R Ravindran, 100 equity shares were allotted to M I Paul, 50 equity shares were were allotted to E.D.Joshy, 50 equity shares were allotted to K.V.Satheesan, 50			were allotted to M.O.John, 300 equity shares were allotted to Santha Narayanan,						
shares were allotted to K.A Ali, 600 equity shares were allotted to E.V Sankaran, 400 equity shares were allotted to P.I.Jose, 100 equity shares were allotted to K.C.Mohanan, 100 equity shares were allotted to K.A Jose, 150 equity shares were allotted to P.L Lawrance, 200 equity shares were allotted to James C. Mechery, 50 equity shares were allotted to PP. Lawrance, 50 equity shares were allotted to Somasekharan C, 50 equity shares were allotted to P.P Thimothy, 1,000 equity shares were allotted to K.L Mathew, 100 equity shares were allotted to A R Ravindran, 100 equity shares were allotted to M I Paul, 50 equity shares were allotted to E.D.Joshy, 50 equity shares were allotted to K.V.Satheesan, 50			150 equity shares were allotted to N.V Raman, 150 equity shares were allotted						
400 equity shares were allotted to P.I.Jose, 100 equity shares were allotted to K.C.Mohanan, 100 equity shares were allotted to K.A Jose, 150 equity shares were allotted to P.L. Lawrance, 200 equity shares were allotted to James C. Mechery, 50 equity shares were allotted to P.P. Lawrance, 50 equity shares were allotted to Somasekharan C, 50 equity shares were allotted to P.P. Thimothy, 1,000 equity shares were allotted to K.L. Mathew, 100 equity shares were allotted to A R Ravindran, 100 equity shares were allotted to M I Paul, 50 equity shares were allotted to E.D.Joshy, 50 equity shares were allotted to K.V.Satheesan, 50			to K.A Vasu, 150 equity shares were allotted to C.V.Sankarankutty, 150 equity						
K.C.Mohanan, 100 equity shares were allotted to K.A Jose, 150 equity shares were allotted to P.L Lawrance, 200 equity shares were allotted to James C.  Mechery, 50 equity shares were allotted to P.P. Lawrance, 50 equity shares were allotted to Somasekharan C, 50 equity shares were allotted to P.P. Thimothy, 1,000 equity shares were allotted to K.L Mathew, 100 equity shares were allotted to A R Ravindran, 100 equity shares were allotted to M I Paul, 50 equity shares were allotted to E.D.Joshy, 50 equity shares were allotted to K.V.Satheesan, 50									
were allotted to P.L Lawrance, 200 equity shares were allotted to James C.  Mechery, 50 equity shares were allotted to PP. Lawrance, 50 equity shares were allotted to Somasekharan C, 50 equity shares were allotted to P.P Thimothy, 1,000 equity shares were allotted to K.L Mathew, 100 equity shares were allotted to A R Ravindran, 100 equity shares were allotted to M I Paul, 50 equity shares were allotted to E.D.Joshy, 50 equity shares were allotted to K.V.Satheesan, 50									
Mechery, 50 equity shares were allotted to PP. Lawrance, 50 equity shares were allotted to Somasekharan C, 50 equity shares were allotted to P.P Thimothy, 1,000 equity shares were allotted to K.L Mathew, 100 equity shares were allotted to A R Ravindran, 100 equity shares were allotted to M I Paul, 50 equity shares were allotted to E.D.Joshy, 50 equity shares were allotted to K.V.Satheesan, 50									
allotted to Somasekharan C, 50 equity shares were allotted to P.P Thimothy, 1,000 equity shares were allotted to K.L Mathew, 100 equity shares were allotted to A R Ravindran, 100 equity shares were allotted to M I Paul, 50 equity shares were allotted to E.D.Joshy, 50 equity shares were allotted to K.V.Satheesan, 50			, 1 2						
1,000 equity shares were allotted to K.L Mathew, 100 equity shares were allotted to A R Ravindran, 100 equity shares were allotted to M I Paul, 50 equity shares were allotted to E.D.Joshy, 50 equity shares were allotted to K.V.Satheesan, 50			, 1 J						
to A R Ravindran, 100 equity shares were allotted to M I Paul, 50 equity shares were allotted to E.D.Joshy, 50 equity shares were allotted to K.V.Satheesan, 50									
were allotted to E.D.Joshy, 50 equity shares were allotted to K.V.Satheesan, 50									
LEGILITY Shares Were ALIQUED TO MEN JOHNN THE EDILITY Shares Were allotted to			equity shares were allotted to M.V Johny, 50 equity shares were allotted to						

Date of allotment of equity shares	Number of equity shares allotted	Details of allottees	Face value per equity share (₹)	Issue price per equity share (₹)	Nature of consideration	Nature of allotment	Cumulative number of equity shares	Cumulative paid-up equity share capital (₹)
		P.B.Suljan, 200 equity shares were allotted to P.T.Davis, 50 equity shares were						
		allotted to C.B Mohanakrishnan, 100 equity shares were allotted to N.V.Antony, 100 equity shares were allotted to K.M Babu, 100 equity shares were allotted to						
		K.O Varghese, 100 equity shares were allotted to T.R Jose, 250 equity shares						
		were allotted to Paul Pothen, 50 equity shares were allotted to P.K Balan, 50						
		equity shares were allotted to C.P. Varghese, 50 equity shares were allotted to						
		V.K Vasu, 50 equity shares were allotted to K.K Sukumaran, 50 equity shares						
		were allotted to C.P.Jose, 50 equity shares were allotted to K.V Karappan, 50						
		equity shares were allotted to M.K.Johnson, 50 equity shares were allotted to						
		John A Sharon, 50 equity shares were allotted to C.J Jose, 50 equity shares were						
		allotted to K.V Jacob, 50 equity shares were allotted to K.K Govindhan, 50						
		equity shares were allotted to T.T.Davis, 50 equity shares were allotted to						
		T.T.Babu, 50 equity shares were allotted to N.R.Vijayan, 50 equity shares were						
		allotted to C.K Jose, 50 equity shares were allotted to P.P Johny, 50 equity shares						
		were allotted to Paul J. Kuttikat, 50 equity shares were allotted to A.K Chandran,						
		50 equity shares were allotted to K.O Jose, 50 equity shares were allotted to K.C						
		Vasu, 50 equity shares were allotted to V. Durairaj, 50 equity shares were allotted to N.M.Thankappan, 50 equity shares were allotted to P.T Prabhakaran,						
		50 equity shares were allotted to P.V Subramanian, 50 equity shares were						
		allotted to K.B.Suresh Babu, 50 equity shares were allotted to P.P.Vijayan, 50						
		equity shares were allotted to P.V. Vasudevan, 50 equity shares were allotted to						
		P.R.Mohandas, 50 equity shares were allotted to C.V.Rajappan, 50 equity shares						
		were allotted to P.P.Varghese, 50 equity shares were allotted to K.S.Babu, 50						
		equity shares were allotted to P.J Giji, 50 equity shares were allotted to						
		C.P.Jayakumar, 50 equity shares were allotted to C.P.Johny, 50 equity shares						
		were allotted to P.R.Reghu, 50 equity shares were allotted to B.A.Devassy, 50						
		equity shares were allotted to V D Sajeevan, 50 equity shares were allotted to						
		N.A.Joy, 50 equity shares were allotted to C.K.Sankarankutty, 50 equity shares						
		were allotted to K.P. Johnny, 50 equity shares were allotted to A.L Jacob, 50						
		equity shares were allotted to T.K.Sasikumar, 50 equity shares were allotted to						
		K.R Gopi, 50 equity shares were allotted to A.V.Sivaraman, 50 equity shares						
		were allotted to K.K Mohanan, 50 equity shares were allotted to A.K Francis,						
		50 equity shares were allotted to V.Maniyappan, 50 equity shares were allotted to V.P. Sathien, 50 equity shares were allotted to C.V. Chandran, 50 equity shares						
		to K.B Sathian, 50 equity shares were allotted to C.K Chandran, 50 equity shares were allotted to E.N Mohanan, 50 equity shares were allotted to M.B.Balan, 50						
		equity shares were allotted to P.Sudhakaran, 50 equity shares were allotted to						
		C.S Joseph, 50 equity shares were allotted to A.C.Paul, 50 equity shares were						
		allotted to M.B Soman, 50 equity shares were allotted to M.R Varghese, 50						
		equity shares were allotted to M.Jayaprakash, 50 equity shares were allotted to						
		P.V.Joseph, 50 equity shares were allotted to N.D Sunny, 50 equity shares were						
		allotted to K.Kannan, 50 equity shares were allotted to K.Narayanan, 50 equity						
		shares were allotted to P A George, 50 equity shares were allotted to N.P						
		Andrews, 50 equity shares were allotted to Lewis. C.G, 50 equity shares were						
		allotted to K.A Prabhakaran, 50 equity shares were allotted to P.V Satheesan, 50						

Date of allotment of equity shares	Number of equity shares allotted	Details of allottees	Face value per equity share (₹)	Issue price per equity share (₹)	Nature of consideration	Nature of allotment	Cumulative number of equity shares	Cumulative paid-up equity share capital (₹)
		equity shares were allotted to P.O Anto, 50 equity shares were allotted to P.K						
		Ignatious, 50 equity shares were allotted to V.G.Narayanan, 50 equity shares were allotted to K.N Sudhakaran, 50 equity shares were allotted to K.L George,						
		50 equity shares were allotted to V.A George, 50 equity shares were allotted to						
		K.Krishnankutty, 50 equity shares were allotted to M.T Jacob, 50 equity shares						
		were allotted to K.V Joy, 50 equity shares were allotted to P.R.Ravindran, 50						
		equity shares were allotted to K.Sukumaran, 50 equity shares were allotted to						
		M.A Vincent, 50 equity shares were allotted to M.M Joy, 50 equity shares were						
		allotted to C.J Devassy, 50 equity shares were allotted to M.P Antony, 50 equity						
		shares were allotted to C.T.Thomas, 50 equity shares were allotted to						
		A.V.Antony, 50 equity shares were allotted to E.V.George, 50 equity shares						
		were allotted to V.V.Abraham, 50 equity shares were allotted to T.J Anto, 50						
		equity shares were allotted to Joseph J. Pulikottil, 50 equity shares were allotted						
		to E.G.Subran, 50 equity shares were allotted to V.B Sukumaran, 50 equity						
		shares were allotted to V.S Divakaran, 50 equity shares were allotted to T.P Josy,						
		50 equity shares were allotted to K.D Vasudevan, 50 equity shares were allotted						
		to A.P. Johnson, 50 equity shares were allotted to M.L Davis, 50 equity shares						
		were allotted to K V Antony, 50 equity shares were allotted to K.D.Thomas, 50 equity shares were allotted to E.V.Ajayan, 50 equity shares were allotted to Babu						
		Jacob, 50 equity shares were allotted to K.A.Ouseph, 50 equity shares were						
		allotted to T P Joy, 50 equity shares were allotted to C.J.Jose, 50 equity shares						
		were allotted to V.R. Viswanathan, 50 equity shares were allotted to K.K. Davis,						
		50 equity shares were allotted to T P Paul, 50 equity shares were allotted to						
		A.Kesavan, 50 equity shares were allotted to P O Louis, 50 equity shares were						
		allotted to P.P.Rajan, 50 equity shares were allotted to P.A.Francis, 50 equity						
		shares were allotted to K.D.Jaison, 50 equity shares were allotted to P A Jose,						
		50 equity shares were allotted to C.L Varghese, 50 equity shares were allotted						
		to K.K. Ramesh Kumar, 50 equity shares were allotted to P K Chandran, 50						
		equity shares were allotted to E R Chandrasekharan, 50 equity shares were						
		allotted to E.A.Johnson, 50 equity shares were allotted to E J Raju, 50 equity						
		shares were allotted to K G Santhosh Kumar, 50 equity shares were allotted to						
		K A Nandanan, 50 equity shares were allotted to E T Dixon, 50 equity shares						
		were allotted to M. J Ouseph, 50 equity shares were allotted to P.B.Paul, 50						
		equity shares were allotted to K R Mohandas, 50 equity shares were allotted to K N R Pair. 50 equity shares were allotted to K R A shellowers. 50 equity shares						
		K N Raju, 50 equity shares were allotted to K.P. Ashokumar, 50 equity shares were allotted to C C Johnson, 50 equity shares were allotted to K.L Devassy, 50						
		equity shares were allotted to P M Pradeep, 50 equity shares were allotted to T						
		R George, 100 equity shares were allotted to P G Varadarajan, 100 equity shares						
		were allotted to C P Anilkumar, 100 equity shares were allotted to G						
		Gopalakrishnan, 50 equity shares were allotted to K M Prakasan, 50 equity						
		shares were allotted to P.J Xavier, 50 equity shares were allotted to A.D.Stanly,						
		50 equity shares were allotted to T.R.Babu, 50 equity shares were allotted to V						
		J Rapheal, 50 equity shares were allotted to Jimmy Antonio, 50 equity shares						
		were allotted to K P Sajeevan, 50 equity shares were allotted to T.T. George						

Date of allotment of equity shares	Number of equity shares allotted	Details of allottees	Face value per equity share (₹)	Issue price per equity share (₹)	Nature of consideration	Nature of allotment	Cumulative number of equity shares	Cumulative paid-up equity share capital (₹)
		Milton, 50 equity shares were allotted to K.J.Sebastine, 50 equity shares were						
		allotted to A.N Rajeevan, 50 equity shares were allotted to K.K Venu, 50 equity shares were allotted to P.J.Peter, 50 equity shares were allotted to M.S.						
		Jayasankaran, 100 equity shares were allotted to N.R.Thilakan, 50 equity shares						
		were allotted to K.P.Appu, 50 equity shares were allotted to Augustine Luiz, 50						
		equity shares were allotted to P.M.Francis, 50 equity shares were allotted to						
		I.V. Joseph, 50 equity shares were allotted to P J George, 50 equity shares were						
		allotted to P P Antony, 50 equity shares were allotted to Shaji Varghese, 50						
		equity shares were allotted to T.T. Antony, 50 equity shares were allotted to U						
		T Cletus, 50 equity shares were allotted to P.T. James, 50 equity shares were						
		allotted to Edward Fernadez, 50 equity shares were allotted to P J Lawrance, 50						
		equity shares were allotted to Joesph Daurave, 50 equity shares were allotted to						
		K.M.Peter Rooriguse, 50 equity shares were allotted to K J George, 50 equity						
		shares were allotted to N K Subramanian, 50 equity shares were allotted to M V						
		Puspakaran, 50 equity shares were allotted to T.T.Mathai, 50 equity shares were						
		allotted to P.P.Asokan, 50 equity shares were allotted to K.J.James, 50 equity shares were allotted to C.P Joseph, 50 equity shares were allotted to N.G.						
		Bareedjoseph, 50 equity shares were allotted to N B Sebastian, 50 equity shares						
		were allotted to P.K.Abdul Latheaf, 50 equity shares were allotted to						
		P.D.Sadanandan, 100 equity shares were allotted to P K Devadas, 50 equity						
		shares were allotted to C A Manuel, 50 equity shares were allotted to M.J						
		Kennady Jos, 50 equity shares were allotted to C A Joseph, 50 equity shares						
		were allotted to I.N.Muralidharan, 50 equity shares were allotted to V						
		Krishnakumar, 50 equity shares were allotted to N.L.Raphel, 50 equity shares						
		were allotted to T.V.Joseph, 50 equity shares were allotted to T.P.Joseph, 50						
		equity shares were allotted to V A Raveendran, 50 equity shares were allotted						
		to R.A.Joseph, 50 equity shares were allotted to C.K Augustine Francis, 50						
		equity shares were allotted to T.J Charly, 50 equity shares were allotted to P A						
		George, 50 equity shares were allotted to V S Mahesh, 50 equity shares were						
		allotted to K A Raffique, 50 equity shares were allotted to C C Thomas, 50						
		equity shares were allotted to K KSudhakaran, 50 equity shares were allotted to N Chandrabose, 50 equity shares were allotted to K S Suseendran, 50 equity						
		shares were allotted to N A Xavier, 50 equity shares were allotted to A S						
		Santoshkumar, 50 equity shares were allotted to K G Babu, 50 equity shares						
		were allotted to M.G.Xavier, 50 equity shares were allotted to P K Gokulan, 50						
		equity shares were allotted to K N Peethambharan, 50 equity shares were allotted						
		to K.V.Reghuvaran, 50 equity shares were allotted to K P Thomas, 50 equity						
		shares were allotted to James Vincent, 50 equity shares were allotted to						
		T.V.Devassy, 50 equity shares were allotted to K B Sudarasanan, 100 equity						
		shares were allotted to T.T.Paul, 50 equity shares were allotted to Estever						
		Daurave, 50 equity shares were allotted to William Peter, 50 equity shares were						
		allotted to P V Jerome, 50 equity shares were allotted to K C Mani, 50 equity						
		shares were allotted to P.P.Sudhakaran, 50 equity shares were allotted to						
		C.X.Manuel, 50 equity shares were allotted to K.K.Sankarankutty, 50 equity						

Date of allotment of equity shares	Number of equity shares allotted	Details of allottees	Face value per equity share (₹)	Issue price per equity share (₹)	Nature of consideration	Nature of allotment	Cumulative number of equity shares	Cumulative paid-up equity share capital (₹)
		shares were allotted to M.K.Thomson, 50 equity shares were allotted to K A George, 50 equity shares were allotted to V VPrakasan, 50 equity shares were allotted to P.V.Johny, 50 equity shares were allotted to P.C.Johnson, 50 equity shares were allotted to K S Anil, 50 equity shares were allotted to K KRaveendran, 150 equity shares were allotted to C.P.Gilbert, 150 equity shares were allotted to K.A. Sebastian, 150 equity shares were allotted to K.A. Sebastian, 150 equity shares were allotted to P C John, 150 equity shares were allotted to VE Shanmughan, 150 equity shares were allotted to Y.M.Gopalan, 150 equity shares were allotted to MJ Thomas, 150 equity shares were allotted to K.A.Joseph, 150 equity shares were allotted to M.O.Antony, 150 equity shares were allotted to Jerome Correya, 150 equity shares were allotted to T K Sasidharan, 150 equity shares were allotted to K.V.Xavier, 150 equity shares were allotted to Antony Fernandez, 150 equity shares were allotted to N O Antony, 150 equity shares were allotted to P A Thomas, 600 equity shares were allotted to I T Chacko, 600 equity shares were allotted to N P Varghese and 150 equity shares were allotted to M.J James.						
January 7, 2008		175,690 equity shares were allotted to Francis K. Paul, 175,690 equity shares were allotted to John K. Paul and 47,920 equity shares were allotted to Naveen Philip	10	10.00	Cash	Preferential allotment	500,000	5,000,000
September 28, 2010		650,370 equity shares were allotted to Francis K. Paul, 650,370 equity shares were allotted to John K. Paul, 3,000 equity shares were allotted to Susan Francis, 150 equity shares were allotted to Kandiba Ramji Sukpal, 150 equity shares were allotted to Laxman Sakaramsukpal, 300 equity shares were allotted to K.J. Davis, 300 equity shares were allotted E.A.Johny, 300 equity shares were allotted to V.L.Ouseph, 450 equity shares were allotted to C.C. Santharam, 150 equity shares were allotted to T.K. Joshi, 150 equity shares were allotted to M.S. Sukumaran Nair, 150 equity shares were allotted to M.T.Thampi, 150 equity shares were allotted to A.O. Varghese, 300 equity shares were allotted to Martin P John, 150 equity shares were allotted to K.B. Joshy, 150 equity shares were allotted to Sarachandra Bose, 150 equity shares were allotted to E.S. Vinod Kumar, 150 equity shares were allotted P.G.Vijayan, 150 equity shares were allotted to A.D.Jose, 150 equity shares were allotted to T.P.Thomas, 150 equity shares were allotted to A.A. Cheru, 150 equity shares were allotted to C.D. Lawrence, 150 equity shares were allotted to M.I Tharu, 150 equity shares were allotted to Albert Figaredo, 150 equity shares were allotted to T.C Lonappan, 150 equity shares were allotted to N.J Varghese, 150 equity shares were allotted to K.Ravindran, 150 equity shares were allotted to M.G. Joy, 150 equity shares were allotted to Sunny K. Poulose, 150 equity shares were allotted to C.D. Wilson, 150 equity shares were allotted to Roy Thomas, 150 equity shares were allotted to C.V. Wilson, 150 equity shares were allotted to Sunny T.A., 150 equity shares were allotted to C.V. Wilson, 150 equity shares were allotted to Sunny P.P., 150 equity shares were allotted to P.K. Radhkrishnan, 150 equity shares were allotted to E.N. Prakasan,	10	N/A		Bonus issue in the ratio of three equity shares for every one fully paid-up equity share held	2,000,000	20,000,000

Date of allotment of equity shares	Number of equity shares allotted	Details of allottees	Face value per equity share (₹)	Issue price per equity share (₹)	Nature of consideration	Nature of allotment	Cumulative number of equity shares	Cumulative paid-up equity share capital (₹)
		150 equity shares were allotted to Venugopalan M.V, 150 equity shares were A.V Ulahannan, 150 equity shares were allotted to V.K Sunil Kumar, 150 equity						
		shares were allotted to K.D Varghese, 150 equity shares were allotted to K.J						
		Scaria, 150 equity shares were allotted to P.K Francis, 150 equity shares were						
		allotted to P.N Nandakumar, 150 equity shares were allotted to T.B Prabhakaran,						
		150 equity shares were allotted to M. Radhakrishnan, 150 equity shares were						
		allotted to P.I Jose, 150 equity shares were allotted to P. Vikraman, 150 equity						
		shares were allotted to E.V.Sunny, 150 equity shares were allotted to						
		M.G.Johnson, 150 equity shares were allotted to A.P.Rafi, 150 equity shares						
		were allotted to E.J Babu, 150 equity shares were allotted to K.J Jose, 150 equity						
		shares were allotted to P.C Paul, 150 equity shares were allotted to E.R Thomas,						
		1800 equity shares were allotted to P.C Antony, 150 equity shares were allotted						
		to D. Ravi, 150 equity shares were allotted to K.P Ravi, 150 equity shares were allotted P.K Udayakumar, 150 equity shares were allotted to S.R						
		Sankaranarayanan, 150 equity shares were allotted to V.K Surendran, 150 equity						
		shares were allotted to G.O Thomas, 150 equity shares were allotted to M.P Nair,						
		150 equity shares were allotted to Kurian Paul, 150 equity shares were allotted						
		to V.K Pushparajan, 150 equity shares were allotted to P.G.Pushpalal, 150						
		equity shares were allotted to P.V. Divakar, 150 equity shares were allotted to						
		Benny Paul, 150 equity shares were allotted to T.R. Joseph, 150 equity shares						
		were allotted to Jnanasekharan, 150 equity shares were allotted to C.D. Johny,						
		150 equity shares were allotted to P.P Lawrance, 600 equity shares were allotted						
		to P.T. Davis, 750 equity shares were allotted to Thankamma Pothen, 150 equity						
		shares were allotted to K.B. Suresh Babu, 150 equity shares were allotted to						
		C.V. Rajappan, 150 equity shares were allotted to P.J Giji, 150 equity shares were allotted to C.P.Jayakumar, 150 equity shares were allotted to C.K.Sankaran						
		Kutty, 150 equity shares were allotted to P.V.Joseph, 150 equity shares were						
		allotted to K.Narayanan, 150 equity shares were allotted to Lewis. C.G., 150						
		equity shares were allotted to V.G.Narayanan, 150 equity shares were allotted						
		to K.N Sudhakaran, 150 equity shares were allotted to C.J Devassy, 150 equity						
		shares were allotted to E.G.Subran, 150 equity shares were allotted to A.P.						
		Johnson, 150 equity shares were allotted to M.L Davis, 150 equity shares were						
		allotted to K.A. Ouseph, 150 equity shares were allotted to V.R. Viswanathan,						
		150 equity shares were allotted to C.LVarghese, 150 equity shares were allotted						
		to K.K. Ramesh Kumar, 150 equity shares were allotted to K.L. Devassy, 150						
		equity shares were allotted to P.J Xavier, 150 equity shares were allotted to						
		T.R.Babu, 150 equity shares were allotted to T.T. George Milton, 150 equity						
		shares were allotted to A.N. Rajeevan, 150 equity shares were allotted to M.S. Jayasankaran, 150 equity shares were allotted to K.P.Appu, 150 equity shares						
		were allotted to T.T. Antony, 150 equity shares were allotted to P.T. James, 150						
		equity shares were allotted to P.P. Ashokan, 150 equity shares were allotted to						
		C.P. Joseph, 150 equity shares were allotted to M.J. Kennady Jos, 150 equity						
		shares were allotted to C.K Augustine Francis, 150 equity shares were allotted						
		to T.J Charly, 150 equity shares were allotted to T.V.Devassy, 150 equity shares						

Date of allotment of equity shares	Number of equity shares allotted	Details of allottees	Face value per equity share (₹)	Issue price per equity share (₹)	Nature of consideration	Nature of allotment	Cumulative number of equity shares	Cumulative paid-up equity share capital (₹)
		were allotted to M.A.Sajjan and 176,760 equity shares were allotted to Naveen Philip						
December 31, 2015	100	100 equity shares were allotted to BanyanTree	10	100.00	Cash	Preferential allotment	2,000,100	20,001,000
March 9, 2017	1,333,233	1,333,233 equity shares were allotted to BanyanTree	10	487.54		Conversion of compulsorily convertible debentures <sup>(2)</sup>	3,333,333	33,333,330
September 14, 2018	586,745	257,842 equity shares were allotted to Naveen Philip, 1,177 equity shares were allotted to Susan Francis, 59 equity shares were allotted to M.A. Sajjan, 59 equity shares were allotted to T.K. Joshi, 59 equity shares were allotted to Albert Figaredo, 59 equity shares were allotted to P.K Radhakrishnan, 59 equity shares were allotted to K.P. Ravi, 59 equity shares were allotted to P.K Udayakumar, 59 equity shares were allotted to M.P. Nair, 59 equity shares were allotted to V.G. Narayanan, 2 equity shares were allotted to Ranjan K. Nair, 2 equity shares were allotted to Johnson Mathew, 2 equity shares were allotted to A. Dinesh, 2 equity shares were allotted to P.Jayapraksh, 2 equity shares were allotted to Binu V, 2 equity shares were allotted to Nisha.A.S., 2 equity shares were allotted to Aanson Jaweb, 2 equity shares were allotted to Nisha.A.S., 2 equity shares were allotted to Aanson Jaweb, 2 equity shares were allotted to Subhash K. Ouseph, 2 equity shares were allotted to Rajesh Kumar.D, 2 equity shares were allotted to Subhash K. Ouseph, 2 equity shares were allotted to Subhash K. Ouseph, 2 equity shares were allotted to Sibi Mathew Jose, 2 equity shares were allotted to Sabu R, 2 equity shares were allotted to Subhash Ramakrishan, 2 equity shares were allotted to Subash Ramakrishan, 2 equity shares were allotted to Subash Ramakrishan, 2 equity shares were allotted to Subhash Ramakrishan, 2 equity shares were allotted to Subhash Ramakrishan, 2 equity shares were allotted to Ganesh Kumar S, 2 equity shares were allotted to Lijamon K Joy, 2 equity shares were allotted to Raju, E.M., 2 equity shares were allotted to Ganesh Kumar S, 2 equity shares were allotted to Damin John, 2 equity shares were allotted to Ganesh Kumar S, 2 equity shares were allotted to Damin John, 2 equity shares were allotted to Raju, 2 equity shares were allotted to Rajuty shares were allotted to Alayachandran T R, 2 equity shares were allotted to Alayachandran T R, 2 equity shares were allotted to Padmakumar V P, 2 equity shares were		10		Rights issue in the ratio of five equity shares for every 17 equity shares	3,920,078	39,200,780

of equity shares equity	nber of y shares otted	Details of allottees	Face value per equity share (₹)	Issue price per equity share (₹)	Nature of consideration	Nature of allotment	Cumulative number of equity shares	Cumulative paid-up equity share capital (₹)
September 18, 2018 8,6		2,495,905 equity shares were allotted to John K. Paul, 2,495,905 equity shares were allotted to Francis K. Paul, 670,996 equity shares were allotted to Naveen Philip, 11,390 equity shares were allotted to Susan Francis, 570 equity shares were allotted to M.A. Sajjan, 2,933,333 equity shares were allotted to BanyanTree, 570 equity shares were allotted to T.K. Joshi, 440 equity shares were allotted to A.O. Varghese, 440 equity shares were allotted to E.S Vinod Kumar, 440 equity shares were allotted to A.D.Jose, 440 equity shares were allotted to M.I Tharu, 570 equity shares were allotted to Abbert Figaredo, 440 equity shares were allotted to M.G.Joy, 440 equity shares were allotted to Roy Thomas, 440 equity shares were allotted to P.A. Jose, 440 equity shares were allotted to D.Ravi, 570 equity shares were allotted to F.K. Radhkrishnan, 440 equity shares were allotted to D.Ravi, 570 equity shares were allotted to V.K. Pushparajan, 440 equity shares were allotted to N.P. Nair, 440 equity shares were allotted to V.K. Pushparajan, 440 equity shares were allotted to C.D. Johny, 440 equity shares were allotted to D.R. Avignaman, 440 equity shares were allotted to P.J. Giji, 440 equity shares were allotted to C.P. Jayakumar, 440 equity shares were allotted to D.R. Subran, 440 equity shares were allotted to D.R. Subran, 440 equity shares were allotted to T.R. Babu, 440 equity shares were allotted to P.J. Kavier, 440 equity shares were allotted to T.R. Babu, 440 equity shares were allotted to T.R. Babu, 570 equity shares were allotted to Raphael K.D., 18 equity shares were allotted to Raphael K.D., 18 equity shares were allotted to Raphael K.D., 18 equity	10	N/A	N/A	Bonus issue in the ratio of 11 equity shares for every five fully paid-up equity shares	12,544,289	125,442,890

Date of allotment of equity shares	Number of equity shares allotted	Details of allottees	Face value per equity share (₹)	Issue price per equity share (₹)	Nature of consideration	Nature of allotment	Cumulative number of equity shares	Cumulative paid-up equity share capital (₹)
		shares were allotted to Abhilash A.S., 14 equity shares were allotted to Anoop B, 18 equity shares were allotted to Ranju Mathews, 18 equity shares were allotted to Silvi Paul, 14 equity shares were allotted to Suresh A.L., 18 equity shares were allotted to Biju C.V., 14 equity shares were allotted to Simi Santhosh, 18 equity shares were allotted to Vilasini Babu, 14 equity shares were allotted to Sony Mancheril, 14 equity shares were allotted to Prasad K.P., 14 equity shares were allotted to Rajesh A S, 18 equity shares were allotted to Jomin John, 14 equity shares were allotted to Leo A.V., 14 equity shares were allotted to P. Natraj Kumar, 18 equity shares were allotted to Rajesh Kumar D, 14 equity shares were allotted to D Venkata Rama Chandraiah, 14 equity shares were allotted to Jobe K.V., 18 equity shares were allotted to Jayachandran T R, 18 equity shares were allotted to Aneez Mohammed, 14 equity shares were allotted to Manoj G, 16 equity shares were allotted to Shaji Abraham, 18 equity shares were allotted to Subash A, 18 equity shares were allotted to Ramesh G, 18 equity shares were allotted to Jeljoe P G, 18 equity shares were allotted to Padmakumar V P, 18 equity shares were allotted to Sunil Raj M D, 18 equity shares were allotted to Roy Thomas, 18 equity shares were allotted to Thomas A Karedan, 18 equity shares were allotted to Rajmohan P Kampiyil, 18 equity shares were allotted to Binu Micheal, 18 equity shares were allotted to Jyothish M, 18 equity shares were allotted to Sreenivasan S, 18 equity shares were allotted to Mathew Thomas, 16 equity shares were allotted to Ouseph K K and 14 equity shares were allotted to Asoka Kumar Koora						
	of ₹10 each ha 15,000,000 eq	esolution passed by our Board on August 31, 2023 and a resolution passed by the s been sub-divided into 5 Equity Shares of face value of ₹2 each. Accordingly, uity shares of face value of ₹10 each to 75,000,000 Equity Shares of face value sub-divided from 12,544,289 equity shares of face value of ₹10 each to 62,721,	the authorise e of ₹2 each.	ed share capita Further, issue	al of our Compa ed, subscribed a	ny was sub-divided from		125,442,890
Total	62,721,445						62,721,445	125,442,890

The secretarial records, namely the board and shareholder minutes and Form 2s filed with the RoC, in connection with the allotment of 43,000 equity shares and 50,700 equity shares undertaken on December 30, 1983 and June 25, 1985, respectively are untraceable. For the details with respect to these allotments, we have relied on the statutory registers and annual accounts of the Company. For further details, please see "Risk Factors – Our Company was incorporated in 1983 and we are unable to trace some of our historical records. We cannot assure you that no legal proceedings or regulatory actions will be initiated against our Company in the future in relation to the untraceable filings and corporate records, which may impact our financial condition and reputation" on page 41.

The equity shares were partly paid as on the date of allotment. Please refer to footnote 1 below.

<sup>(1)</sup> The equity shares were partly paid as on the date of allotment to the extent of ₹5.00 per Equity Share (i.e., ₹2.50 per equity shares towards share application money and ₹2.50 per equity shares towards allotment money). While 37,300 equity shares were fully paid-up on October 31, 1992, the balance 13,400 equity shares were forfeited on March 21, 1994, due to failure of the allottees in paying the balance amount of allotment money due on their respective equity shares when called upon. Out of the 13,400 forfeited Equity Shares, 3,200 equity shares were re-issued to John K. Paul, 3,400 equity shares were re-issued to Francis K. Paul, 4,550 equity shares were re-issued to K.P. Paul and 2,250 equity shares were re-issued to Saju K. Thomas on June 19, 1996.

<sup>(2)</sup> Allotment pursuant to conversion of 6,500 compulsorily convertible debentures of face value of ₹100,000 each.

#### (b) **Preference Share capital**

Our Company does not have any outstanding preference shares as on the date of the filing of this Draft Red Herring Prospectus.

# 2. Issue of Equity Shares at a price lower than the Offer Price in the last year

The Offer Price is  $[\bullet]$ . Our Company has not issued any Equity Shares during the one year preceding the date of this Draft Red Herring Prospectus.

#### 3. Issue of Equity Shares for consideration other than cash or out of revaluation of reserves

Our Company has not issued any Equity Shares for consideration other than cash or out of revaluation of reserves since its incorporation.

# 4. Issue of Equity Shares pursuant to schemes of arrangement

Our Company has not allotted any Equity Shares pursuant to a scheme of amalgamation approved under Section 391 to 394 of the Companies Act, 1956 or Sections 230 to 234 of the Companies Act, 2013.

## 5. History of the Equity Share capital held by our Promoters

As on the date of this Draft Red Herring Prospectus, our Promoters collectively hold 41,266,875 Equity Shares, equivalent to 65.79% of the issued, subscribed and paid-up Equity Share capital of our Company.

## (a) Build-up of the shareholding of our Promoters in our Company

The details regarding the shareholding of our Promoters since incorporation of our Company are set forth in the table below:

Date of	Nature of transaction	Number of		Face	Issue	Percentage of	Percentage
allotment/		equity	considera	value	price/	the pre-Offer	of the post-
transfer		shares	tion	per equity	transfer price per	Equity Share capital (%)*	Offer Equity
				share	equity	capital (%)*	Share
				snare (₹)	share (₹)		capital (%)
John K. Paul				(1)	share (t)		capital (70)
June 28, 1983	Initial subscription to the	1.000	Cash	10	10	0.01	[•]
20, 2, 2	MoA	-,,,,,					LJ
December 30,	Preferential allotment	11,000	Cash	10	10	0.09	[•]
1983		ĺ					
March 21, 1994	Transfer from Albert	300	Cash	10	20	Negligible	[•]
	Gomez						
March 21, 1994	Transfer from C.P	100	Cash	10	20	Negligible	[•]
	Anilkumar						
March 21, 1994	Transfer from G.	100	Cash	10	20	Negligible	[•]
	Gopalakrishnan						
March 21, 1994	Transfer from Jimmy	50	Cash	10	20	Negligible	[•]
	Antonio						
March 21, 1994	Transfer from Augustine	50	Cash	10	20	Negligible	[•]
M 1 21 1004	Luiz	50	C 1	10	20	NT 1' '11	r-1
March 21, 1994	Transfer from P.P. Antony Transfer from N.B.	50 50	Cash	10	20	Negligible	[•]
March 21, 1994	Transfer from N.B. Sebastian	50	Cash	10	20	Negligible	[•]
March 21, 1994	Transfer from V. S.	50	Cash	10	20	Negligible	[•]
Widicii 21, 1994	Mahesh	30	Casii	10	20	Negligible	[•]
March 21, 1994	Transfer from C.C.	50	Cash	10	20	Negligible	[•]
Witten 21, 1994	Thomas	30	Cusii	10	20	regugiote	[-]
March 21, 1994	Transfer from N A Xavier	50	Cash	10	20	Negligible	[•]
March 21, 1994	Transfer from P V Jerome	50	Cash	10	20	Negligible	[•]
March 21, 1994	Transfer from K C Mani	50	Cash	10	20		[•]
March 21, 1994	Transfer from T K	150	Cash	10	20	Negligible	[•]
	Sasidharan						
March 21, 1994	Transfer from Antony	150	Cash	10	20	Negligible	[•]
	Fernandez						
February 13,	Transfer from P. D.	100	Cash	10	20	Negligible	[•]
1995	Varghese						
February 13,	Transfer from K. G.	50	Cash	10	20	Negligible	[•]
1995	Joseph					4	
February 13,	Transfer from M. M.	50	Cash	10	20	Negligible	[•]
1995	Varghese						

Date of allotment/ transfer	Nature of transaction	Number of equity shares	Nature of considera tion	Face value per equity share (₹)	Issue price/ transfer price per equity share (₹)	Percentage of the pre-Offer Equity Share capital (%)*	Percentage of the post- Offer Equity Share capital (%)
February 13,	Transfer from M.M.	50	Cash	10	20	Negligible	[•]
1995 February 13, 1995	Mukundan Transfer from M. Selvaraj	50	Cash	10	20	Negligible	[•]
February 13, 1995	Transfer from T.P. Josy	50	Cash	10	20	Negligible	[•]
February 13, 1995	Transfer from M V Puspakaran	50	Cash	10	20	Negligible	[•]
June 19, 1996	Allotment of forfeited Equity Shares	3,200	Cash	10	10	0.03	[•]
July 15, 1996	Transfer from K A Nandanan	50		10	10	Negligible	[•]
July 15, 1996	Transfer from P.A. Jose	50		10	10	Negligible	[•]
July 15, 1996 July 15, 1996	Transfer from T.J. Anto Transfer from M R Simon	50 50		10 10	10 10	Negligible Negligible	[•] [•]
July 15, 1996	Transfer from T D Varghese	50		10	10	Negligible	[•]
July 15, 1996	Transfer from C X Tomy	50		10	10	Negligible	[•]
July 15, 1996	Transfer from N T Ouseph	50		10	10	Negligible	[•]
March, 15, 1997	Transfer from P.N. Krishnankutty	50		10	10	Negligible	
March 15, 1997  January 27,	Transfer from P.D. Sreenivasan Transfer from P. J. Albi	50		10	10	Negligible Negligible	
1998							[•]
April 27, 1998 April 27, 1998	Transfer from E. J Raju Transfer from Pauly I	50 100		10 10	10 10	Negligible Negligible	[•] [•]
June 30, 1998	Therattil Transfer from N. O.	150	Cash	10	10	Negligible	[•]
June 30, 1998	Antony Transfer from K. C.	100	Cash	10	10	Negligible	[•]
June 30, 1998	Saseendran Transfer from K D Joy	300	Cash	10	10	Negligible	[•]
August 23, 1999		200		10	10		[•]
February 22, 2002	Transfer from K.J.Thomas	50		10	10	Negligible	[•]
February 22, 2002	Transfer from T.J .Henry	1,000		10	10	Negligible	[•]
May 21, 2002	Transfer from Mukundan P.A.	50		10	10	Negligible	[•]
May 21, 2002	Transfer from Immanual Justine T.D.	100		10	10	Negligible	[•]
May 21, 2002	Transfer from K. Parameswaran	50		10	10	Negligible	
May 21, 2002	Transfer from M.A. Vincent	100	Cash	10	10	Negligible	[•]
May 21, 2002	Transfer from K. Pankajakshan	50	Cash	10	10	Negligible	[•]
May 21, 2002	Transfer from V.K. Girijan	50		10	10	Negligible	[•]
May 21, 2002 May 21, 2002	Transfer from C.P. Johny Transfer from A. Kesavan	50 50		10 10	10 10	Negligible Negligible	[•] [•]
August 28, 2002		50		10	10	Negligible	[•]
August 28, 2002	Transfer from P.I. George	50		10	10	Negligible	[•]
	Transfer from P.P. Wilson	50		10	10	Negligible	[•]
	Transfer from Benny M.J. Transfer from P.R. Francis	50 50		10 10	10 10	Negligible Negligible	[•] [•]
August 28, 2002 August 28, 2002		50		10	10	Negligible	
	Transfer from P.T. Babu	50		10	10	Negligible	[•]
August 28, 2002	Raveendran	50		10	10	Negligible	[•]
August 28, 2002	Raveendran	50		10	10	Negligible	[•]
August 28, 2002	Transfer from P.L. Varghese	50	Cash	10	10	Negligible	[•]

Date of allotment/ transfer	Nature of transaction	Number of equity shares	Nature of considera tion	Face value per equity share (₹)	Issue price/ transfer price per equity share (₹)	Percentage of the pre-Offer Equity Share capital (%)*	Percentage of the post- Offer Equity Share capital (%)
August 28, 2002	Transfer from T. Venkatesh	50	Cash	10	10	Negligible	[•]
August 28, 2002	Transfer from C.D. Wilson	50	Cash	10	10	Negligible	[•]
	Transfer from P. Prabhu	50	Cash	10	10	Negligible	[•]
	Transfer from T. Achuthan	50	Cash	10	10	Negligible	[•]
	Transfer from N.T. Davis Transfer from P.I. Jose	50 400	Cash Cash	10 10	10 10	Negligible Negligible	[•]
August 28, 2002		50	Cash	10	10	Negligible	[•]
	Varghese	50	Cash	10	10	Negligible	[•]
_	Ravindran	50	Cash	10	10	Negligible	
	Antony	50	Casii				[•]
	Transfer from Babu Jacob	50	Cash	10	10	Negligible	[•]
	Transfer from P.A. Francis	50	Cash	10	10	Negligible	[•]
	Transfer from P.B. Paul Transfer from A.D. Stanly	50 50	Cash	10	10	Negligible Negligible	[•]
August 28, 2002		50	Cash Cash	10 10	10	Negligible Negligible	[•] [•]
	Transfer from P.J. Peter	50	Cash	10	10	Negligible	[•]
August 28, 2002		50	Cash	10	10	Negligible	[•]
	Transfer from T.V. Joseph	50	Cash	10	20	Negligible	[•]
August 28, 2002		50	Cash	10	10	Negligible	[•]
August 28, 2002		50	Cash	10	10	Negligible	[•]
August 28, 2002		150	Cash	10	10	Negligible	[•]
September 16,	Transfer from C.S. Harikumar	50	Cash	10	10	Negligible	[•]
	Transfer from N.A. Joy	50	Cash	10	10	Negligible	[•]
September 16,	Transfer from T.K. Sasikumar	50	Cash	10	10	Negligible	[•]
September 16,	Transfer from N.R. Thilakan	100	Cash	10	10	Negligible	[•]
	Transfer from P.V. Johny	50	Cash	10	10	Negligible	[•]
November 5,	Transfer from M.K. Barsoma	50	Cash	10	10	Negligible	[•]
	Transfer from E.L. George	100	Cash	10	10	Negligible	[•]
	Transfer from Jose D. Kulangara	100	Cash	10	10	Negligible	[•]
November 5,	Transfer from Jeemon Mendez V.L	100	Cash	10	10	Negligible	[•]
November 5,	Transfer from V.J. Thomas	50	Cash	10	10	Negligible	[•]
	Transfer from K.M. Jacob	50	Cash	10	10	Negligible	[•]
November 5,	Transfer from K.O. Poulose	50	Cash	10	10	Negligible	[•]
	Transfer from E.D. Joshy	50	Cash	10	10	Negligible	[•]
November 5,	Transfer from P.R. Mohandas	50	Cash	10	10	Negligible	[•]
	Transfer from P.R. Reghu	50	Cash	10	10	Negligible	[•]
November 5,	Transfer from A.V. Sivaraman	50	Cash	10	10	Negligible	[•]
	Transfer from K.D. Jaison	50	Cash	10	10	Negligible	[•]
February 12,	Transfer from V.O. Varghese	50	Cash	10	10	Negligible	[•]

Date of allotment/ transfer	Nature of transaction	Number of equity shares	Nature of considera tion	Face value per equity share (₹)	Issue price/ transfer price per equity share (₹)	Percentage of the pre-Offer Equity Share capital (%)*	Percentage of the post- Offer Equity Share capital (%)
February 12, 2003	Transfer from C. Muralidharan	50	Cash	10	10	Negligible	[•]
	Transfer from K.A. Chakkunny	50	Cash	10	10	Negligible	[•]
December 18, 2003	Transfer from E.V. George	50	Cash	10	10	Negligible	[•]
December 18, 2003	Transfer from Saju K Thomas	6,050		10	10	0.05	[•]
April 20, 2004	Transfer from K.S.Hariharan	50	Cash	10	10	Negligible	[•]
	Transfer from P.K. Paul	50	Cash	10	20	Negligible	[•]
August 25, 2006	Prabhakaran	50	Cash	10	20	Negligible	[•]
	Transfer from M.A. Anto	50	Cash	10	20	Negligible	[•]
	Transfer from K. Jacob Paul	50	Cash	10	20	Negligible	[•]
	Transfer from T.T. Davis	50	Cash	10	20	Negligible	[•]
August 25, 2006	Transfer from K.D. Thomas	50	Cash	10	20	Negligible	[•]
August 25, 2006	Francis	50	Cash	10	20	Negligible	[•]
	Transfer from I.V.Joseph Transfer from K.M. Peter Rooriguse	50 50	Cash Cash	10 10	20 20	Negligible Negligible	<u>[•]</u> [•]
	Transfer from P.K. Abdul Latheaf	50	Cash	10	20	Negligible	[•]
	Transfer from N.L. Raphel	50	Cash	10	20	Negligible	[•]
September 4, 2006	Transfer from Davis T. Pallissery	100	Cash	10	20	Negligible	[•]
May 23, 2007	Transmission from Late K.P Paul	11,000	Cash	10	N/A	0.09	[•]
August 22, 2007	Transfer from P. James Paul	50	Cash	10	20	Negligible	[•]
August 22, 2007	Transfer from T.T. Mathai	50	Cash	10	20	Negligible	[•]
January 7, 2008	Preferential allotment	175,690	Cash	10	10	1.40	[•]
March 7, 2008	Transfer from G. Sampathkumar	100	Cash	10	20	Negligible	[•]
March 7, 2008	Transfer from A.C. Paul	50	Cash	10	20	Negligible	[•]
August 19, 2008	Xavier	50		10	20	Negligible	[•]
April 19, 2010	Transfer from P A George	50		10	100	Negligible	[•]
September 28, 2010	Bonus issue	650,370		10	N/A	5.18	[•]
August 20, 2013	Transfer from K.K. Ramesh Kumar	100	Cash	10	10	Negligible	[•]
March 28, 2014	Transfer from K.J Jose	100	Cash	10	10	Negligible	[•]
May 20, 2014	Transfer from Venugopalan M.V.	100	Cash	10	100	Negligible	[•]
October 12, 2015	Transfer from Rukmini Kondiba Sakpal	200	Cash	10	100	Negligible	[•]
October 12, 2015	Transfer from Laxman Sakaram Sukpal	200	Cash	10	100	Negligible	[•]
October 12, 2015	Transfer from C.C. Santharam	600	Cash	10	100	Negligible	[•]
October 12, 2015	Transfer from K. Ravindran,	200	Cash	10	100	Negligible	[•]
October 12, 2015	Transfer from K.D. Varghese	200	Cash	10	100	Negligible	[•]
October 12, 2015	Transfer from P.C.Antony	2,400	Cash	10	100	0.02	[•]
October 12, 2015	Transfer from R. Leela	200	Cash	10	100	Negligible	[•]
October 12, 2015	Transfer from G.O Thomas	200	Cash	10	100	Negligible	[•]

Date of allotment/ transfer	Nature of transaction	Number of equity shares	Nature of considera tion		Issue price/ transfer price per equity share (₹)	Percentage of the pre-Offer Equity Share capital (%)*	Percentage of the post- Offer Equity Share capital (%)
October 12, 2015	Transfer from K. Narayanan	200	Cash	10	100	Negligible	[•]
October 12, 2015	Transfer from A.N Rajeevan	200	Cash	10	100	Negligible	[•]
October 12, 2015	Transfer from T.T. Antony	200	Cash	10	100	Negligible	[•]
November 12, 2015	Transfer from T.P. Thomas	200	Cash	10	100	Negligible	[•]
November 12, 2015	Transfer from C.V. Wilson	200	Cash	10	100	Negligible	[•]
November 12, 2015	Transfer from V.K. Sunil Kumar	200	Cash	10	100	Negligible	[•]
November 12, 2015	Transfer from V.K. Surendran	100	Cash	10	100	Negligible	[•]
December 31, 2015	Transfer from Martin P. John	100	Cash	10	100	Negligible	[•]
December 31, 2015	Transfer from M.J Kennady Jos	200	Cash	10	100	Negligible	[•]
February 15, 2016	Transfer from Kurian Paul	200	Cash	10	100	Negligible	[•]
February 15, 2016	Transfer from P.G. Pushpalal	50	Cash	10	100	Negligible	[•]
February 15, 2016	Transfer from P.V. Joseph	50	Cash	10	100	Negligible	[•]
June 07, 2016	Transfer from N.J. Varghese	100	Cash	10	100	Negligible	[•]
October 18, 2016	Transfer from M. Radhakrishnan	100	Cash	10	100	Negligible	[•]
October 18, 2016	Transfer from E.V. Sunny	200	Cash	10	100	Negligible	[•]
December 22, 2016	Transfer from C.P Joseph	100	Cash	10	100	Negligible	[•]
December 29, 2016	Transfer from T.R. Joseph	100	Cash	10	100	Negligible	[•]
March 09, 2017	Transfer from P.N Nandakumar	100	Cash	10	100	Negligible	[•]
February 10, 2017	Transfer from Lewis. C.G,	100	Cash	10	100	Negligible	[•]
June 29, 2017	Transfer from A.V. Ulahannan	100	Cash	10	100	Negligible	[•]
September 27, 2017	Transfer from K.P. Appu	100	Cash	10	100	Negligible	[•]
December 18, 2017	Transfer from E.N. Prakasan	200	Cash	10	100	Negligible	[•]
March 17, 2018	Transfer from M.G. Johnson	100	Cash	10	100	Negligible	[•]
March 17, 2018	Transfer from E.J. Babu	200	Cash	10	100	Negligible	[•]
March 17, 2018	Transfer from C.K. Sankaran Kutty	200	Cash	10	100	Negligible	[●]
April 29, 2018	Transfer from V.L. Ouseph	400	Cash	10	110	Negligible	[•]
April 29, 2018	Transfer from P.G. Vijayan	200	Cash	10	110	Negligible	[•]
April 29, 2018	Transfer from P. Vikraman	200	Cash	10	130	Negligible	[•]
April 29, 2018	Transfer from K.N Sudhakaran	100	Cash	10	110	Negligible	[•]
June 26, 2018	Transfer from Sunny K Poulose	100	Cash	10	130	Negligible	[•]
June 26, 2018	Transfer from C.K. Sarachandra Bose	200	Cash	10	130	Negligible	[•]
June 26, 2018	Transfer from Sunny T.A	200	Cash	10	130	Negligible	[•]
September 14, 2018	Rights issue	257,842	Cash	10	10	2.06	[•]
September 18, 2018	Bonus issue	2,495,905	N/A	10	N/A	19.90	[•]

	Date of allotment/ transfer	Nature of transaction	Number of equity shares	Nature of considera tion		price/	Percentage of the pre-Offer Equity Share capital (%)*	0
Ja	nuary 5, 2019	Transfer to Naveen Philip	(879,282)	Gift	10	N/A	7.01	[•]

Pursuant to a resolution passed by our Board on August 31, 2023 and a resolution passed by the Shareholders on September 8, 2023, each equity share of face value of ₹10 each has been sub-divided into 5 Equity Shares of face value of ₹2 each. Accordingly, by virtue of such sub-division, with effect from September 8, 2023, John K. Paul is currently holding 13,755,625 Equity Shares of ₹2 each

Total (A)	25 Equity Shares of ₹2 each	13,755,625				21.93	[•]
Francis K. Paul		10,700,020				21.55	
June 28, 1983	Initial subscription to the MoA	1,000	Cash	10	10	0.01	[•]
December 30, 1983	Preferential allotment	10,000	Cash	10	10	0.08	[•]
March 21, 1994	Transfer from K.R. Ouseph	50	Cash	10	20	Negligible	[•]
March 21, 1994	Transfer from P. Haridas	50	Cash	10	20	Negligible	[•]
March 21, 1994	Transfer from James C. Mechery	200	Cash	10	20	Negligible	[•]
March 21, 1994	Transfer from N.P. Andrews	50	Cash	10	20	Negligible	[•]
	Transfer from K.L. George	50	Cash	10	20	Negligible	[•]
	Transfer from T.R. George	50	Cash	10	20	Negligible	[•]
March 21, 1994	Prakasan	50	Cash	10	20	Negligible	[•]
	Transfer from V.J. Rapel	50	Cash	10	20	Negligible	[•]
March 21, 1994	Varghese	50	Cash	10	20	Negligible	[•]
March 21, 1994	Transfer from Joseph Daurave	50	Cash	10	20	Negligible	[•]
	Transfer from K.J. George	50	Cash	10	20	Negligible	[•]
	Transfer from C A Manuel	50	Cash	10	20	Negligible	[•]
	Transfer from C A Joseph	50	Cash	10	10	Negligible	[•]
March 21, 1994	Raffique	50	Cash	10	20	Negligible	[•]
March 21, 1994	Santhosh Kumar	50	Cash	10	20	Negligible	[•]
March 21, 1994	Transfer from K N Peethambharan	50	Cash	10	20	Negligible	[•]
	Transfer from K P Thomas	50	Cash	10	20	Negligible	[•]
March 21, 1994	Sudarasanan	50	Cash	10	20	Negligible	[•]
March 21, 1994	Transfer from Estever Daurave	50	Cash	10	20	Negligible	[•]
February 13, 1995	Transfer from A O Devessy	300	Cash	10	20	Negligible	[•]
February 13, 1995	Transfer from K R Antony	50	Cash	10	20	Negligible	[•]
February 13, 1995	Transfer from P R Kuttappan	50	Cash	10	20	Negligible	[•]
March 13, 1995	Transfer from Mohan P.C	50	Cash	10	20	Negligible	[•]
February 15, 1996	Transfer from M.L.Charly	1,000	Cash	10	10	Negligible	[•]
June 19, 1996	Allotment of forfeited Equity Shares	3,400	Cash	10	10	0.03	[•]
July 15, 1996	Transfer from C.V. Sankarankutty	150	Cash	10	10	Negligible	[•]
October 9, 1996	Transfer from Joju P Varghese	50	Cash	10	10	Negligible	[•]
	Transfer from V.K.Gopi	50	Cash	10	10	Negligible	[•]
	Transfer from K.V. Xavier	150	Cash	10	10	Negligible	[•]
March 15, 1997	Transfer from A.R. Jose	1,000	Cash	10	10	0.01	[•]
February 22, 2002	Transfer from K.L Mathew	1,000	Cash	10	10	0.01	[•]
May 21, 2002	Transfer from C.D. Jose	50	Cash	10	10	Negligible	[•]
May 21, 2002	Transfer from V.P. Peter	100	Cash	10	10	Negligible	[•]
May 21, 2002	Transfer from M.O. Rajan	100	Cash	10	10	Negligible	[•]
May 21, 2002	Transfer from Louis .M.L.	50	Cash	10	10	Negligible	[•]

Date of allotment/ transfer	Nature of transaction	Number of equity shares	Nature of considera tion		Issue price/ transfer price per equity share (₹)	Percentage of the pre-Offer Equity Share capital (%)*	Percentage of the post- Offer Equity Share capital (%)
May 21, 2002	Transfer from Abraham. P.C.	50	Cash	10	10	Negligible	[●]
May 21, 2002	Transfer from K.V. Subramanian	50	Cash	10	10	Negligible	[•]
May 21, 2002	Transfer from M.K. Ravindranathan	50	Cash	10	10	Negligible	[•]
May 21, 2002	Transfer from N.V. Mohandas	50	Cash	10	10	Negligible	[•]
May 21, 2002	Transfer from A.C. Davis	50	Cash	10	10	Negligible	[•]
May 21, 2002	Transfer from O.J. Anto	300	Cash	10	10	Negligible	[•]
May 21, 2002	Transfer from C.K. Vidhyan	50	Cash	10	10	Negligible	[•]
May 21, 2002	Transfer from T.F. Ouseph	50	Cash	10	10	Negligible	[•]
May 21, 2002	Transfer from P.P. Devassy	300	Cash	10	10	Negligible	[•]
May 21, 2002	Transfer from C.L. Jose	600	Cash	10	10	Negligible	[•]
May 21, 2002	Transfer from Santha Narayanan	300	Cash	10	10	Negligible	[•]
May 21, 2002	Transfer from C.P. Jose	50	Cash	10	10	Negligible	[•]
May 21, 2002	Transfer from John A Sharon	50	Cash	10	10	Negligible	[•]
May 21, 2002	Transfer from T.T. Babu	50	Cash	10	10	Negligible	[•]
May 21, 2002	Transfer from N.M. Thankappan	50	Cash	10	10	Negligible	[•]
May 21, 2002	Transfer from P.P. Vijayan	50	Cash	10	10	Negligible	[•]
May 21, 2002	Transfer from P.V. Vasudevan	50	Cash	10	10	Negligible	[•]
May 21, 2002	Transfer from B.A. Devassy	50	Cash	10	10	Negligible	[•]
May 21, 2002	Transfer from C.J.Jose	50	Cash	10	10	Negligible	[•]
May 21, 2002	Transfer from C.X. Manuel	50	Cash	10	10	Negligible	[•]
May 21, 2002	Transfer from Shoba Shanmughan	150	Cash	10	10	Negligible	[•]
May 21, 2002	Transfer from Y.M. Gopalan	150	Cash	10	10	Negligible	[•]
August 28, 2002	Transfer from E.S. Sundaran	50	Cash	10	10	Negligible	[•]
	Transfer from V.K. Joseph	50	Cash	10	10	Negligible	[•]
	Transfer from V.C. Scaria	50	Cash	10		Negligible	[•]
August 28, 2002	Antony	100	Cash	10		Negligible	[•]
August 28, 2002	Thomas	150	Cash	10		Negligible	[•]
	Transfer from K.A. Joseph	150	Cash	10		Negligible	[•]
August 28, 2002	Antony	150	Cash	10		Negligible	[•]
March 10, 2003	Transfer from K.V. Satheesan	50	Cash	10	10	Negligible	[•]
October 13, 2003	Transfer from Ashok Kumar K. P	50	Cash	10	10	Negligible	[•]
December 18, 2003	Transfer from Saju K Thomas	3,900	Cash	10	10	0.03	[•]
December 18, 2003	Transfer from Elsy Thomas	2,000	Cash	10	10	0.02	[•]
June 12, 2006	Transfer from C.O. Thomas	50	Cash	10	10	Negligible	[•]
August 25, 2006		50	Cash	10	20	Negligible	[•]
August 25, 2006		100	Cash	10	20	Negligible	[•]
August 25, 2006		50	Cash	10	20	Negligible	[•]
August 25, 2006		50	Cash	10	20	Negligible	[•]
August 25, 2006	Transfer from T.T. Paul	100	Cash	10	20	Negligible	[•]

Date of allotment/ transfer	Nature of transaction	Number of equity shares	Nature of considera tion	Face value per equity share (₹)	Issue price/ transfer price per equity share (₹)	Percentage of the pre-Offer Equity Share capital (%)*	Percentage of the post- Offer Equity Share capital (%)
August 25, 2006	Transfer from P.P. Sudhakaran	50	Cash	10	20	Negligible	[•]
August 25, 2006	Transfer from C.P. Gilbert	150	Cash	10	20	Negligible	[•]
August 25, 2006		150	Cash	10	20	Negligible	[•]
April 26, 2007	K.A.Sebastian Transfer from K.R.Paily	150	Cash	10	20	Negligible	[•]
May 23, 2007	Transmission from Late K	10,950		10	N/A	0.09	[•]
August 22, 2007	P Paul Transfer from L.Yesu	50	Cash	10	20	Negligible	[•]
August 22 2007	Rathinam Transfer from L.Peter	50	Cash	10	20	Negligible	[•]
November 15,	Transfer from V.P.Benny	50	Cash	10	20	Negligible	[•]
2007 November 15,	Transfer from K.J.Francis	50	Cash	10	20	Negligible	[•]
2007	D 6	155 (00	G 1	10	10	1.40	F 3
	Preferential allotment	175,690	Cash	10	10	1.40	[•]
June 25, 2008	Transfer from R.A.Joseph Transfer from R.Sampath	50 50	Cash Cash	10 10	20 20	Negligible Negligible	[•]
	Raj						
September 28, 2010	Bonus issue	650,370		10	N/A	5.18	[•]
August 20, 2013	Ramesh Kumar	100	Cash	10	10	Negligible	[•]
March 28, 2014 May 20, 2014	Transfer from K.J Jose Transfer from	100 100	Cash Cash	10 10	10 100	Negligible Negligible	[•]
Wiay 20, 2014	Venugopalan M.V.	100	Casii	10	100	Negligible	[•]
October 12, 2015	Transfer from M.S Sukumaran Nair	200	Cash	10	100	Negligible	[•]
October 12, 2015	Transfer from K.B. Joshy	200	Cash	10	100	Negligible	[•]
October 12, 2015	Transfer from A. A Cheru	200	Cash	10	100	Negligible	[•]
October 12, 2015	Transfer from C.D. Lawrence	200	Cash	10	100	Negligible	[•]
October 12, 2015	Transfer from T.C. Lonappan	200	Cash	10	100	Negligible	[•]
October 12, 2015	Transfer from C.D. Wilson	200	Cash	10	100	Negligible	[•]
October 12, 2015	Transfer from T.O. Varghese	200	Cash	10	100	Negligible	[•]
October 12, 2015	Transfer from P.K. Francis	200	Cash	10	100	Negligible	[•]
October 12, 2015	Transfer from P.C. Paul	200	Cash	10	100	Negligible	[•]
October 12, 2015	Transfer from E.R. Thomas	200	Cash	10	100	Negligible	[•]
October 12, 2015	Transfer from P.T. Davis	800	Cash	10	100	Negligible	[•]
October 12, 2015	Transfer from Elizabeth George	1,000	Cash	10	100	0.01	[•]
October 12, 2015	Transfer from C.J Devassy	200	Cash	10	100	Negligible	[•]
October 12, 2015	Transfer from C.L Varghese	200	Cash	10	100	Negligible	[•]
October 12, 2015	Transfer from C.K Augustine Francis	200	Cash	10	100	Negligible	[•]
October 12, 2015	Transfer from T.J Charly	200	Cash	10	100	Negligible	[•]
October 12, 2015	Transfer from T.V. Devassy	200	Cash	10	100	Negligible	[•]
November 12, 2015	Transfer from T.B. Prabhakaran	200	Cash	10	100	Negligible	[•]
November 12, 2015	Transfer from P.I Jose	200	Cash	10	100	Negligible	[•]

Date of allotment/ transfer	Nature of transaction	Number of equity shares	Nature of considera tion	Face value per equity	Issue price/ transfer price per	Percentage of the pre-Offer Equity Share capital (%)*	of the post- Offer Equity
				share (₹)	equity share (₹)		Share capital (%)
November 12, 2015	Transfer from V.K. Surendran	100	Cash	10	100	Negligible	[•]
November 12, 2015	Transfer from Tessy. Lawrance	200	Cash	10	100	Negligible	[•]
December 31, 2015	Transfer from Martin P John	300	Cash	10	100	Negligible	[•]
February 15, 2016	Transfer from P.G. Pushpalal	150	Cash	10	100	Negligible	[•]
February 15, 2016	Transfer from P.V. Joseph	150	Cash	10	100	Negligible	[•]
June 7, 2016	Transfer from N.J. Varghese	100	Cash	10	100	Negligible	[•]
October 18, 2016	Transfer from M. Radhakrishnan	100	Cash	10	100	Negligible	[•]
October 18, 2016	Transfer from Jnanasekharan	200	Cash	10	100	Negligible	[•]
December 22, 2016	Transfer from C.P Joseph	100	Cash	10	100	Negligible	[•]
December 29, 2016	Transfer from T.R. Joseph	100	Cash	10	100	Negligible	[•]
March 09, 2017	Transfer from P.N Nandakumar	100	Cash	10	100	Negligible	[•]
February 10, 2017	Transfer from Lewis. C.G.	100	Cash	10	100	Negligible	[•]
June 29, 2017	Transfer from A.V. Ulahannan	100	Cash	10	100	Negligible	[•]
September 27, 2017	Transfer from K.P. Appu	100	Cash	10	100	Negligible	[•]
December 18, 2017	Transfer from K.J Scaria	200	Cash	10	100	Negligible	[•]
March 17, 2018	Transfer from M.T. Thampi	200	Cash	10	100	Negligible	[•]
March 17, 2018	Transfer from M.G. Johnson	100	Cash	10	100	Negligible	[•]
	Transfer from A.P. Rafi	200	Cash	10	100	Negligible	[•]
I ' ' ' ' ' '	Transfer from K.J. Davis	400		10		Negligible Negligible	[•]
April 29, 2018	Transfer from K.B. Suresh Babu	200	Cash	10			[•]
April 29, 2018	Transfer from K.N Sudhakaran	100	Cash	10	110	Negligible	[•]
April 29, 2018	Transfer from K.A. Ouseph	200	Cash	10		Negligible	[•]
June 26, 2018	Transfer from Sunny K Poulose	100	Cash	10	130	Negligible	[•]
June 26, 2018	Transfer from E.A. Johny	400	Cash	10	130	Negligible	[•]
September 14, 2018	Rights issue	257,842	Cash	10	10	2.06	[•]
September 18, 2018	Bonus issue	2,495,905	N/A	10		19.90	[•]
January 5, 2019	Transfer to Naveen Philip	(879,282)	Gift	10	N/A	7.01	[•]

Pursuant to a resolution passed by our Board on August 31, 2023 and a resolution passed by the Shareholders on September 8, 2023, each equity share of face value of ₹10 each has been sub-divided into 5 Equity Shares of face value of ₹2 each. Accordingly, by virtue of such sub-division, with effect from September 8, 2023, Francis K. Paul is currently holding 13,755,625 Equity Shares of ₹2 each

Total (B)		13,755,625				21.93	[•]		
Naveen Philip	Naveen Philip								
May 23, 2007	Transmission from Late K.P. Paul	11,000	N/A	10	N/A	0.09	[•]		
January 7, 2008	Preferential allotment	47,920	Cash	10	10	0.38	[•]		
September 28, 2010	Bonus issue	176,760	N/A	10	N/A	1.41	[•]		
September 14, 2018	Rights issue	69,318	Cash	10	10	0.55	[•]		

Date of allotment/ transfer	Nature of transaction	Number of equity shares	Nature of considera tion		Issue price/ transfer price per equity share (₹)	Percentage of the pre-Offer Equity Share capital (%)*	
September 18, 2018	Bonus issue	670,996	N/A	10	N/A	5.35	[•]
December 12, 2018	Transfer from Susan Francis	16,567	Gift	10	N/A	0.13	[•]
January 5, 2019	Transfer from John K. Paul	879,282	Gift	10	N/A	7.01	[•]
January 5, 2019	Transfer from Francis K. Paul	879,282	Gift	10	N/A	7.01	[●]

Pursuant to a resolution passed by our Board on August 31, 2023 and a resolution passed by the Shareholders on September 8, 2023, each equity share of face value of ₹10 each has been sub-divided into 5 Equity Shares of face value of ₹2 each. Accordingly, by virtue of such sub-division, with effect from September 8, 2023, Naveen Philip is currently holding 13,755,625 Equity Shares of ₹2 each

Total (C)	13,755,625	21.93	[•]
Total(A) + (B) + (C)	41,266,875	65.79	[•]

<sup>\*</sup> The pre-Offer Equity Share capital (%) has been rounded off up to two decimal places.

All the Equity Shares held by our Promoters were fully paid-up on the respective dates of acquisition of such Equity Shares. Further, our Promoters have not pledged any of the Equity Shares that they hold in our Company.

## (b) Details of Promoters' contribution and lock-in

- (i) In accordance with Regulations 14 and 16 of the SEBI ICDR Regulations, an aggregate of 20% of the fully diluted post-Offer Equity Share capital of our Company held by our Promoters, shall be locked in for a period of 18 months from the date of Allotment as minimum promoters' contribution ("Minimum Promoters' Contribution") and the shareholding of our Promoters in excess of 20% of the fully diluted post-Offer Equity Share capital shall be locked in for a period of six months from the date of Allotment.
- (ii) The details of the Equity Shares held by our Promoters, which shall be locked-in for a period of 18 months from the date of Allotment as Minimum Promoters' Contribution are set forth in the table below:

Name of Promoter	Number of Equity Shares locked- in <sup>(1)(2)</sup>	Date of allotment/ transfer of Equity Shares and when made fully-paid up	Nature of transaction	Face value per Equity Share (₹)	Issue/ acquisitio n price per Equity Share (₹)	Date up to which the Equity Shares are subject to lock-in	Percentage of the post- Offer paid- up capital (%)
John K. Paul	[•]	[•]	[•]	[•]	[•]	[•]	[•]
Francis K. Paul	[•]	[•]	[•]	[•]	[•]	[•]	[•]
Naveen Philip	[•]	[•]	[•]	[•]	[•]	[•]	[•]
Total	[•]	[•]		[•]	[•]	[•]	[•]

Note: The above details shall be filled up in the Prospectus.

- (iii) Our Promoters have given their consent for inclusion of such number of Equity Shares held by them as disclosed above, constituting 20% of the post-Offer Equity Share capital of our Company as Minimum Promoters' Contribution, subject to lock-in requirements as specified under Regulation 14 of the SEBI ICDR Regulations. Our Promoters have agreed not to sell, transfer, charge, pledge or otherwise encumber in any manner the Minimum Promoters' Contribution from the date of filing this Draft Red Herring Prospectus, until the expiry of the lock-in period specified above, or for such other time as required under the SEBI ICDR Regulations, except as may be permitted, in accordance with the SEBI ICDR Regulations.
- (iv) Our Company undertakes that the Equity Shares that are being locked-in are not and will not be ineligible for computation of Minimum Promoters' Contribution in terms of Regulation 15 of the SEBI ICDR Regulations.

In this connection, our Company confirms the following:

(a) The Equity Shares offered as a part of Minimum Promoters' Contribution do not include Equity Shares acquired in the three immediately preceding years from the date of filing of

<sup>(1)</sup> For a period of 18 months from the date of Allotment.

<sup>(2)</sup> All Equity Shares were fully paid-up at the time of allotment/acquisition.

this Draft Red Herring Prospectus (i) for consideration other than cash and revaluation of assets or capitalisation of intangible assets was involved in such transaction; or (ii) resulting from bonus issue by utilization of revaluation reserves or unrealised profits of our Company or resulted from bonus issue against Equity Shares, which are otherwise ineligible for computation of minimum Promoters' contribution;

- (b) The Minimum Promoters' Contribution does not include any Equity Shares acquired during the immediately preceding one year at a price lower than the price at which the Equity Shares are being offered to the public in the Offer;
- (c) Our Company has not been formed by the conversion of a partnership firm or a limited liability partnership firm into a Company; and
- (d) As on the date of this Draft Red Herring Prospectus, Equity Shares held by our Promoters and forming part of the Minimum Promoters' Contribution are not subject to pledge with any creditor or any other encumbrance.

Additionally, in terms of the Earmarking Agreement, the Promoters have agreed to deposit at least 26% of the issued, subscribed and paid-up equity share capital and voting rights in our Company (on a fully diluted basis) in a separate beneficial ownership account. As on the date of this Draft Red Herring Prospectus, pursuant to the amendment agreement dated September 28, 2023 to the Earmarking Agreement, the earmarking arrangement (including the non-disposal undertaking) has been suspended. In light of the suspension of the earmarking arrangement, instructions have been given to the depository participant for release of the Equity Shares in terms of the non-disposal undertaking. For further details, see "History and Certain Corporate Matters – Shareholders' agreements and other agreements" on page 202.

# (c) Details of Equity Shares locked-in for six months

- (i) In accordance with Regulation 17 of the SEBI ICDR Regulations, the entire pre-Offer Equity Share capital of our Company will be locked-in for a period of six months from the date of Allotment except for (i) the Equity Shares transferred pursuant to the Offer for Sale; and (iii) the Equity Shares held by VCFs or Category I AIF or Category II AIF or FVCI, subject to certain conditions set out in Regulation 17 of the SEBI ICDR Regulations, provided that such Equity Shares will be locked-in for a period of at least six months from the date of purchase by the VCFs or Category I AIF or Category II AIF or FVCI.
- (ii) As required under Regulation 20 of the SEBI ICDR Regulations, our Company shall ensure that the details of the Equity Shares locked-in are recorded by the relevant Depository.

## (d) Lock-in Equity Shares allotted to Anchor Investors

(i) There shall be a lock-in of 90 days on 50% of the Equity Shares allotted to the Anchor Investors from the date of Allotment, and lock-in of 30 days on the remaining 50% of the Equity Shares allotted to the Anchor Investors from the date of Allotment.

# (e) Other lock-in requirements

- (i) The Equity Shares held by our Promoters which are locked-in for a period of six months or 18 months, as applicable, from the date of Allotment may be pledged only with scheduled commercial banks or public financial institutions or Systemically Important NBFCs or housing finance companies, as collateral security for loans granted by such banks or public financial institutions or Systemically Important NBFCs or housing finance companies in terms of Regulation 21 of the SEBI ICDR Regulations, provided that such loans have been granted for the purpose of financing one or more of the objects of the Offer and pledge of the Equity Shares is one of the terms of sanction of such loans. However, the relevant lock-in period shall continue post the invocation of the pledge referenced above, and the relevant transferee shall not be eligible to transfer to the Equity Shares till the relevant lock-in period has expired in terms of the SEBI ICDR Regulations.
- (ii) In terms of Regulation 22 of the SEBI ICDR Regulations, the Equity Shares held by each of our Promoters and locked-in as per Regulation 16 of the SEBI ICDR Regulations, may be transferred to and among our Promoters and/or any members of the Promoter Group or a new promoter or persons in control of our Company, subject to continuation of the lock-in in the hands of the transferee for the remaining period and compliance with the SEBI Takeover Regulations, as applicable, and such transferee shall not be eligible to transfer them till the lock-in period stipulated in the SEBI ICDR Regulations has expired.

(iii) The Equity Shares held by any person other than our Promoters and locked-in for a period of six months from the date of Allotment in the Offer as per Regulation 17 of the SEBI ICDR Regulations, may be transferred to any other person holding the Equity Shares which are locked-in, subject to continuation of the lock-in in the hands of transferees for the remaining period and compliance with the SEBI Takeover Regulations, as applicable.

# 6. Details of Equity Shares held by our Directors, Key Managerial Personnel, Senior Management Personnel, Promoters and members of our Promoter Group

Set out below are details of the Equity Shares held by our Directors, Key Managerial Personnel, Senior Management Personnel and Promoters in our Company. Other than as disclosed below, none of the members of our Promoter Group hold any Equity Shares in our Company.

S.	Name	Number of Equity	Percentage of the pre-Offer	Percentage of the post-Offer						
No.		Shares	Equity Share Capital (%)*	of Equity Share Capital (%)						
Promo	Promoters, Directors and Key Managerial Personnel									
1.	John K. Paul	13,755,625	21.93	[•]						
2.	Francis K. Paul	13,755,625	21.93	[•]						
3.	Naveen Philip	13,755,625	21.93	[•]						
Total	(A)	41,266,875	65.79	[•]						
Senior	Management Personnel									
1.	Somy K Cheruvathoor	130	Negligible	[•]						
2.	Thomas A. Karedan	130	Negligible	[•]						
3.	P. Jayaprakash	130	Negligible	[•]						
4.	Jyothish M.	130	Negligible	[•]						
5.	Subhash K. Ouseph	130	Negligible	[•]						
6.	Alagappan R	130	Negligible	[•]						
Total	(B)	780	Negligible	[•]						
Total	(A+B)	41,267,655	65.79	[•]						

The pre-Offer Equity Share capital (%) has been rounded off up to two decimal places.

## 7. Shareholding Pattern of our Company

The table below presents the shareholding pattern of our Company as on the date of this Draft Red Herring Prospectus.

Category (I)	Category of shareholder (II)		fully paid- up Equity Shares held	of partly paid-up Equity Shares	shares underlying depository receipts	number of shares held (VII) =	Shareholding as a % of total number of shares (calculated as	c	elass of s (E	ecurities X)		shares underlying outstanding convertible	Shareholding as a % assuming full conversion of convertible securities ( as a	locked in shares (XII)	or otherwise encumbered (XIII)#	held in dematerialized form
			(IV)	held (V)	(VI)	(IV)+(V)+ (VI)	per SCRR, 1957) (VIII) as a % of (A+B+C2)		of votin Class: Others	Total	Total as a % of (A+B+ C)	warrants)	percentage of diluted share capital) (XI)= (VII)+(X) As a % of (A+B+C2)	(a) % o tota	total shares	(XIV)
(A)	Promoters and Promoter Group	3	41,266,875	-	-	41,266,875	65.79	41,266,875	-	41,266,875	65.79	-	-		-	41,266,875
	Public Non Promoter- Non Public	149 -	21,454,570	-	-	21,454,570	34.21	21,454,570	-	21,454,570	34.21	-	-			21,454,570
	Shares underlying DRs	-		-	-	_	-	-		-		-	-		-	-
(C2)	Shares held by Employee Trusts		-	-	-	-	-	-	_	-	-	-	-		-	62,721,445
			62,721,445	-	-	62,721,445	100	62,721,445	-	62,721,445	5 100	-	-		-	

In terms of the Earmarking Agreement, the Promoters have agreed to deposit at least 26% of the issued, subscribed and paid-up equity share capital and voting rights in our Company (on a fully diluted basis) in a separate beneficial ownership account. As on the date of this Draft Red Herring Prospectus, pursuant to the amendment agreement dated September 28, 2023 to the Earmarking Agreement, the earmarking arrangement (including the non-disposal undertaking) has been suspended. In light of the suspension of the earmarking arrangement, instructions have been given to the depository participant for release of the Equity Shares in terms of the non-disposal undertaking The Earmarking Agreement shall terminate five days prior to filing of the Red Herring Prospectus. For further details, see "History and Certain Corporate Matters – Shareholders' agreements and other agreements" on page 202.

#### 8. Details of equity shareholding of the major equity Shareholders of our Company

(i) The Shareholders holding more than 1% or more of the pre-Offer paid-up Equity Share capital of the Company and the number of Equity Shares held by them as on the date of this Draft Red Herring Prospectus are set forth in the table below:

Sr. No.	Name of the Shareholder	Number of Equity Shares	Percentage of the pre- Offer Equity Share capital (%)
1.	BanyanTree	21,333,330	34.01
2.	John K. Paul	13,755,625	21.93
3.	Francis K. Paul	13,755,625	21.93
4.	Naveen Philip	13,755,625	21.93
Total		62,600,205	99.80

(ii) The Shareholders who held more than 1% or more of the pre-Offer paid-up Equity Share capital of the Company and the number of Equity Shares held by them 10 days prior to the date of this Draft Red Herring Prospectus are set forth in the table below:

Sr. No.	Name of the Shareholder	Number of Equity Shares	Percentage of the pre- Offer Equity Share capital (%)
1.	BanyanTree	21,333,330	34.01
2.	John K. Paul	13,755,625	21.93
3.	Francis K. Paul	13,755,625	21.93
4.	Naveen Philip	13,755,625	21.93
Total		62,600,205	99.80

(iii) The Shareholders who held more than 1% or more of the pre-Offer paid-up Equity Share capital of our Company and the number of equity shares held by them one year prior to the date of this Draft Red Herring Prospectus are set forth in the table below:

Sr. No.	Name of the Shareholder	Name of the Shareholder Number of equity shares of ₹10			
		each	Equity Share capital (%)		
1.	BanyanTree	4,266,666	34.01		
2.	John K. Paul	2,751,125	21.93		
3.	Francis K. Paul	2,751,125	21.93		
4.	Naveen Philip	2,751,125	21.93		
Total		12,520,041	99.80		

(iv) The Shareholders who held more than 1% or more of the pre-Offer paid-up Equity Share capital of the Company and the number of equity shares held by them two years prior to the date of this Draft Red Herring Prospectus are set forth in the table below:

Sr. No.	Name of the Shareholder	Number of equity shares of ₹10	Percentage of the pre- Offer		
		each	Equity Share capital (%)		
1.	BanyanTree	4,266,666	34.01		
2.	John K. Paul	2,751,125	21.93		
3.	Francis K. Paul	2,751,125	21.93		
4.	Naveen Philip	2,751,125	21.93		
Total		12,520,041	99.80		

- 9. None of the BRLMs or their respective associates (as defined under the SEBI Merchant Bankers Regulations) hold any Equity Shares in our Company as on the date of this Draft Red Herring Prospectus.
- 10. There are no partly paid-up Equity Shares as on the date of this Draft Red Herring Prospectus and all Equity Shares issued pursuant to the Offer will be fully paid-up at the time of Allotment.
- 11. Other than as disclosed in "- *Share Capital History of our Company*" on page 71, our Company has not made any public, bonus or rights issue of any kind or class of securities since its incorporation.
- 12. No person connected with the Offer, including, but not limited to the BRLMs, the members of the Syndicate, our Company, the Promoters, Selling Shareholder, our Directors, or the members of the Promoter Group, shall offer or make payment of any incentive, direct or indirect, in the nature of discount, commission and allowance, except for fees or commission for services rendered in relation to the Offer, in any manner, whether in cash or kind or services or otherwise, to any Bidder for making a Bid.
- 13. None of our Promoters, members of our Promoter Group, our Directors and their respective relatives have purchased, acquired or sold any securities of our Company during the period of six months immediately preceding the date of filing of this Draft Red Herring Prospectus with SEBI.

- 14. As on the date of this Draft Red Herring Prospectus, all Equity Shares held by our Promoters are held in dematerialized form.
- 15. As of the date of the filing of this Draft Red Herring Prospectus, the total number of our Shareholders is 152.
- 16. Our Company shall ensure that there shall be only one denomination of the Equity Shares, unless otherwise permitted by law.
- 17. Our Company, our Directors and the BRLMs have not made any or entered into any buy-back arrangements for purchase of Equity Shares being offered through the Offer.
- 18. Except for the allotment of Equity Shares pursuant to the Fresh Issue and the Pre-IPO Placement, there will be no further issue of Equity Shares whether by way of issue of bonus shares, rights issue, preferential issue or any other manner during the period commencing from the date of filing of this Draft Red Herring Prospectus until the listing of the Equity Shares on the Stock Exchanges pursuant to the Offer or all application moneys have been refunded to the Anchor Investors, or the application moneys are unblocked in the ASBA Accounts on account of non-listing, undersubscription etc., as the case may be, this is in the event there is a failure of the Offer.
- 19. Except for the allotment of Equity Shares pursuant to the Fresh Issue, our Company presently does not intend or propose to alter its capital structure for a period of six months from the Bid/Offer Opening Date, by way of split or consolidation of the denomination of Equity Shares or further issue of Equity Shares (including issue of securities convertible into or exchangeable, directly or indirectly for Equity Shares) whether on a preferential basis or by way of issue of bonus shares or on a rights basis or by way of further public issue of Equity Shares or qualified institutions placements or otherwise.
- 20. There have been no financing arrangements whereby, our Promoters, members of the Promoter Group, our Directors, and their respective relatives have financed the purchase by any other person of securities of our Company other than in the normal course of the business of the financing entity, during a period of six months preceding the date of filing of this Draft Red Herring Prospectus.
- 21. Our Company shall ensure that any transactions in the Equity Shares by our Promoters and our Promoter Group during the period between the date of filing of this Draft Red Herring Prospectus and the date of closure of the Offer shall be reported to the Stock Exchanges within 24 hours of the transactions.
- 22. Our Company does not have any employee stock option or employee stock purchase schemes and there are no outstanding convertible securities or any other warrant, option or right to convert debenture, loan or other instrument which would entitle any person any option to receive Equity Shares, as on the date of this Draft Red Herring Prospectus.
- As on the date of this Draft Red Herring Prospectus, none of the Equity Shares held by the members of the Promoter Group or being offered for sale through the Offer for Sale are pledged or otherwise encumbered.
- 24. None of our Promoters and members of our Promoter Group will submit Bids or otherwise participate in the Offer.

#### **OBJECTS OF THE OFFER**

The Offer comprises the Fresh Issue and the Offer for Sale.

#### Offer for Sale

The Selling Shareholder will be entitled to the proceeds of the Offer for Sale after deducting its proportion of Offer related expenses and relevant taxes thereon. Our Company will not receive any proceeds from the Offer for Sale by the Selling Shareholder and the proceeds received from the Offer for Sale will not form part of the Net Proceeds.

#### **Objects of the Fresh Issue**

Our Company proposes to utilise the Net Proceeds towards funding the following objects:

- Repayment and/or pre-payment, in full or part, of certain borrowings, availed by our Company and certain of our Subsidiaries, namely, VMPL, PAWL, PMMIL, KGPL, KCPL and PMPL; and
- 2. General corporate purposes.

(collectively, referred to herein as the "Objects").

In addition, our Company expects to receive the benefits of listing of the Equity Shares on the Stock Exchanges which, we believe, will result in the enhancement of our Company's brand name and creation of a public market for our Equity Shares in India.

The main objects clause as set out in the Memorandum of Association of our Company, and in the memorandum of association of our Subsidiaries, VMPL, PAWL, PMMIL, KGPL, KCPL and PMPL, enables our Company and such Subsidiaries, to undertake its existing activities and the activities for which funds are being raised by our Company through the Fresh Issue. Further, the loans availed by our Company and certain of our Subsidiaries, VMPL, PAWL, PMMIL, KGPL, KCPL and PMPL, which are proposed to be repaid or prepaid from the Net Proceeds, are for activities carried out as enabled by the objects clause of the respective memorandum of association of the Company and such Subsidiaries.

#### **Net Proceeds**

The details of the proceeds of the Fresh Issue are summarised in the table below:

(in ₹ million)

Particulars Particulars	Estimated Amount
Gross Proceeds from the Fresh Issue	2,500.00
(Less) Offer related expenses in relation to the Fresh Issue <sup>(1)(2)</sup>	[•]
Net Proceeds <sup>(1)(2)</sup>	[•]

- (1) For details with respect to sharing of fees and expenses amongst our Company and the Selling Shareholder, see "- Offer expenses" on page 105. To be finalised upon determination of the Offer Price and updated in the Prospectus prior to filing with the RoC. The amount shall not exceed 25% of the Net Proceeds.
- (2) Our Company and the Selling Shareholder in consultation with the Book Running Lead Managers, may consider a Pre-IPO Placement. If the Pre-IPO Placement is completed, the Fresh Issue will be reduced to the extent of such Pre-IPO Placement, subject to the Offer constituting at least [●]% of the post-Offer paid-up Equity Share capital of our Company. Upon allotment of Equity Shares issued pursuant to the Pre-IPO Placement and after compliance with requirements prescribed under the Companies Act, our Company shall utilise the proceeds from such Pre-IPO Placement towards one or more of the Objects. On utilization of proceeds from the Pre-IPO Placement (if any) prior to the completion of the Offer, our Company shall appropriately intimate the subscribers to the Pre-IPO Placement that there is no guarantee that our Company may proceed with the Offer or the Offer may be successful and will result into listing of the Equity Shares on the Stock Exchanges. Further, relevant disclosures in relation to such intimation to the subscribers to the Pre-IPO Placement (if any) shall be appropriately made in the relevant sections of the Red Herring Prospectus and Prospectus.

#### Requirement of Funds, Schedule of Implementation and Utilisation of Net Proceeds

The proposed utilisation of the Net Proceeds is set forth in the table below:

(in ₹ million)

Particulars Particulars	Amount	
Repayment and/or pre-payment, in full or part, of certain borrowings, availed by our Company and	1,920.00	
certain of our Subsidiaries, namely, VMPL, PAWL, PMMIL, KGPL, KCPL and PMPL		
General corporate purposes <sup>(1)</sup>	[•]	
Total Net Proceeds	[•]	

To be finalised upon determination of the Offer Price and updated in the Prospectus prior to filing with the RoC. The amount shall not exceed 25% of the Net Proceeds.

## Utilisation of Net Proceeds

We propose to deploy the Net Proceeds for the aforesaid purposes in accordance with the estimated schedule of implementation and deployment of funds set forth in the table below:

Particulars	<b>Estimated utilisation</b>	Estimated schedule of	Estimated schedule of
	from Net Proceeds(1)	deployment of Net	deployment of Net
		Proceeds in FY 2024	Proceeds in FY 2025
Repayment and/or prepayment, in full or part, of certain	1,920.00	576.00	1,344.00
borrowings, availed by our Company and certain of our			
Subsidiaries, namely, VMPL, PAWL, PMMIL, KGPL,			
KCPL and PMPL			
General corporate purposes <sup>(1) (2)</sup>	[•]	[•]	[•]
<b>Total Net Proceeds</b>	[•]	[•]	[•]

To be finalised upon determination of the Offer Price and updated in the Prospectus prior to filing with the RoC.

In the event of the estimated utilisation of the Net Proceeds in a scheduled Financial Year being not undertaken in its entirety, the remaining Net Proceeds shall be utilised in subsequent Financial Year, as may be decided by our Company, in accordance with applicable laws. Further, if the Net Proceeds are not completely utilised for the objects during the respective periods stated above due to factors such as (i) economic and business conditions; (ii) timely completion of the Offer; (iii) market conditions outside the control of our Company; and (iv) any other commercial considerations, the remaining Net Proceeds shall be utilised (in part or full) in subsequent periods as may be determined by our Company, in accordance with applicable laws.

The deployment of funds indicated above is based on management estimates, current circumstances of our business and prevailing market conditions, which are subject to change. The deployment of funds described herein has not been appraised by any bank or financial institution or any other independent agency. We may have to revise our funding requirements and deployment from time to time, on account of variety of factors such as our financial condition, business and strategy, including external factors such as market conditions, competitive environment, interest or exchange rate fluctuations and finance charges, which may not be within the control of the management of our Company or our Subsidiaries. This may entail rescheduling and revising the schedule of the planned repayment/ pre-payment of loans at the discretion of the management of our Company in accordance with applicable law. For further details, see "Risk Factors – We cannot assure you that the deployment of the Net Proceeds in the manner intended by us will result in an increase in the value of your investment" on page 44.

In case of any increase in the actual utilisation of funds earmarked for the Objects, such additional funds for a particular activity will be met by way of means available to our Company and Subsidiaries including from internal accruals. If the actual utilisation towards repayment/ pre-payment of loans is lower than the proposed deployment, such balance will be used from general corporate purposes, subject to applicable law. In case of a shortfall in raising requisite capital from the Net Proceeds towards meeting the Objects, we may explore a range of options including utilising our internal accruals. We believe that such alternate arrangements would be available to fund any such shortfalls.

#### **Means of Finance**

As the entire requirement of funds for the Objects of the Fresh Issue are proposed to be met from the Net Proceeds, we confirm that there is no requirement to make firm arrangements of finance towards at least 75% of the stated means of finance through verifiable means, excluding the amount to be raised through the Fresh Issue. Accordingly, we are in compliance with the requirements prescribed under Paragraph 9(C)(1) of Part A of Schedule VI and Regulation 7(1)(e) of the SEBI ICDR Regulations.

## **Details of the Objects**

A. Repayment and/or pre-payment, in full or part, of certain borrowings, availed by our Company and certain of our Subsidiaries, VMPL, PAWL, PMMIL, KGPL, KCPL and PMPL

Our Company and certain of our Subsidiaries, namely, VMPL, PAWL, PMMIL, KGPL, KCPL and PMPL, have entered into various financing arrangements with banks and financial institutions, which include borrowings in the form of secured loans, unsecured loans, long term facilities and short-term facilities. For a summary of these debt financing arrangements including the terms and conditions, see section "*Financial Indebtedness*" on page 337. As at July 31, 2023, the amount outstanding under our fund based and non-fund based working capital and term loan facilities was ₹6.836.72 million on a consolidated basis.

Our Company intends to utilize ₹1,920.00 million of Net Proceeds towards full or partial repayment or pre-payment of certain borrowings, availed by our Company and certain of our Subsidiaries, VMPL, PAWL, PMMIL, KGPL, KCPL and PMPL. We believe that such repayment/ pre-payment will help reduce the outstanding indebtedness and debt servicing costs and enable utilization of the internal accruals for further investment in the business growth and expansion. In addition, we believe that this would improve the ability to raise further resources in the future to fund the potential business development opportunities.

The selection of borrowings proposed to be repaid or pre-paid amongst our facilities availed will be based on various factors, including (i) any conditions attached to the borrowings restricting our ability to pre-pay/ repay the borrowings and time taken to fulfil, or obtain waivers for fulfilment of, such conditions, (ii) receipt of consents for pre-payment from the respective lenders, (iii) terms and conditions of such consents and waivers, (iv) levy of any pre-payment penalties and the quantum thereof, (vi) other commercial considerations including, among others, the interest rate on

<sup>(2)</sup> The amount shall not exceed 25% of the Net Proceeds.

the loan facility, the amount of the loan outstanding and the remaining tenor of the loan, (vii) ease of operation of the facility and (viii) provisions of any laws, rules and regulations governing such borrowings.

Payment of any pre-payment penalties, if any, shall be made out of Net Proceeds. In the event that Net Proceeds are insufficient for the said payment of pre-payment penalty, such payment shall be made from the internal accruals of our Company and/or Subsidiaries. We may also be required to provide notice to some of our lenders prior to repayment/pre-payment.

The following table provides details of certain borrowings, availed by our Company and certain of our Subsidiaries, VMPL, PAWL, PMMIL, KGPL, KCPL and PMPL out of which any or all of the term loans and may be repaid/prepaid from Net Proceeds, without any obligation to any particular bank/ financial institution:

Sr.	Name of the Lender	Nature of the loan	Purpose of the loan	Amount	<b>Amount Outstanding</b>	Repayment	Interest Rate	Pre-payment penalty <sup>(2)</sup>
No.		was availed (1)	•	sanctioned (in ₹ million)		date/schedule <sup>(1)</sup>	as at July 31, 2023 (%) <sup>(1)</sup>	
Company								
1.	Federal Bank Limited	Term loan for projects	Capital expenditure	400.00	202.78	August 30, 2026	10.05%	Nil
2.	Federal Bank Limited	Term loan for projects	Capital expenditure	147.64	135.14	March 29, 2027	9.50%	Nil
3.	Federal Bank Limited	Term loan –ECLGS	Working capital term loans	110.00	71.17	December 5, 2026	9.00%	Nil
4.	Federal Bank Limited	Term loan -ECLGS	Working capital term loans	55.00	55.00	March 29, 2029	9.20%	Nil
5.	State Bank of India	Term loan -ECLGS	Working capital term loans	119.00	79.21	March 28, 2026	9.25%	Nil
6.	State Bank of India	Term loan –ECLGS	Working capital term loans	60.10	59.99	November 29, 2027	9.05%	Nil
7.	Axis Bank Limited	Term loan –ECLGS	Working capital term loans	88.90	57.41	March 28, 2026	9.25%	Nil
8.	IndusInd Bank Limited	Term loan -ECLGS	Working capital term loans	29.45	19.57	March 20, 2026	9.25%	Nil
9.	YES Bank Limited	Term loan –ECLGS	Working capital term loans	39.41	30.13	June 15, 2026	9.25%	Nil
10.	Federal Bank Limited	Inventory funding	Working capital loans	90.00	87.18	75 days tranche	8.70%	Nil
11.	IndusInd Bank Limited	Inventory funding	Working capital loans	150.00		60 days tranche	8.77%	2% of the sanctioned limit
12.	ICICI Bank Limited*	Inventory funding	Working capital loans	650.00	568.22	60 days tranche	9.60%	2% of the sanctioned limit
Sub To	otal (A)			1,939.50	1,513.99			
PMMI.	L			,	,			
13.	Bank of Baroda	Term loan -ECLGS	Working capital term loans	14.98	9.54	February 9, 2026	9.25%	Nil
14.	Bank of Baroda	Term loan -ECLGS	Working capital term loans	30.00	30.00	December 10, 2026	9.00%	Nil
15.	State Bank of India	Term loan -ECLGS	Working capital term loans	18.80	11.45	February 15, 2026	9.25%	Nil
16.	State Bank of India	Term loan -ECLGS	Working capital term loans	18.50	18.50	December 10, 2027	9.25%	Nil
17.	Axis Bank Limited	Term loan -ECLGS	Working capital term loans	10.50	6.69	February 25, 2026	9.25%	Nil
18.	Kotak Mahindra Bank Limited	Term loan -ECLGS	Working capital term loans	14.50	11.69		9.10%	Nil
19.	Federal Bank Limited	Inventory funding	Working capital loans	250.00	183.05	60 days tranche	8.75%	Nil
20.	Standard Chartered Bank	Inventory funding	Working capital loans	80.00	69.45	60 days tranche	8.75%	Nil
21.	TATA Capital Finance Services Limited	Inventory funding	Working capital loans	120.00	49.86	105 days tranche	9.80%	4% of the sanction limit
22.	TATA Motors Finance Solutions Limited	Inventory funding	Working capital loans	300.00	185.01	60 days tranche	9.05%	Nil
23.	YES Bank Limited	Inventory funding	Working capital loans	100.00	44.55	60 days tranche	9.25%	Nil
Sub To	otal (B)			957.28	619.78	_		
<b>PMPL</b>								
24.	Federal Bank Limited	Term loan for projects	Capital expenditure	40.00	8.33			Nil
25.	State Bank of India	Term loan for projects	Capital expenditure	25.00	12.85	March 1, 2026	9.90%	Nil
26.	Federal Bank Limited	Term loan -ECLGS	Working capital term loans	19.50	8.78	October 28, 2024	9.25%	Nil
27.	Federal Bank Limited	Term loan -ECLGS	Working capital term loans	9.80	9.80	February 28, 2025	9.25%	Nil
28.	ICICI Bank Limited*	Term loan -ECLGS	Working capital term loans	11.60	6.12	February 28, 2025	9.25%	Nil
29.	Kotak Mahindra Bank Limited	Term loan	Capital expenditure	27.00		May 20, 2028	9.75%	2% on the outstanding balance
30.	Kotak Mahindra Bank Limited	Term loan	Capital expenditure	110.00	47.47	May 25, 2028	9.75%	2% on the outstanding balance
31.	Federal Bank Limited	Inventory funding	Working capital loans	110.00	12.41	60 days tranche	9.60%	Nil
32.	Karur Vysya Bank	Inventory funding	Working capital loans	300.00	138.58		9.30%	3% of the sanction limit
	otal (C)			652.90	264.98			
VMPL								
33.	Kotak Mahindra Prime Limited	Inventory funding	Working capital loans	7.00	2.17	90 days tranche	8.95%	Nil
34.	Kotak Mahindra Prime Limited		Working capital loans	140.00		90 days tranche	8.65%	Nil

Sr. No.	Name of the Lender	Nature of the loan was availed (1)	Purpose of the loan	Amount sanctioned (in	Amount Outstanding as at July 31, 2023 (in	Repayment date/schedule <sup>(1)</sup>	Interest Rate as at July 31,	Pre-payment penalty <sup>(2)</sup>
140.		was availed		₹ million)	₹ million)	uate/schedule	$2023 \ (\%)^{(1)}$	
35.	Kotak Mahindra Bank Limited	Term loan -ECLGS	Working capital term loans	40.00	27.75	July 21, 2025	9.10%	Nil
Sub To	otal (D)			187.00	53.62			
PAWL								
36.	Kotak Mahindra Bank Limited	Term loan -ECLGS	Working capital term loans	21.40	15.63	August 10, 2025	9.25%	Nil
37.	Kotak Mahindra Bank Limited	Term loan for projects	Capital expenditure	40.00	21.27	March 10, 2026	10.10%	2% on the outstanding balance
38.	Kotak Mahindra Bank Limited	Term loan for projects	Capital expenditure	27.15		March 10, 2026	10.10%	2% on the outstanding balance
39.	Kotak Mahindra Bank Limited	Term loan for projects	Capital expenditure	9.35		November 10, 2027		2% on the outstanding balance
40.	Kotak Mahindra Bank Limited	Term loan for projects	Capital expenditure	10.44		November 10, 2027		2% on the outstanding balance
41.	Axis Bank Limited	Term loan -ECLGS	Working capital term loans	19.70	9.22	March 8, 2025	9.25%	Nil
42.	ICICI Bank Limited*	Term loan -ECLGS	Working capital term loans	14.20	7.89	May 8, 2025	9.25%	Nil
43.	ICICI Bank Limited*	Inventory funding	Working capital loans	235.00	65.80	90 days tranche	8.75%	2% of the sanctioned limit
44.	Kotak Mahindra Bank Limited	Inventory funding	Working capital loans	30.00	0.11	60 days tranche	9.25%	2% of the sanction limit
Sub Total (E)			407.24	152.05				
<b>KGPL</b>								
45.	Kotak Mahindra Bank Limited	Term loan for projects	Capital expenditure	17.50		July 25, 2027		2% on the outstanding balance
46.	State Bank of India	Inventory funding	Working capital loans	40.00	37.23	60 days tranche	9.70%	Nil
Sub Total (F)			57.50	49.33				
<b>KCPL</b>	KCPL							
47.	Kotak Mahindra Bank Limited	Term loan for projects	Capital expenditure	40.00	28.24	July 25, 2027	10.45%	2% on the outstanding balance
48.	Karur Vysya Bank	Inventory funding	Working capital loans	50.00	40.75	60 days tranche	9.00%	3% of the sanction limit
	Sub Total (G)			90.00	68.99			
Total (A) + (B) + (C) + (D) + (E) + (F) + (G)		111 0 1 1 2	4,291.41	2,722.73			0 2022 P.C.N.P.: # C. Cl	

<sup>(1)</sup> Our Statutory Auditors have confirmed that the above borrowings availed by our Company have been utilised for the purpose for which they were availed pursuant to certificate dated September 28, 2023, R.G.N.Price & Co, Chartered Accountants, statutory auditors of VMPL, PMMIL, KGPL, KCPL and PMPL have confirmed that the above borrowings availed by VMPL, PMMIL, KGPL, KCPL and PMPL have been utilised for the purpose for which they were availed pursuant to certificates dated September 28, 2023 each, and A.S. Narayanamoorthy, Chartered Accountant, statutory auditor of PAWL have confirmed that the above borrowings availed by PAWL have been utilised for the purpose for which they were availed pursuant to certificate dated September 28, 2023.

<sup>\*</sup> ICICI Securities Limited, one of the BRLMs to the Offer, is affiliated to ICICI Bank Limited, who we propose to repay out of the Net Proceeds. Please see "Risk Factor- A portion of the Net Proceeds may be utilized for repayment or pre-payment of loans taken from ICICI Bank Limited which is an affiliate of our Book Running Lead Manager, ICICI Securities Limited" on page 45.

To the extent the Net Proceeds of the Offer are utilized to repay/pre-pay any of the loans availed by certain of our Subsidiaries, VMPL, PAWL, PMMIL, KGPL, KCPL and PMPL, we shall be deploying the Net Proceeds in the relevant Subsidiaries in the form of equity and /or debt or a combination thereof or in any other manner as may be mutually decided. The proportion of deployment in equity and /or debt has not been finalized as on the date of this Draft Red Herring Prospectus.

Given the nature of these borrowings and the terms of repayment/ pre-payment, the aggregate outstanding loan amounts may vary from time to time. In addition to the above, we may, from time to time, enter into further financing arrangements and draw down funds thereunder. In such cases or in case any of the above loans are repaid/ pre-paid or further drawn-down prior to the completion of the Offer, we may utilize Net Proceeds towards repayment/ pre-payment of such additional indebtedness.

To the extent our Company and/or Subsidiaries are unable to utilise any portion of the Net Proceeds towards the aforementioned objects of the Offer, as per the estimated schedule of deployment specified above, our Company shall deploy the Net Proceeds in the subsequent fiscals towards the aforementioned objects.

## B. General corporate purposes

Our Company proposes to deploy the balance Net Proceeds aggregating to ₹[•] million, towards general corporate purposes, subject to such utilisation not exceeding 25% of the Net Proceeds, in compliance with Regulation 7(2) of the SEBI ICDR Regulations. The general corporate purposes for which our Company proposes to utilise Net Proceeds include meeting expenses incurred towards any strategic initiatives, partnerships, tie-ups, joint ventures or acquisitions, investment in our Subsidiaries, long term or short term working capital requirements, meeting exigencies and expenses incurred by our Company in the ordinary course of business. In addition to the above, our Company may utilise the Net Proceeds towards other expenditure (in the ordinary course of business) considered expedient and as approved periodically by the Board or a duly constituted committee thereof, subject to compliance with applicable law, including the necessary provisions of the Companies Act. The quantum of utilisation of funds towards each of the above purposes will be determined by our Board, based on the amount actually available under this head and the business requirements of our Company, from time to time. Our Company's management, in accordance with the policies of the Board, shall have flexibility in utilising surplus amounts, if any. In the event that we are unable to utilise the entire amount that we have currently estimated for use out of Net Proceeds in a Financial Year, we will utilise such unutilised amount in the next Financial Year.

## Offer expenses

The total expenses of the Offer are estimated to be approximately ₹[•] million. Other than listing fees for the Offer, all costs, fees and expenses with respect to the Offer will be shared amongst our Company and the Selling Shareholder, in proportion of the proceeds received for the Fresh Issue and the Offered Shares, as may be applicable. Upon successful completion of the Offer and the receipt of listing and trading approvals from the Stock Exchanges, a list and bifurcation of all fees and expenses (along with relevant documents and backups) in relation to the Offer shall be shared by our Company with the Selling Shareholder. Based on the list, the payment of all fees and expenses shall be made directly from the Public Offer Account. Any expenses paid by our Company on behalf of the Selling Shareholder in the first instance will be reimbursed to our Company, directly from the Public Offer Account. Appropriate details in this regard shall be included in the Cash Escrow and Sponsor Bank Agreement.

The Selling Shareholder shall reimburse our Company for the expenses incurred by our Company in relation to their respective Equity Shares offered in the Offer for Sale.

The break-up for the estimated Offer expenses are as follows:

Activity	Estimated expenses <sup>(1)</sup> (₹ in million)	As a % of the total estimated Offer expenses <sup>(1)</sup>	As a % of the total Offer size <sup>(1)</sup>
BRLMs fees and commissions (including underwriting commission, brokerage and selling commission)	[•]	[•]	[•]
Commission/ processing fee for SCSBs and Bankers to the Offer and fees payable to the Sponsor Bank(s) for Bids made by UPI Bidders. Brokerage, selling commission and bidding charges for Members of the Syndicate, Registered Brokers, RTAs and CDPs <sup>(2)(3)(4)(5)</sup>		[•]	[•]
Fees payable to the Registrar to the Offer Fees payable to advisors and consultants to the Offer:	[•]	[•]	[•]
- Auditors	[•]	[•]	[•]
<ul> <li>Independent Chartered Accountant</li> <li>Industry expert</li> <li>Fee payable to legal counsel</li> </ul>	[•] [•]	[•] [•]	[•] [•]
Others	[ ا	[4]	[4]

Activity	Estimated expenses <sup>(1)</sup> (₹ in million)	As a % of the total estimated Offer expenses <sup>(1)</sup>	As a % of the total Offer size <sup>(1)</sup>
- Listing fees, SEBI filing fees, upload fees, BSE and NSE processing fees, book building software fees and other regulatory expenses		[•]	[•]
- Printing and stationery	[•]	[•]	[•]
- Advertising and marketing expenses	[•]	[•]	[•]
- Miscellaneous	[•]	[•]	[•]
<b>Total estimated Offer expenses</b>	[•]	[•]	[•]

Amounts will be finalised and incorporated in the Prospectus upon determination of the Offer Price and such amount shall also include any previous expenses incurred by our Company and the Selling Shareholder in connection with the draft red herring prospectus filed in 2021, and such Offer expenses shall be borne by our Company and the Selling Shareholder, in accordance with applicable law.

Selling commission payable to the SCSBs on the portion for RIBs, Non-Institutional Bidders and Eligible Employees Bidding in the Employee Reservation Portion, which are directly procured and uploaded by the SCSBs, would be as follows:

Portion for RIB*	[●]% of the Amount Allotted* (plus applicable taxes)
Portion for Non-Institutional Bidders*	$[\bullet]$ % of the Amount Allotted* (plus applicable taxes)
Portion for Eligible Employees*	[●]% of the Amount Allotted (plus applicable taxes)

Amount Allotted is the product of the number of Equity Shares Allotted and the Offer Price

(3) No additional uploading / processing fees shall be payable by our Company and the Selling Shareholder to the SCSBs on the Bid cum Application Forms directly procured by them.

The selling commission and bidding charges payable to Registered Brokers, the RTAs and CDPs will be determined on the basis of the bidding terminal ID as captured in the Bid book of BSE or NSE.

Processing fees payable to the SCSBs on the portion for RIBs, Non-Institutional Bidders and Eligible Employees which are procured by the Members of the Syndicate/Sub-Syndicate/Registered Broker/RTAs/ CDPs and submitted to SCSB for blocking, would be as follows:

Portion for RIBs	₹ [•] per valid Bid cum Application Form (plus applicable taxes)
Portion for Non-Institutional Bidders	₹ [•] per valid Bid cum Application Form (plus applicable taxes)
Portion for Eligible Employees*	₹ [•] per valid Bid cum Application Form (plus applicable taxes)

The Selling commission payable to the Syndicate / sub-Syndicate Members will be determined on the basis of the application form number / series, provided that the application is also bid by the respective Syndicate / sub-Syndicate Member. For clarification, if a Syndicate ASBA application on the application form number / series of a Syndicate / sub-Syndicate Member, is bid by an SCSB, the Selling Commission will be payable to the SCSB and not the Syndicate / sub-Syndicate Member.

(4) The uploading charges/processing fees for applications made by UPI Bidders would be as follows:

Members of the Syndicate / RTAs	s / CDPs / ₹ [•] per valid Bid cum Application Form* (plus applicable taxes)
Registered Brokers	
Sponsor Bank(s)	₹ [•] per valid Bid cum Application Form* (plus applicable taxes)
	The Sponsor Bank(s) shall be responsible for making payments to the third parties such as remitter bank
	NCPI and such other parties as required in connection with the performance of its duties under the SEB.
	circulars, the Syndicate Agreement and other applicable laws.

For each valid application.

All such commissions and processing fees set out above shall be paid as per the timelines in terms of the Syndicate Agreement and Cash Escrow and Sponsor Bank Agreement.

The processing fees for applications made by UPI Bidders may be released to the remitter banks (SCSBs) only after such banks provide a written confirmation in compliance with SEBI Circular No: SEBI/HO/CFD/DIL2/P/CIR/2021/570 dated June 2, 2021 read with SEBI Circular No: SEBI/HO/CFD/DIL2/CIR/P/2021/2480/1/M dated March 16, 2021 and SEBI Circular No: SEBI/HO/CFD/DIL2/CIR/P/2022/51 dated April 20, 2022 and SEBI Circular No. SEBI/HO/CFD/DIL2/P/CIR/2022/75 dated May 30, 2022.

(5) Selling commission on the portion for RIBs, Non-Institutional Bidders and Eligible Employees which are procured by Members of the Syndicate (including their sub-Syndicate Members). Registered Brokers, RTAs and CDPs would be as follows:

their sub bytalicale inembers), Registered Brokers, KITIS and EDI's would be as jouons.				
Portion for RIBs*	[●]% of the Amount Allotted* (plus applicable taxes)			
Portion for Non-Institutional Bidders*	[●]% of the Amount Allotted* (plus applicable taxes)			
Portion for Fligible Employees*	[•1% of the Amount Allotted* (plus applicable taxes)			

Amount Allotted is the product of the number of Equity Shares Allotted and the Offer Price.

# **Interim use of Net Proceeds**

Our Company, in accordance with the policies established by the Board from time to time, will have flexibility to deploy the Net Proceeds. Pending utilisation for the purposes described above, our Company will deposit the Net Proceeds only with one or more scheduled commercial banks included in Second Schedule of Reserve Bank of India Act, 1934 as may be approved by our Board or IPO Committee. In accordance with Section 27 of the Companies Act, 2013, our Company confirms that it shall not use the Net Proceeds for buying, trading or otherwise dealing in the equity shares of any other listed company or for any investment in equity markets.

## **Bridge financing facilities**

Our Company has not raised any bridge loans from any bank or financial institution as on the date of this Draft Red Herring Prospectus, which are proposed to be repaid from the Net Proceeds.

# **Monitoring of Utilisation of Funds**

Our Company will appoint a monitoring agency for monitoring the utilisation of the Net Proceeds, in accordance with Regulation 41 of the SEBI ICDR Regulations. Our Audit Committee and the monitoring agency will monitor the utilisation of the Net Proceeds, and submit the report required under Regulation 41(2) of the SEBI ICDR Regulations.

Our Company will disclose the utilisation of the Net Proceeds under a separate head in our balance sheet along with the relevant details, for all such amounts that have not been utilised. Our Company will indicate investments, if any, of unutilised Net

Proceeds in the balance sheet of our Company for the relevant fiscals subsequent to receipt of listing and trading approvals from the Stock Exchanges.

Pursuant to Regulations 18(3) and 32(3) of the Listing Regulations, our Company shall, on a quarterly basis, disclose to the Audit Committee the uses and applications of the Net Proceeds. The Audit Committee shall make recommendations to our Board for further action, if appropriate. On an annual basis, our Company shall prepare a statement of funds utilised for purposes other than those stated in this Draft Red Herring Prospectus and place it before the Audit Committee and make other disclosures as may be required until such time as the Net Proceeds remain unutilised. Such disclosure shall be made only until such time that all the Net Proceeds have been utilised in full. The statement shall be certified by the Statutory Auditors of our Company.

Furthermore, in accordance with Regulation 32(1) of the SEBI Listing Regulations, our Company shall furnish to the Stock Exchanges on a quarterly basis, a statement indicating (i) deviations, if any, in the actual utilisation of the Net Proceeds from the objects of the Fresh Issue as stated above; and (ii) details of category wise variations in the actual utilisation of the proceeds of the Fresh Issue from the objects of the Fresh Issue as stated above. This information will also be published in newspapers simultaneously with the interim or annual financial results and explanation for such variation (if any) will be included in our Director's report, after placing the same before the Audit Committee.

## Variation in Objects

In accordance with Sections 13(8) and 27 of the Companies Act and applicable rules, our Company shall not vary the Objects of the Fresh Issue without our Company being authorised to do so by the Shareholders by way of a special resolution. In addition, the notice issued to the Shareholders in relation to the passing of such special resolution ("Shareholders' Meeting Notice") shall specify the prescribed details as required under the Companies Act and applicable rules. The Shareholders' Meeting Notice shall simultaneously be published in the newspapers, one in English and one in Malyalam, being the vernacular language of the jurisdiction where the Registered and Corporate Office is situated in accordance with the Companies Act and applicable rules. Our Promoters or controlling shareholders will be required to provide an exit opportunity to such Shareholders who do not agree to the proposal to vary the objects, at such price, and in such manner and in accordance with such terms and conditions as given under the Companies Act, 2013 and provisions of Regulation 59 and Schedule XX of the SEBI ICDR Regulations.

## **Appraising Entity**

None of the objects of the Offer for which the Net Proceeds will be utilised have been appraised by any bank/financial institution.

# **Other Confirmations**

No part of the Net Proceeds will be paid by us as consideration to our Promoters, the Promoter Group, the Directors, Key Managerial Personnel and Senior Management Personnel.

Our Company has not entered into and is not planning to enter into any arrangement/agreements with the Promoters, the Promoter Group, Directors, Key Managerial Personnel and Senior Management Personnel in relation to the utilisation of the Net Proceeds. Further there is no existing or anticipated interest of such individuals and entities in the objects of the Fresh Issue as set out above.

#### BASIS FOR OFFER PRICE

The Price Band and the Offer Price will be determined by our Company and the Selling Shareholder in consultation with the BRLMs, on the basis of assessment of market demand for the Equity Shares offered through the Book Building Process and on the basis of quantitative and qualitative factors as described below. The face value of the Equity Shares is ₹2 each and the Offer Price is [•] times the Floor Price and [•] times the Cap Price, and Floor Price is [•] times the face value and the Cap Price is [•] times the face value. Investors should also see "Risk Factors", "Summary of Restated Financial Information", "Summary of Pro Forma Financial Information", "Our Business", "Restated Financial Information", "Pro Forma Financial Information" and "Management's Discussion and Analysis of Financial Condition and Results of Operations" on pages 26, 57, 61, 161, 231, 299 and 312, respectively, to have an informed view before making an investment decision.

#### **Qualitative Factors**

Some of the qualitative factors and our strengths which form the basis for computing the Offer Price are as follows:

- Long standing presence in the automobile industry and well-established relationships with leading OEMs;
- Penetration in markets in which we operate complemented by innovative marketing strategies;
- Fully integrated business model leading to business stability and higher margin;
- Proven ability to identify and capture inorganic as well as organic growth opportunities;
- Consistent track record of profitable financial performance and increasing growth; and
- Experienced promoters and management team.

For details, see "Our Business - Strengths" on page 164.

#### **Ouantitative Factors**

Some of the information presented below relating to our Company is derived from the Restated Financial Information. For details, see "Restated Financial Information" and "Other Financial Information" on pages 231 and 309, respectively.

Pursuant to a resolution passed by our Board on August 31, 2023 and a resolution passed by the Shareholders on September 8, 2023, each equity share of face value of ₹10 each has been sub-divided into 5 Equity Shares of face value of ₹2 each. Accordingly, the authorised share capital of our Company was sub-divided from 15,000,000 equity shares of face value of ₹10 each to 75,000,000 Equity Shares of face value of ₹2 each. Further, issued, subscribed and paid-up capital of our Company was sub-divided from 12,544,289 equity shares of face value of ₹10 each to 62,721,445 Equity Shares of face value of ₹2 each.

Sub-division of shares are retrospectively considered for the computation of EPS in accordance with Ind AS 33 for all periods presented and for the computation of Net asset value per share for all periods presented.

Some of the quantitative factors which may form the basis for computing the Offer Price are as follows:

# A. Basic and Diluted Earnings Per Equity Share ("EPS") (face value of each Equity Share is ₹2):

Fiscal/Period Ended	Basic EPS (in ₹)	Diluted EPS (in ₹)	Weight
March 31, 2023	10.22	10.22	3
March 31, 2022	5.37	5.37	2
March 31, 2021	5.17	5.17	1
Weighted Average	7.76	7.76	-

#### Notes:

- Earnings Per Share calculations are in accordance with Ind AS 33 (Earnings Per Share) prescribed by the Companies (Indian Accounting Standards) Rules, 2015. After taking into account stock split of the Equity Shares post March 31, 2023.
   The ratios have been computed as below
  - Basic Earnings Per Share (₹) = Restated profit for the year attributable to equity shareholders/ Weighted average number of Equity Shares outstanding during the year/period
  - Diluted Earnings Per Share (₹) = Restated profit for the year attributable to equity shareholders/Weighted average number of Equity Shares outstanding during the year/period as adjusted for the effects of all dilutive potential equity shares outstanding during the year/period
- Weighted average = Aggregate of year-wise weighted EPS divided by the aggregate of weights i.e. (EPS x Weight) for each year / Total of weights.
- 3. The weighted average basic and diluted EPS is a product of basic and diluted EPS and respective assigned weight, dividing the resultant by total aggregate weight. Weights applied have been determined by the management of our Company.
- 4. The figures disclosed above are derived from the Restated Financial Information of our Company.

# B. Price/Earning ("P/E") ratio in relation to Price Band of ₹[•] to ₹[•] per Equity Share:

Particulars	P/E at the Floor Price (number	P/E at the Cap Price (number	
	of times)	of times)	
Based on basic EPS for year ended March 31, 2023	[•]*	[•]*	
Based on diluted EPS for year ended March 31, 2023	[•]*	[•]*	

# C. Industry Peer Group P/E ratio

Particulars	P/E Ratio
Highest	36.41
Lowest	36.41
Industry Composite	36.41

#### Notes:

- The highest and lowest industry P/E shown above is based on the peer set provided below under "Comparison with listed industry peers".
   The industry average has been calculated as the arithmetic average P/E of the peer set provided below.
- 2. P/E figures for the peer are computed based on closing market price as on September 25, 2023 on BSE, divided by Diluted EPS based on the financial results declared by the peers available on website of www. bseindia.com for the Financial Year March 31, 2023.

# D. Return on Net worth

Fiscal/Period Ended	Return on Net worth (%)	Weight
March 31, 2023	18.68%	3
March 31, 2022	12.03%	2
March 31, 2021	13.19%	1
Weighted Average	15.55%	-

#### Notes:

- 1. Return on Net worth is the ratio of restated profit for the year to net worth for the year. Return on Net worth is other financial parameter
- 2. Net worth of the Company, as restated and consolidated, has been defined as the aggregate value of the paid-up share capital and all reserves created out of the profits and securities premium account and debit or credit balance of profit and loss account, after deducting the aggregate value of the accumulated losses, deferred expenditure and miscellaneous expenditure not written off, as per the audited balance sheet, but does not include reserves created out of revaluation of assets, write-back of depreciation and amalgamation. Return on Net worth is calculated as Restated net profit/(loss) after tax divided by restated net worth for equity shareholders at the end of the year. Net worth is a non-GAAP measure in accordance with Regulation 2(1)(hh) of the Securities and Exchange Board of India (Issue of Capital and Disclosure Requirements) Regulations, 2018, as amended.
- 3. The weighted average Return on Net worth is a product of Return on Net worth and respective assigned weight dividing the resultant by total aggregate weight. Weights applied have been determined by the management of our Company.
- The figures disclosed above are derived from the Restated Financial Information of our Company.

# E. Net Asset Value ("NAV") per Share

Particulars	Amount (₹)
As on March 31, 2023	54.69#
After the completion of the Offer	
- At the Floor Price	[•]*
- At the Cap Price	[•]*
Offer Price	[•]*

<sup>\*</sup> To be computed after finalization of price band

#### Notes:

- 1. Offer Price per equity share will be determined on conclusion of the Book Building Process. Net asset value per share represents restated Net worth at the end of the year divided by total number of equity shares outstanding at the end of year.
- 2. Net asset value per share is calculated by dividing Net worth by number of equity shares outstanding as on the respective date.
- 3. The figures disclosed above are derived from the Restated Financial Information of our Company.

# F. Comparison with Listed Industry Peers

Following is the comparison with our peer group companies listed in India and in the same line of business as our Company:

Name of Company	Face Value	Revenue from	_	EPS r share)	NAV (₹ per	P/E	Return on Net worth (%)
	(₹ per share)	Operations (in ₹	Basic	Diluted	share)		
		million)					
Popular Vehicles and Services Limited	2	48,750.02	10.22	10.22	54.69*	NA	18.68%
Landmark Cars Limited	5	33,823.51	22.56	21.74	118.55	36.41	18.04%

After taking into account stock split of the Equity Shares post March 31, 2023

## Notes:

- Financial information for our Company is derived from the Restated Financial Statements as at and for the financial year ended March 31, 2023.
- All the financial information for listed industry peer mentioned above is on a consolidated basis and is sourced from the annual audited financial results of the company for the year ended March 31, 2023.

#### Notes for Listed Peers:

- 1. Basic EPS and Diluted EPS refer to the Basic EPS and Diluted EPS sourced from the financial statements of the respective company.
- P/E Ratio has been computed based on the closing market price of equity shares on BSE on September 25, 2023 divided by the Diluted EPS provided.
- 3. Return on Net worth is computed as profit for the year divided by Total Net worth, as at March 31, 2023.

<sup>#</sup> After taking into account stock split of the Equity Shares post March 31, 2023

4. NAV per equity share has been computed as the Net worth attributable to common shareholders (excluding non-controlling interest) divided by the weighted average number of Equity Shares used in calculating basic Earnings Per Share, as at March 31, 2023.

# G. Key Performance Indicators

The table below sets forth the details of KPIs that our Company considers have a bearing for arriving at the basis for Offer Price. Our Audit Committee through its resolution dated September 28, 2023 approved the list of KPIs for disclosure in this Draft Red Herring Prospectus. Further, the Audit Committee has confirmed that the KPIs pertaining to our Company that have been disclosed to investors for raising funds at any point of time during the three years' period prior to the date of filing of this Draft Red Herring Prospectus and which are required to be disclosed in the "Basis for Offer Price" section, have been verified and audited by R.G.N Price & Co., Chartered Accountant (who holds a valid certificate issued by the Peer Review Board of the Institute of Chartered Accountants of India) in accordance with SEBI ICDR Regulations and have been disclosed in this section. Further, the KPIs herein have been certified by R.G.N Price & Co., Chartered Accountant pursuant to certificate dated September 28, 2023, which has been included in "Material Contracts and Documents for Inspection" on page 404.

A list of our KPIs for the Financial Years ended 2023, 2022 and 2021 is set out below:

Sr.	Metric	Unit	Financial Year	Financial Year	Financial Year
No.	G 1 77 1		ended 2023	ended 2022	ended 2021
1.	Sales Volumes		4= 020	2= 2=1	27.107
	-Number of new vehicles sold	#	47,820	37,871	35,105
	-Number of pre-owned vehicles sold	#	11,806	10,594	10,098
	-Number of vehicles serviced	#	957,148	721,400	646,280
2.	Revenue from Operations	₹ million	48,750.02	34,658.79	28,935.25
	-Sales of new vehicles	₹ million	33,305.06	23,222.61	19,395.41
	-Sale of spare parts and accessories	₹ million	6,820.19	4,687.13	3,783.64
	-Sale of pre-owned vehicles	₹ million	3,705.97	2,872.81	2,473.08
	-Sale of services	₹ million	2,872.91	2,183.97	1,803.63
	-Other Operating income	₹ million	2,045.89	1,692.27	1,479.49
3.	Total Income	₹ million	48,926.28	34,841.99	29,192.52
4.	Profit for the year	₹ million	640.74	336.69	324.55
5.	Earnings Per Share				
	- Basic	₹	10.22	5.37	5.17
	- Diluted	₹	10.22	5.37	5.17
6.	Inventory turnover days	days	38	45	47
7.	Working capital days	days	34	37	35
8.	Net cash generated from operating activities	₹ million	1,088.93	696.92	951.74
9.	Gross Profit	₹ million	7,324.03	5,491.10	4,604.97
10.	Gross Margin	%	15.02%	15.84%	15.91%
11.	EBITDA	₹ million	2,348.46	1,786.63	1,748.53
12.	EBITDA Margin	%	4.80%	5.13%	5.99%
13.	PAT Margin	%	1.31%	0.97%	1.11%
14.	RoE	%	18.68%	12.03%	13.19%
15.	RoCE	%	18.32%	16.79%	17.09%
16.	Net Debt / EBITDA	times	2.03	1.97	1.68
17.	Debt to Equity	times	1.47	1.33	1.44
18.	Net worth	₹ million	3,430.44	2,798.86	2,460.02

#### Notes:

- 1 New vehicle volume includes passenger, commercial & EV segment.
- 2 Revenue from operations includes sale from new and pre-owned vehicles along with sale of services, spares and accessories. Other operating income includes income from incentives & schemes, financing & Insurance, driving schools etc.
- 3 Total income is calculated as Revenue from operations plus other income.
- 4 Profit for the year is calculated as profit before tax minus Total tax expense.
- 5 EPS is calculated as profit for the year divided by weighted average of Equity shares outstanding adjusted for split.
- 6 Inventory Turnover Days is calculated as Closing Inventory divided by COGS multiplied by 365 where COGS is purchase of stock in trade plus changes in inventories of stock-in-trade.
- Working capital days is calculated as (Current asset excluding Cash and cash equivalents and Bank balances other than cash and cash equivalents minus current liabilities excluding short term borrowings)/ Revenue from Operations multiplied by 365.
- 8 Net cash generated from operating activities as per the cash flow statement.
- 9 Gross Profit is calculated as revenue from operations minus (purchase of stock in trade plus changes in inventories of stock-in-trade).
- 10 Gross Margin is calculated as Gross Profit divided by Revenue from Operations.
- 11 EBITDA is calculated as profit before tax plus finance costs plus depreciation and amortisation.
- 2 EBITDA Margin is calculated as EBITDA divided by Total Income.
- 13 PAT Margin is calculated as profit for the year divided by Total Income.
- 14 ROE is calculated as profit for the year divided by Total Equity, where Total Equity is Equity Share capital plus Other Equity.
- 15 RoCE is calculated as EBIT divided by sum of Total Equity and Total Borrowings, where EBIT is Profit before tax plus finance costs and Total Equity includes Equity Share capital and Other Equity and Total Borrowings includes both non-current and current borrowings.
- 16 Net debt/EBITDA is calculated as Net Debt divided by EBITDA, where Net Debt is Total Borrowings minus (cash and cash equivalents plus bank balances other than cash and cash equivalents) and EBITDA is profit before tax plus finance costs plus depreciation and amortisation.
- 17 Debt to Equity is calculated as Total Borrowings divided by Total Equity, where Total Borrowings include both non-current and current borrowings.
- 18 Net worth is calculated as Equity Share Capital plus Other Equity. Net worth of the Company, as restated and consolidated, has been defined as the aggregate value of the paid-up share capital and all reserves created out of the profits and securities premium account and debit or

credit balance of profit and loss account, after deducting the aggregate value of the accumulated losses, deferred expenditure and miscellaneous expenditure not written off, as per the audited balance sheet, but does not include reserves created out of revaluation of assets, write-back of depreciation and amalgamation.

# **Explanation for the KPI metrics**

KPI	Explanation
New Vehicle Volume	It shows the quantity of new vehicles sold for the period
Preowned vehicle Volume	It shows the quantity of pre-owned vehicles sold for the period
Service Volume	It shows the quantity of vehicles serviced for the period
Revenue from Operations	Revenue from operations represents the income generated by our Company from its core operating
	operations. This gives information regarding the scale of operations
Total Income	Total income represents the overall revenue generated by our Company including core operating
	income and other income. This gives information regarding the overall scale of our Company
Profit for the year	Profit for the year is used by the management to track the overall profitability of the business
Earnings Per Share	Earnings per share shows the net earnings per share which the investors get on the financial period
Inventory turnover days	Inventory turnover days is an indicator shows how the management efficiently control over the
	inventory level
Working capital days	Working capital days is an indicator which shows how the management is efficiently controlling the
	working capital
Net cash generated from	
operating activities	cashflow from the operations
Gross Profit	Gross profit provides the overall margin efficiency from the operations
Gross Margin	Gross Profit Margin is an indicator of the profitability that allows the management to understand the
	percentage of revenues that exceeds cost of goods sold
EBITDA	EBITDA provides information regarding the operational efficiency of the business
EBITDA Margin	EBITDA Margin is an indicator of the operational profitability and financial performance of the
	business
PAT Margin	PAT Margin is an indicator of the overall profitability and financial performance of the business
RoE	RoE is used by the management to track how efficiently our Company generates profits from funds
	and how well it is converting its shareholders funds to generate profits
RoCE	RoCE is used by the management to track how efficiently our Company generates earnings from the
	capital employed in the business and how well it is converting its total capital to generate profits
Net Debt / EBITDA	Net debt (borrowings) ratio is used by the management to track whether our Company can repay its
D.L., D. S.	obligations if they were all due today and whether our Company is able to take on more debt
Debt to Equity	Debt to Equity is a measure of the company's leverage over equity invested and earnings retained
N. d.	over time
Net worth	Net worth is a performance indicator that shows the value of business's property after liabilities are
	paid

For details of our other operating metrics disclosed elsewhere in this Draft Red Herring Prospectus, see "Our Business" and "Management's Discussion and Analysis of Financial Condition and Results of Operations" on pages 161 and 312, respectively.

Above mentioned KPIs includes impact of material acquisition or/and dispositions made by our Company during the Financial Year ending March 31, 2021, 2022 and 2023, details of which are mentioned below:

In FY 2023, we acquired 100% equity shares of KEPL. KEPL has a 100% subsidiary, PMPL which is in the business of trading and servicing of commercial vehicles (BharatBenz). Consequent to this acquisition, KEPL and PMPL have become our wholly-owned and step-down subsidiaries respectively, with effect from February 1, 2023.

Year of acquisition	Units	Revenue from operations	Gross Profit	EBITDA	PAT
Financial Year 2022-23	₹ mn	1,297.07	94.48	52.60	25.92

*Note:* The above table represents the figures of PMPL only.

# H. Comparison of our KPIs with our listed industry peers

# (a) Comparison with listed industry peers (Fiscal 2023)

Sr. No.	Metrics	Units	Popular Vehicles	Landmark Cars
1	Sales Volumes			
	- Number of new vehicles sold	#	47,820	21,310
	- Number of pre-owned vehicles sold	#	11,806	NA
	- Number of vehicles serviced	#	9,57,148	3,17,954
2	Revenue from Operations	₹ mn	48,750.02	33,823.51
	- Sales of new vehicles	₹ mn	33,305.06	24,398.18#
	- Sale of spare parts and accessories	₹ mn	6,820.19	4,937.63
	- Sale of pre-owned vehicles	₹ mn	3,705.97	401.00
	- Sale of services	₹ mn	2,872.91	2,301.10
	- Other Operating income	₹ mn	2,045.89	1,785.60
3	Total Income	₹mn	48,926.28	33,944.30

Sr. No.	Metrics	Units	Popular Vehicles	Landmark Cars
4	Profit for the year	₹ mn	640.74	851.01
5	<b>Earnings Per Share</b>			
	- Basic	₹	10.22	22.56
	- Diluted	₹	10.22	21.74
6	Inventory turnover days	days	38	59
7	Working capital days	days	34	40
8	Net cash generated from operating activities	₹ mn	1,088.93	709.90
9	Gross Profit	₹ mn	7,324.03	6,006.91
10	Gross Margin	%	15.02%	17.76%
11	EBITDA	₹ mn	2,348.46	2,499.81
12	EBITDA Margin	%	4.80%	7.36%
13	PAT Margin	%	1.31%	2.51%
14	RoE	%	18.68%	18.04%
15	RoCE	%	18.32%	21.36%
16	Net Debt / EBITDA	times	2.03	1.00
17	Debt to Equity	times	1.47	0.62
18	Net worth	₹ mn	3,430.44	4,716.45

Sale of new vehicles is excluding the sales from pre-owned cars as disclosed in the annual report.

# (b) Comparison with listed industry peers (Fiscal 2022)

Sr. No.	Metrics	Units	Popular Vehicles	Landmark Cars
1	Sales Volumes			
	- Number of new vehicles sold	#	37,871	19,264
	- Number of pre-owned vehicles sold	#	10,594	NA
	- Number of vehicles serviced	#	7,21,400	2,79,078
2	Revenue from Operations	₹mn	34,658.79	29,765.23
	- Sales of new vehicles	₹mn	23,222.61	22,749.30#
	- Sale of spare parts and accessories	₹mn	4,687.13	3,980.26
	- Sale of pre-owned vehicles	₹mn	2,872.81	214.43
	- Sale of services	₹mn	2,183.97	1,888.75
	- Other Operating income	₹ mn	1,692.27	932.49
3	Total Income	₹mn	34,841.99	29,891.16
4	Profit for the year	₹mn	336.69	661.82
5	Earnings Per Share			
	- Basic	₹	5.37	17.88
	- Diluted	₹	5.37	17.45
6	Inventory turnover days	days	45	48
7	Working capital days	days	37	22
8	Net cash generated from operating activities	₹ mn	696.92	764.39
9	Gross Profit	₹ mn	5,491.10	4,647.84
10	Gross Margin	%	15.84%	15.61%
11	EBITDA	₹ mn	1,786.63	1,872.81
12	EBITDA Margin	%	5.13%	6.27%
13	PAT Margin	%	0.97%	2.21%
14	RoE	%	12.03%	26.66%
15	RoCE	%	16.79%	21.10%
16	Net Debt / EBITDA	times	1.97	1.49
17	Debt to Equity	times	1.33	1.24
18	Net worth	₹mn	2,798.86	2,482.47

Sale of new vehicles is excluding the sales from pre-owned cars as disclosed in the annual report.

# (c) Comparison with listed industry peers (Fiscal 2021)

Sr. No.	Metrics	Units	Popular Vehicles	Landmark Cars
1	Sales Volumes			
	- Number of new vehicles sold	#	35,105	13,282
	- Number of pre-owned vehicles sold	#	10,098	NA
	- Number of vehicles serviced	#	6,46,280	2,21,468
2	Revenue from Operations	₹ mn	28,935.25	19,561.04
	- Sales of new vehicles	₹ mn	19,395.41	14,449.76#
	- Sale of spare parts and accessories	₹ mn	3,783.64	2,906.72
	- Sale of pre-owned vehicles	₹ mn	2,473.08	353.65
	- Sale of services	₹ mn	1,803.63	1,322.84
	- Other Operating income	₹ mn	1,479.49	528.07
3	Total Income	₹ mn	29,192.52	19,663.43
4	Profit for the year	₹ mn	324.55	111.48
5	Earnings Per Share			
	- Basic	₹	5.17	3.09
	- Diluted	₹	5.17	3.05

Sr. No.	Metrics	Units	Popular Vehicles	Landmark Cars
6	Inventory turnover days	days	47	64
7	Working capital days	days	35	44
8	Net cash generated from operating activities	₹ mn	951.74	427.64
9	Gross Profit	₹mn	4,604.97	3,087.34
10	Gross Margin	%	15.91%	15.78%
11	EBITDA	₹ mn	1,748.53	1,200.63
12	EBITDA Margin	%	5.99%	6.11%
13	PAT Margin	%	1.11%	0.57%
14	RoE	%	13.19%	6.11%
15	RoCE	%	17.09%	11.30%
16	Net Debt / EBITDA	times	1.68	2.54
17	Debt to Equity	times	1.44	1.80
18	Net worth	₹ mn	2,460.02	1,823.76

<sup>#</sup> Sale of new vehicles is excluding the sales from pre-owned cars as disclosed in the annual report. Notes:

- 1. New vehicle volume includes passenger, commercial & EV segment.
- 2. Revenue from operations includes sale from new and pre-owned vehicles along with sale of services, spares and accessories. Other operating income includes income from incentives & schemes, financing & Insurance, driving schools etc.
- 3. Total income is calculated as Revenue from operations plus other income.
- 4. Profit for the year is calculated as profit before tax minus Total tax expense.
- 5. EPS is calculated as profit for the year divided by weighted average of Equity shares outstanding adjusted for split.
- Inventory Turnover Days is calculated as Closing Inventory divided by COGS multiplied by 365 where COGS is purchase of stock in trade plus changes in inventories of stock-in-trade.
- 7. Working capital days is calculated as (Current asset excluding Cash and cash equivalents and Bank balances other than cash and cash equivalents minus current liabilities excluding short term borrowings)/ Revenue from Operations multiplied by 365.
- 8. *Net cash generated from operating activities as per the cash flow statement.*
- 9. Gross Profit is calculated as revenue from operations minus (purchase of stock in trade plus changes in inventories of stock-in-trade).
- 10. Gross Margin is calculated as Gross Profit divided by Revenue from Operations.
- 11. EBITDA is calculated as profit before tax plus finance costs plus depreciation and amortisation.
- 12. EBITDA Margin is calculated as EBITDA divided by Total Income.
- 13. PAT Margin is calculated as Profit for the year divided by Total Income.
- 14. ROE is calculated as profit for the year divided by Total Equity, where Total Equity is Equity Share capital plus Other Equity.
- 15. RoCE is calculated as EBIT divided by sum of Total Equity and Total Borrowings, where EBIT is Profit before tax plus finance costs and Total Equity includes Equity Share capital and Other Equity and Total Borrowings includes both non-current and current borrowings.
- 16. Net debt'EBITDA is calculated as Net Debt divided by EBITDA, where Net Debt is Total Borrowings minus (cash and cash equivalents plus bank balances other than cash and cash equivalents) and EBITDA is profit before tax plus finance costs plus depreciation and amortisation.
- 17. Debt to Equity is calculated as Total Borrowings divided by Total Equity, where Total borrowings include both non-current and current borrowings.
- 18. Net worth is calculated as Equity Share Capital plus Other Equity.
- 19. NA is data which is not publicly available.

# I. Description on the historic use of the KPIs by our Company to analyze, track or monitor the operational and/or financial performance of our Company

In evaluating our business, we consider and use certain KPIs, as presented above, as a supplemental measure to review and assess our financial and operating performance. The presentation of these KPIs are not intended to be considered in isolation or as a substitute for the Restated Financial Information. We use these KPIs to evaluate our financial and operating performance. Some of these KPIs are not defined under Ind AS and are not presented in accordance with Ind AS. These KPIs have limitations as analytical tools. Further, these KPIs may differ from the similar information used by other companies and hence their comparability may be limited. Therefore, these metrics should not be considered in isolation or construed as an alternative to Ind AS measures of performance or as an indicator of our operating performance, liquidity, profitability or results of operation. Although these KPIs are not a measure of performance calculated in accordance with applicable accounting standards, our Company's management believes that it provides an additional tool for investors to use in evaluating our ongoing operating results and trends and in comparing our financial results with other companies in our industry because it provides consistency and comparability with past financial performance, when taken collectively with financial measures prepared in accordance with Ind AS.

Investors are encouraged to review the Ind AS financial measures and to not rely on any single financial or operational metric to evaluate our business. See "Risk Factors – Significant differences exist between Ind AS and other accounting principles, such as US GAAP and IFRS, which may be material to investors' assessments of our financial condition" on page 48.

# Weighted average cost of acquisition ("WACA"), floor price and cap price

1. Price per share of the Company (as adjusted for corporate actions, including split, bonus issuances) based on primary issuances of Equity Shares or convertible securities (excluding issuance of Equity Shares pursuant to a bonus issue) during the 18 months preceding the date of this Draft Red Herring Prospectus, where such issuance is equal to or more than 5% of the fully diluted paid-up share capital of the Company in a single transaction or multiple transactions combined together over a span of rolling 30 days ("Primary Issuances")

The Company has not issued any Equity Shares during the 18 months preceding the date of this Draft Red Herring Prospectus, where such issuance is equal to or more that 5% of the fully diluted paid-up share capital of our Company (calculated based on the pre-Offer capital before such transaction(s)), in a single transaction or multiple transactions combined together over a span of rolling 30 days.

2. Price per share of the Company (as adjusted for corporate actions, including split, bonus issuances) based on secondary sale or acquisition of equity shares or convertible securities (excluding gifts) involving any of the Promoters, members of the Promoter Group, Selling Shareholder or other shareholders with rights to nominate directors during the 18 months preceding the date of filing of the DRHP/RHP, where the acquisition or sale is equal to or more than 5% of the fully diluted paid-up share capital of our Company, in a single transaction or multiple transactions combined together over a span of rolling 30 days ("Secondary Transactions")

There have been no secondary sale/ acquisitions of Equity Shares, where the Promoters, members of the Promoter Group, Selling Shareholder having the right to nominate Director(s) on our Board, are a party to the transaction, during the 18 months preceding the date of this Draft Red Herring Prospectus, where either acquisition or sale is equal to or more than 5% of the fully diluted paid-up share capital of our Company (calculated based on the pre-Offer capital before such transaction/s), in a single transaction or multiple transactions combined together over a span of rolling 30 days.

3. Since there are no such transaction to report to under 1 and 2, the following are the details basis the last five primary or secondary transactions (secondary transactions where Promoters, members of the Promoter Group, Selling Shareholder having the right to nominate Director(s) on our Board, are a party to the transaction), not older than three years prior to the date of this Draft Red Herring Prospectus irrespective of the size of transactions:

Nil

4. The Floor Price is [●] times and the Cap Price is [●] times the weighted average cost of acquisition at which the Equity Shares were issued by our Company, or acquired or sold by the Selling Shareholder or other shareholders with rights to nominate directors are disclosed below:

Past transactions	Weighted average cost of acquisition (in ₹)*	Floor Price (in ₹)^	Cap Price (in ₹)^
WACA of Primary Issuances	Not Applicable	[●] times	[●] times
WACA of Secondary Transactions	Not Applicable	[●] times	[•] times

Since there are no such transactions to report to under 1 and 2 above, the information has been disclosed for price per share of our Company based on the last five primary or secondary transactions where our Promoters/members of our Promoter Group or Shareholder(s) having the right to nominate director(s) on the Board of our Company, are a party to the transaction, during the three years prior to the date of filing of this Draft Red Herring Prospectus irrespective of the size of the transaction, is as below:

- Based on primary transactions

Not Applicable

[•] times

• times

[•] times

## 5. Justification for Basis of Offer price

1. The following provides an explanation to the Cap Price being [●] times of weighted average cost of acquisition of Equity Shares that were issued by our Company or acquired or sold by the Selling Shareholder or other shareholders with rights to nominate directors by way of primary and secondary transactions in the last three full Financial Years preceding the date of this Draft Red Herring Prospectus compared to our Company's KPIs for the Financial Years 2023, 2022 and 2021

[•]\*

\*To be included on finalisation of Price Band.

2. The following provides an explanation to the Cap Price being [●] times of weighted average cost of acquisition of Equity Shares that were issued by our Company or acquired or sold by the Selling Shareholder or other shareholders with rights to nominate directors by way of primary and secondary transactions in the last three full Financial Years preceding the date of this Draft Red Herring Prospectus compared to our financial ratios for the Financial Years 2023, 2022 and 2021

[**●**]\*

\*To be included on finalisation of Price Band.

3. The following provides an explanation to the Cap Price being [●] times of weighted average cost of acquisition of Equity Shares that were issued by our Company or acquired by the Selling Shareholder

\_ Based on secondary transactions Not Applicable ^ To be computed after finalization of Price Band. To be updated at Prospectus.

<sup>\*</sup> As certified by R.G.N Price & Co., Chartered Accountants by way of certificate dated September 28, 2023.

or other shareholders with rights to nominate directors by way of primary and secondary transactions in view of external factors, if any



\*To be included on finalisation of Price Band.

The Offer Price of ₹ [•] has been determined by our Company and the Selling Shareholder in consultation with the BRLMs, on the basis of the demand from investors for the Equity Shares through the Book Building process. Investors should read the abovementioned information along with "Risk Factors", "Our Business" and "Restated Financial Information" on pages 26, 161 and 231, respectively, to have a more informed view.

#### STATEMENT OF SPECIAL TAX BENEFITS

The Board of Directors

Popular Vehicles and Services Limited

Kuttukaran Centre, Mamangalam, Cochin - 682 025

Date: 28 September 2023

Subject: Statement of possible special tax benefits ("the Statement") available to Popular Vehicles and Services Limited ("the Company"), its shareholders and its material subsidiaries prepared in accordance with the requirement under Schedule VI – Part A - Clause (9) (L) of Securities and Exchange Board of India (Issue of Capital and Disclosure Requirements) Regulations, 2018 ("the ICDR Regulations")

This report is issued in accordance with the Engagement Letter dated 27 July 2023.

We hereby report that the enclosed Annexure II prepared by the Company, initialed by us for identification purpose, states the possible special tax benefits available to the Company, its shareholders and its material subsidiaries, which is defined in Annexure I (List of material subsidiaries considered as part of the statement), under direct and indirect taxes (together "the Tax Laws"), presently in force in India as on the signing date, which are defined in Annexure I. These possible special tax benefits are dependent on the Company, its shareholders and its material subsidiaries, fulfilling the conditions prescribed under the relevant provisions of the Tax Laws. Hence, the ability of the Company, its shareholders and its material subsidiaries to derive these possible special tax benefits is dependent upon their fulfilling such conditions, which is based on business imperatives the Company and its material subsidiaries may face in the future and accordingly, the Company, its shareholders and its material subsidiaries may or may not choose to fulfill.

The benefits discussed in the enclosed Annexure II cover the possible special tax benefits available to the Company, its shareholders and its material subsidiaries and do not cover any general tax benefits available to the Company, its shareholders and its material subsidiaries. Further, the preparation of the enclosed Annexure II and its contents is the responsibility of the Management of the Company. We were informed that the Statement is only intended to provide general information to the investors and is neither designed nor intended to be a substitute for professional tax advice. In view of the individual nature of the tax consequences and the changing tax laws, each investor is advised to consult his or her own tax consultant with respect to the specific tax implications arising out of their participation in the proposed initial public offering of equity shares of the Company (the "Proposed Offer") particularly in view of the fact that certain recently enacted legislation may not have a direct legal precedent or may have a different interpretation on the possible special tax benefits, which an investor can avail. Neither we are suggesting nor advising the investors to invest money based on the Statement.

We conducted our examination in accordance with the "Guidance Note on Reports or Certificates for Special Purposes (Revised 2016)" (the "Guidance Note") issued by the Institute of Chartered Accountants of India. The Guidance Note requires that we comply with ethical requirements of the Code of Ethics issued by the Institute of Chartered Accountants of India.

We have complied with the relevant applicable requirements of the Standard on Quality Control (SQC) 1, Quality Control for Firms that Perform Audits and Reviews of Historical Financial information, and Other Assurance and Related Services Engagements.

We do not express any opinion or provide any assurance as to whether:

- i. the Company, its shareholders and its material subsidiaries will continue to obtain these possible special tax benefits in future; or
- ii. the conditions prescribed for availing the possible special tax benefits where applicable, have been/would be met with.

The contents of the enclosed Annexures are based on the information, explanation and representations obtained from the Company and its Material Subsidiaries, and on the basis of our understanding of the business activities and operations of the Company and its Material Subsidiaries.

Our views expressed herein are based on the facts and assumptions indicated to us. No assurance is given that the revenue authorities/ courts will concur with the views expressed herein. Our views are based on the existing provisions of the Tax Laws and its interpretation, which are subject to change from time to time. We do not assume responsibility to update the views consequent to such changes. We shall not be liable to the Company for any claims, liabilities or expenses relating to this assignment except to the extent of fees relating to this assignment, as finally judicially determined to have resulted primarily from bad faith or intentional misconduct. We will not be liable to the Company and any other person in respect of this Statement, except as per applicable law.

We hereby give consent to include this Report in the Draft Red Herring Prospectus ("DRHP"), the Red Herring Prospectus ("RHP") and the Prospectus and in any other material used in connection with the Proposed Offer, and it is not to be used, referred to or distributed for any other purpose without our prior written consent.

For B S R & Associates LLP

Chartered Accountants Firm's Registration No.:116231W/W-100024

> Baby Paul Partner Membership No.: 218255

UDIN: 23218255BGXTLE1451

Place: Kochi

Date: 28 September 2023

## ANNEXURE I

# LIST OF DIRECT AND INDIRECT TAX LAWS ('TAX LAWS')

Sr. No.	Details of tax laws					
1.	Income-tax Act, 1961 and Income-tax Rules, 1962					
2.	Central Goods and Services Tax Act, 2017					
3.	Integrated Goods and Services Tax Act, 2017					
4.	State Goods and Services Tax Act, 2017					
5.	Goods and Services Tax legislations as promulgated by various states					

# LIST OF MATERIAL SUBSIDIARIES CONSIDERED AS PART OF THE STATEMENT (Note 1)

- 1. Popular Mega Motors (India) Private Limited
- 2. Vision Motors Private Limited

Note 1: Material subsidiaries identified in accordance with the Securities and Exchange Board of India (Listing Obligations and Disclosure Requirements) Regulations, 2015, includes a subsidiary whose income or net worth in the immediately preceding year (i.e.31 March 2023) exceeds 10% of the consolidated income or consolidated net worth respectively, of the holding company and its subsidiaries in the immediate preceding year.

#### ANNEXURE II

# Statement Of Possible Special Tax Benefits Available To Popular Vehicles and Services Limited ("The Company") and Its Shareholders And Its Material Subsidiaries Under The Applicable Direct And Indirect Taxes ("Tax Laws")

Outlined below are the Possible Special Tax Benefits available to the Company, its shareholders and its material subsidiaries under the Tax Laws. These Possible Special Tax Benefits are dependent on the Company, its shareholders and its material subsidiaries fulfilling the conditions prescribed under the Tax Laws. Hence, the ability of the Company, its shareholders and its material subsidiaries to derive the Possible Special Tax Benefits is dependent upon fulfilling such conditions, which are based on business imperatives it faces in the future, it may or may not choose to fulfill.

## UNDER THE DIRECT TAX LAWS

#### A. Special tax benefits available to the Company

## Lower corporate tax rate under section 115BAA of the Income tax Act, 1961 ('the Act')

A new section 115BAA has been inserted in the Act by the Taxation Laws (Amendment) Act, 2019 ("the Amendment Act, 2019") w.e.f. 1 April 2020 (AY 2020-21). Section 115BAA grants an option to a domestic company to be governed by the section from a particular assessment year. If a company opts for section 115BAA of the Act, it can pay corporate tax at a reduced rate of 25.168% (22% plus surcharge of 10% and education cess of 4%). Section 115BAA of the Act further provides that domestic companies availing the option will not be required to pay Minimum Alternate Tax (MAT) on their 'book profits' under section 115JB of the Act.

However, such a company will no longer be eligible to avail specified exemptions / incentives under the Act and will also need to comply with the other conditions specified in section 115BAA. Also, if a company opts for section 115BAA, the tax credit (under section 115JAA), if any, which it is entitled to on account of MAT paid in earlier years, will no longer be available. Further, it shall not be allowed to claim set-off of any brought forward loss arising to it on account of additional depreciation and other specified incentives.

The Company has decided to opt for the lower corporate tax rate of 25.168% (prescribed under section 115BAA of the Act) with effect from FY 2020-21.

## Section 80JJAA of the Act- Deduction in respect of employment of new employees

Subject to the fulfilment of prescribed conditions, the Company is entitled to claim a deduction of an amount equal to thirty per cent of additional employee cost (relating to specified category of employees) incurred in the course of business in the previous year, for three assessment years including the assessment year relevant to the previous year in which such employment is provided under section 80JJAA of the Act.

# Section 80M of the Act- Deduction in respect of Inter-Corporate Dividends

A new Section 80M has been inserted by the Finance Act, 2020 with effect from 1 April 2020 (Assessment Year (hereinafter referred as "AY") 2021-22) providing for deduction from Gross Total Income of a domestic company, of an amount equal to dividends received by such company from another domestic company or a foreign company or a business trust as does not exceed the amount of dividend distributed by it on or before one month prior to the date of filing its return of income as prescribed under Section 139(1) of the Act.

Where the Company receives any such dividends during a Financial Year and also, distributes dividend to its shareholders before the aforesaid date, as may be relevant to the said Financial Year, it shall be entitled to the deduction under Section 80M of the Act.

#### B. Special tax benefits available to Shareholders

Dividend income earned by the shareholders would be taxable in their hands at the applicable rates. However, in case of domestic corporate shareholders, deduction under Section 80M of the Act would be available on fulfilling the conditions (as discussed above)

#### C. Special tax benefits available to Material Subsidiaries

## Lower corporate tax rate under section 115BAA

A new section 115BAA has been inserted in the Act by the Taxation Laws (Amendment) Act, 2019 ("the Amendment Act, 2019") w.e.f. 01 April 2020 (AY 2020-21). Section 115BAA grants an option to a domestic company to be governed by the section from a particular assessment year. If a company opts for section 115BAA of the Act, it can pay corporate tax at a reduced rate of 25.168% (22% plus surcharge of 10% and education cess of 4%). Section 115BAA of the Act further provides that domestic companies availing the option will not be required to pay Minimum Alternate Tax (MAT) on their book profits under section 115JB of the Act.

However, such a company will no longer be eligible to avail specified exemptions / incentives under the Act and will also need to comply with the other conditions specified in section 115BAA. Also, if a company opts for section 115BAA, the tax credit (under section 115JAA), if any, which it is entitled to on account of MAT paid in earlier years, will no longer be available. Further, it shall not be allowed to claim set-off of any brought forward loss arising to it on account of additional depreciation and other specified incentives.

Popular Mega Motors (India) Private Limited has decided to opt for the lower corporate tax rate of 25.168% (prescribed under section 115BAA of the Act) with effect from FY 2019-20.

Vision Motors Private Limited has decided to opt for the lower corporate tax rate of 25.168% (prescribed under section 115BAA of the Act) with effect from FY 2020-21.

## D. Section 80JJAA of the Act- Deduction in respect of employment of new employees

Subject to the fulfilment of prescribed conditions, the Company is entitled to claim a deduction of an amount equal to thirty per cent of additional employee cost (relating to specified category of employees) incurred in the course of business in the previous year, for three assessment years including the assessment year relevant to the previous year in which such employment is provided under section 80JJAA of the Act.

## E. Section 80M of the Act-Deduction in respect of Inter-Corporate Dividends

A new Section 80M has been inserted by the Finance Act, 2020 with effect from 1 April 2020 (Assessment Year (hereinafter referred as "AY") 2021-22) providing for deduction from Gross Total Income of a domestic company, of an amount equal to dividends received by such company from another domestic company or a foreign company or a business trust as does not exceed the amount of dividend distributed by it on or before one month prior to the date of filing its return of income as prescribed under Section 139(1) of the Act.

Where the Company receives any such dividends during a Financial Year and also, distributes dividend to its shareholders before the aforesaid date, as may be relevant to the said Financial Year, it shall be entitled to the deduction under Section 80M of the Act.

#### **NOTES:**

- 1. The above is as per the current Tax Laws.
- 2. The above Statement of possible special tax benefits sets out the provisions of Tax Laws in a summary manner only and is not a complete analysis or listing of all the existing and potential tax consequences of the purchase, ownership and disposal of equity shares of the Company.
- 3. This Statement does not discuss any tax consequences in any country outside India of an investment in the equity shares of the Company.
- 4. In respect of non-residents, the tax rates and consequent taxation mentioned above will be further subject to any benefits available under the relevant Double Taxation Avoidance Agreement ("DTAA"), if any, between India and the country in which the non-resident has fiscal domicile.
- 5. This statement is only intended to provide general information to the investors and is neither designed nor intended to be a substitute for professional tax advice. In view of the individual nature of the tax consequences, each investor is advised to consult his or her own tax consultant with respect to the specific tax consequences of his/her investment in the shares of the Company.
- 6. No assurance is given that the revenue authorities/ courts will concur with the views expressed herein. Our views are based on the existing provisions of law and its interpretation, which are subject to changes from time to time. We do not assume responsibility to update the views consequent to such changes.

For Popular Vehicles and Services Limited

John K. Paul Director Place: Kochi

Date: 28 September 2023

#### SECTION IV: ABOUT OUR COMPANY

#### INDUSTRY OVERVIEW

Unless otherwise indicated, industry and market data used in this section has been derived from industry publications, in particular, the report titled "An assessment of the automobile dealership industry in India" dated September, 2023 (the "CRISIL Report") prepared and issued by CRISIL Limited, pursuant to an engagement letter dated July 24, 2023. The CRISIL Report has been exclusively commissioned and paid for by us in connection with the Offer. The data included herein includes excerpts from the CRISIL Report and may have been re-ordered by us for the purposes of presentation. A copy of the CRISIL Report is available on the website of our Company at www.popularmaruti.com/investor-update/reports/industry-report/. Unless otherwise indicated, financial, operational, industry and other related information derived from the CRISIL Report and included herein with respect to any particular year refers to such information for the relevant Fiscal. For more information, see "Risk Factors— This Draft Red Herring Prospectus contains information from industry sources including the industry report commissioned from CRISIL Limited exclusively for the Offer and paid for by the Company. Investors are advised not to place undue reliance on such information— Industry and Market Data" on page 22.

Industry sources and publications may also base their information on estimates, projections, forecasts and assumptions that may prove to be incorrect. Accordingly, investors must rely on their independent examination of, and should not place undue reliance on, or base their investment decision solely on this information. The recipient should not construe any of the contents in the CRISIL Report as advice relating to business, financial, legal, taxation or investment matters and are advised to consult their own business, financial, legal, taxation, and other advisors concerning the transaction.

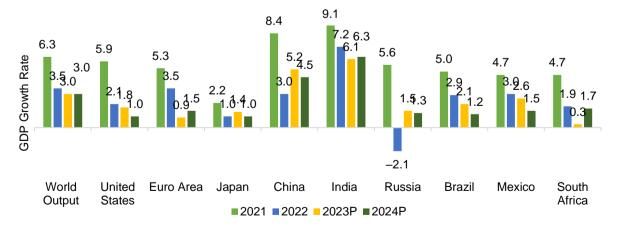
## An overview of global macroeconomic conditions

Global economic growth is highly volatile, with the cumulative effect of the past three years of adverse shocks of Covid-19 pandemic, Russia-Ukraine conflict in early 2022, and the consequent rise in energy and commodity prices. This has forced the major central banks around the world to tighten their economic policies and keep inflation expectations anchored.

After the initial outage, some improvement was noted in the global economic indicators in the second half of 2022. By early 2023, the world economy began showing signs of stabilisation. However, increasing commodity prices, geoeconomic fragmentation with the Russia-Ukraine conflict and China's reopening of economic activity seem to have continued into 2023. The global economic growth outlook remains subdued in the medium term, due to higher interest rates, widespread recession, and geopolitical uncertainty.

Global inflation has been declining since the second half of 2022. A fall in the fuel and energy commodity prices, particularly for the US, Euro area and Latin America, has contributed majorly to this decline. To dampen demand and control core inflation, the major central banks around the world have been raising interest rates since 2021 at a faster clip. Monetary policy tightening, particularly by major economies, has led to a sharp increase in borrowing costs, raising concerns about the sustainability of some economies' debts. As per International Monetary Fund (IMF), the global growth projection in the first half of 2023 has improved, due to more resilient consumer spending in developed economies than expected, a recovery in China and the sequential growth momentum in India.

# IMF estimates of GDP growth for key economies



(1) Note: \*Euro Area includes Germany, France, Italy, and Spain Source: IMF (World Economic Outlook – July 2023 update), CRISIL

#### An overview of Indian economic conditions

# Real GDP growth

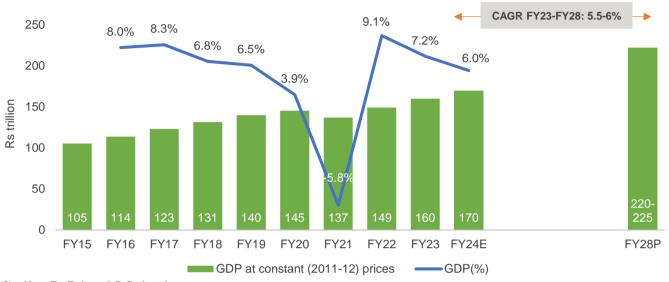
The Indian economy clocked a 4.1% CAGR (compound annual growth rate) between fiscals 2018 and 2023, supported by benign crude oil prices, soft interest rates and narrower current-account deficit.

The government's key reforms and initiatives, such as the implementation of the Goods and Services Tax (GST), Insolvency and Bankruptcy Code, Make in India and financial inclusion initiatives, and gradual opening up of sectors such as retail, ecommerce, defence, railways, and insurance to foreign direct investment (FDI) helped.

Over the five-year period, India's economic growth was led by services, followed by the industrial sector. In parts, though, growth was impacted by demonetisation, NBFC (non-banking financial company) crisis, slower global economic growth, and Covid-19.

In fiscal 2022, India's real GDP grew 9.1% from a low base of fiscal 2021.

# GDP growth review and outlook



(2) Note: E – Estimated, P: Projected Source: National Statistics Office (NSO), IMF, CRISIL estimates

## Domestic macroeconomic outlook for fiscal 2024

Macro variables	FY22	FY23	FY24E	Rationale for outlook
GDP (on-year)	9.1%	7.2%	6.0%	• India's real GDP growth is forecast to decelerate to 6.0% in fiscal 2024 from 7.2% last fiscal, primarily because a slowdown in global growth has started to impact India's exports and industrial activity
				<ul> <li>Domestic demand will also come under pressure this fiscal owing to elevated interest rates, though softening inflation and government capex will provide support. Monsoon and EI Nino risk remain swing factors</li> </ul>
				<ul> <li>Interest rates are higher than the pre-pandemic five-year average (fiscals 2016 to 2020), which would moderate domestic demand, especially that of interest-sensitive segments, such as automobile and housing</li> </ul>
				• In fact, CRISIL projects the challenges to spill over into fiscal 2025, with growth projected at 6.2%
CPI-linked inflation (on-year)	5.5%	6.7%	5.0%	<ul> <li>Decline in crude oil prices and export of other key commodities, mainly owing to slowdown in global growth, lowered commodity prices in fiscal 2024, thereby cooling inflation</li> </ul>
				<ul> <li>CPI inflation has moderated in the past few months of this fiscal. The trajectory is mainly because of a strong base effect, which has dampened the impact of headline inflation. A fall in global crude oil and commodity prices, and easing supply pressures, led to better availability of inputs and, thus, reducing the pressure on prices. Food inflation has also subsided as rabi crop outlook is positive</li> </ul>
				<ul> <li>Hence, CRISIL projects CPI inflation to trend at 5% levels this fiscal vis-à-vis 6.7% last fiscal. A supportive monsoon is the key assumption underlying the forecast, though. In fact, a slowdown in economic growth amid moderating inflation may lead to rate cuts by the end of this fiscal</li> </ul>

Macro variables	FY22	FY23	FY24E	Rationale for outlook
10-year government security yield (March-end)	6.8%	7.4%	7.0%	<ul> <li>Yields on the 10-year G-sec has trended downward after the Monetary Policy Committee unexpectedly halted the rate hike cycle in its April 2023 review. Yields continued to decline in May after the inflation print fell further on the back of fall in crude oil prices, though increase in foreign portfolio investor (FPI) debt purchases provided support at lower levels. Both global and domestic factors contributed towards softening of bond yields</li> </ul>
				• On the domestic front, the yield fell almost 50 bps, the lowest since August 2017, and well below the pre-pandemic five-year average of 95 bps
				- The 10-year G-sec averaged 7.4% in March 2023 compared with 6.8% in March 2022
				<ul> <li>G-sec yields are expected to remain low till the end of this fiscal, in fact trending at 7.0% by March 2024, on the back of moderating inflation, lower crude oil prices and continued pause in the RBI rate hike cycle</li> </ul>
CAD/GDP (%)	-1.2	-2.0	-1.8	<ul> <li>India's exports are expected to face headwinds from anticipated slowdown in global growth. Several key economies such as the US and those in the euro area, which are key export markets for India, are facing pressure. Deceleration in domestic growth could also lead to some softening in imports</li> </ul>
				<ul> <li>However, India's robust growth and falling inflation, and easing trade deficit has attracted foreign investors. The sharp fall in crude oil prices (\$75.7per barrel in May vs. \$84.1 in the April) also augurs well for the domestic economy. FPI inflows increased to \$5.9 billion (net) in May, the highest since September 2022. Bulk of the inflow has been directed towards equities, with inflows into debt also improving</li> </ul>
				Narrowing the trade deficit had a salutary effect on India's current account deficit (CAD)
				<ul> <li>CRISIL projects India's CAD at 1.8% of GDP in the current fiscal, as exports continue to decline at a sharper pace than imports</li> </ul>
Rs/\$ (year-end)	76.2	82.3	83	The rupee continues to face headwinds amid global growth slowdown, heightened geopolitical tensions, elevated commodity prices, and aggressive rate hikes by the US Fed, and continuing strengthening of the dollar amid unfavourable trade deficit
				• Still, in 2023 so far, the rupee has depreciated a mere 0.5% against the dollar, remaining one of the least depreciated emerging market currencies
				• But in the past two months, the rupee has come under pressure with the dollar strengthening – Rs-\$ exchange rate fell 0.4% on-month to 82.3 against dollar in May
				• CRISIL expects the rupee to average 83.0 against the dollar in March 2024 compared with 82.3 in March 2023. A surge in FPI flows will restrict the currency from falling further

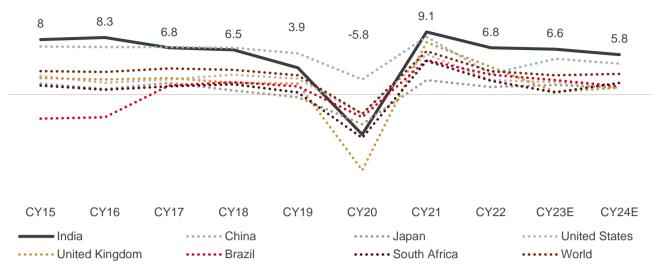
(3) P: Projected

Source: Reserve Bank of India (RBI), NSO, CRISIL

# India to remain an outperformer

Despite the slowdown in the near term, India is expected to remain a growth outperformer globally. According to the IMF's July estimates, India is expected to grow 6.6% and 5.8% for calendars 2023 and 2024, compared with the global growth of 3% for calendars 2023 and 2024.

Even China is expected to grow at a slower pace of 5.2% and 4.5% for calendars 2023 and 2024, respectively.

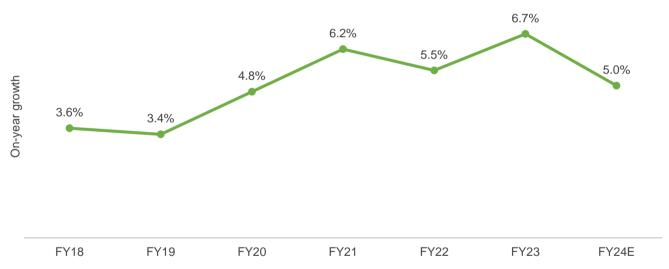


- (4) E: Estimated; P: Projected
- (5) Note: GDP growth is based on constant prices

Source: IMF (World Economic Outlook - July 2023 update), CRISIL

Stronger domestic demand is expected to drive India's growth premium over its peers in the medium term.

# **CPI** inflation trend



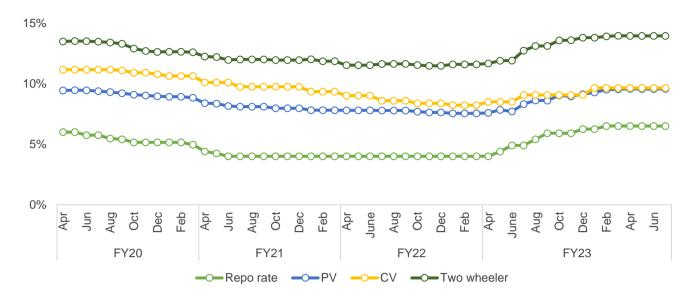
Source: Ministry of Statistics and Program Implementation (MoSPI), CRISIL

## Outlook

CRISIL believes monsoon disturbance amid already high inflation rates for certain food items is lending an upside to the inflation outlook. However, for now, CRISIL continues to retain CPI inflation forecast at 5%, on average, for fiscal 2024 (against 6.7% in fiscal 2023). Both July and August are critical for agriculture. Progress of the monsoon remains a key monitorable.

## Steep hike in auto finance rates

## Average auto finance rates offered by banks



Source: Industry, CRISIL

The sharp rise in repo rates has increased the financing rates across auto segments. The PV segment has witnessed nearly 160 bps hike. For the two-wheeler segment, the hike was higher and in tandem with repo rate hike.

Interest rates have reached the pre-pandemic levels and are expected to remain firm in the short term.

#### Rising demand for underlying assets to back disbursement growth

After consecutive contractions, auto finance disbursements picked up in fiscal 2022. Most sub-segments witnessed recovery to the pre-pandemic levels in underlying asset sales. Two-wheeler and PV segments gained on account of pent-up demand and increased preference for personal mobility as lockdowns were lifted and people were wary of using public transport. In the CV segment, while sales of medium and heavy commercial vehicles (M&HCV) and buses remain tepid, that of light commercial vehicles (LCV) improved.

#### On-year growth in auto finance disbursement (%)

Segment	FY20	FY21	FY22	FY23	FY24E
PV	-9%	-4%	24%	36%	8-10%
CV	-36%	-6%	46%	40%	9-11%
Two-wheelers	-2%	-5%	-6%	24%	13-15%

Source: Industry, CRISIL

Last fiscal, auto industry sales witnessed healthy growth, boosting auto finance disbursements. Disbursements for the PV segment witnessed sharp growth backed by record rise in PV sales. Moreover, increased traction for premium UVs coupled with price hike undertaken to compensate for increase in commodity prices provided an additional boost to disbursement.

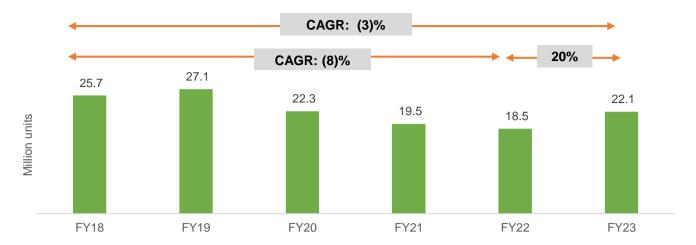
Recovery in two-wheeler sales after consecutive contractions supported disbursement growth in fiscal 2023. Price hikes during the year provided the additional kicker. Healthy growth in underlying asset sale pushed the disbursement growth for CVs.

# The domestic auto industry

The auto industry, a key contributor to the Indian economy, has grown by leaps and bounds over the years. In fact, its contribution to India's GDP increased from 2.8% in fiscal 1993 to ~7.1% currently. The industry employs over 19 million people directly and indirectly, according to the Ministry of Information and Broadcasting report, 2023.

India is one of the largest auto markets in the world, with annual domestic sales of over 20 million vehicles. Domestic sales reached a high of 27 million in fiscal 2019, backed by favourable macroeconomic growth, rising consumption, favourable rural demand, as well as healthy demand from end-use sectors. However, domestic sales fell 17.7% in fiscal 2020 amid slowdown in GDP growth as well as inventory correction for Bharat Stage-VI (BS-VI) upgradation. The Covid-19 pandemic also hit the automotive industry hard, and sales dropped 12% on an already low base of fiscal 2020 to 19.5 million in fiscal 2021.

#### **Domestic sales trend**

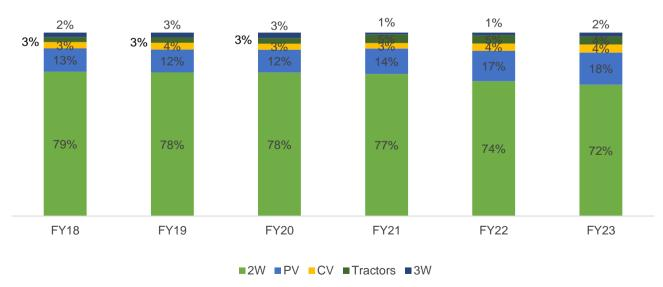


(6) Note: Includes sales of PVs, CVs, two-wheelers, three-wheelers, and tractors Source: SIAM, TMA, CRISIL

The domestic auto industry is dominated by the two-wheeler segment (more than 70% of the industry). Two-wheeler sales were on a growth trajectory until fiscal 2019, led by a robust rural economy supported by a good monsoon. Demand started slowing after fiscal 2019, because of falling private consumption along with a hike in prices. It slowed in fiscal 2020, due to tapering in economic growth as well as inventory adjustment owing to the BS-VI migration. The pandemic and the attendant nationwide and local lockdowns to contain it led to a steeper fall in domestic sales in fiscals 2021 and 2022 and, thus, contracting the share of two-wheelers in the overall auto sales. From this low base, the industry clocked healthy growth in fiscal 2023, led by pentup demand, improved macroeconomic scenario, revival of scooter demand with reopening of colleges and offices, as well as improvement in vehicle supply. Other segments such as PVs, CVs, and three-wheelers recorded a much faster revival last fiscal, exerting further pressure on the share of two-wheelers.

PVs, the second largest contributor to domestic sales, witnessed growth till fiscal 2019, driven by expansion in the addressable market, increase in disposable income, development of infrastructure, and stable cost of vehicle ownership even as crude oil prices remained subdued. Lower private consumption, inventory adjustment on the back of new emission norms, and the liquidity crisis caused a significant drop in sales in fiscal 2020. The fall was exacerbated by the onset of the pandemic, resulting in a steep decline in demand in fiscal 2021. On this low base, some improvement was witnessed in fiscal 2022, with improved macroeconomic scenario as well as pent-up demand, increasing the share of PVs during the year. In fiscal 2023, domestic sales of PVs grew 27% on-year (vs 13% in fiscal 2022) due to healthy pent-up demand following a slump in sales volume for two years owing to the pandemic-led supply chain disruptions. The orderbooks of auto original equipment manufacturers (OEMs) were supported by a plethora of launches in the growing UV category, which witnessed high traction. In turn, the share of PVs expanded further last fiscal.

# Domestic sales split by segments



Source: SIAM, TMA, CRISIL

Three-wheeler sales were also on a growth path until fiscal 2019, driven by increasing demand for replacements and last-mile connectivity in metros and major cities, rising penetration in rural areas, and easy availability of organised funding. However, post fiscal 2029, the NBFC liquidity crisis and increasing replacement of goods three-wheelers with small CVs caused a slowdown in demand. Subsequently, onset of the pandemic had a major effect on sales in fiscal 2021. However, sales rebounded slightly in fiscal 2022 with gradual reopening of the economy in the second half of the year following subsiding of Covid-19 infections. Pent-up demand, normalisation of mobility, and reopening of schools/colleges and offices helped the three-wheeler segment clock healthy growth in fiscal 2023, thereby also increasing its share in overall vehicular sales.

In the case of CVs, growth was driven by a pick-up in domestic rural industrial activity and the government's focus on infrastructure investment post fiscal 2015. But sluggish economic growth after fiscal 2019 and the pandemic affected the industry over the next two years. The economic slowdown in fiscal 2020 and the pandemic-led lockdown and restrictions in fiscal 2021 led to a double-digit declines of 27% on-year and 23% on-year, respectively. In fiscal 2022, though, demand rebounded over a lower base, with the pandemic ebbing with increasing number of people being vaccinated, thereby supporting private consumption and freight demand. In fiscal 2023, the CV industry exhibited a noteworthy growth of 34%, thereby reaching 96% of unit sales registered in fiscal 2019. This resurgence can be attributed to pent-up replacement demand that had been hampered during the preceding 2-3 years due to economic stagnation and fallout of the pandemic.

Domestic tractor demand fell 6.4% on-year in fiscal 2022 after increasing 27% on-year in fiscal 2021. Rising tractor prices amid price hikes by OEMs, high inventory at dealerships, low demand from the commercial segment, negative farmer sentiment because of rising cultivation cost, low fertiliser availability, and increase in other expenditure (such as marriages and other social occasions) hampered demand. But in fiscal 2023, tractor sales once again grew 12% on-year to an all-time high of ~945,000 units. Healthy crop prices, adequate reservoir levels owing to an above-normal monsoon, and higher MSP announcement and rabi acreage, all led to positive farmer sentiment in the fiscal. Healthy festive demand because of various schemes and discounts supported retail growth momentum. But much faster growth by other segments contracted the share of tractors during the fiscal.

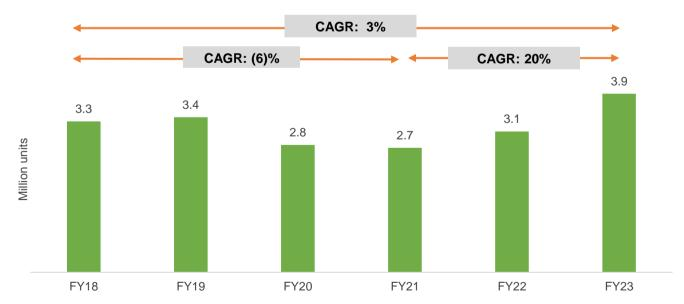
## Review and outlook on Indian PV domestic industry

## Review of Indian PV domestic industry (fiscals 2018 to 2023)

Until liberalisation, there were only three major car manufacturers in India – Hindustan Motors, Premier and Maruti Udyog. However, post liberalisation, Maruti and Suzuki's partnership was the country's first Indian-foreign joint venture. Also, major international corporations such as Hyundai and Honda entered the country following gradual implementation of economic reforms. From 2000 to 2010, almost every major car company had established manufacturing facilities in the country.

Between fiscals 2018 and 2023, India's domestic PV sales rose at 3% CAGR. The growth was despite sales contracting at 6% CAGR during fiscals 2018 to 2021. From the low base of fiscal 2021, industry sales bounced back at a healthy pace to reach a historic high of 3.9 million vehicle sales in fiscal 2023.

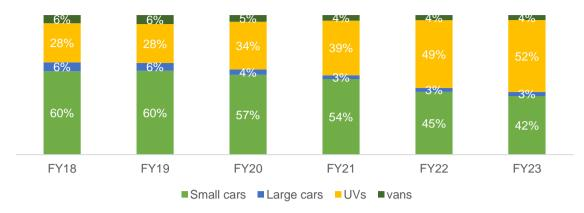
## Review of domestic PV sales



Source: SIAM, CRISIL

## Split of industry sales by PV segments

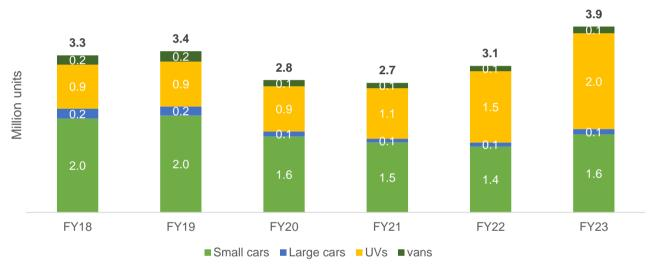
## Trend in segmental share



Source: SIAM, CRISIL

There has also been a shift in demand from large cars primarily towards UVs in recent years, halving its contribution over fiscals 2018 to 2023. Lack of model launches as well as shift in consumer preference towards UVs restricted the growth of this segment.

## PV sales by vehicle segments



Source: SIAM, CRISIL

## Premiumisation within the industry

Traditionally, Indian vehicle buyers have been cost conscious, with mileage and vehicle cost the two main pillars of decision-making.

Now, amid rising disposable incomes, higher global exposure, and growing awareness as well as expanding share of younger buyers, other parameters, such as driving experience, safety, features, brand, and aesthetics, are gaining importance in the overall decision-making process. In fact, a vehicle is being seen as an extension of customer's personality, especially by young buyers.

With this, there has been a perceptible shift in the customer buying behaviour, where customers are prioritising experience over costs and are willing to pay a premium as well as even accept a longer waiting time for the desired facets in their next vehicle.

Premiumisation is resulting in intersegmental as well as intra segmental shifts. Within the segments, customer preference for premium vehicles has been on the rise; e.g., premium hatchbacks such as Baleno and Altroz are seeing faster growth compared with basic hatchbacks, such as Alto and WagonR.

The intersegmental shift is more prominent in the UV space, which is seeing accelerated growth. The UV segment has grown at 17% CAGR in the past five years while non-premium/ mass segments such as small cars have contracted at 4% CAGR. Customers are even preferring UVs like Nexon, Brezza, Venue, Fronx over premium hatchbacks like Baleno, Altroz and i20.

Premiumisation is also evident from OEM actions in form of launches, where most of the new launches in recent years have been in the UV segment. To be sure, even within the UV segment, the focus has been on the larger UVs, consisting of vehicles such as Grand Vitara, Creta, Seltos, etc.

Segment	FY18-FY23 CAGR	FY23 on-year growth
Small cars	(4)%	19%
Large cars	(12)%	27%
UVs	17%	35%
Vans	(6)%	23%
Total	3%	27%

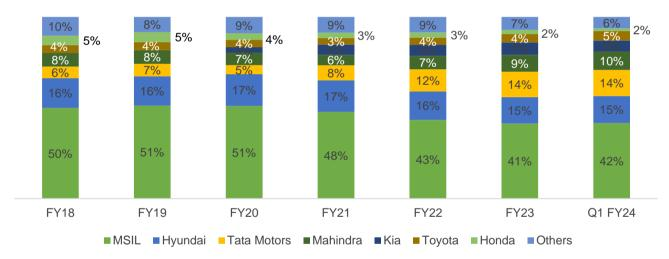
Source: SIAM, CRISIL

#### Competitive landscape

Few players dominate the Indian PV landscape with Maruti/ MSIL leading the overall landscape. Hyundai is a distant second, closely followed by Tata Motors and Mahindra. These 4 players together contribute ~80% of the market.

Share of Maruti has contracted from a high base of 50% in fiscal 2018 to 41% in fiscal 2023 due to the shift in customer preference from cars towards UVs and Maruti's focus on the cars segment. However, with the success of their recent launches like Grand Vitara, XL6, Fronx and continued traction for Ertiga & Brezza helped Maruti regain some lost ground during Q1FY24. The latest launch Invicto is providing an added kicker to the demand for Maruti.

#### PV domestic market share across OEMs



(7) Note: Others include Honda, MG, Renault/Nissan, Skoda, PCA etc Source: SIAM- Society of Indian Automobile Manufacturers, CRISIL

Honda has been facing intense competition in the domestic market and its share has contracted from 5% in fiscal 2018 to 2% in fiscal 2023. Honda and Maruti contributed 43% to the annual sales during fiscal 2023.

Top 10 PV models sold in fiscal 2023

Player	Model	Share in FY23 sales	
MSIL	Wagon R	5.5%	
MSIL	Baleno	5.2%	
MSIL	Alto	4.6%	
MSIL	Swift	4.5%	
Tata Motors	Nexon	4.4%	
MSIL	Dzire	3.9%	
Hyundai	Creta	3.9%	
MSIL	Brezza	3.7%	
Tata Motors	Punch	3.4%	
MSIL	Eeco	3.4%	

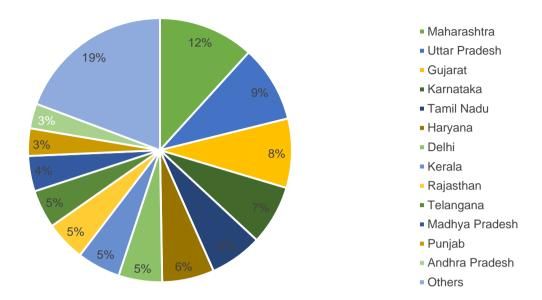
Source: SIAM, CRISIL

# State-wise split of domestic market

India's PV sales are concentrated in few major states. The top 5 states of Maharashtra, Uttar Pradesh, Gujarat, Karnataka, and Tamil Nadu cumulatively contribute more than 40% of national sales. While top 10 states make up for more than 70%.

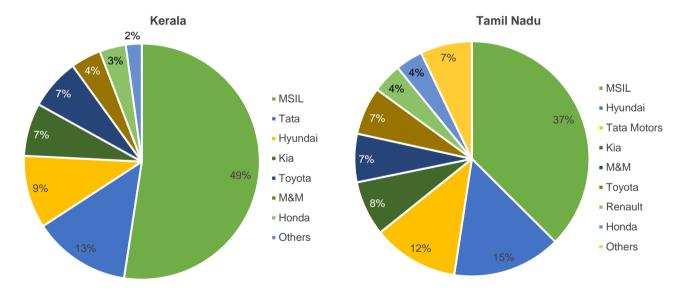
In fiscal 2023, top 5 states contributed 43% to the overall domestic sales. In line with the overall domestic market, MSIL dominated sales in all these states.

## State wise contribution to national sales Fiscal 2023

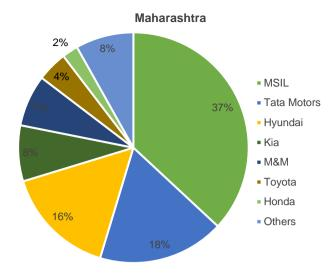


Source: SIAM, CRISIL

## Sales volume mix Fiscal 2023



Source: SIAM, CRISIL



Source: SIAM, CRISIL

Kerala, Tamil Nadu and Maharashtra feature in the top 10 contributing states of the country and contributed 23% to the national sales in fiscal 2023. MSIL accounted for about 49%, 37% and 37% of sales in Kerala, Tamil Nadu and Maharashtra respectively.

## **OEM** wise state level sales

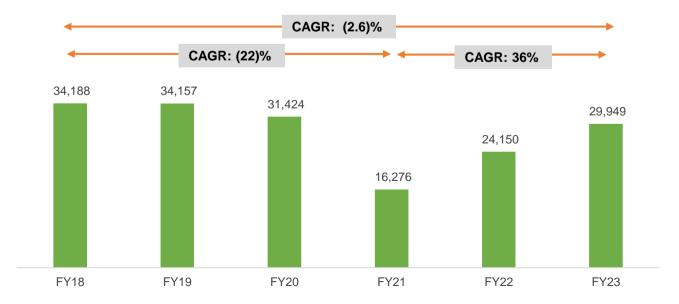
Fiscal 2023 sales	Kerala	Tamil Nadu	Maharashtra
Maruti Suzuki	101,845	93,676	168,541
Hyundai	19,400	37,441	71,283
Tata Motors	26,002	29,577	80,983
Kia	14,109	18,897	35,759
Mahindra & Mahindra	8,087	16,653	33,003
Toyota Kirloskar Motor	13,580	16,483	19,423
Honda Cars	7,013	9,401	10,229
Renault India	4,248	10,211	10,012
Others	12,054	17,825	27,168
Total	206,338	250,164	456,401

Source: SIAM, CRISIL

# Luxury vehicles

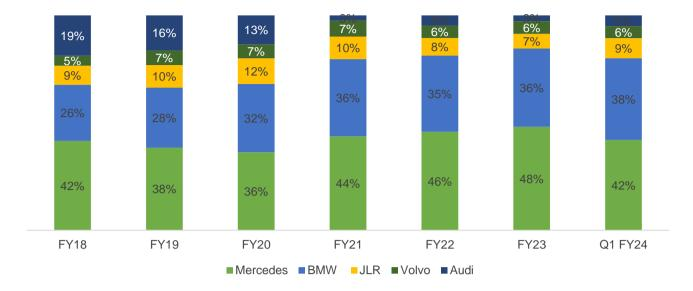
This niche segment, which consists of high-priced ultra-premium vehicles, forms an additional ~1% of the market. The segment consists of brands of Mercedes Benz, Audi, BMW, Volvo and JLR. The ultra-luxury brands like Ferrari, Rolls Royce, Lamborghini form an insignificant part of the overall Indian market.

## Luxury segment retail sales volumes



(8) Note: Sales of Telangana & Lakshadweep are not covered under VAHAN data and are not captured in the above analysis Source: VAHAN, Industry, CRISIL

# Player-wise contribution in retail sales



Source: VAHAN, CRISIL

## Retail sales of luxury car makers in fiscal 2023

Player	Retail sales
Mercedes Benz India	14,425
BMW India	10,895
Jaguar Land Rover India	2,067
Volvo Auto India	1,753
Audi AG	809

<sup>(9)</sup> Note: Sales of Telangana and Lakshadweep are not covered under VAHAN data and are not captured in the above analysis. Source: VAHAN, CRISIL

# Key regulations / developments affecting PV industry

Demonetisation

Implementation of GST

BS-IV to BS-VI transition

Safety norms

Corporate Average Fuel Efficiency (CAFE) norms

ESC / AEB

# Typical growth drivers for domestic PV sales

Primary demand drivers for the PV industry include improved affordability, lower cost of ownership, financing availability and new model launches.

# The domestic PV market's key growth drivers

The share of newly launched models in total PV sales

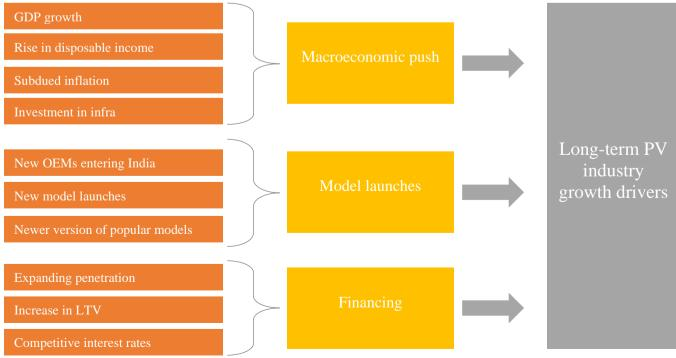


(10) Note: Numbers above the bars are the vehicles launched in that year. A model is considered a new launch for a year and half after its launch. A new launch winning at least 1% share in a fiscal year is considered a major launch.

Source: SIAM, CRISIL

# Upcoming major launches

Company	Model	Segment
MSIL	Swift Facelift	Small car
Citroen	C3 Aircross	UV
Mahindra	Thar 5 door	UV
	Bolero Neo plus	UV
	XUV300 2024	UV
Tata	Nexon CNG	UV
	Harrier EV	UV
Hyundai	i20 2023	Small car
	Staria	UV
	Ioniq 6	UV
Honda	Elevate*	UV
	WR-V	UV
Kia	Sonet facelift	
Toyota	Rumion	UV
	Crysta facelift	UV
Renault	Arkana	UV
MG	3	UV



(11) \*: Bookings have begun for the vehicle Source: Industry, CRISIL

## Upcoming major launches in the luxury cars segment

Company	Model	Segment
	EQS	UV
Mercedes Benz	GLC Coupe 2023	UV
	EQA	UV
BMW	X6	UV
DIVI W	i5	Large car
Audi	Q8 e-tron	UV
Audi	A3 facelift	Large car
	Land Rover Defender	UV
JLR	Jaguar F type R	UV
	Evoque 2023	UV
Volvo	C40 Recharge	UV
VOIVO	EX90	UV

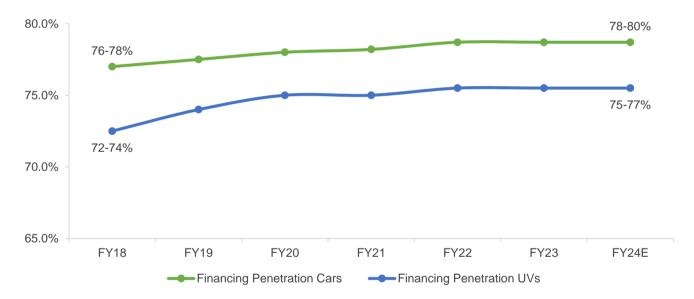
Source: Industry, CRISIL

# Finance availability

Given the industry's bigger ticket size, finance penetration is higher (~75%) in this industry compared with other automobile segments such as two-wheelers. Thus, the availability of finance plays a key role in the PV industry.

The financing industry has been witnessing strong growth with new players in the form of NBFCs targeting those markets that banks exited, and captive NBFCs (operated by two-wheeler manufacturers) largely focusing on non-metros. This has helped the financing industry widen its customer base.

# PV finance penetration - fiscals 2018-2023

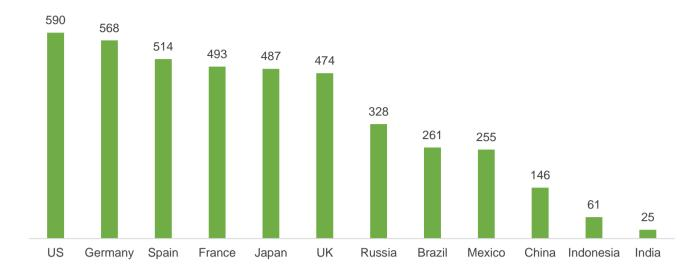


(11) Note: E - estimated Source: CRISIL

# Lower penetration

The Indian PV market is one of the fastest growing markets in the world and was ranked second in terms of annual sales (after China) as of 2022. However, the market is still highly underpenetrated compared to most developed economies or even developing nations such as China, Brazil and Mexico. This provides significant headroom for growth, especially given the expected improvement in disposable incomes, faster economic growth, younger population and focus of the global OEMs.

# **Country-wise car penetration**

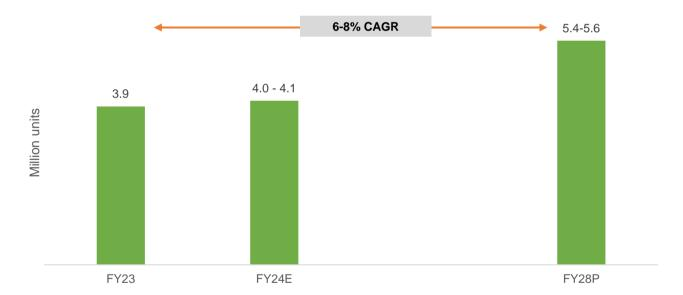


Source: Road Transport Yearbook 2019-20

Outlook on the Indian PV industry (fiscals 2023 - 2028P)

Domestic sales outlook (fiscals 2023-2028)

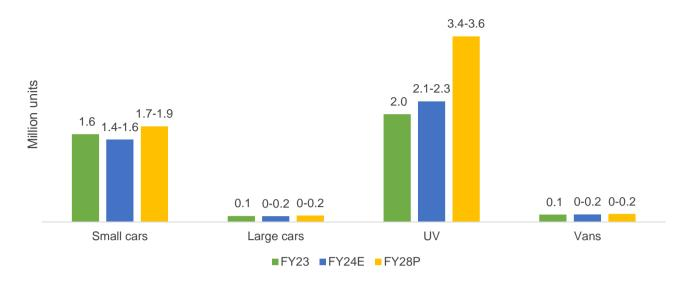
# PV domestic sales outlook



(12) Note: E: estimated P: projected Source: SIAM, CRISIL

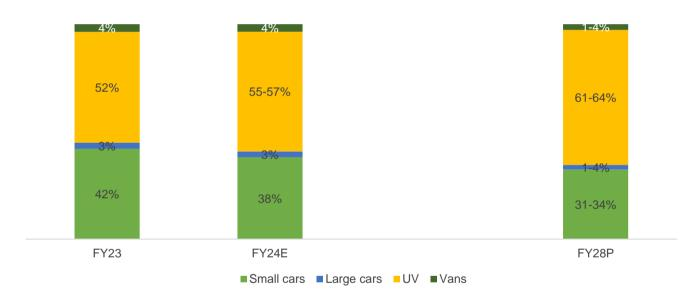
# Split by PV segments

# PV segment-wise domestic sales outlook



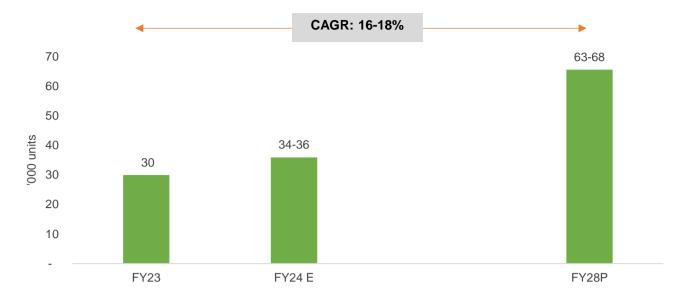
(13) Note: E: Estimated, P - Projected Source: SIAM, CRISIL

# PV domestic sales segment-wise split



(14) Note: E: estimated, P: projected Source: SIAM, CRISIL

## PV domestic luxury vehicles sales outlook



(15) Note: Sales of LD and TS are not covered under VAHAN data and hence not included in the chart data Source: SIAM, CRISIL

# Review of and outlook on India's pre-owned PV market

# Review of the pre-owned PV market

The pre-owned car market has come a long way in the past four decades. It logged 10% CAGR between fiscals 2018 and 2020, backed by changing buyer demographics and intermittent launches of feature-rich vehicles that have been shortening replacement cycles and aiding supply in the market. The availability of easy financing at competitive rates has also provided a fillip.

Additionally, the emergence of digital platforms in this space and improved internet/smartphone penetration have ensured that buyers are presented with more options.

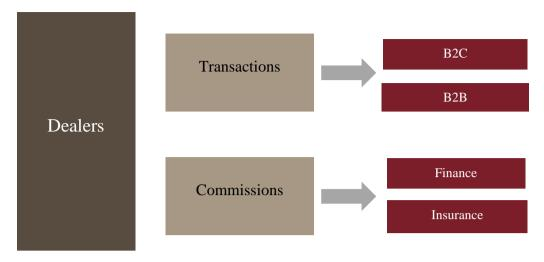
# Sales of pre-owned vehicles



Source: Industry, SIAM, CRISIL

## Business models of pre-owned vehicle market participants

## **Business model**

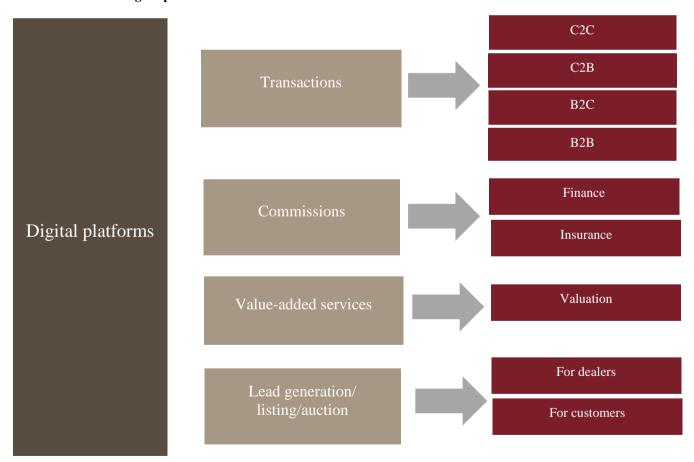


Source: Industry, CRISIL

# **Digital platforms**

Digital platforms are in the B2B business through listing and auctioning. They publish listings of sellers with relevant details about the vehicle. Upon confirmation, they provide buyers with contact details of the sellers and facilitate the buying process. Additionally, if the customer is willing, they provide inspection by experts and fair price estimates too.

# Business model for digital platforms



Source: Industry, CRISIL

# Organised segment expanding further

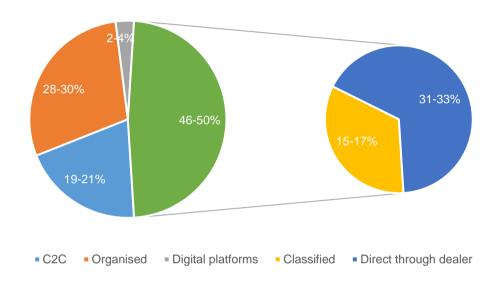
The pre-owned PV market used to be an unorganised space comprising only small brokers and sellers scattered across geographies. Buyers mostly bought pre-owned vehicles from their friends/relatives or nearby garages.

Maruti was the first player to enter this segment with the launch of Maruti True Value in 2001. It introduced organised segment practices such as warranty, financing and usage of genuine parts.

Many of the larger brick-and-mortar pre-owned car dealers with a focus on the digital medium are benefitting with consumer preference shifting from direct walk-ins to digital medium. These large dealers are offering higher convenience, more accessibility, and better options. The digital medium thus helps these dealers in expanding their customer base and acquiring customers.

As of fiscal 2023, unorganised dealers accounted for less than half of the overall sales executed. However, 30% of the lead generation for unorganised dealers happened through digital platforms. Organised dealers contributed 28-30% while ~20% took place C2C.

## Pre-owned PV market segmentation as of fiscal 2023

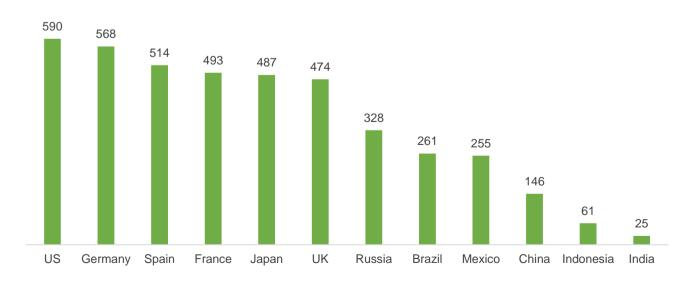


<sup>(16)</sup> Notes: i) Organised dealers are the dealers with sales showroom and workshop; they include OEM-backed dealerships ii) Unorganised dealers are those with or without a basic sales setup and without workshop iii) Classified are digital platforms through which dealers list vehicle for selling to customers iv) Digital platforms are the physical stores of digital platforms like OlxAuto, Spinny, Cars24 v) C2C denotes direct customer-to-customer transactions Source: Industry, CRISIL

## Key drivers for growth in the pre-owned PV segment

Lower vehicle penetration

#### Country-wise car penetration



Source: Road Transport Yearbook, 2019-20

Nascent stage of pre-owned PV market

Advent of digital platforms

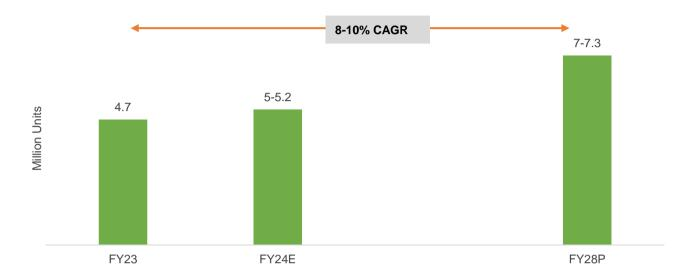
Increasing internet penetration

Shortening PV replacement cycle

Younger demographic

# Outlook for the pre-owned PV industry (fiscals 2023-2028P)

# Outlook for pre-owned PV industry

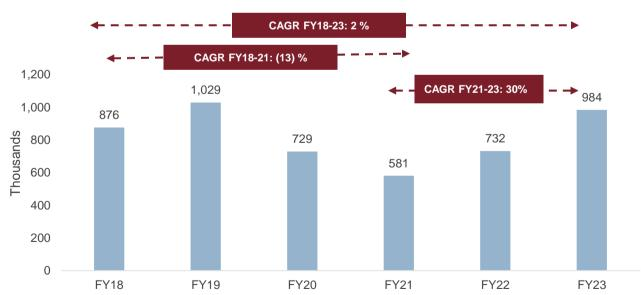


(17) Notes: E- estimated, P- projected Source: Industry, CRISIL

# Indian CV industry: Review and outlook

Review (fiscals 2018–2023)

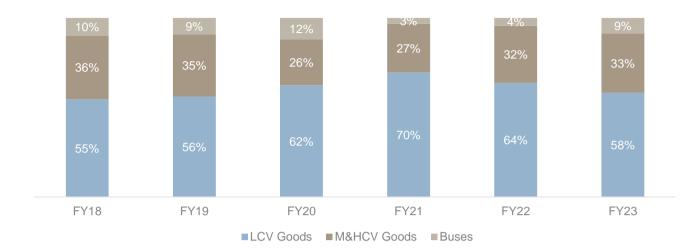
# $Review\ of\ CV\ domestic\ sales\ trend\ (including\ BharatBenz\ sales)$



Notes: E – estimated; domestic sales include BharatBenz Source: SIAM and CRISIL

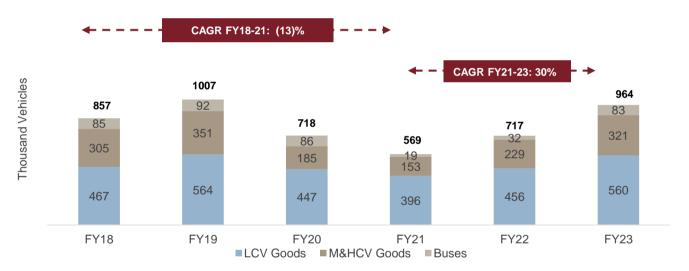
# Segmental trends

# Segment-wise share in domestic sales



(18) Note: E – estimated; domestic sales exclude BharatBenz as SIAM doesn't report the company's numbers Source: SIAM, CRISIL

### Segmental sales trend (excludes BharatBenz)

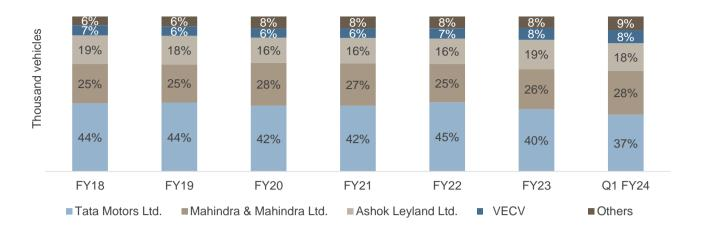


(19) Note: E – estimated; domestic sales exclude BharatBenz numbers SIAM does not provide them Source: SIAM, CRISIL

# Competitive scenario

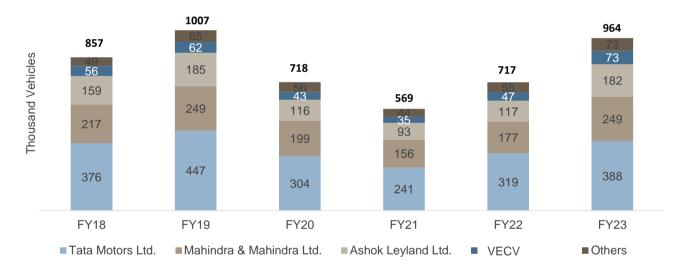
Tata Motors leads in the CV segment in terms of market share, followed by Mahindra & Mahindra and Ashok Leyland (ALL). Over the years, from a high base, Tata Motors has lost some ground to Mahindra and VE Commercial Vehicles Ltd (VECV; Volvo-Eicher joint venture).

# Overall CV industry split by OEM market share



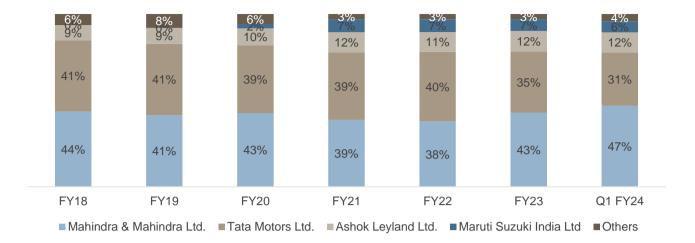
(20) Note: Other players are Force Motors Ltd., Isuzu, JBM Auto Ltd, Maruti Suzuki Ltd, Olectra Greentech Ltd, Piaggio Vehicles Pvt Ltd., SML Isuzu Ltd., Swaraj Mazda Ltd., Toyota Kirloskar Motor Pvt Ltd
Source: SIAM, CRISIL

# CV industry split by OEM volume



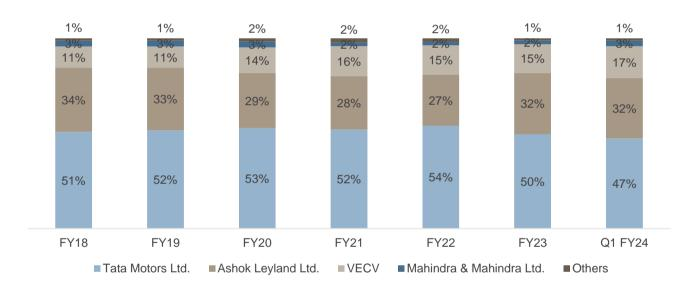
<sup>(21)</sup> Note: Other players are Force Motors Lt., Isuzu, JBM auto Ltd, Maruti Suzuki Ltd, Olectra Greentech Ltd, Piaggio Vehicles Pvt Ltd, SML Isuzu Ltd, Swaraj Mazda Ltd, Toyota Kirloskar Motor Pvt Ltd, VECV Source: SIAM and CRISIL

### OEM market shares in LCV goods segment



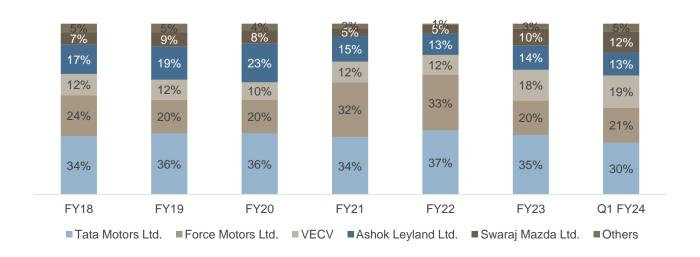
Source: SIAM, CRISIL

# OEM market shares in M&HCV goods segment



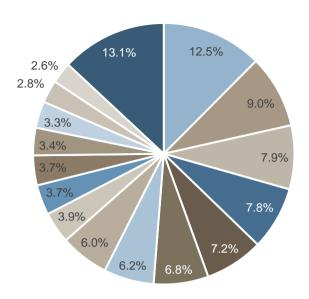
Source: SIAM and CRISIL

# **OEM** market shares in bus segment



Source: SIAM and CRISIL

### State-wise contribution to annual sales (fiscal 2023)



- Maharashtra
- Uttar Pradesh
- Gujarat
- Tamil Nadu
- Karnataka
- West Bengal
- Rajasthan
- Haryana
- Andhra Pradesh
- Assam
- Madhya Pradesh
- Delhi
- Telangana
- Orissa
- Kerala
- others

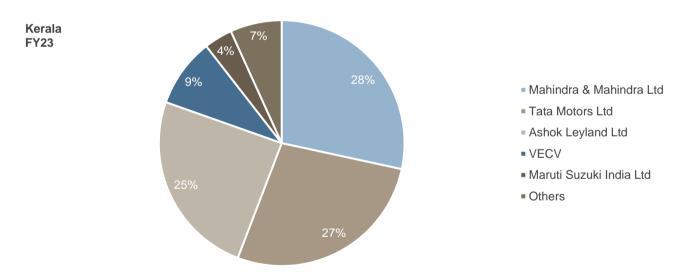
Source: SIAM, CRISIL

CV sales in India are highly concentrated with top five states accounting for ~40-45% of national sales and top 10 states accounting for more than 70%.

Southern states of Kerala and Tamil Nadu together accounted for 11% of the domestic CV sales in last fiscal.

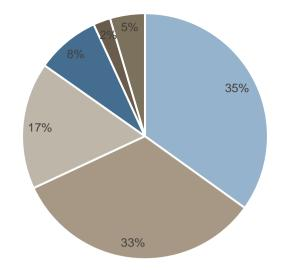
Tata Motors, Ashok Leyland and Mahindra were the top 3 contributors across states catering to ~80% of the states' demand.

# Sales volume mix in Kerala, Tamil Nadu and Maharashtra



Source: SIAM and CRISIL

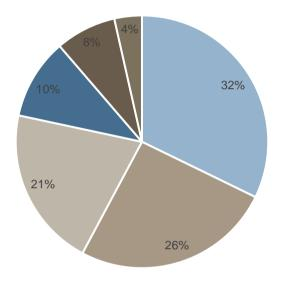
Tamil Nadu FY23



- Ashok Leyland Ltd
- Tata Motors Ltd
- Mahindra & Mahindra Ltd
- VECV
- Maruti Suzuki India Ltd
- Others

Source: SIAM, CRISIL

Maharashtra FY23



- Tata Motors Ltd
- Mahindra & Mahindra Ltd
- Ashok Leyland Ltd
- VECV
- Maruti Suzuki India Ltd
- Others

Source: SIAM, CRISIL

# **OEM-wise state level sales**

OEM	Kerala	Tamil Nadu	Maharashtra
	Fiscal 2023	Fiscal 2023	Fiscal 2023
Tata Motors	7,153	25,703	39,729
Mahindra	7,406	12,947	31,583
Ashok Leyland	6,412	27,057	25,337
Maruti Suzuki	974	1,750	9,605
VECV	2,365	6,498	12,742
Others	1,771	1,750	4349
Total	26.081	77.512	123,345

Source: SIAM, CRISIL

# **Key regulatory changes**

Axle load norms

Truck body code

Fuel efficiency norms

**Emission norms** 

Higher safety measures for buses

### Key trends and growth drivers

Stable agricultural output

Fillip to industrial output

The government's focus on infrastructure

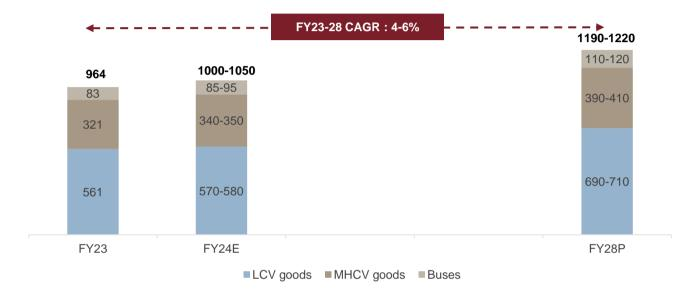
Scrappage policy

Commissioning of dedicated freight corridors (DFCs) to put brakes on road freight and hence CV sales

### Outlook of the Indian CV industry (between fiscals 2023 and 2028P)

Domestic sales outlook (between fiscals 2023 and 2028P)

### CV domestic sales outlook



(22) Note: E - Estimated; P - Projected; domestic sales exclude BharatBenz's sales as the company's sales figures are not reported by SIAM Source: SIAM, CRISIL

#### **Electric vehicles**

Amid rising environmental concerns, electric vehicles (EVs) are gaining traction globally, including in India. The country is one of the signatories to the Paris Agreement under the United Nations Framework Convention on Climate Change. It is also part of the EV30@30 campaign, targeting a 30% sales share for EVs by 2030.

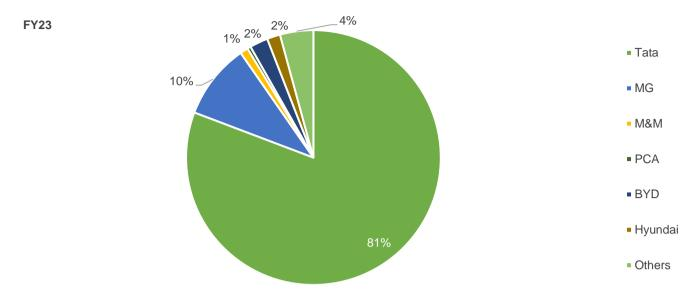
To accelerate EV adoption, the government has been incentivising consumers by extending support via FAME (Faster Adoption and Manufacturing of (Hybrid &) Electric Vehicles in India) subsidy as well as tax cuts. The government announced Rs 100 billion for Phase II of FAME, which commenced on April 1, 2019. The policy aims to provide a subsidy of Rs 10,000 per kWh to four-wheelers (battery EVs, plug-in hybrid EVs, strong hybrids) for commercial purposes and public transport. It envisions creation of infrastructure for charging of EVs. The subsidy for two-wheelers is Rs 15,000 per kWh, although the total subsidy was reduced from June 2023 by lowering the cap on maximum subsidy from 40% of vehicle ex showroom cost to 15%.

Furthermore, the government is taking measures to address one of the major concerns regarding EVs: range anxiety (fear of running out of charge in the middle of the journey) due to low availability of public charging infrastructure. To address this concern, and support an ecosystem to accelerate EV sales, the Ministry of Road Transport and Highways is setting up new EV charging stations as well as supporting the expansion of charging stations in homes and commercial centres.

The government support, coupled with rising awareness about EVs, environmental concerns, as well as the expansion in EV infrastructure is driving electrification in India. The EV segment received a real thrust in the last two years backed by model launches at competitive rates, price hikes in ICE vehicles, elevated fuel costs as well as an improvement in infrastructure support.

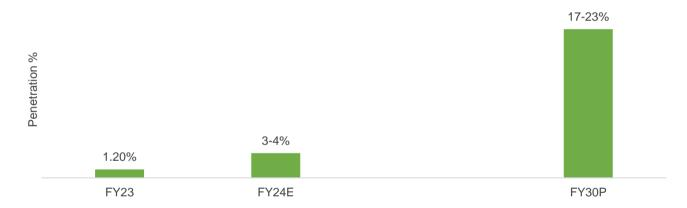
# Passenger vehicles

# Player wise share in EV retails



Source: VAHAN, CRISIL

# EV penetration long term outlook

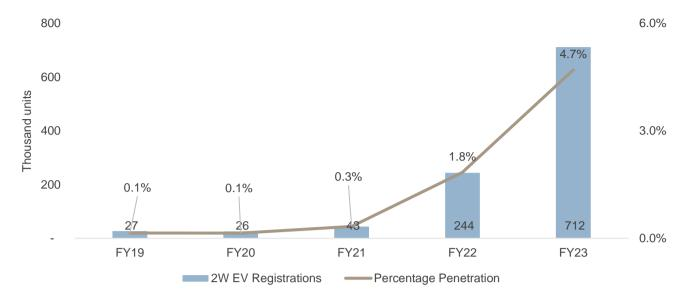


Source: SIAM, SMEV, VAHAN, CRISIL

### **Two-wheelers**

India is the largest two-wheeler market by volume globally. Two-wheelers also comprise a sizeable 75% of India's total automobiles. Thus, the electric revolution needs to include the two-wheeler segment as well.

### EV penetration within domestic two-wheeler industry



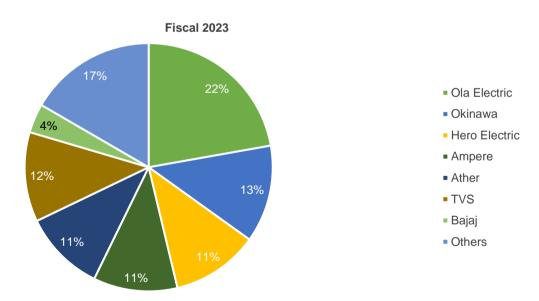
(23) Note: High-speed vehicles have been considered in the analysis; VAHAN figures exclude Telangana and Lakshadweep Source: SIAM, SMEV, VAHAN, CRISIL

# Non-traditional players dominate EV market

Since EVs are simpler to produce than traditional ICE vehicles, many new OEMs have emerged in the space, both start-ups (such as Ather Energy, Simple Energy, and Tork Motors that have developed EV offering indigenously) and established business houses (such as JSW Group foraying into EV manufacturing).

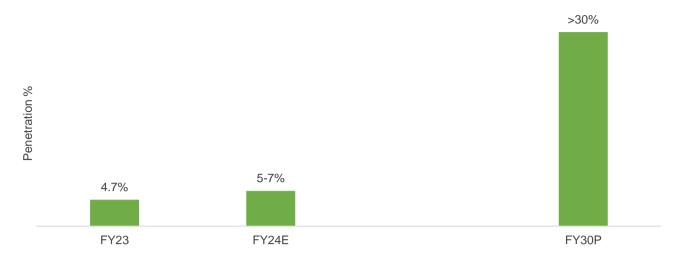
Non-legacy players such as Ola Electric, Ather Energy, Okinawa Scooters, and Ampere EV by Greaves have gained a strong foothold in the domestic e-2W industry, stealing a march on established OEMs, and are disrupting the market with a hope to leverage their first-mover advantage and technological expertise.

### Player-wise share in EV retail sales



Source: VAHAN, CRISIL

### Long-term outlook for EV penetration



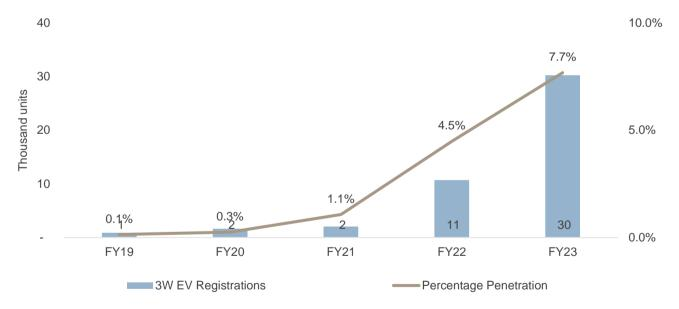
Source: VAHAN, CRISIL

#### Three-wheelers

The price-sensitive three-wheeler segment has seen faster EV adoption than other automobile segments, given the sharp rise in ICE vehicle prices and elevated fuel costs.

Backed by the government's support in the form of subsidy, coupled with EV model launches by traditional OEMs such as Piaggio and Mahindra & Mahindra, EV penetration increased significantly to 7.7% in fiscal 2023. E-3W passenger vehicles, unlike ICE vehicles, do not fall within the ambit of the permit system. This has also led to a shift in customer preference to e-3Ws.

# EV penetration within domestic three-wheeler industry



(24) Note: E-rickshaw has not been considered in the analysis; VAHAN figures exclude Telangana and Lakshadweep Source: SIAM, SMEV, VAHAN, CRISIL

### Large traditional players dominate the EV space

Piaggio and Mahindra & Mahindra currently dominate the e-3W/e-autos retail market, accounting for more than 60% of retail sales. Market leader in the ICE segment, Bajaj has recently entered the e-autos space. It is expected to account for a sizeable share of the e-autos market in fiscal 2024.

# Player-wise share in EV retail sales

Fiscal 2023

■ Piaggio

■ Mahindra Reva

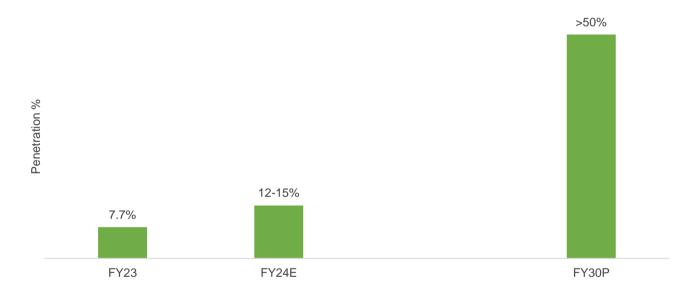
■ Omega Seiki

■ Mahindra & Mahindra

■ Others

Source: VAHAN, CRISIL

# Long-term outlook for EV penetration

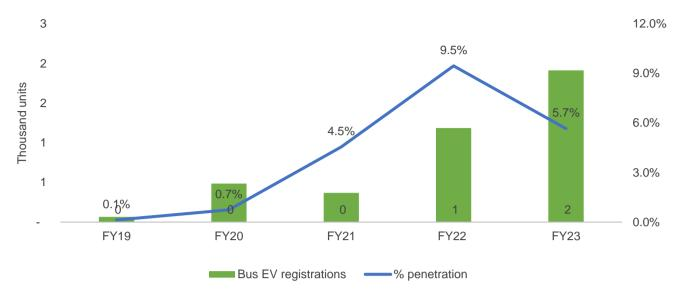


Source: VAHAN, CRISIL

# **Commercial vehicles**

Within the commercial vehicle segment, significant electrification has happened in the bus sub-segment. However, EV penetration in the LCV and MHCV segments is still insignificant. Limited availability of EV options in these segments has restricted EV penetration.

# EV penetration within domestic commercial vehicle industry (buses)



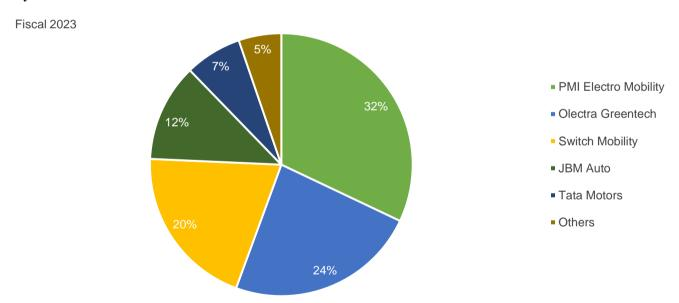
(25) Note: VAHAN figures exclude Telangana and Lakshadweep

Source: MoRTH, CRISIL

# New-age players lead electrification in bus segment

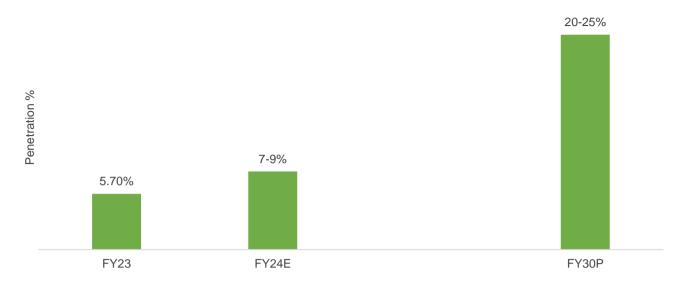
The EV bus industry in India is characterised by the presence of both legacy ICE vehicle players such as Tata Motors and Ashok Leyland (Switch Mobility) and relatively new players such as PMI, Olectra Greentech, and JBM. Other players such as EKA (a subsidiary of Pinnacle Industries) are making new strides in this space.

# Player-wise share in EV retail sales



Source: VAHAN, CRISIL

### EV penetration long-term outlook



Source: VAHAN, CRISIL

### Automobile dealership industry in India

Dealerships form an intrinsic part of the automobile sector, playing the role of an intermediary between the customers and the manufacturers. The dealership plays an indispensable role in the overall vehicle supply chain, providing a local vehicle distribution channel based on a contract with an automaker. It also plays a key role in the aftermarket space by providing maintenance services and supplying spares/automotive parts and accessories.

From manufacturers' perspective, dealers play the crucial role of retail distribution at regional, city and local levels, and provide manufacturers with customer insights that are useful in the production planning of manufacturers.

For financial institutions, dealerships provide a huge business opportunity in the form of retail finance as well as inventory funding. Even for insurance providers, dealerships act as an easy avenue for new customer acquisitions.

A dealership is a one-stop shop for all the below requirements:

- Buying a new vehicle
- Vehicle repair and servicing
- Regular maintenance/ AMC
- Buying necessary spares/ lubricants
- Vehicle accident repair
- Buying a pre-owned vehicle
- Selling/ exchanging an old vehicle
- Availing required financing
- Buying vehicle insurance
- Renewing vehicle insurance
- Vehicle registration
- Vehicle customisation/ beautification
- Buying accessories
- Insurance claims (for accident repair)
- Availing additional services such as anti-rust coating, paint protection, and interior clean-up

As of last fiscal, there were around 20,000 dealerships with nearly 70,000 touchpoints (including sub-dealerships, customer outreach centres, and authorised representatives of the dealer) across India catering to customers of two-wheelers, PVs, CVs, three-wheelers and tractors.

Typically, two-wheelers dominate the number of dealerships (with 55-60% share), followed by PVs (~15%) and CVs (8-10%) — three-wheelers and tractors account for the rest.

# Dealership scenario in India

In India, a typical dealer is associated with one or more manufacturers across vehicle segments: CVs, PVs, two-wheelers, three-wheelers, and tractors. While smaller dealers associate with one particular manufacturer of a single vehicle segment, larger dealers associate with multiple manufacturers across segments, diversifying their investments.

Dealers normally have three types of outlets: sales-service-spares (3S), only sales (1S), and only workshops. Most large dealers have multiple outlets or touchpoints with a few 3S outlets and many workshops/ service stations across the city. They also have a large sub-dealer network that works under the umbrella dealership and caters to smaller semi-urban/ rural areas nearby. A few dealers also have ARDs (authorised representatives of the dealer) that provide the minimal required services to customers in rural areas. ARDs are more prominent in the two-wheeler segment.

For PV dealers, the main dealer has a few 3S dealership outlets in major cities, complemented by a large number of workshops catering to service and maintenance demand. Moreover, PV dealers have an affiliated OEM franchised dealership for pre-owned vehicles, such as True Value, H-Promise, and U Trust.

CV dealers typically have their 3S dealerships outside the city, while the smaller, only sales outlets (especially for LCVs) are located within the city. They also have a large number of workshops on the major highways, providing service support. Separate affiliated pre-owned vehicle dealerships are not common in the CV segment.

Small dealers normally have 1-3 sales outlets and 2-4 workshops in one particular city or town. Large dealers have 10-15 outlets in multiple cities across 1-2 states, with 20-40 service outlets and a network of sub-dealers.

Larger dealerships offer significant advantages and better profitability to dealers in terms of economies of scale, better negotiation with manufacturers, increased workshop revenue, better insurance finance deals, and higher customer retention.

Currently, there are only a handful of very large dealerships in India with more than 100 outlets and a presence across 4-5 states, compared with global dealership giants such as Penske Automotive (320 outlets across the US and the UK), AutoNation (over 340 outlets across the US) and Group 1 Automotive (~200 outlets across the US and UK). Indian dealerships are still in the development stages with significant room for expansion. A large size helps global dealerships expand their top line as well as bottom line, earning a few billion dollars in revenue and 8-20% in gross profits.

In CY2022, Autonation registered \$26.9 billion (10.5% gross margin), Penske Automotive earned \$22.3 billion in revenue (21% EBITDA), while Group 1 Automotive clocked \$16.2 billion (17.2% gross margin).

These global dealerships also have a significant contribution (~30% by revenue, compared with 5-15% for their Indian counterparts) from their pre-owned vehicle business. In volume terms, for global dealerships, 50-55% of vehicles sold are pre-owned, compared with only 20-25% for Indian dealers.

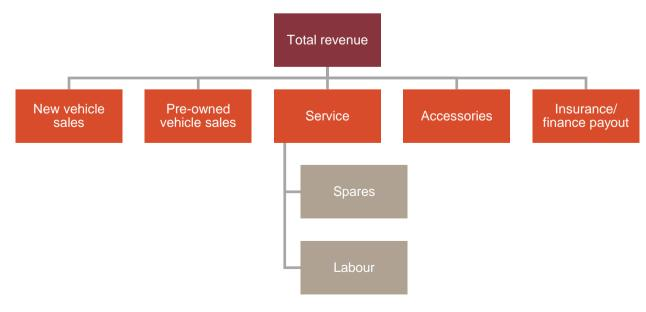
The Indian pre-owned vehicle market (predominant in PVs) is still in a nascent stage, with significant room for growth. The pre-owned PV segment is covered in detail in a separate section.

# Dealership income

An automotive dealer has five major income/ revenue streams: vehicle sales (new and pre-owned), service, accessories sale, and commission from financing and insurance.

Vehicle sales remain the primary source of income, accounting for 60-70% of revenue. It is followed by service (regular maintenance and repair), which accounts for 20-25%. Sale of accessories and insurance/ finance commission account for the remaining 2-7% (for PVs).

# Revenue streams for a dealership

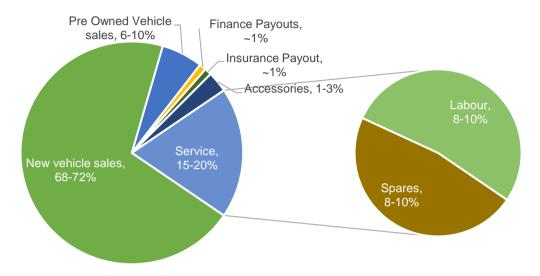


# PV dealership landscape

# Dealer revenue

For a typical PV dealership, there are five major revenue streams.

Typical revenue break-up for a PV dealer

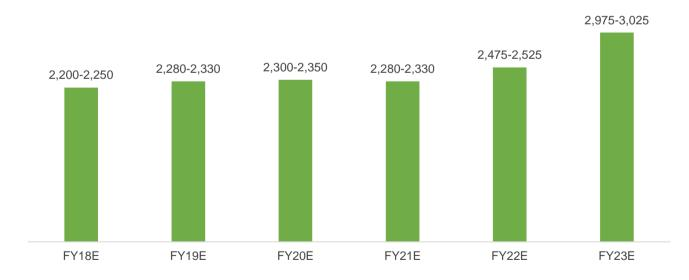


Source: Industry, CRISIL

# **Dealer additions**

PV dealerships formed ~15% of overall dealerships in India last fiscal.

# Trend in number of dealerships

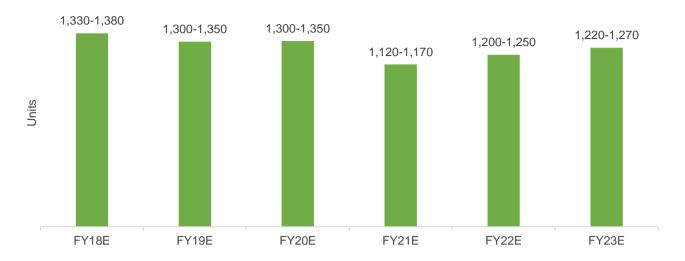


Source: Industry, CRISIL

# Average dealership sales

For a PV dealer, revenue from new vehicle sales forms a dominant 68-72% share of total revenue.

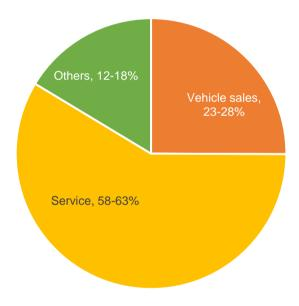
### Average sales per dealership trend for PV dealers



(26) Note: These represent the average retail sales per dealership, which are nearly 3x the average sales per touchpoint Source: Industry, VAHAN, SIAM, CRISIL

# Dealer profitability

### Typical segment-wise share in gross profits



(27) Note: Vehicle sales include new and pre-owned PV sales; others include accessories, finance pay-outs and insurance pay-outs Source: Industry, CRISIL

### **Dealer returns**

Operating margins for PV dealers are typically in the range of 2-5%. Large dealers, given higher economies of scale, operate at 3.5-5% margins, while smaller dealers operate at 2-3%. Return on Capital employed (ROCE) for PV dealers is generally in the range of 10-15% (as per fiscal 2022 performance).

# Dealership growth drivers

- Estimated growth in new PV sales
- Continued traction for pre-owned vehicles
- Rise in average vehicle prices
- Shift towards authorised workshops
- Rising financial penetration
- Digital technology aiding revenue and margin growth

### Added advantage for large dealers

Large dealers, given the sheer size of the business, enjoy added benefits as well as higher economies of scale backing their better finances. Some major advantages are:

- Better negotiation with manufacturers
- Favourable allotment of new dealerships
- Better deals with vendors
- Greater share of service revenue
- Better insurance/ finance deals
- Higher customer retention
- Higher enquiry generation
- Value-added services
- Multiple brand dealerships at single location

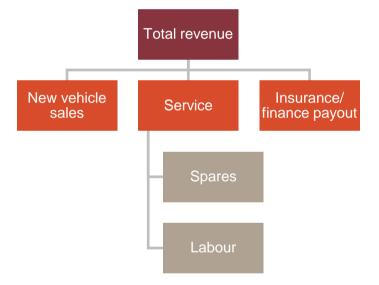
### **Dealership consolidation**

Given the advantages of large dealerships, most dealerships aspire to expand their presence in the market. However, dealerships typically cannot expand exponentially in a short span of time, given the very high investment required to open a new dealership as well as due to the agreement conditions set by manufacturers. Manufacturers expand their dealerships mainly on the basis of the estimated market potential and their market share goals and typically do not allow unrestrained dealership expansion.

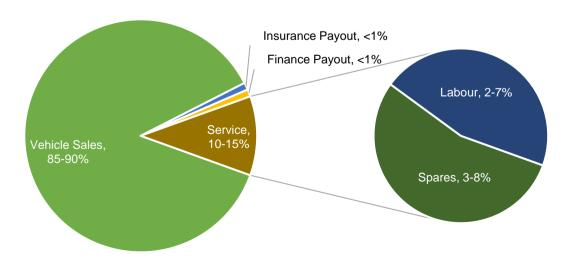
That leaves consolidation as the primary source of business expansion for dealers.

### CV dealership landscape

For a typical CV dealership, there are three major revenue streams.



# Typical revenue break-up for a CV dealer

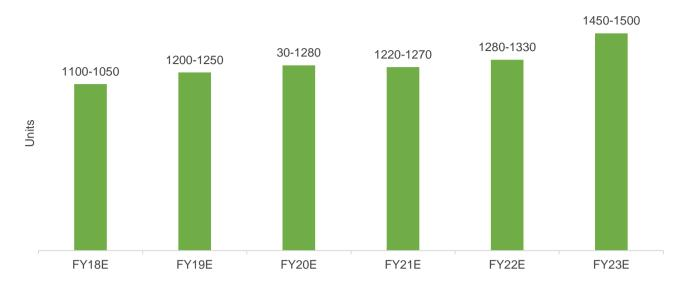


Source: Industry, CRISIL

# **Dealership additions**

CV dealerships form 8-10% of overall dealerships in India.

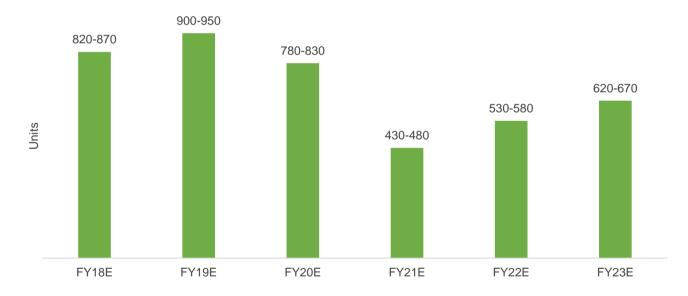
# Number of dealerships



Source: Industry, CRISIL

# Average dealership sales

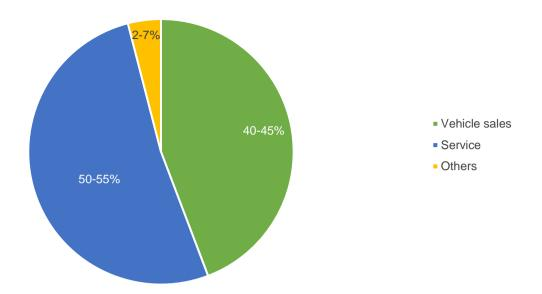
# Average sales per dealership for CV dealers



(28) Note: These represent average retail sales per dealership, which are 3x of the average sales per touchpoint Source: Industry, VAHAN, CRISIL

# Dealer profitability

Typical segment-wise share in gross profit



Source: Industry, CRISIL

#### **Dealer returns**

CV dealers have relatively high fixed costs given the larger size of their workshops and the higher inventory costs. Also, they have limited room to add value to the end product, which limits their EBITDA margins in a modest range of 2-5%.

### Dealership growth drivers

- Estimated growth in new CV sales
- Rise in average vehicle prices
- Shift towards authorised workshops
- Rising financial penetration
- Digital technology aiding revenue and margin growth

### Added advantages for large dealers

Large dealers, given the size of their business, receive additional benefits and have higher economies of scale. A few of the major advantages of large dealers are as follows:

- Better negotiation with manufacturers
- Better deals with vendors
- Higher share of service revenue
- Better insurance/finance deals
- Higher customer retention
- Multiple brand dealerships at a single location

# Player comparison

The tables below compare a few of the noteworthy large PV and CV dealership groups in India. Most of these groups have dealerships of multiple OEMs, comprising the PV, luxury PV and CV segments. However, a few dealers such as Indus Motor, Sai Service and Pebco Motors represent only one manufacturer.

All the below-mentioned dealers are regional players with a stronghold in a few major states. Kataria Automobiles, Sai Service and Navnit Motors are concentrated in western India. Popular Group, Indus Motor and VST Motors dominate southern India.

Player dominance also varies with vehicle segment. For example, Popular Group is among the top three Maruti dealers in Kerala for PVs, while it is the top Tata Motors dealer in the state for  $\text{CVs}^1$ .

-

Based on audited sales figures provided by Popular Group and the corresponding state-level sales/registration details for Maruti Suzuki India Limited and Tata Motors reported by SIAM and MoRTH.

# Player-wise OEM presence

Player	and	Sai Service	Bhandari Automobiles				Competent Automobiles	Pebco Motors	Indus Motor	VST Motors
	Services									
Maruti	✓	✓	✓	✓		✓	✓	✓	✓	
Hyundai										
Tata (PV)										$\checkmark$
Mahindra										
Honda	✓				✓					
Renault					✓					
VW					✓					
Jeep					✓					
JLR	✓					✓				
Mercedes					✓					
BMW						✓				
Ferrari						✓				
Mini						✓				
Porsche				✓		✓				
Tata (CV)	✓		✓							✓
Bharat Benz	✓			✓						
Ashok Leyland					✓					
 Ather	✓									
 Piaggio	✓									

Source: Industry, company website, CRISIL

# Player-wise service offerings

Particulars	Popular Vehicles and Services	Sai Service	Bhandari Automobiles	Kataria Automobiles			Competent Automobiles	Pebco Motors	Indus Motor	VST Motors
New vehicle sales	✓	✓	✓	✓	✓	$\checkmark$	✓	✓	✓	✓
Pre-owned vehicle sales	✓	<b>√</b>	<b>√</b>	✓	✓	✓	✓	✓	✓	✓
Pre-owned vehicle purchase	✓	<b>√</b>	<b>√</b>	✓	✓	✓	✓	✓	✓	<b>√</b>
Service	✓	✓	✓	✓	✓	✓	✓	✓	✓	✓
Spares	✓	✓	✓	✓	✓	✓	✓	✓	✓	✓
Accident repair	✓	✓	✓	✓	✓	✓	✓	✓	✓	✓
Financing	✓	✓	✓	✓	✓	✓	✓	✓	✓	✓
Insurance	✓	✓	✓	✓	✓	✓	✓	✓	✓	✓

Source: Industry, company website, CRISIL

# Player-wise financial comparison (fiscal 2022)

Particulars	Popular Vehicles and Services	Sai Service	Bhandari Automobiles	Kataria Automobiles	Landmark Cars#		Competent Automobiles	Pebco Motors	Indus Motor	VST Motors
Operating revenue (Rs bn)	34.7	26.8	19.7	23.5	29.8	6.4	12.5	1.5	19.8	10.8
Type (national/ regional)	(South)	Regional (West and South)	•	Regional (west)	Regional (west)	_	Regional (North)	_	Regional (south)	Regional (south)
	Maruti	Maruti (PV)		Maruti (PV), Porsche (PV), BharatBenz (CV)	(PV), Renault, VW, Jeep,	(PV), BMW (PV), Ferrari (PV),	Maruti (PV)		Maruti (PV)	Tata Motors (CV and PV)
No. of Outlets		70+	40+	60+	115+	20+	25+	10+	165+	20+
		7.5 3.9	3.0 0.2	3.5 0.9	5.9 2.2	(1.9)		4.8 8.1##	2.5 0.6	5.4 2.8

Particulars	Popular Vehicles	Sai Service	Bhandari Automobiles	Kataria Automobiles			Competent Automobiles	Pebco Motors	Indus Motor	VST Motors
	and					*				
	Services									
RoCE (3-year	15	25	11	11	14	4	12	12	9	13
moving average)										
(%)										
Return on	12	14	6	14	38	NM	7	18	15	22
Tangible										
Networth (%)										
Gearing Ratio	1.4	0	6.9	3.4	1.8	NM	0.5	0.1	3.2	1.2

(29) Note:

- (30) \*: Data for fiscal 2021, fiscal 2022 data is not available; Number of outlets as of September 2023 based on company websites
- (31) Return on Tangible Networth: PAT/ Tangible Networth; Gearing is calculated as Total Debt/ Tangible Networth
- #: Proforma Revenue (As per company Annual Report) for fiscal 2023 was Rs 45.9 billion. Proforma Revenue includes reported revenue + value of cars sold under Mercedes Benz Agency Model less Agency Commission
- (32) ##: Non-operating income including profit on sale of investments, profit on sale of assets and rental income pushed PAT in fiscal 2022 Source: Ministry of Corporate Affairs, Annual Reports, CRISIL

### Player-wise financial comparison (fiscal 2023)

Particulars	Popular Vehicles and Services	Landmark Cars#	Competent Automobiles
Operating revenue (Rs bn)	48.8	33.8	17.3
OP. margin (%)	4.5	7.1	3.7
PAT Margin (%)	1.3	2.5	1.4
RoCE (3-year moving average) (%)	19	22	10
Return on Tangible Networth (%)	20	21	8
Gearing Ratio	1.6	0.7	0.5

(33) Note: Fiscal 2023 numbers are not available for other players

(34) Return on Tangible Networth: PAT/ Tangible Networth; Gearing is calculated as Total Debt/ Tangible Networth

Source: Ministry of Corporate Affairs, Annual Reports, CRISIL

<sup>#:</sup> Proforma Revenue (As per company Annual Report) for fiscal 2023 was Rs 45.9 billion. Proforma Revenue includes reported revenue + value of cars sold under Mercedes Benz Agency Model less Agency Commission

#### **OUR BUSINESS**

Some of the information in the following section, especially information with respect to our plans and strategies, contain forward-looking statements that involve risks and uncertainties. You should read the section titled "Forward Looking Statements" on page 24 for a discussion of the risks and uncertainties related to those statements and also the section titled "Risk Factors" on page 26 for a discussion of certain factors that may affect our business, financial condition or results of operations. Our actual results may differ materially from those expressed in or implied by these forward-looking statements. Our Financial Year ends on March 31 of each year, and references to a particular Financial Year are to the twelve months period ended March 31 of that year.

Unless otherwise stated or the context otherwise requires, the financial information used in this section is derived from our Restated Financial Information included in this Draft Red Herring Prospectus on page 231. Certain information contained in this section is derived from the CRISIL Report titled "Industry Assessment of Automobile Dealership industry in India" dated September 2023, which was commissioned and paid for by our Company exclusively for the Offer ("CRISIL Report"), for the purpose of understanding the industry in connection with this Offer. A copy of the CRISIL Report will be available on our Company's website at www.popularmaruti.com/investor-relations/investor-update/reports/industry-report/ from the date of the Red Herring Prospectus until the Bid/Offer Closing Date. Unless otherwise indicated, financial, operational, industry and other related information derived from the CRISIL Report and included herein with respect to any particular year refers to such information for the relevant financial year. See "Certain Conventions, Use of Financial Information and Market Data and Currency of Presentation – Industry and Market Data" and "Risk Factors - Internal Risk Factors - This Draft Red Herring Prospectus contains information from industry sources including the industry report commissioned from CRISIL exclusively for the Offer and paid for by the Company. Investors are advised not to place undue reliance on such information" on pages 22 and 44, respectively.

Unless otherwise indicated or the context otherwise requires, in this section, references to "the Company" or "our Company" are to Popular Vehicles and Services Limited on a standalone basis, and references to "the Group", "we", "us", "our", are to Popular Vehicles and Services Limited and its Subsidiaries on a consolidated basis.

#### Overview

We are a leading diversified automobile dealership in India in terms of revenue as of Fiscal 2023, (*Source: CRISIL Report*) having a fully integrated business model. We cater to the complete life cycle of vehicle ownership, right from the sale of new vehicles, servicing and repairing vehicles, distributing spare parts and accessories, to facilitating sale and exchange of preowned vehicles, operating driving schools and facilitating the sale of third-party financial and insurance products. We categorise our automobile dealership business into three key segments, namely, (a) passenger vehicles including luxury vehicles, (b) commercial vehicles and (c) electric two-wheeler and three-wheeler vehicles, which contributed to our revenue from operations aggregating ₹30,143.51 million, ₹15,702.54 million and ₹559.05 million, respectively, in Fiscal 2023.

We operate (a) passenger vehicle dealerships covering economy, premium and luxury vehicles across our dealerships for the following OEMs: (i) Maruti Suzuki India Limited ("Maruti Suzuki") for both Arena and Nexa, through our Company, (ii) Honda Cars India Limited ("Honda") through our Subsidiary, VMPL, and (iii) Jaguar Land Rover India Limited ("JLR") through our Subsidiary, PAWL; (b) commercial vehicle dealerships of (i) Tata Motors Limited ("Tata Motors (Commercial)"), through our Subsidiary, PMMIL and (ii) Daimler India Commercial Vehicles Private Limited ("BharatBenz"), through our Subsidiary, PMPL; and (c) electric three-wheeler vehicle dealership of Piaggio Vehicles Private Limited, including commercial and cargo vehicles ("Piaggio"), through our Subsidiary, KGPL and electric two-wheeler vehicle dealership of Ather Energy Private Limited ("Ather"), through our Subsidiary, KCPL. Our presence across vehicle categories, including passenger vehicles, commercial vehicles, and electric two-wheeler and three-wheeler vehicles, further diversifies our revenue streams.

As of Fiscal 2023, passenger vehicle sales in India were concentrated in a few major states. The top 5 states are Maharashtra, Uttar Pradesh, Gujarat, Karnataka, and Tamil Nadu. These states cumulatively contributed to more than 40.00% of national sales. In Fiscal 2023, Kerala, Tamil Nadu and Maharashtra featured in the top 10 contributing states of the country, contributing 23.00% to the national sales. In line with the overall domestic market, Maruti Suzuki dominated sales in all these states. (*Source: CRISIL Report*)

As of July 31, 2023, we operated through our network of 59 showrooms, 126 sales outlets and booking offices, 31 pre-owned vehicle showrooms and outlets, 134 authorised service centres, 40 retail outlets, and 24 warehouses located across 14 districts of Kerala, 8 districts in Karnataka, 12 districts in Tamil Nadu and 7 districts in Maharashtra. While our sales outlets and booking offices complement our sales through our showrooms, our retail outlets facilitate sale and distribution of spare parts and accessories.

The automobile industry is one of the primary contributors to the Indian economy. Its contribution to India's GDP has increased from 2.80% in Fiscal 1993 to approximately 7.10% in Fiscal 2023. India's domestic automobile market is one of the largest automobile markets in the world, with annual domestic sales of over 20 million vehicles in Fiscal 2023. Further, in Fiscal 2023, domestic automobile industry was dominated by the two-wheeler vehicle sub-segment which contributed more than 70.00% to the overall automobile industry, followed by passenger vehicles contributing 18.00% of automobile sales volume in Fiscal 2023. Tractors, commercial vehicles and three-wheeler vehicles contributed the rest 10.00%. (Source: CRISIL Report) With

the growth of the automobile industry, we have achieved significant organic growth in our revenue from sales over the past three Fiscals.

We acquired 11 service centres and 2 showrooms from a dealer of Maruti Suzuki in Kerala in 2021. Further, we acquired 8 showrooms, 17 service centres and 3 sales outlets and booking offices of BharatBenz in Tamil Nadu and Maharashtra. We have also expanded our post-sale services and repair verticals in the last three Fiscals. Our revenue from servicing of passenger vehicles and commercial vehicles has seen a significant increase, from ₹3,651.64 million and ₹675.06 million in Fiscal 2021 to ₹5,716.13 million and ₹1,418.65 million in Fiscal 2023, respectively. In Fiscal 2023, we were ranked 'All India Highest in the Bodyshop Load' for Maruti Suzuki. Further, the number of electric two-wheeler and three-wheeler vehicles sold by us has also increased from 252 in Fiscal 2022 to 3,381 in Fiscal 2023.

# Our key segments are as follows:

### 1. Passenger Vehicles

We operate passenger vehicle dealerships of Maruti Suzuki, Honda and JLR. Our passenger vehicle offerings cover a complete spectrum of vehicles ranging from economy to premium and luxury vehicles including electric vehicles. Our product and brand mix is well-suited to what customers demand in the markets where we operate. During Fiscal 2023, we sold an aggregate of 33,681 passenger vehicles across our dealerships.

The first dealership in Kerala for Maruti Suzuki vehicles was awarded to our Company in 1984 and formed part of the first batch of dealerships awarded by Maruti Suzuki across India. Our Maruti Suzuki dealerships are operated under the 'Popular' brand and cater to economy and premium passenger vehicles under the brands, 'Arena' and 'Nexa'. Our Maruti Suzuki dealerships are operated through 19 showrooms, 82 sales outlets and booking offices, 29 pre-owned vehicle showrooms and outlets and 70 authorised service centres located across Kerala and Tamil Nadu, as of July 31, 2023. In Fiscal 2023, we were recognised as the seventh largest selling Maruti Suzuki dealership in India under the Arena network (by volume), and the ninth largest selling Maruti Suzuki dealership in India under the Nexa network (by volume). Maruti Suzuki was the highest contributor to sales of passenger vehicles in Kerala and Tamil Nadu, accounting for 49.00% and 37.00%, respectively, of the total sales volume mix in these states in Fiscal 2023. (Source: CRISIL Report)

We commenced our Honda dealership in 2008 in Kerala. Our Honda dealership is operated under the 'Vision' brand and caters to the premium vehicle sub-segment of our passenger vehicle offerings. Our Honda dealership was operated through 8 showrooms, 3 sales outlets and booking offices and 8 authorised service centres located across 6 districts in Kerala as of July 31, 2023. In Fiscal 2023, we were recognised as the sixth largest Honda dealership in India in terms of volume of sales. In Fiscal 2023, we contributed to the sale of 35.44% of Honda's total sales volume mix in Kerala.

We commenced our JLR dealership in 2010 in Karnataka. Our JLR dealership is operated under the 'Marqland' brand and caters to the luxury vehicle sub-segment of our passenger vehicle offerings. Our JLR dealership was operated through 2 showrooms and 3 authorised service centres and 1 pre-owned vehicle outlet in Karnataka as of July 31, 2023. In Fiscal 2023, our total revenue from sale of luxury passenger vehicles was ₹1,873.02 million.

#### 2. Commercial Vehicles

We operate commercial vehicle dealerships of Tata Motors (Commercial) and BharatBenz.

We were awarded our first commercial vehicle dealership by Tata Motors (Commercial) in 1997. Our Tata Motors (Commercial) dealership is operated under the 'Popular Mega Motors' brand and caters to a wide range of commercial vehicles offered by Tata Motors. Our Tata Motors (Commercial) dealership was operated through 13 showrooms, 33 sales outlets and booking offices and 27 authorised service centres across 14 districts of Kerala and 5 districts of Tamil Nadu as of July 31, 2023. We were the fourth largest commercial vehicle dealership of Tata Motors (Commercial) in terms of sales volumes in Fiscal 2023. In Fiscal 2023, we contributed to the sale of 81.26% and 51.45% of the total Tata Motors (Commercial) vehicles sold in Kerala and Tamil Nadu, respectively.

Our BharatBenz dealership is operated under the 'Prabal Trucking' brand and caters to a range of commercial vehicles. As of Fiscal 2023, our BharatBenz dealership was operated through 8 showrooms, 2 sales outlets and booking offices and 17 authorised service centres, across 7 districts in Maharashtra and 8 districts in Tamil Nadu. In Fiscal 2023, we sold 391 BharatBenz vehicles.

We also sell commercial vehicles of Maruti Suzuki since February 2019, and sold 200 commercial vehicles, as of Fiscal 2023.

### 3. Electric Two-Wheeler and Three-Wheeler Vehicles

We entered the electric two-wheeler and three-wheeler vehicles segment in 2021 and we operate our electric two-wheeler and three-wheeler vehicle dealerships of Ather and Piaggio, respectively.

Our Piaggio dealership is operated under the 'Ecomarq' brand and caters to a wide range of electric three-wheeler vehicles. Our Piaggio dealership was operated through 6 showrooms and 6 authorised service centres across 6 districts in Kerala as of July 31, 2023. As of September 25, 2023, KGPL was recognised as the biggest dealer of Piaggio electric three-wheeler vehicles in Kerala and the fifth largest dealer at an all-India level.

Our Ather dealership is operated under the 'Ecomarq' brand and caters to a wide range of electric two-wheeler vehicles. Our Ather dealership was operated through 3 showrooms, 5 sales outlets and booking offices, and 3 authorised service centres across 2 districts in Kerala and 1 district in Tamil Nadu as of July 31, 2023.

The total number of showrooms, sales outlets and booking offices and authorised service centres, across our three business segments is as follows:

Particulars	Fiscal 20	)23	Fiscal 2	2022	Fiscal 2	021
	No. of showrooms and sales outlets	No. of service centres	No. of showrooms and sales	No. of service centres	No. of showrooms and sales	No. of service centres
	and booking offices	centres	outlets and	centres	outlets and booking offices	centres
Passenger Vehicles	offices		booking offices		booking offices	
Maruti Suzuki (New Vehicles)	97	68	96	63	84	48
Maruti Suzuki (Pre-Owned)	30	N/A	27	N/A	22	N/A
Honda	11	8	9	8	8	7
JLR	2	3	2	3	3	3
Commercial Vehicles						
Tata Motors	48	27	44	25	41	25
Bharat Benz	10	17	N/A	N/A	N/A	N/A
<b>Electric Two-wheeler and Thre</b>	ee-wheeler					
Piaggio	6	5	5	4	N/A	N/A
Ather	7	2	1	N/A	N/A	N/A
Totals	211	130	184	103	158	83

#### Our other business verticals are as follows:

Services and Repairs: Our services, repairs and maintenance under each of our dealerships include work undertaken during warranty period, outside warranty period paid by the customer, running repair and collision repair services. In Fiscal 2023, we serviced 791,360 passenger vehicles including 5,212 luxury vehicles, 163,013 commercial vehicles, 1,918 electric two-wheeler vehicles and 857 electric three-wheeler vehicles through our network of 130 authorised service centres across our dealerships. In fiscal 2023, we were ranked (i) number one at national level, in terms of volume of services (Arena and Nexa) handled for Maruti Suzuki, (ii) number one dealership for Honda in terms of volume of services in Kerala, (iii) third largest retailer of JLR in terms of the service volume, by the combined service volume of both outlets at Bangalore and Mangalore, (iv) third largest commercial vehicle dealership group for Tata Motors in terms of services handled, (v) first, on a national level, in terms of the service satisfaction index for BharatBenz, (vi) twenty seventh on a national level in terms of volume of services handled for Ather, and (vii) fifth biggest dealer, all India level, for Piaggio.

*Pre-Owned Vehicles:* We deal in the exchange, acquisition and sale of pre-owned passenger vehicles across our vehicle dealerships. In Fiscal 2023, we sold an aggregate of 11,806 pre-owned vehicles through 31 dedicated pre-owned vehicle showrooms and sales outlets and booking offices and 29 of our new passenger vehicles showrooms in Kerala, Tamil Nadu and Karnataka.

Spare Parts and Accessories Distribution: We commenced our spare parts and accessories distribution business in 2005, through our Subsidiary, PADL. As on July 31, 2023, our spare parts and accessories distribution business was operated through 65 touch points comprising of 1 multi-brand pre-owned vehicle retail outlet under the brand name 'Kartrenz', 40 retail outlets and 24 warehouses across Kerala and Karnataka. We have catered to 3,200 customers including active sellers, independent workshops, authorised service centres and vehicle dealers over the last 18 years.

Facilitating the Sale of Third-party Financial and Insurance Products: As part of our bouquet of offerings, we also facilitate the sale of various third-party finance and insurance products in relation to the vehicles sold by us, extended warranty and maintenance contracts, as well as replacement and aftermarket services for automobile products. As of July 31, 2023, we facilitated the sale of 11,923, and renewal of 67,717, third-party insurance policies, aggregating to a gross premium of ₹926.02 million and facilitated financial assistance aggregating to ₹6,138.94 million to our customers through our empanelled lenders.

*Driving Schools:* We set up our first driving school in Ernakulam in the year 2006. Over the years, we expanded our network of driving schools by setting up a total of 7 driving schools across Kerala.

With leading diversified automobile dealerships and a fully integrated business model, the Kuttukaran Group (the group of entities and business operated by our Promoters and their immediate relatives) has over 70 years of experience in the automobile industry. John K. Paul, our Whole Time Director and one of our Promoters has over 49 years of experience in the automobile sector. He is currently the President of the Kerala Automobiles Dealers Association. Francis K Paul, our Whole Time Director

and one of our Promoters has over 49 years of experience in the automobile sector. Naveen Philip, our Managing Director and one of our Promoters has over 26 years of experience in the automobile industry. The experience and diversity of our management team and our Promoters and the long-standing presence of the Kuttukaran Group in the automobile industry have enabled us to become valued partners of each of our OEMs giving us a distinct competitive advantage in the industry in which we operate and has also helped us expand our business considerably by making strategic acquisitions over the years.

We have demonstrated financial performance, with our PAT growing from ₹324.55 million in Fiscal 2021, to ₹640.74 million in Fiscal 2023. A snapshot of our key performance indicators for Financial Years ended 2023, 2022 and 2021 are set out below:

Sr.	Metric	Unit	Financial Year	Financial Year ended 2022	Financial Year
No.			ended 2023		ended 2021
1.	Sales Volumes				
	-Number of new vehicles sold	#	47,820	37,871	35,105
	-Number of pre-owned vehicles sold	#	11,806	10,594	10,098
	-Number of vehicles serviced	#	957,148	721,400	646,280
2.	Revenue from Operations	₹ million	48,750.02	34,658.79	28,935.25
	-Sales of new vehicles	₹ million	33,305.06	23,222.61	19,395.41
	-Sale of spare parts and accessories	₹ million	6,820.19	4,687.13	3,783.64
	-Sale of pre-owned vehicles	₹ million	3,705.97	2,872.81	2,473.08
	-Sale of services	₹ million	2,872.91	2,183.97	1,803.63
	-Other Operating income	₹ million	2,045.89	1,692.27	1,479.49
3.	Total Income	₹ million	48,926.28	34,841.99	29,192.52
4.	Profit for the year	₹ million	640.74	336.69	324.55
5.	Earnings Per Share				
	- Basic	₹	10.22	5.37	5.17
	- Diluted	₹	10.22	5.37	5.17
6.	Inventory turnover days	days	38	45	47
7.	Working capital days	days	34	37	35
8.	Net cash generated from operating activities	₹ million	1,088.93	696.92	951.74
9.	Gross Profit	₹ million	7,324.03	5,491.10	4,604.97
10.	Gross Margin	%	15.02%	15.84%	15.91%
11.	EBITDA	₹ million	2,348.46	1,786.63	1,748.53
12.	EBITDA Margin	%	4.80%	5.13%	5.99%
13.	PAT Margin	%	1.31%	0.97%	1.11%
14.	RoE	%	18.68%	12.03%	13.19%
15.	RoCE	%	18.32%	16.79%	17.09%
16.	Net Debt / EBITDA	times	2.03	1.97	1.68
17.	Debt to Equity	times	1.47	1.33	1.44
18.	Net worth	₹ million	3,430.44	2,798.86	2,460.02

# Strengths

### Long standing presence in the automobile industry and well-established relationships with leading OEMs

The Kuttukaran Group entered the automobile industry in 1953 with the commencement of the automobile spare parts and accessories business. We have since forayed into the automobile dealership business by partnering with various leading OEMs. Maruti Suzuki and Honda represented approximately 41.00% and 2.00% of the passenger vehicles market share in India in Fiscal 2023, respectively. Tata Motors (Commercial) represented 40.00% of the commercial vehicles market share in India in Fiscal 2023. Piaggio and Ather represented 27.00% and 11.00% of electric three-wheeler and electric two-wheeler vehicles market share (retail sales) in India in Fiscal 2023, respectively. (Source: CRISIL Report)

We set up the first Maruti Suzuki showroom in Trivandrum, Kerala in 1984 under the "Popular" brand. We have since then strategically expanded our dealership network across the value-chain, from economy to premium to luxury vehicles, by partnering with Honda and JLR in 2008 and 2010, respectively, and subsequently partnering with Ather and Piaggio in 2021. We also entered the commercial vehicle dealership space in 1997 by partnering with Tata Motors (Commercial). We have further diversified our operations within the automobile dealership space by commencing our spare parts and accessories distribution business in 2005.

We believe that our long-term association with our OEMs and our strong business capabilities have resulted in us becoming a valued partner of these OEMs. Further, we have been able to form new dealership associations with commercial vehicle manufacturers such as BharatBenz. Our dealerships have consistently been validated by majority of OEMs by various awards and accreditations. For instance, we have been categorised within the "Royal Platinum Band" by Maruti Suzuki for our Arena dealership in Kerala, "Gold Band" by Maruti Suzuki for Arena dealership in Chennai, and "Alpha Band" by Maruti Suzuki for our Nexa dealership in Fiscal 2023. Further, we believe that each of our brands, namely, "Popular", "Vision", and "Marqland" under which we operate our Maruti Suzuki, Honda and JLR dealerships, respectively, is widely recognised in South India by our customers. Kuttukaran Group obtained third rank at India's coveted ET auto top dealers list 2022 from the Economic Times. We also received the 'Top Dealer of the Year – South' award from ET Auto in 2023, our Marqland dealership was also recognised as the 'Best Luxury Car Dealership' at the Times Business Awards in 2018.

### Penetration in markets in which we operate complemented by innovative marketing strategies

As of July 31, 2023, our network comprised of 29 showrooms and 85 sales outlets and booking offices for sale of new passenger vehicles, 21 showrooms and 36 sales outlets and booking offices for sale of commercial vehicles, 81 authorised service centres for servicing and repair of passenger vehicles and 44 authorised service centres for servicing and repair of commercial vehicles; and 9 dedicated showrooms and 22 sales outlets and booking offices for sale of pre-owned passenger vehicles. The break-up of our sales and services network of our Maruti Suzuki, Honda, JLR, Tata Motors (Commercial), BharatBenz, Piaggio and Ather dealerships as of July 31, 2023, is set out below:

OEM	Showrooms	Sales Outlets and Booking Offices	Service Centres	Showrooms and Sales Outlets and Booking Offices only for Pre- Owned Vehicles
Passenger Vehicles				
Maruti Suzuki	19	82	70	29
Honda	8	3	8	•
JLR	2	-	3	1
Subtotal – Passenger Vehicles	29	85	81	30
Commercial Vehicles				
Tata Motors (Commercial)	13	33	27	1
BharatBenz	8	3	17	•
Subtotal – Commercial Vehicles	21	36	44	
Electric Two-wheeler and Three-wheeler Vehicles				
Piaggio	6	-	6	
Ather	3	5	3	-
Subtotal – Electric 2W and 3W Vehicles	9	5	9	-
Total	59	126	134	30

We have a deep penetration in semi-urban and rural areas in the states we operate in, which is attributable to several innovative models adopted by us including the "hub and spoke" model in respect of Maruti Suzuki and Tata Motors (Commercial) dealerships in Kerala, wherein our showrooms serve as a "hub" to our sales outlets and booking offices located in small towns and rural areas under the showroom. Our sales outlets and booking offices are typically operated out of smaller premises showcasing one or more vehicle models and are each managed by designated sales representatives with all other operational support being provided by our showrooms. Our showrooms, sales outlets and booking offices are present in almost all district of Kerala. We have 113 sales outlets and booking offices spread across 14 districts in Kerala, which significantly contributes towards increasing our brand recall among potential buyers across the state of Kerala. Similarly, the number of showrooms, sales outlets and booking offices, authorised service centres, and pre-owned vehicles showrooms and sales outlets as of July 31, 2023, are set out below:

State	Showrooms	Sales Outlets and Booking Offices	Service Centres	Showrooms and Sales Outlets and Booking Offices only for Pre-Owned Vehicles
Kerala	41	113	99	28
Tamil Nadu	15	11	25	2
Karnataka	2	•	3	1
Maharashtra	1	2	7	-

As of July 31, 2023, as part of our Maruti Suzuki dealership operations, we had 424 field sales executives in semi-urban and rural areas in Kerala who conduct field campaigns in order to increase our penetration in such areas. 31.52%, 34.52% and 35.49% of our sales under our Maruti Suzuki dealership for Fiscals 2023, 2022 and 2021, respectively, were attributed to our sales outlets and booking offices. Given our deep penetration in semi-urban and rural areas in Kerala, we believe that we are well poised to meet such increase in demand.

We have also introduced innovative marketing strategies to improve customer engagement and increase footfalls at each of our showrooms, sales outlets and booking offices and service stations. We have dedicated online portals through which customers can browse through our offerings, make bookings and book test drives. We organise regular customer meets, print advertisements and online contests that adds to our brand recall.

Our expansive network of touch points, coupled with innovative marketing strategies, has helped us expand our reach in the markets in which we operate and tap into underserved geographies.

# Fully integrated business model leading to business stability and higher margin

We believe that our diversified automobile dealerships and a fully integrated business model contributes to our position as a leading automobile dealership player. In addition to benefiting from the inherent synergies arising out of our business verticals, our diversified income streams also contribute to higher profitability margins at our dealerships. Our PAT increased from ₹324.55 million in Fiscal 2021 to ₹640.74 million in Fiscal 2023. Further, we have marked an increase in our revenue from sales due to an increase in the sales of Nexa vehicles in Fiscal 2023. Increasing demand and sales of electric vehicles and a

consistent growth in the sale of electric two-wheeler and three-wheeler vehicles, in India in Fiscal 2023, has also contributed significantly towards our growth. In Fiscal 2023, we have also entered into an arrangement with Kochi Metro Rail Limited, a joint venture of the Government of India and the Government of Kerala, for the sale of electric three-wheeler vehicles for convenient transportation of their employees within the state.

In fiscal 2023, we were ranked (i) number one at national level, in terms of volume of services (Arena and Nexa) handled for Maruti Suzuki, (ii) number one dealership for Honda in terms of volume of services in Kerala, (iii) third largest retailer of JLR in terms of the service volume, by the combined service volume of both outlets at Bangalore and Mangalore, (iv) third largest commercial vehicle dealership group for Tata Motors in terms of services handled, (v) first, on a national level, in terms of the service satisfaction index for BharatBenz, (vi) twenty seventh on a national level in terms of volume of services handled for Ather, and (vii) fifth biggest dealer, all India level, for Piaggio. Further, in Fiscal 2023, we were also ranked (i) seventh largest passenger vehicle dealership for Maruti Suzuki in terms of sales by volume, (ii) sixth largest car dealership for Honda in terms of sales by volume, (iii) fifth largest retailer for JLR in terms of retail sales by volume, (iv) fourth largest commercial vehicle dealership group for Tata Motors in terms of sales volume, (v) second, on a national level in terms of volume of sales handled for BharatBenz, (vi) ninth on a national level in terms of volumes of sale handled for Ather, and (vii) fifth biggest dealer, all India level, for Piaggio. We offer fully integrated services through our authorised service centres that contribute to highermargin revenues at each of our dealerships and helps mitigate the cyclicality that has historically impacted some elements of the automobile sector. Our authorised service centres contributed to 14.60%, 15.29%, and 14.82% of our total revenue and 55.48%, 54.10%, and 53.44% of our EBITDA during the Fiscals 2023, 2022, and 2021, respectively; and our spare parts and accessories distribution vertical contributed to 7.39%, 7.70%, and 6.24% of our EBITDA during the Fiscals 2023, 2022, and 2021, respectively. We serviced 791,360 passenger vehicles and 163,013 commercial vehicles, through our network of 130 authorised service centres during Fiscal 2023.

We serviced 20 vehicles, for each new vehicle sold by us in Fiscal 2023. Our services and repair vertical at each of our dealerships comprise of work undertaken during warranty period, outside warranty period paid by the customer, running repair and collision repair services. For our Maruti Suzuki dealership, collision repair services contribute to higher margins under our services and repairs vertical and formed a significant portion of services and repair work undertaken by us in the last three Fiscals comprising 21.47%, 20.13%, and 19.19% of all services and repairs and 76.22%, 63.43%, and 54.19% of service and repairs EBITDA undertaken by us during Fiscals 2023, 2022, and 2021, respectively.

Further, our service centres act as points of renewal for vehicle insurance policies from the second year onwards. Out of the total vehicles sold, 60.51% are brokered by us for finance and 90.07% are insured by insurance policies facilitated by us. As part of our after sales services, during Fiscal 2023, we have facilitated the sale of 43,071 and renewal of 235,935 third-party insurance policies, aggregating to a gross premium of ₹2.611.84 million and facilitated financial assistance aggregating ₹20,253.24 million to our vehicle customers from our empanelled lenders. Sale of such extended finance and insurance products also helps increase our service and spare parts business by building a customer base for future repair work at our locations.

Our OEMs offer maintenance programs packaged with the vehicle sale and permit warranty work to be performed only at authorised service centres such as ours. In addition, our emphasis on selling extended service contracts has bolstered our service and repairs vertical in each of our dealerships by ensuring customer stickiness beyond the term of the standard manufacturer warranty period. We believe that our brand mix, distribution reach and the complexity of modern vehicles, combined with our investment in trained technicians and advanced facilities and our emphasis on selling extended service contracts and synergies across our business segments and verticals have bolstered our business growth.

# Proven ability to identify and capture inorganic as well as organic growth opportunities

As part of our strategic plan to expand our business into other territories and states, we acquired the entire operations of a sizeable spare parts distributor in Karnataka, in Fiscal 2019, which helped us gain established business channels and a steady foothold in Karnataka. The business division acquired by us contributed to a total turnover of ₹311.15 million and contributed to 12.25% of our total turnover and 6.63% of the total EBITDA of the Company for Fiscal 2023. We took over eleven service centres and two showrooms from a dealer for Maruti Suzuki in Kerala in 2021. Further, we acquired 8 showrooms, 17 service centres and 3 sales outlets and booking offices for BharatBenz in Tamil Nadu and Maharashtra. Such strategic acquisitions were made considering the consequent geographic and dealership addition to our business operations. Post such acquisitions, we carry on the business under our own brand name. We have successfully been able to integrate the businesses acquired through such strategic acquisitions.

We have also achieved organic growth by identifying underserved locations, including through consultation with OEMs, and by setting up new outlets in such areas. We have added 22 showrooms, 23 sales outlets and booking offices and 47 service stations across all our dealerships from Fiscal 2021 to Fiscal 2023.

### Consistent track record of profitable financial performance and increasing growth

We reported a total income of ₹48,926.28 million, ₹34,841.99 million and ₹29,192.52 million for Fiscals 2023, 2022, and 2021, respectively. Our EBITDA was ₹2,348.46 million, ₹1,786.63 million and ₹1,748.53 million for Fiscals 2023, 2022, and 2021, respectively. Our profit for the year was ₹640.74 million, ₹336.69 million and ₹324.55 million for Fiscals 2023, 2022, and 2021, respectively.

While our growth is driven by the growth of the OEMs, growth through addition of new OEMs like BharatBenz, Piaggio and Ather to our portfolio has benefited us in recent years. Further expansion of business through increase in touchpoints across all the states in which we have presence and creating a presence in new states, like Maharashtra, has attributed to increase in the sales in new geographies. The growth in the premium category of passenger vehicles for our existing OEMs like Maruti Suzuki through increase in Nexa sales in the last three years general growth of our OEMs like Maruti Suzuki and Honda being the biggest automobile dealerships of our Company in the passenger vehicle segment, has helped us expand our business and strengthen our growth. Further, general growth in demand for electric vehicles in the Indian market and increase in production of electric vehicles by our OEMs, coupled with the growth in the electric two-wheeler and three-wheeler vehicle sales and services segment has further attributed to the growth of our business.

We believe our ability to consistently demonstrate growth in our business has led to a consistent track record of profitable financial performance.

### Experienced promoters and management team

The Kuttukaran Group (the group of entities and business operated by our Promoters and their immediate relatives) has over 70 years of experience in the automobile industry. John K. Paul, our Whole Time Director and one of our Promoters has over 49 years of experience in the automobile sector. He is currently the President of the Kerala Automobiles Dealers Association. Francis K Paul, our Whole Time Director and one of our Promoters has over 49 years of experience in the automobile sector. Naveen Philip, our Managing Director and one of our Promoters has over 26 years of experience in the automobile industry.

We believe that the experience, and diversity of our management team and our Promoters and the long standing presence of the Kuttukaran Group in the automobile industry have enabled us to become valued partners of each of our OEMs giving us a distinct competitive advantage in the industry in which we operate. Commencing with the establishment and operation of our first showroom in Trivandrum in 1984 and the subsequent expansion of our network in South India, we believe that our management team has gained significant and unique experience in establishing and operating an expansive network of automobile dealerships.

### **Strategies**

# Sustained growth of our higher margin services and repair business, sale of pre-owned passenger vehicles and facilitation of sale of third-party financial products

We intend to sustain and increase the growth of our services and repair vertical through a combination of measures including increasing the number of authorised service centres, focussing on customer retention, raising awareness about preventive maintenance amongst customers, selling vehicle service contracts in conjunction with vehicle sales and efficient management of parts inventory. We intend to add incremental service bays and additional authorised service centres in the markets in which we operate in order to cater to additional customers and further enhance our higher-margin service and repair revenues. We also propose to leverage the linkages between our showrooms, sales outlets and booking offices and authorised service centres to retain customers of our new and pre-owned vehicles as continuing clients of our service departments. To accomplish this end, we use database systems and analytics that track the vehicle owners' maintenance records and provide advance notice to them when their vehicles are due for periodic service. We continue to train our service personnel to establish relationships with their service clients to promote long-term business relationships.

India's pre-owned passenger vehicle segment is expected to grow at a CAGR of 8.00%-10.00% between Fiscal 2023 and Fiscal 2028 and reach 7-7.3 million vehicle sales by Fiscal 2028. Increased need for personal mobility, growing disposable income, lowering replacement cycles and increasing financial penetration is expected to drive this growth. (Source: CRISIL Report) Our scale and market presence places us at an advantage to capture this opportunity. We intend to leverage on our early mover advantage in this space by increasing the number of showrooms and outlets catering to the sale of pre-owned passenger vehicles under our dealerships and employ robust analytical tools to better manage and optimise our pre-owned passenger vehicle procurement and sales processes. We also propose to provide consumers with tools to help compare new and pre-owned vehicles and obtain proprietary valuation estimates to facilitate their purchase or sale of a vehicle.

Given our scale of operations, we tie up with various lenders and insurers to provide financing and insurance coverage for new vehicles as well as pre-owned vehicles sold at our showrooms and sales outlets and booking offices. As on July 31, 2023, we have empanelled 17 insurers and 13 financial institutions, the sale of whose products we facilitated at our dealerships. We intend to continue to engage with a wider range of lenders and insurers in order to provide our customers with varied options. In order to improve facilitation of sales of third-party financial products such as vehicle insurance policies and vehicle financing, we propose to continue to focus on enhancing our salesperson training program and increasing our product offerings.

#### Continue to increase sales at our existing dealerships

Given that vehicle sales is a key driver for generating income under our other business verticals including our services and repairs business, we intend to capitalise on the expected growth in demand for automobiles (including electric vehicles) in India by increasing sales of our passenger vehicles, commercial vehicles and electric vehicles at each of our existing showrooms and sales outlets and booking offices through targeted marketing efforts/strategies, operational efficiencies, as well as capital investments designed to support our growth targets.

To increase awareness and footfalls at our showrooms and sales outlets and booking offices, we shall continue to use a combination of traditional, digital and social media to reach potential customers. We propose to continue to focus on enhancing our enquiry capabilities, and workshop conversions. Our marketing strategies are customised to the specific segment of customers which we intend to cater to. Given that a major thrust of the growth in the automobile retail sector is expected to come from the younger population, we intend to increase customer engagement in the digital space, by adopting a comprehensive marketing strategy that encompasses all avenues of customer engagement including websites, social media, video, mobile, email marketing, online advertising, search engine optimization, branding, and content. In this regard, we have introduced digital brochures.

# Expansion of our network and diversification of our product portfolio

Domestic passenger vehicles sales are expected to increase by 6.00%-8.00% CAGR over Fiscal 2023 to Fiscal 2028. (*Source: CRISIL Report*) Further, pre-owned passenger vehicles segment is expected to grow at 8.00%-10.00% CAGR between Fiscal 2023 to Fiscal 2028 and reach 7-7.3 million vehicle sales by Fiscal 2028. (*Source: CRISIL Report*) Over mid to long-term, moderate macroeconomic growth, increasing disposable income, modest increase in the cost of vehicle acquisition are likely to drive demand for passenger vehicles. Other factors that would aid demand are increasing urbanization, government support to farm incomes. (*Source: CRISIL Report*)

We intend to capitalise on the increasing demand for new and pre-owned passenger vehicles by adding new showrooms, sales outlets and booking offices and authorised service centres to our existing network of 29 showrooms, 85 sales outlets and booking offices, 29 pre-owned showrooms and outlets and 81 authorised service centres for passenger vehicles as of July 31, 2023 and partnering with well-known OEMs. Our expansion plans are evaluated on the basis of factors unique to that opportunity such as expected investment and financial returns, location, concentration of the same brands in the area and the catchment area served.

Going forward, dealership additions are expected to be in sync with the economic growth as well as estimated growth in passenger vehicle sales. New entrants are expected to continue their network expansion, especially in tier 2/ tier 3 cities. (Source: CRISIL Report) Demand for vehicles is expected to increase in the rural areas on the back of a rise in finance penetration in the long term, as banks and NBFCs continue to focus on semi-rural and rural areas and improvements in rural infrastructure which is likely to bolster rural incomes. (Source: CRISIL Report) Given our early-mover advantage in catering to the semi-urban and rural areas through our significant network of sales outlets and booking offices, we believe we are well placed to take advantage of the expected growth in this sector. We intend to continue to increase our penetration in these areas by the addition of newer showrooms and sales outlets and booking offices. Further, we intend to expand our Maruti Suzuki business in Karnataka starting with Bangalore.

We also monitor trends in customer preferences and adapt to changing preferences by managing our inventory and diversifying our portfolio. For instance, we anticipated the increasing demand for premium and luxury vehicles in the markets that we operate, and added vehicles manufactured by Maruti Suzuki under the 'Nexa' brand to our portfolio in 2015 and vehicles manufactured by Honda and JLR. We intend to continue to increase our presence and offerings in these segments by expanding our existing dealerships as well as setting up new dealerships for our existing OEMs in the relevant segments.

We intend to continue to strategically diversify our portfolio, and will thus, continue to evaluate prospects of introducing additional brands to our existing portfolio to meet changing customer preferences.

# Grow through strategic acquisitions

We believe that attractive expansion opportunities exist for well-capitalized dealership groups with experience in identifying, acquiring and integrating dealerships. As of July 31, 2023, our network comprised of 29 showrooms and 85 sales outlets and booking offices for new passenger vehicles, 21 showrooms and 36 sales outlets and booking offices for commercial vehicles, 81 authorised service centres for passenger vehicles, 44 authorised service centres for commercial vehicles and 31 showrooms and sales outlets and booking offices for pre-owned passenger vehicles through which we seek to offer an optimal mix of our products and services within our key markets.

We generally seek to acquire dealerships with high-growth automobile brands which may or may not be part of our existing portfolio in highly concentrated or growing demographic areas that will benefit from our management expertise, manufacturer relations and scale of operations, as well as smaller, single location dealerships that can be effectively integrated into our existing operations. We have made strategic acquisitions, considering the consequent geographic and dealership addition to our business operations and continue to look for opportunities for inorganic growth through strategic acquisitions and undertake the same for continued growth. We have in the past achieved inorganic growth through strategic acquisitions. For instance, we acquired 11 service centres and 2 showrooms from a dealer for Maruti Suzuki in Kerala in 2021. Additionally, we acquired 8 showrooms, 17 service centres and 3 sales outlets and booking offices for BharatBenz in Tamil Nadu and Maharashtra.

#### Invest in technology and increase our digital presence

The internet is primarily influencing the choices of customers with respect to new and pre-owned vehicle purchase decisions. The internet is generating better-informed customers and improving the efficiency of the sales process. (*Source: CRISIL Report*) We intend on enhancing our digital and online presence, by investing in technology, to make it more user friendly and

informative about the products and services offered by us, latest launches by our OEM partners, discounts, features and related information etc.

Using our proprietary software, our website, www.popularmaruti.com, and the websites of our OEMS including, www.marutisuzuki.com, www.hondacarindia.com and www.tatamotors.com, we intend to create awareness among the internet users about the various new and pre-owned vehicle models available in our inventory to be able to make subsequent purchases from us. Customers will also be able to track their vehicle maintenance schedules and reach out to us for any complaints or queries. We have also entered into lead referral agreements with online portals to lead customer inquiries to our website. We also intend to employ specially trained internet sales personnel at our dealerships to respond to customer inquiries online.

This, we believe, will help customers make more informed decisions, enhance our brand recall with customers and encourage them to make a purchase from us, enabling us to expand our network of customers. As of September 25, 2023, we had 0.23 million followers on Facebook, and 0.02 million followers on Instagram.

### **OUR BUSINESS OPERATIONS**

Our key automobile dealership segments operated by us under our Company and our Subsidiaries, are as follows:

### I. Passenger Vehicle Dealerships

Our Company operates passenger vehicle dealership of Maruti Suzuki and our Subsidiaries, VMPL and PAWL, operate passenger vehicle dealerships of Honda and JLR, respectively.

As of July 31, 2023, our passenger vehicle dealership network was spread across 14 districts in Kerala, 2 districts in Tamil Nadu and 2 districts in Karnataka. As of July 31, 2023, our network comprised of 29 showrooms and 85 sales outlets and booking offices for new passenger vehicles, 81 authorised service centres and 30 dedicated showrooms and sales outlets and booking offices for pre-owned passenger vehicles as of July 31, 2023. The break-up of our sales and services network as of July 31, 2023 is set out below:

OEMs	Showrooms	Sales outlets and	Authorised service	Showrooms and outlets
		Booking offices	centres	for pre-owned vehicles
Maruti Suzuki	19	82	70	29
Honda	8	3	8	-
JLR	2	-	3	1
Total	29	85	81	30

We offer a wide spectrum of passenger vehicles (covering economy vehicles, premium vehicles, and luxury vehicles), internal combustion engine ("ICE") vehicles and electric vehicles, manufactured by Maruti Suzuki, Honda and JLR. We believe our brand mix is well-suited to the customer demand in the markets that we serve.

In respect of the sale of passenger vehicles, our range of offerings under the Maruti Suzuki, Honda and JLR dealerships along with the number of units sold during the last three Fiscals is as set out below:

Passenger vehicle segment	Fiscal 2023	Fiscal 2022	Fiscal 2021
No. of units sold			
Maruti Suzuki			
Mini	7,382	7,257	7,664
Compact	17,014	13,180	13,153
Mid-Size	183	239	263
Utility vehicles	5,249	4,134	3,621
Vans	1,120	1,332	1,422
Total (A)	30,948	26,142	26,123
Honda			
B segment			
B+ segment	169	418	268
LC segment	1,060	1,163	1,169
UC segment	1,304	1,270	755
Mid sport utility vehicles	62	88	122
Sport utility vehicles			
Multi utility vehicles			
Total (B)	2,595	2,939	2,314
JLR			
Luxury vehicles	138	148	164
Total (C)	138	148	164
Total (A)+(B)+(C)	33,681	29,229	28,601
Revenue from sale of new passenger vehicles (₹ in million)	21,072.67	16,368.65	14,790.84
EBITDA Margin from sale of new passenger vehicles	455.21	346.37	373.14

In respect of the services and repairs vertical for passenger vehicles, the number of services and repairs delivered during the last three Fiscals is as set out below:

Services and Repairs	Fiscal 2023	Fiscal 2022	Fiscal 2021
No. of services and repairs delivered	791,360	611,639	549,023
Revenue from services and repairs (in ₹ million)	5,716.13	4,405.00	3,651.64
EBITDA Margin*	1,222.19	920.57	862.54

<sup>\*</sup> EBITDA = Profit before tax, Depreciation and Amortisation and Finance Cost. EBITDA Margin is % of EBITDA to Total Revenue

In respect of the sale of pre-owned passenger vehicles, the number of units sold during the last three Fiscals is as set out below:

Pre-owned vehicles	Fiscal 2023	Fiscal 2022	Fiscal 2021
No. of units sold	11,674	10,573	10,098
Revenue (in ₹ million)	3,551.99	2,798.96	2,471.50

With respect to the facilitation of sale of third-party financial and insurance products in relation to passenger vehicles, the number of units in respect of which we have facilitated sale of financial products during the last three Fiscals is as set out below:

Other Operating Revenue	Fiscal 2023	Fiscal 2022	Fiscal 2021
No. of passenger vehicles insured	265,968	219,298	225,951
No. of passenger vehicles financed	22,355	16,503	17,591
Revenue (in ₹ million)	588.68	450.21	444.51

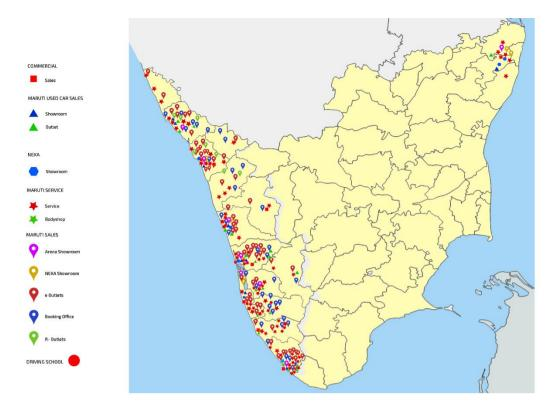
### Maruti Suzuki Dealership

The first dealership in Kerala for Maruti Suzuki vehicles was awarded to our Company in 1984. We operate our Maruti Suzuki dealership under the "Popular" brand and sell new passenger vehicles manufactured by Maruti Suzuki through our network of 'Arena' and 'Nexa' dealerships, in various districts of Kerala and Tamil Nadu. We also facilitate the sale of pre-owned vehicles under the 'Maruti True Value' brand and provide servicing and repairs for vehicles manufactured by Maruti Suzuki. We also operate 7 driving schools under the 'Maruti Driving School' brand in Kerala.

Our Company has entered into two dealership agreements with Maruti Suzuki dated August 5, 2021 ("Nexa Agreement") and January 1, 2022 ("Arena Agreement"), collectively with Nexa Agreement, the "Maruti Dealership Agreements"), respectively. The Nexa Agreement is valid for a term of three years from April 1, 2021 and is renewable for a successive term of three years with the mutual consent of both parties. The Arena Agreement is valid for a term of three years from January 1, 2022 and is renewable for successive terms of three years with the mutual consent of both parties. Pursuant to the Maruti Dealership Agreements, we have been appointed as authorised dealers of Maruti Suzuki passenger vehicles, on a non-exclusive and non-transferable basis, to sell passenger vehicles, spare parts and accessories of the passenger vehicles and provide services and repairs for the passenger vehicles manufactured by Maruti Suzuki in various districts of Kerala and in Chennai of Tamil Nadu. Maruti Suzuki has also granted a non-exclusive, non-assignable and personal right to our Company to use their name and marks for the purpose of or in connection with the identification, advertising, promotion, sale, supply or servicing of passenger vehicles of Maruti Suzuki during the currency of the agreement. The Maruti Dealership Agreements may be terminated by Maruti Suzuki without cause by providing a notice of 90 days Further, Maruti Suzuki also has the right to terminate the Maruti Dealership Agreements on account of breach of the terms of the agreement by us or, inter alia, upon us becoming bankrupt or committing fraud in connection with the agreements. Pursuant to the terms of the agreements, we are required to ensure that our dealerships comply with the specified operational procedures, our technicians are trained as per Maruti Suzuki's requirements and also comply with restrictions relating to inventory levels, working capital levels, marketing and branding, among other things. For details of how our OEMs can influence our operations, see "Risk Factors - We are subject to the significant influence of, and restrictions imposed by our OEMs pursuant to the terms of our dealership agreements that may adversely impact our business, results of operations, financial condition, and prospects, including our ability to expand into new territories and acquire additional dealerships." on page 27.

We are also required to ensure that our facilities, including the showrooms, authorised service centres and sales outlets and booking offices, meet the specifications prescribed by the OEMs. Further, expansion of our dealership to new locations would be subject to the consent and sole discretion of Maruti Suzuki. Similarly, entering into agreements with new OEMs would require the prior consent of Maruti Suzuki. For further details in relation to restrictions imposed on us in this regard, see "Risk Factors – We may fail to successfully implement our growth strategy, which includes acquiring existing dealerships, diversifying our portfolio and penetrating deeper into existing geographic locations." on page 32.

The map below sets out details of the presence of our Company in Kerala and Tamil Nadu, as of July 31, 2023.



Sale of new passenger vehicles

We are the seventh largest passenger vehicles dealership for Maruti Suzuki, in terms of sales by volume, in India, in Fiscal 2023. During Fiscal 2023, we sold 30,948 new passenger vehicles of Maruti Suzuki. Our Maruti Suzuki dealership contributed towards the sale of 91.89%, 89.44% and 91.34% of the total number of passenger vehicles sold by us in Fiscals 2023, 2022 and 2021, respectively.

Our 'Arena' showrooms sell Alto K10, Spresso, Celerio, Wagon R, Eeco, Swift, Dzire, Ertiga and Brezza models of passenger vehicles and our 'Nexa' showrooms sell the Baleno, Ciaz, XL6, Ignis, Grand Vitara, Jimny, Fronx and Invicto models of passenger vehicles.

We purchase our new vehicle inventory directly from Maruti Suzuki. We place orders fortnightly with Maruti Suzuki for passenger vehicles based on our internal assessment of customer demand., Maruti Suzuki generally allocates new vehicles to us based on availability, monthly sales level market area demand and our order forecast. Accordingly, we rely on Maruti Suzuki to provide us with vehicles that meet consumer demand at dealership locations, in appropriate quantities and prices. However, if certain models of vehicles, or vehicles with certain option configurations are in short supply, we attempt to exchange these vehicles among our own showrooms to accommodate customer demand and to balance inventory. We receive monetary incentives from Maruti Suzuki for meeting certain targets set by Maruti Suzuki for sale of specific models of vehicles.

# Services and Repairs

We were ranked number one, on a national level, in terms of volume of services, for Maruti Suzuki (Arena and Nexa) in Fiscal 2023. Our Company was ranked the 'All India Second Highest Paid Service Load' for Fiscal 2023 among Maruti Suzuki dealerships. Services and repairs at our Maruti Suzuki dealerships accounted for 14.50% of our total passenger vehicle dealership revenue and 49.64% of our passenger vehicle dealership EBITDA during Fiscal 2023. Our maintenance and repair services under our dealerships include warranty work, customer paid work, running repair and collision repair services.

New passenger vehicles sold by Maruti Suzuki are covered under manufacturer warranty for a period of two years or 40,000 kilometres, whichever is met earlier. We also sell extended warranty contracts to customers which will cover periods of up to one year or 60,000 kilometres, two years or 80,000 kilometres and three years or 100,000 kilometres, whichever is met earlier. We also offer periodic maintenance packages and road-side assistance in case of emergencies.

We strive to make each customer making a purchase from our showrooms or sales outlets and booking offices also a customer of our services and repairs offering. Our dealerships keep detailed records of our customers' maintenance and service histories, and promptly follow up with customers when vehicles are due for periodic maintenance or service. Several of our authorised service centres have extended evening and weekend service hours and also offer vehicle pick up and drop services for the convenience of our customers. We also offer express repair services such as paint-less dent removal, plastic repair, headlight reconditioning and quick body repair service at most of our facilities in order to offer our customers the convenience of one-stop shopping for all of their automobile requirements. We also provide 24 hour break down/accident assistance to our customers.

As of July 31, 2023, we had 60 body shops across Kerala and Tamil Nadu, where we provide collision repair services which included services covered under vehicle insurance claims as well as cash payments made by customers. Our Company was ranked 'All India Highest in the Bodyshop Load' for Fiscal 2023 for Maruti Suzuki.

#### Pre-owned Vehicle Sales

We operated 29 showrooms and outlets under the 'Maruti True Value' brand as of July 31, 2023. During Fiscal 2023, we sold 10,684 pre-owned vehicles through our 'Maruti True Value' showrooms, which generated 10.22% of the passenger vehicle dealership revenue of our Company and 3.40% of the passenger vehicle dealership EBITDA of our Company.

We acquire pre-owned vehicles of all manufacturers by way of trade-ins from customers in connection with their purchase of a new vehicle from us, as well as from the open market including vehicle auction brokers, online portals and other dealers. To improve customer confidence in our pre-owned vehicle inventory, certain pre-owned vehicles sold by us, which meet certain specified criteria are certified by Maruti Suzuki under its pre-owned car certification programme, 'Maruti True Value'. If certified, the pre-owned vehicle owner is typically provided benefits and warranties similar to those offered to customers purchasing new Maruti Suzuki vehicles.

#### Vehicle Finance and Insurance Sales

Facilitating sale of third-party financial products including insurance policies and vehicle finance through our Maruti Suzuki dealerships represented 1.72% of the passenger vehicle dealership revenue of our Company, during Fiscal 2023. Our dealerships are also equipped to arrange third-party financing and insurance coverage in connection with purchase of new vehicles at our customers' option. Further, our authorised service centres also facilitate renewal of insurance for our customers. During Fiscal 2023, as part of our after sales services, we have facilitated the sale of 30,276 new insurance policies and renewal of 218,394 insurance policies, aggregating to a gross premium of ₹2,047.91 million. Further, during Fiscal 2023, we have also facilitated financial assistance aggregating to ₹11,209.21 million to our vehicle customers, through our Maruti Suzuki dealerships. Third-party financing and insurance options offered by us are based on a list of lenders and insurers empanelled by Maruti Suzuki which is uniform for all Maruti Suzuki dealerships. We typically receive a portion of the cost of financing paid/ sum assured by the customer for each transaction as a fee from such empanelled finance/ insurance companies.

### Honda Dealership

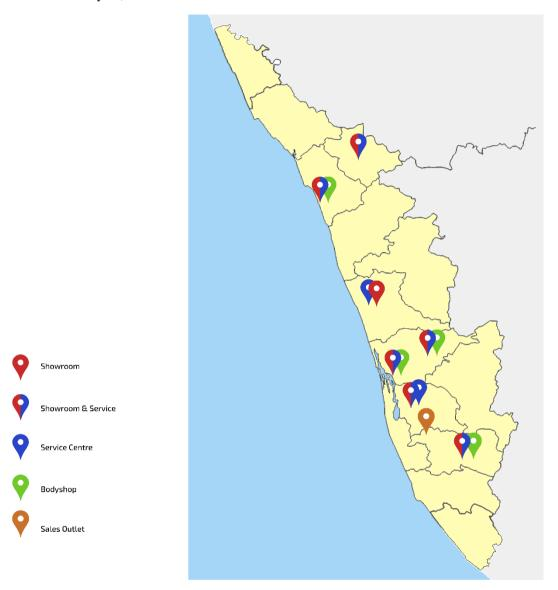
As of March 31, 2023, we were amongst the top six passenger vehicles dealership for Honda, in terms of sales by volume, in India, as of March 31, 2023. We commenced our dealership with Honda in the year 2008 though our Subsidiary, VMPL, under the 'Vision' brand in Kerala. As of July 31, 2023, we operated 8 showrooms, 3 sales outlets and booking offices and 8 authorised service centres in Kerala. As of March 31, 2023, we sold 35.44% of all passenger vehicles sold by Honda in Kerala.

Through our Honda dealership, we sell and service a wide range of automobiles in Kerala. We deal in various models of vehicles, ranging from economy vehicles to premium vehicles. The Honda pre-owned vehicles are sold through specified locations by the Company under the "Auto Terrace" brand.

Our Subsidiary, VMPL, has entered into a dealership agreement with Honda dated July 19, 2023 ("Honda Dealership Agreement"). Pursuant to the terms of the Honda Dealership Agreement, VMPL has been authorised as a dealer on a non-exclusive and non-transferable basis, to sell and service passenger vehicles manufactured by Honda in identified and pre-approved locations of Kerala. The Honda Dealership Agreement is valid for a term of nine months from July 1, 2023 and is renewable for a period of six months with the mutual consent of both parties. In accordance with the Honda Dealership Agreement, VMPL's sales office, showroom, workshop, spare parts and accessories shop and parking facilities are required to be located at one contiguous piece of land in the same location. Any splitting of the facility will require a prior consent to be obtained from Honda. Further, any expansion of VMPL's business activities in terms of setting up new branches, extended outlets, relocation of existing facilities or setting up sub-operations in other locations engaging in the business of inter alia, procuring, advancing and/or selling the competing products of any other suppliers or entering into agreements with new OEMs, will require prior consent from Honda. Under the Honda Dealership Agreement, VMPL is required to adhere to the corporate identity norms and operating standards prescribed by Honda from time to time for usage of Honda's corporate logo types, trademarks, combination marks and signages. The Honda Dealership Agreement also covers business processes, operational standards and procedures that VMPL is required to comply with, for enhancing operational efficiency and ensuring desired customer experience. Additionally, VMPL is also required to furnish a bank guarantee to Honda which needs to remain valid for the duration of the agreement. As per the terms of the Honda Dealership Agreement, Honda may terminate the agreement without prior notice on the occurrence of any exceptional event or breach of terms of the Honda Dealership Agreement including, inter alia, upon VMPL becoming bankrupt or undergoing a change in control or ownership without the prior consent from Honda or undertaking actions which could bring disrepute to the name of Honda. For details of how our OEMs can influence our operations, see "Risk Factors - We are subject to the significant influence of, and restrictions imposed by our OEMs pursuant to the terms of our dealership agreements that may adversely impact our business, results of operations, financial condition, and prospects, including our ability to expand into new territories and acquire additional dealerships." on page 27.

In addition to the above, VMPL can also deal in used cars in the name and style of "Auto Terrace", under the Honda Dealership Agreement. Sale of vehicles for use as taxis, car rentals or as a reward in any competition is subject to the prior consent of the OEMs. We are also required to ensure that our facilities, namely, the showrooms, authorised service centres, sales office etc. meet the specifications prescribed by the OEM.

The map below sets out details of our showrooms, sales outlets and booking offices and authorised service centres across Kerala as of July 31, 2023:



Sale of new passenger vehicles

During Fiscal 2023, we sold 2,595 new passenger vehicles through our Honda dealership. We were within the top six with respect to our dealership with Honda in terms of sales by volume, across India as of March 31, 2023. Our Honda dealership contributed towards the sale of 7.70%, 10.06%, and 8.09% of the total number of passenger vehicles sold by us in Fiscals 2023, 2022, and 2021, respectively.

We purchase our new vehicle inventory and in certain cases, the spare parts and accessories inventory, directly from Honda. However, if certain models of vehicles, or vehicles with certain option configurations, are in short supply, we attempt to exchange such vehicles with other showrooms within our dealership of Honda and also among our own showrooms, to accommodate customer demand. New vehicles and parts are sold by us at prices decided by us provided that the prices are not above the maximum sale price issued to us by Honda.

#### Service and Repairs

We were ranked the number one dealership in terms of volume of services handled for Honda and we were also the sixth largest dealer for Honda in terms of sales by volume handled as of March 31, 2023. Service and repairs at our Honda dealership accounted for 27.60% of our Honda dealership revenue and 100.91% of our Honda dealership EBITDA margin during Fiscal 2023. New passenger vehicles sold by us through our Honda dealership are covered under manufacturer warranty for a period typically ranging from two to three years or in certain cases, based on kilometres. We generate services and repair revenue in connection with warranty as well as non-warranty work

performed at each of our authorised service centres. We also offer roadside assistance in case of emergencies and periodic maintenance packages.

Our dealership keeps detailed records of our customers' maintenance and service histories, and promptly follow up with customers when vehicles are due for periodic maintenance or service. Many of our authorised service centres have extended evening and weekend service hours and also offer vehicle pick up and drop services for the convenience of our customers. We also offer express repair services such as paint-less dent repair, headlight reconditioning and quick body repair service at 8 of our facilities in order to offer our customers the convenience of one-stop shopping for all of their automobile requirements.

#### Pre-Owned Vehicle Sales

We deal in pre-owned passenger vehicles under various brands through our existing Honda showrooms. We believe that this business helps in promoting new vehicle sales through exchange of pre-owned vehicles. The Honda pre-owned vehicles are sold through specified locations by the Company under the brand name "Auto Terrace". Further, to improve customer confidence in our pre-owned vehicle inventory, pre-owned vehicles that meet certain specified criteria are sold as certified vehicles under various programs of Honda.

#### Vehicle Finance and Insurance Sales

Facilitating sale of third-party financial products including insurance policies and vehicle finance through our Honda dealership represented 0.16% of the passenger vehicle dealership revenue of our Company during Fiscal 2023. Our dealership is also equipped to arrange third-party financing and insurance coverage in connection with new vehicle purchases at our customers' option.

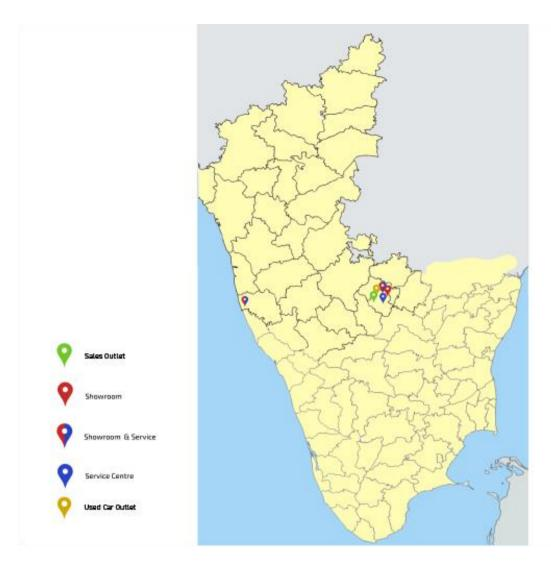
Further, our authorised service centres also facilitate renewal of insurance for our customers. As part of our after sales services, we have facilitated the sale of 2,267 new insurance policies and renewal of 14,520 insurance policies, aggregating to a gross premium of ₹187.06 million. Additionally, we have also facilitated financial assistance aggregating ₹1,107.46 million to our vehicle customers in Fiscal 2023, through our Honda dealership. Third-party financing and insurance options offered by us are based on a list of lenders and insurers empanelled by Honda which is uniform for all Honda dealerships. We receive a portion of the cost of financing paid/ sum assured by the customer for each transaction as a fee from such empanelled finance/ insurance companies.

### JLR Dealership

Our JLR dealership is operated by our Subsidiary, PAWL, under the 'Marqland' brand in Karnataka through which we sell and service new passenger vehicles in the luxury passenger vehicle sub-segment. We also deal in pre-owned passenger vehicles through our existing showrooms. We commenced our JLR dealership in 2010 in Karnataka. We operated 2 showrooms, 3 authorised service centres and 1 pre-owned vehicle outlet in Karnataka, as of July 31, 2023.

PAWL has entered into a dealership agreement with JLR dated November 30, 2017 ("JLR Dealership Agreement"). The JLR Dealership Agreement has been effective from November 30, 2017 and will remain valid until terminated earlier by any of the parties by giving a twelve months' prior notice to the other party for such termination. Pursuant to the JLR Dealership Agreement, PAWL has been appointed as the authorised seller and repairer of JLR on a nonexclusive basis, to sell and service passenger vehicles manufactured by JLR in the defined market area in Karnataka. The JLR Dealership Agreement may be terminated unilaterally by JLR for breach of the terms thereof or, inter alia, upon PAWL failing to comply with repayment terms of its debt documentation and contravening applicable laws and regulations. The JLR Dealership Agreement covers business processes, operational standards and procedures that PAWL needs to comply with, for enhancing operational efficiency and ensuring desired customer experience at dealerships. Further, under the JLR Dealership Agreement, PAWL is subject to numerous operational requirements and restrictions relating to inventory levels, working capital levels, sales process, marketing and branding, showroom and service facilities, signage, personnel, changes in management, and monthly financial reporting, among other things. PAWL is also required to adhere to certain service and customer satisfaction levels prescribed by JLR in operating its dealerships and the failure to do so may lead to termination of the JLR Dealership Agreement. Further, outside the market area as defined in the agreement, PAWL cannot maintain additional sales or delivery outlets, solicit new customers by personalized advertising or otherwise or entrust third parties with distribution or servicing of JLR vehicles. For details of how our OEMs can influence our operations, see "Risk Factors - We are subject to the significant influence of, and restrictions imposed by our OEMs pursuant to the terms of our dealership agreements that may adversely impact our business, results of operations, financial condition, and prospects, including our ability to expand into new territories and acquire additional dealerships" on page 27. We are also required to ensure that our facilities, namely, the showrooms, authorised service centres, sales outlets and booking offices etc. meet the specifications prescribed by the OEM.

The map below sets out details of our showrooms, pre-owned vehicle showrooms and authorised service centres in Karnataka as of July 31, 2023:



Sale of new passenger vehicles

During Fiscal 2023, we sold 138 JLR vehicles. We were the fifth largest retailer with respect to our dealership with JLR in terms of sales by volume, across India as of March 31, 2023. Our JLR dealership contributed towards the sale of 0.41%, 0.51%, and 0.57% of the total number of passenger vehicles sold by us in Fiscals 2023, 2022, and 2021, respectively.

We purchase our new vehicle inventory and in certain cases, the spare parts and accessories inventory, directly from JLR. We place orders for vehicles on a monthly basis with JLR based on our internal assessment of customer demand (which is based on past trends). However, JLR allocates new vehicles to us based on availability, monthly sales levels and market area demand. Accordingly, we rely on JLR to provide us with vehicles that meet consumer demand at suitable locations, in appropriate quantities and prices.

Prices for all models of vehicles and related accessories are fixed by JLR. Additionally, discount schemes and other offers are announced by JLR periodically.

### Service and Repairs

We were ranked third in terms of volume of services handled for JLR as of March 31, 2023. Service and repairs at our JLR dealership accounted for 22.25% of our JLR dealership revenue and 38.97% of our JLR dealership EBITDA margin during Fiscal 2023. New passenger vehicles sold by us through our JLR dealership are covered under: (i) manufacturer warranty for a period typically ranging two years or in certain cases, based on kilometres, and (ii) default manufacturer's warranty for a period of three years and unlimited kilometres. Further, our customers can extend the warranty for a period of two years and 125,000 kilometres by paying an additional amount. Our dealership keeps detailed records of our customers' maintenance and service histories, and promptly follow up with customers when vehicles are due for periodic maintenance or service. Many of our authorised service centres have extended evening and weekend service hours and also offer vehicle pick up and drop services for the convenience of our customers. We also offer express repair services such as paint-less dent repair, headlight reconditioning and quick body repair service at most of our facilities in order to offer our customers the convenience of one-stop shopping for all of their automobile requirements.

Pre-owned Vehicle Sales

We deal in pre-owned passenger vehicles through our existing showrooms. We believe that this business helps in promoting new vehicle sales through exchange of pre-owned vehicles. Further, to improve customer confidence in our pre-owned vehicle inventory, pre-owned vehicles that meet certain specified criteria are sold as certified vehicles under various programs of all vehicles.

#### Vehicle Finance and Insurance Sales

Facilitating sale of third-party financial products including insurance policies and vehicle finance through our JLR dealership represented 0.05% of the passenger vehicle dealership revenue of our Company during Fiscal 2023. At our customers' option, our dealership can arrange third-party financing and insurance coverage in connection with new vehicle purchases. Further, our authorised service centres also facilitate renewal of insurance for our customers.

As part of our after sales services, we have facilitated the sale of 113 new insurance policies and renewal of 398 insurance policies, aggregating to a gross premium of ₹58.30 million. We have also facilitated financial assistance aggregating ₹583.28 million to our vehicle customers in Fiscal 2023, through our JLR dealership. Third-party financing and insurance options offered by us are based on a list of lenders and insurers empanelled by JLR which is uniform for all JLR dealerships. We typically receive a portion of the cost of the financing paid/ sum assured by the customer for each transaction as a fee from such empanelled finance / insurance companies.

# II. Commercial Vehicle Dealership

We operate our commercial vehicle dealership of Tata Motors (Commercial) through our Subsidiary, PMMIL, and BharatBenz through our Subsidiary, PMPL.

Our Tata Motors (Commercial) dealership network is spread across 13 showrooms, 33 sales outlets and booking offices and 27 authorised service centres for commercial vehicles in Kerala and Tamil Nadu. Our BharatBenz dealership network is spread across 8 showrooms, 3 sales outlets and booking offices and 17 authorised service centres for commercial vehicles in Maharashtra and Tamil Nadu. We also commenced sale of commercial vehicles of Maruti Suzuki in February 2019 through our showroom in Thrissur, Kerala. The break-up of our sales and services network as on July 31, 2023 is set out below:

OEM	Showrooms	Sales Outlets and Booking Offices	Authorised Service Centres
Tata Motors (Commercial)	13	33	27
BharatBenz	8	3	17
Total	21	36	44

We offer new commercial vehicles ranging from small commercial vehicles, light commercial vehicles, intermediate commercial vehicles and medium and heavy commercial vehicles manufactured by Tata Motors (Commercial) and BharatBenz. We also commenced sale of commercial vehicles of Maruti Suzuki in February 2019 through our showroom in Thrissur, Kerala.

Our total revenue from sale of commercial vehicles for Fiscals 2023, 2022, and 2021 is ₹15,745.50 million, ₹9,648.26 million and ₹7,007.32 million respectively. Our range of offerings under the Tata Motors (Commercial) dealership and BharatBenz dealership along with the number of units sold during the last three financial years is as set out below:

Commercial vehicle segment	Fiscal 2023	Fiscal 2022	Fiscal 2021
Tata Motors (Commercial)			
No. of units sold			
SCV Cargo and Pickups	5,718	5,097	4,275
SCV Passenger	303	63	32
Light Commercial Vehicles	637	672	522
Intermediate Commercial Vehicles	949	968	584
M& HCV	1,941	1,251	937
Buses and Vans	819	339	154
BharatBenz			
No. of units sold			
Intermediate Commercial Vehicles	63	-	-
M& HCV	295	-	-
Buses and Vans	33	-	-
Total	10,758	8,390	6,504
Revenue from sale of new commercial vehicles (in ₹	14,237.67	8,675.14	6,155.01
million)			
EBITDA Margin from sale of new commercial vehicles (in	348.75	300.50	271.49
₹)			

In respect of the services and repair vertical, the number of services delivered during the last three financial years is as set out below:

Services and Repairs vertical	Fiscal 2023	Fiscal 2022	Fiscal 2021
No. of services delivered	1,63,013	1,09,761	97,257
Revenue from services (in ₹ million)	1,418.65	920.68	675.06
EBITDA Margin* (in ₹)	85.60	46.05	71.80

EBITDA = Profit before tax, Depreciation and Amortisation and Finance Cost. EBITDA Margin is % of EBITDA to Total Revenue

With respect to the facilitation of third-party financial products for commercial vehicles, the number of units in respect of which we have facilitated sale of financial products during the last three financial years is as set out below:

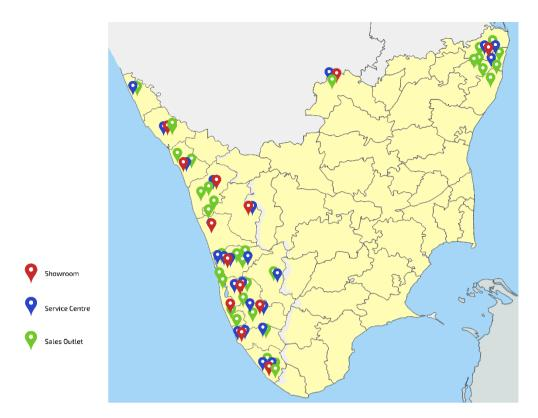
Other Operating Revenue	Fiscal 2023	Fiscal 2022	Fiscal 2021
No. of commercial vehicles insured	10,039	5,429	8,302
No. of commercial vehicles financed	5,649	2,796	5,023
Revenue (in ₹ million)	21.04	16.38	11.48

#### Tata Motors (Commercial) Dealership

Our Tata Motors (Commercial) vehicles dealership is operated by one of our Subsidiaries, PMMIL, under the "Popular Mega Motors" brand in Kerala and Tamil Nadu. We sell a wide range of commercial vehicles manufactured by Tata Motors (Commercial) as well as operate services and repairs departments, providing a wide range of after sale services. We commenced our first Tata Motors (Commercial) dealership in 1997 in Kottayam. We operated 13 showrooms, 33 sales outlets and booking offices, and 27 authorised service centres across each of the 14 districts of Kerala and also in Chennai, Chengalpet, Dharmapuri, Krishnagiri and Thiruvallur in Tamil Nadu during Fiscal 2023.

PMMIL has entered into dealership agreements with Tata Motors Limited pursuant to which we have been authorised as a dealer of Tata Motors (Commercial) on a non-exclusive and non-transferable basis, to sell vehicles, distribute spare parts and accessories, and provide after sales services and value added services but in a defined territory as included in the dealership agreements, in identified parts of Kerala and Tamil Nadu. PMMIL cannot deal in Tata Motors (Commercial) products outside of the territory defined in the dealership agreement without the prior written approval from Tata Motors (Commercial). Further, PMMIL is required to establish additional sales offices, showrooms, display and workshop facilities, service-centres and the spare parts and accessories distribution outlets within the territory, as per the requirements of Tata Motors (Commercial). The agreements are valid for a term of five years and are renewable with the mutual consent of both parties unless terminated earlier by either party with a notice of 90 days. The agreements may be terminated unilaterally by the OEM for breach of the terms thereof or, inter alia, upon us failing to comply with repayment terms of our debt documentation and for contravention of applicable laws and regulations. Pursuant to the terms of the agreement, we are subject to numerous operational requirements and restrictions relating to inventory levels, working capital levels, the sales process, marketing and branding, showroom and service facilities, signage, personnel, changes in management, and financial reporting, among other things. Further, expansion of our dealership to new locations would be subject to the consent and sole discretion of the OEM. Similarly, entering into agreements with new OEMs would require the prior consent of Tata Motors (Commercial). For details of how our OEMs can influence our operations, see "Risk Factors - We are subject to the significant influence of, and restrictions imposed by our OEMs pursuant to the terms of our dealership agreements that may adversely impact our business, results of operations, financial condition, and prospects, including our ability to expand into new territories and acquire additional dealerships" on page 27. We are required to adhere to certain service and customer satisfaction levels prescribed by the OEM in operating our dealership and the failure to do so may lead to termination of the agreement. We are also required to ensure that our facilities, namely, the showrooms, authorised service centres, sales outlets and booking office etc. meet the specifications prescribed by the OEM.

The map below sets out details of our showrooms, sales outlets and booking offices and authorised service centres in Kerala and Tamil Nadu as of July 31, 2023:



Sale of Commercial Vehicles

Our Tata Motors (Commercial) dealership offer a complete range of commercial vehicles (including small commercial vehicles, light commercial vehicles, intermediate commercial vehicles and medium and heavy commercial vehicles and electric vehicles).

We are the fourth largest commercial vehicle dealership group for Tata Motors (Commercial) in terms of sales by volume, during Fiscal 2023. In Fiscal 2023, we sold 10,367 Tata Motors (Commercial) vehicles.

We purchase our inventory directly from Tata Motors (Commercial). While we place orders with Tata Motors (Commercial) for vehicles on a monthly basis based on our internal assessment of customer demand (which is based on past trends), Tata Motors (Commercial) generally allocates new vehicles to us based on availability, monthly sales levels and market area demand.

Tata Motors (Commercial) in its absolute discretion, advises on the maximum price for all models of vehicles and related accessories sold by us. Specifically, for the spare parts and related accessories, Tata Motors (Commercial) establishes a maximum retail price on a uniform maximum retail price basis. We are restricted from selling the vehicles at a price higher than the maximum price fixed by Tata Motors (Commercial). However, we are authorised to sell vehicles at prices lower than the maximum price.

# Services and Repairs

Our Company was ranked third in terms of volume of services handled for Tata Motors (Commercial). Service and repairs at our Tata Motors (Commercial) dealership account for 7.97% of our commercial vehicle dealership revenue and 17.94% of our commercial vehicle dealership EBITDA in Fiscal 2023. We generate service and repair revenue in connection with warranty and non-warranty work performed at each of our authorised service centres. New passenger vehicles sold by Tata Motors (Commercial) are covered under manufacturer warranty. The structure of manufacturer warranties provided by Tata Motors (Commercial) is set out in the table below:

Tata Motors (Commercial) General Warranty Structure					
Particulars	Months	Kilometres	Hours	Additional Warranty	
SCV	24	72,000	-	-	
PICKUP	36	300,000	-	-	
ILCV	36	300,000	-	-	
MCV	36	300,000	3,000	Additional 200,000 kilometres or 2000	
HCV	72	600,000	6,000	hours of paid extended warranty	
Buses (LCV, ICV, M7HCV	48	400,000	-	-	
BS6)					
Fully Built School Buses	60	500,000	-	-	
Ace EV	36	125,000	-	Battery warranty of 5 years	

We also offer road-side assistance in case of emergencies and periodic maintenance packages.

Vehicle Finance and Insurance Sales

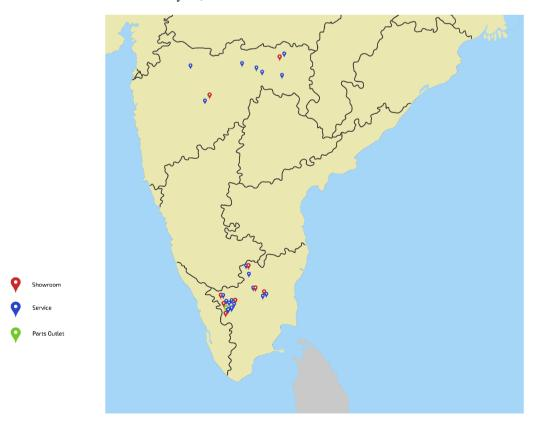
Facilitating sale of third-party financial products including insurance policies and vehicle finance through our Tata Motors (Commercial) dealership represented 0.13% of the commercial vehicle dealership revenue of our Company during Fiscal 2023. At our customers' option, our dealership can arrange third-party financing and insurance coverage in connection with new vehicle purchases. Further, our authorised service centres also facilitate renewal of insurance for our customers. As part of our after sales services, we have facilitated the sale of 7,294 new insurance policies and renewal of 2,325 insurance policies, aggregating to a gross premium of ₹299.33 million and facilitated financial assistance aggregating ₹7,260.70 million to our vehicle customers from our empanelled lenders through our Tata Motors (Commercial) dealership during Fiscal 2023. Third-party financing and insurance options offered by us are based on a list of lenders and insurers empanelled by Tata Motors (Commercial) which is uniform for all Tata Motors (Commercial) dealership. We typically receive a portion of the cost of the financing paid/ sum assured by the customer for each transaction as a fee from the finance/ insurance companies

#### BharatBenz Dealership

Our BharatBenz vehicles dealership is operated by PMPL, one of our Subsidiaries, under the 'Prabal Trucking' brand in Maharashtra and Tamil Nadu. We sell a wide range of commercial vehicles manufactured by Daimler India Commercial Vehicles Private Limited ("**Daimler**") through our BharatBenz dealership the brand name 'Prabal Trucking' as well as operate services and repairs departments, providing a full range of repair services.

PMPL has entered into a dealership agreement with Daimler pursuant to which it has been appointed as the non-exclusive dealer for the sale and service of vehicles manufactured by Daimler to body manufacturers for the purposes of mounting bodies and end users of vehicles and service commercial vehicles manufactured by Daimler in identified parts of Maharashtra and Tamil Nadu. PMPL cannot sell vehicles, maintain sale branches or service stations or workshops or depots or solicit customers, or engage sub-dealers/sales agents, outlets or workshops to sell or service vehicles, without the prior consent of Daimler. The agreement is valid for an indefinite period unless terminated earlier by either party with a notice of 12 months. We are required to adhere to standards prescribed by the OEM in operating our dealership and the failure to do so may lead to termination of the agreement. We are also required to ensure that our facilities, namely, the showrooms, authorised service centres, sales office etc. meet the specifications prescribed by the OEM. For details of how our OEMs can influence our operations, see "Risk Factors – We are subject to the significant influence of, and restrictions imposed by our OEMs pursuant to the terms of our dealership agreements that may adversely impact our business, results of operations, financial condition, and prospects, including our ability to expand into new territories and acquire additional dealerships" on page 27.

The map below sets out details of our showrooms, sales outlets and booking offices and authorised service centres in Maharashtra and Tamil Nadu as of July 31, 2023:



Sale of commercial vehicles

We commenced our first BharatBenz dealership in 2012 in Tamil Nadu. We operated 8 showrooms, 2 sales outlets and booking offices, and 17 service centres across 7 districts in Maharashtra and 8 districts in Tamil Nadu during Fiscal 2023. During Fiscal 2023, we sold 391 BharatBenz vehicles.

We purchase our inventory directly from Daimler. While we place orders with Daimler for vehicles on a monthly basis based on our internal assessment of customer demand (which is based on past trends), Daimler generally allocates new vehicles to us based on availability, monthly sales levels and market area demand.

Daimler advises in its absolute discretion, the maximum price for all models of vehicles and related accessories sold by us. We are restricted from selling the vehicles at a price higher than the maximum price fixed by Daimler. However, we are authorised to sell vehicles at prices lower than the maximum price.

#### Services and Repairs

Service and repairs at our BharatBenz dealership accounts for 1.04% of our commercial vehicle dealership revenue and 1.71% of our commercial vehicle dealership EBITDA during Fiscal 2023. We generate service and repair revenue in connection with warranty and non-warranty work performed at each of our service centres. We also sell extended warranty contracts to customers which will cover periods of up to 8 Years/8 lakh km for HDT-R/TT, 6 Years/ 12000 hours for HDT-C and 6 Years unlimited km for MDT-R, whichever is met earlier. We also offer road-side assistance in case of emergencies and periodic maintenance packages.

#### Vehicle Finance and Insurance Sales

Facilitating sale of third-party financial products including insurance policies and vehicle finance through our BharatBenz dealership represented 0.01% of the commercial vehicle dealership revenue of our Company during Fiscal 2023. As part of our after sales services, we have facilitated the sale of 125 new insurance policies and renewal of 295 insurance policies, aggregating to a gross premium of ₹6.22 million.

#### III. Electric Two-wheeler and Three-wheeler Vehicles Dealership

We operate our electric two-wheeler vehicle dealership of Ather through KCPL, one of our Subsidiaries, and electric three-wheeler vehicle dealership of Piaggio through KGPL, one of our Subsidiaries.

Our Ather dealership network is spread across 3 showrooms, 5 sales outlets and booking offices and 3 authorised service centres for electric two-wheeler vehicles in Kerala and Tamil Nadu. Our Piaggio dealership network is spread across 6 showrooms, and 6 authorised service centres for electric three-wheeler vehicles in Kerala. The break-up of our sales and services network as on July 31, 2023 is set out below:

OEM	Showrooms	Sales Outlets and Booking Offices	<b>Authorised Service Centres</b>
Ather	3	5	3
Piaggio	6		6
Total	9	5	9

Our total revenue of the electric two-wheeler and three-wheeler vehicles for Fiscals 2023, 2022, is ₹559.72 million and ₹50.78 million respectively.

In respect of the electric two-wheeler and three-wheeler vehicles, our range of offerings under the Ather and Piaggio dealerships along with the number of units sold during the last two financial years is as set out below:

Commercial vehicle segment	Fiscal 2023	Fiscal 2022
Ather		
No. of units sold		
Electric two-wheeler passenger vehicles	2,886	163
Piaggio		
No. of units sold		
Electric three-wheeler commercial vehicles	495	89
Total	3,381	252
Revenue from sale of new electric two-wheeler and three-wheeler vehicles (₹ in million)	552.76	50.78
EBITDA Margin from sale of new electric two-wheeler and three-wheeler vehicles (in	7.92	(4.96)
₹)		

Our total revenue from the sale of electric two-wheeler and three-wheeler vehicles for Fiscals 2023 and 2022, is ₹559.72 million and ₹50.78 million respectively. In respect of the services and repair vertical, the number of services delivered during Fiscal 2023 is as set out below:

Services and Repairs vertical	Fiscal 2023
No. of services delivered	2,775
Revenue from services (₹ in million)	6.96

Services and Repairs vertical	Fiscal 2023
EBITDA Margin* ( <b>in ₹</b> )	(4.91)

EBITDA = Profit before tax, Depreciation and Amortisation and Finance Cost. EBITDA Margin is % of EBITDA to Total Revenue

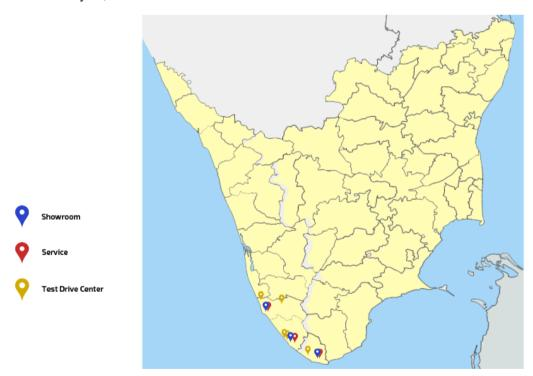
# Ather Dealership

Our Ather electric two-wheeler vehicles dealership is operated by KCPL, one of our Subsidiaries, under the "Ecomarq" brand in Kerala and Tamil Nadu. We sell a wide range of electric two-wheeler vehicles manufactured by Ather as well as operate services and repairs department, providing a full range of services.

KCPL has entered into a dealership agreement with Ather pursuant to which it has been appointed as the authorised selling partner for marketing, sale and service of the electric two-wheeler vehicles manufactured by Ather and providing services in the territory from the location ascribed under the dealership agreement, in identified parts of Kerala and Tamil Nadu, on a non-exclusive basis. KCPL is required to provide a security deposit to Ather under the dealership agreement. Further, KCPL is required to run, operate and manage the premises for the sale and service of the electric two-wheeler vehicles from its principal place of business. KCPL cannot change the location of the premises or appoint any other person as its agent/ sub-retail partner, without prior written authorization from Ather. Additionally, Ather has granted permission to KCPL to use Ather's trademarks and corporate logo as they appear on the actual product or product packaging of Ather during the term of the dealership agreement. The agreement shall remain valid from the date of execution, until (i) KCPL terminating the agreement any time after 3 years with 6 months written notice to Ather or (ii) Ather terminating the agreement without cause by giving 60 days prior notice to KCPL. The agreements may be terminated unilaterally by the OEM for breach of the terms thereof or, *inter alia*, upon us failing to comply with our obligations under the agreement.

We commenced our Ather dealership in Fiscal 2022 in Kerala. We operated 3 showrooms, 5 sales outlets and booking offices, and 3 authorised service centres across 2 districts in Kerala and 1 district in Tamil Nadu as of July 31, 2023.

The map below sets out details of our showrooms, sales outlets and booking offices and service centres in Kerala and Tamil Nadu as of July 31, 2023:



Sale of electric two-wheeler vehicles

Our Ather dealership offers a complete range of electric two-wheeler passenger vehicles.

We purchase our inventory directly from Ather. While we place orders with Ather for electric two-wheeler vehicles on a monthly basis based on our internal assessment of customer demand (which is based on past trends), Ather generally allocates new electric two-wheeler vehicles to us based on availability, monthly sales levels and market area demand.

Services and Repairs

We commenced the services and repair vertical in 2023. Service and repairs at our Ather dealership accounted for 1.48% of our electric two-wheeler vehicle dealership revenue.

Facilitating sale of third-party financial products including insurance policies and vehicle finance through our Ather dealership represented 0.63% of the electric two-wheeler and three-wheeler vehicle dealership revenue of our Company during Fiscal 2023. As part of our after sales services, we have facilitated the sale of 2,557 new insurance policies, aggregating to a gross premium of ₹8.61 million and facilitated financial assistance aggregating ₹78.55 million to our vehicle customers from our empanelled lenders through our Ather dealership during Fiscal 2023.

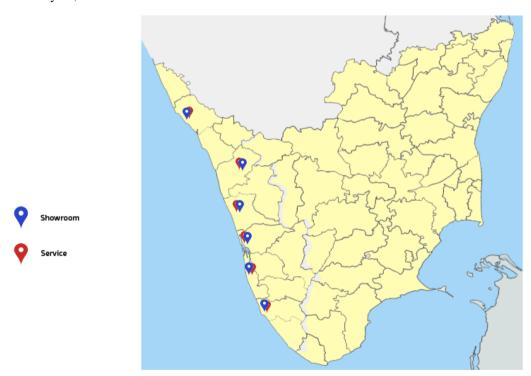
#### Piaggio Dealership

Our Piaggio electric three-wheeler vehicle dealership is operated by KGPL, one of our Subsidiaries, under the "Ecomarq" brand in Kerala. We sell a range of electric three-wheeler commercial vehicles, including passenger and cargo vehicles, as well as operate services and repairs department, providing a full range of services including distribution of spare parts, merchandise and accessories.

KGPL has entered into a dealership agreement with Piaggio pursuant to which it has been appointed as the authorized dealer for the Ape electric range of vehicles (including passenger vehicles and cargo vehicles) manufactured by Piaggio under the brand 'Ape Electrik', spare parts, merchandise and accessories thereof manufactured by Piaggio and such other products as notified by Piaggio from time to time, during the term of the dealership agreement, for marketing and selling them in the identified area of concentration in Kerala, on non-exclusive basis. KGPL needs to maintain all the requisite infrastructure facilities, including the infrastructure facility required for sale and after-sale service as communicated to KGPL by Piaggio from time to time, and detailed in the dealership agreement. Further, KGPL has been granted the non-exclusive limited license to emboss the intellectual property of Piaggio solely in connection with the distribution, sale and servicing of the vehicles supplied to KGPL by Piaggio. The agreement is valid for a term of 24 months from August 14, 2023 and is renewable with the mutual consent of both parties unless terminated earlier by either party with notice of 30 days. The agreements may be terminated unilaterally by the OEM for breach of the terms thereof or, *inter alia*, upon us failing to comply with our obligations under the agreement.

We commenced our Piaggio dealership in Fiscal 2022 in Ernakulam. We operated 6 showrooms and 6 authorised service centres across 6 districts in Kerala as of July 31, 2023.

The map below sets out details of our showrooms, sales outlets and booking offices and authorised service centres in Kerala as of July 31, 2023:



Retail of commercial vehicles

Our Piaggio dealership offers a wide range of electric three-wheeler vehicles including passenger and cargo vehicles. We purchase our inventory directly from Piaggio based on our internal assessment of customer demand. As of September 25. 2023, we were the biggest dealer of Piaggio electric three-wheeler vehicles in Kerala and the fifth largest dealer at an all India level. We have been specifically recognised for our efforts towards electric three-wheeler market development activities.

Services and Repairs

We commenced the services and repair vertical in 2023. Service and repairs at our Piaggio dealerships account for 0.19% of our two-wheeler and three-wheeler vehicle dealership revenue.

Vehicle Finance and Insurance Sales

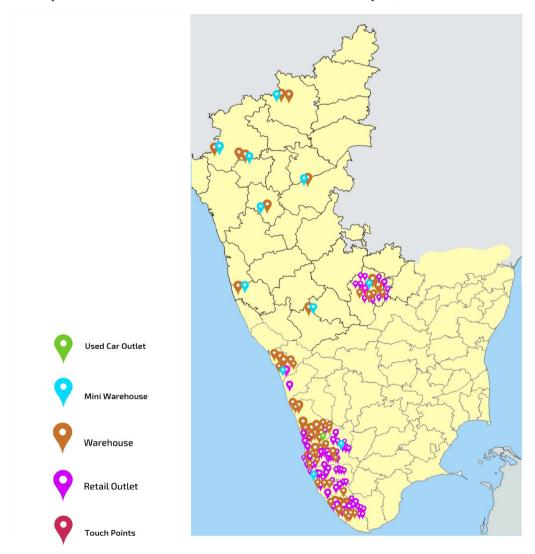
Facilitating sale of third-party financial products including insurance policies and vehicle finance through our Piaggio dealership represented 0.19% of the two-wheeler and three-wheeler vehicle dealership revenue of our Company during Fiscal 2023. As part of our after sales services, we have facilitated the sale of 439 new insurance policies, aggregating to a gross premium of ₹4.41 million and facilitated financial assistance aggregating ₹14.04 million to our vehicle customers from our empanelled lenders through our Piaggio dealership during Fiscal 2023.

#### **Spares Parts Distribution**

We ventured into the spare parts and accessories distribution business in 2005. Our spare parts and accessories distribution business is operated by PADL, one of our Subsidiaries. PADL has entered into distributorship agreements with the OEMs. As on July 31, 2023, our spare parts and accessories distribution business operated through 65 touch points which comprises of 40 retail outlets, 1 pre-owned vehicle outlet and 24 warehouses. Further, as on July 31, 2023, we operate our spare parts distributorship across Kerala and Karnataka and cater to around 3,200 customers including active sellers, independent workshops, authorised service centres and vehicle dealers. 19.65% of the total spares and parts sold by us during Fiscal 2023 were to independent customers.

As on July 31, 2023, we had around 9,200 walk-ins on a monthly basis. We cater to more than 800 customers on a daily basis. The spare parts and accessories are distributed from warehouses through a fleet of 22 vehicles to various sellers and independent workshops in addition to other logistic providers.

The map below sets out details of our distribution network as of July 31, 2023:



#### **Sales and Marketing**

Sales and marketing activities for our dealerships are carried out by our sales and marketing personnel at each of our dealerships. As on July 31, 2023, we had a total of 1,881 sales and marketing personnel at our dealerships. Our marketing strategy focuses on our individual businesses to capitalize on local branding, as well as corporate programs

and web presence. This allows us to leverage scale and brand recognition. We align ourselves with the marketing implemented by our OEMs for their respective brands and integrate those initiatives and resources across the brands we represent.

We carry out targeted marketing campaigns under each of our dealerships focusing on various segments of customers such as corporates, exchange buyers etc. to support our sales and marketing team, including test drive campaigns and exchange campaigns. We also carry out targeted marketing campaigns by targeted displays at luxury apartment complexes and luxury malls, as well as by sponsoring events including fashion shows. Additionally, we undertake advertising campaigns on various platforms including print, television, radio and social media, to enhance our brand image and visibility. We undertake digital marketing activities through four broad streams (i) marketing through inhouse digital assets such as our websites, social media campaigns, the 'My Popular App' etc.; (ii) in house campaigns targeted at lead generation through our social media as well as internet advertising; (iii) hyper-local OEM specific campaigns on our OEM websites; (iv) advertisements on third party lead aggregator websites. We have also tapped into online video conferencing platforms to stay in touch with our customers and organised various awareness sessions and customer meets.

We have dedicated online portals through which customers can browse through our offerings, make bookings and book test drives. We have also introduced virtual reality headsets which permits customers to view, and virtually experience our vehicles from the comfort of their homes.

During Fiscal 2023, we sold an aggregate of 33,681 new passenger vehicles, 10,758 new commercial vehicles and 3,381 new electric two-wheeler and three-wheeler vehicles, through our network of 59 showrooms, 126 sales outlets and booking offices located across Kerala, Tamil Nadu, Karnataka and Maharashtra, respectively.

#### **Customer Care**

We prioritise customer feedback across our dealerships. Customer care managers at each of our dealerships are responsible for taking feedback from customers at various stages, right from the time of booking the vehicle up to delivery of the vehicle which is further followed up by post sales feedback. Each of our dealerships have dedicated helplines which address customer grievances.

We also have centralised customer call centres for our Maruti Suzuki and Honda dealerships. As on July 31, 2023, we had 6 customer call centres for our Maruti Suzuki dealerships with 262 customer service personnel; and 3 call centre for our Honda, Ather, Tata Motors (Commercial) and JLR dealerships, with 18, 12, 23 and 6 customer service personnel, respectively, to handle customer queries including queries in post booking, sales and post sales, insurance, referrals, etc. The centralised customer call centres help us in ensuring standardized customer care protocols. Our customer call centres also aid in promoting various revenue generating services by tapping into external customer databanks.

#### **Training**

We have training managers and human resource managers who co-ordinate the training needs of our workforce. Several of our senior team members have enrolled in various educational institutions to attend various management development programmes. Our staff are trained periodically in sales and service. Specific training sessions are organised at the time of introduction of changes to existing models of vehicles or introduction of new models or sales schemes. Our staff members are also required to undergo specific periodic training sessions each year with the respective OEMs as per the terms of the dealership agreements or retailer and repairer agreement entered into by us with them.

#### **Information Technology**

Our IT systems are vital to our dealership and services business. As on July 31, 2023, we had 11 employees focused on applications and 38 employees focused on IT infrastructure.

We use Google Workspaces for enhancing our productivity, Wings ERP Software for comprehensive business management, BI and Analytical Reporting Software for enhanced analytical reporting, Customized CRM Software for sales excellence, Voyon HRMS Software for efficient human resource management, GRC and Procurement Solutions for streamlining our purchase needs, e-Commerce enabled Company website for customer convenience, Used Car website for pricing intelligence, robust security measures with Fortigate Firewalls, SDWAN for efficient network management and Cloud Services for scalability and accessibility. These tools and softwares helps enhance our productivity and results of operations.

#### **Intellectual Property**

Our Company has registered our "Popular Vehicles and Services" logo



as a trademark.

Our Company has executed a brand license agreement dated November 1, 2015 with Kuttukaran Trading Ventures, a partnership firm, in which two of our Promoters and certain Promoter Group members are partners, for a non-exclusive and assignable license to use the trademarks "Kuttukaran Group", "Kuttukaran", "Popular", "PoPULAR",

"Kuttukaran" (logo) and "Kuttukaran journeys with you" (logo) . Kuttukaran Trading Ventures has obtained trademark registration for the marks, "Kuttukaran", "Kuttukaran" (logo), "Kuttukaran journeys with you" (logo), "Popular" and "POPULAR". For use of these marks, we have paid a one-time license consideration fee of ₹53.00 million. For further details, please see "Risk Factors – We have licensed certain trademarks that we use as part of our operations from Kuttukaran Trading Ventures. We do not have control on the other activities of Kuttukaran Trading Ventures under the same brand name, i.e. "Popular". Any change in operation of this entity could adversely affect our reputation and results of operations." on page 37.

Our Company has obtained trademark registration for the mark "Popular Vehicles and Services". Further, our Subsidiary, PAWL has obtained trademark registration for the mark, "Marqland". Similarly, our Subsidiary, KGPL has obtained trademark registration for the mark "Ecomarq". Furthermore, while some of our OEM agreements provide for specific licensing arrangements for its marks, others have given us authorisation to use their relevant marks for our operations. These authorisations and licenses to use marks are non-exclusive, non-assignable and limited to the geographical territory of our outlets, and the business for which we use the marks. Similarly, for our pre-owned vehicles retail business, we have the right to use the marks 'Maruti True Value' and 'Auto Terrace', owned by Maruti Suzuki and Honda, respectively. For further details, please see "Risk Factors – We use certain brands which are not registered trademarks, or specifically licensed to us. Any registration of this brand as a registered trademark would adversely affect our operations."

#### **Employees**

As of July 31, 2023, we had 10,275 employees across our business verticals. The following table sets out the details of our employees, including contractual employees, across our different dealerships as of July 31, 2023:

Category	Maruti Suzuki Dealership	Tata Motors (Commercial) Dealership	Honda	JLR	Bharat Benz	Spare Parts and Accessories Distribution	Piaggio	Ather	Total
New Vehicle Sales	1,882	563	183	27	122	327	37	70	3,211
Pre-owned Vehicle Sales	303	-	18	11	3	19	1	-	354
Service	4,134	1,134	461	87	525	-	25	26	6,392
Corporate office	132	88	44	17	20	10	4	3	318
Total	6,451	1,785	706	142	670	356	66	99	10,275

We also enter into agreements with third-party service providers in relation to ancillary services such as security services and housekeeping services.

#### Competition

We operate in a highly competitive industry. We believe that the principal competitive factors in the automobile retail business are trust, service, selection, location and price. Each of our markets includes a number of well capitalized competitors that have extensive automobile retail managerial experience, retail locations and facilities. We face competition from several public and private companies that operate numerous automobile retail stores on a regional or national basis and online and mobile sales platforms. We compete with other dealerships that sell the same vehicle brands that we sell, as well as dealers and certain manufacturers that sell other vehicle brands that we do not represent in a particular market. Other dealerships have agreements with various OEMs and, as such, generally have access to new vehicles on the same terms as we have. We also compete with other dealers for qualified employees, particularly for general managers and sales and service personnel. Under most of our dealership agreements with the OEMs, acquisition of multiple dealerships of a given vehicle brand within a particular market or dealerships of a new vehicle brand is subject to obtaining the prior consent of the OEM.

We also compete with independent automobile service shops and service centre chains. We believe that the principal competitive factors in the parts and service business are customer service, expertise with the particular vehicle lines, location and price. We believe that the principal competitive factors in the finance and insurance business are product selection, convenience, price, contract terms, special offers from other institutions and the ability to finance vehicle protection and aftermarket products.

We believe that our long-standing presence in the automobile industry coupled with our presence across the automobile retail value chain has enabled to us to become a valued partner of each of our OEMs and a trusted brand for our customers. Our dealerships have consistently been validated by our OEMs by various awards and accreditations. For instance, we have been categorised within the "Royal Platinum Band" by Maruti Suzuki for our Arena dealership in Kerala, "Gold Band" for our Arena dealership in Chennai, and "Alpha Band" for our Nexa dealership in Fiscal 2023. Further, we believe that each of our brands, namely, Popular", "Vision", and "Marqland" under which we operate our Maruti Suzuki, Honda and JLR dealerships, respectively, is widely recognised in South India by our customers. Kuttukaran Group obtained third rank at India's coveted ET auto top dealers list 2022 from the Economic Times. We also received the 'Top Dealer of the Year - South' award from ET Auto in 2023, our Marqland dealership was also recognised as the 'Best Luxury Car Dealership' at the Times Business Awards in 2018.

#### **Insurance**

We maintain insurance coverage for anticipated risks which are standard for the automobile retail and service industry, including risks of fire, accident, and burglary. We have obtained insurance for our showrooms, sales outlets and booking offices, authorised service centres, retail outlets, warehouses, parking yards, driving schools and our registered corporate office. Our insurance policies cover buildings, plant and machinery, fixed assets, vehicles stored in open and in showrooms, spare parts, and inventories, both owned by us and in our custody, for example, for servicing or repair.

We have insured our showrooms and service centres to protect us against loss and damage to vehicles, spare parts, equipment and machinery in case of fire, special perils, burglary and housebreaking. Additionally, we have obtained insurance coverage for risks during transit of products, public liability coverage, fidelity insurance, money insurance for cash, and coverage for directors' and officers' liability. Additionally, most of our Subsidiaries have obtained group mediclaim policies for its employees and coverage for medical expenses of employees.

Similarly, we have insured our spare parts retail outlets, parking yards and warehouses to protect vehicles, spare parts, equipment and others against fire, burglary, natural disasters, etc. Additionally, we have obtained marine insurance for transit of goods, plate glass insurance policy for accidental breakage of fixed plate glass in our showrooms, service centres and other outlets, and fidelity guarantee for insurance against infidelity of employees across all outlets.

In Fiscal 2023, Fiscal 2022, and Fiscal 2021, the total amount of our insurance coverage was ₹13,615 million, ₹11,820 million, and ₹12,061 million, respectively. The book value of all our Gross Fixed assets and Closing Inventory was ₹9,096 million, ₹7,536 million, and ₹6,702 million in Fiscal 2023, Fiscal 2022, and Fiscal 2021 respectively. Consequently, our insurance cover for book value of all our Gross Fixed assets and Closing Inventory was ₹13,615 million, ₹11,820 million, and ₹12,061 million in Fiscal 2023, Fiscal 2022, and Fiscal 2021 respectively. We have not had any instances where our insurance claim amount exceeded our insurance coverage amount. These insurance policies are generally valid for a year and are renewed annually. In our experience, the amount of insurance currently maintained by us represents an appropriate level of coverage required to insure our business and operations, and is in accordance with industry standards in India. For further details, please see "Risk Factors – Our insurance coverage may not be adequate to protect us against all potential losses, which may have a material adverse effect on our business, financial condition and results of operations."

#### **Regulations and Approvals**

For details of regulations and approvals applicable to our Company and Material Subsidiaries and our business and of the pending licences and approvals, see the sections "Key Regulations and Policies", "Government and other Approvals" and "Risk Factors—"Our operations are subject to various governmental laws and regulations and certain state specific notifications and guidelines. If we are found to be in purported violation of or subject to liabilities under any of these laws or regulations, or if new laws or regulations are enacted that adversely affect our operations, our business, operating results, and prospects could suffer" on pages 188, 353 and 33, respectively.

# Awards, Recognitions and Accreditation

For details of awards, recognitions and accreditations received by our Company, see "History and Certain Corporate Matters" on page 193.

# **Our Properties**

Our registered and corporate office is situated at Kuttukaran Centre, Mamangalam, Kochi, Ernakulam 682 025, Kerala, India and is held by us on a leasehold basis.

As of the date of this Draft Red Herring Prospectus, our Company owned the premises for 2 of our Arena showrooms, and one vacant land in Kannur, Kerala. In addition, our Company owns one authorised service centre in Kollam, which has been leased to PMMIL. Certain of our showrooms and authorised service centres, and a warehouse are located on premises that are held by our Promoters on a freehold basis.

All our other showrooms, sales outlets and booking offices, authorised service centres, retail outlets, warehouses and driving schools, across Kerala, Tamil Nadu, Karnataka and Maharashtra, are located on lease hold, leave and license

and licensed premises. All our leased properties are in the name of our Company or our Subsidiaries. The term of our leases ranges from 11 months to 30 years. For further details, please see "Risk Factors – We are subject to risks associated with leased premises such as premature termination of, non-renewal of, or failure to register or adequately stamp our lease agreements, and consequences thereof."

#### **KEY REGULATIONS AND POLICIES**

The following description is a summary of certain sector specific laws and regulations in India, which are applicable to us. The information detailed in this section has been obtained from publications available in the public domain. The regulations and their descriptions set out below may not be exhaustive and are only intended to provide general information to the bidders and are neither designed nor intended to substitute for professional legal advice. The statements below are based on the current provisions of Indian law, which are subject to change or modification by subsequent legislative actions, regulatory, administrative or judicial decisions. Judicial and administrative interpretations are subject to modification or clarification by subsequent legislative, judicial or administrative decisions.

We operate in the automotive dealership business through our locations/units spread across Kerala, Maharashtra, Tamil Nadu and Karnataka. For details, see "Our Business" on page 161.

Under the provisions of various Central Government and State Government statutes and legislations, our Company and our Subsidiaries are required to obtain and periodically renew certain licenses or registrations and to seek statutory permissions to conduct our business and operations. For details, see "Government and Other Approvals" on page 353.

Given below is a brief description of certain relevant legislations that are currently applicable to the business carried on by us.

#### INDIAN LAWS APPLICABLE TO OUR COMPANY

# I. Key laws applicable to our business operations

The key laws applicable to the automotive industry include:

#### The Battery Waste Management Rules, 2022 ("Battery Rules")

The Battery Rules are framed under the EPA and apply to every producer, dealer, consumer, entities involved in collection, segregation, transportation, re-furbishment and recycling of waste battery. The Battery Rules prescribe the functions of a producer, consumer, refurbisher, recycler and dealers of the batteries as well as lay down the action on violations and imposition of environmental compensation. The rules cover all types of batteries, viz. electric vehicle batteries, portable batteries, automotive batteries and industrial batteries. The Battery Rules function based on the concept of 'extended producer responsibility' ("EPR"), where the producers (including importers) of batteries are responsible for collection and recycling or refurbishment of waste batteries and use of recovered materials from wastes into new batteries. To meet the EPR obligations, producers may engage themselves or authorise any other entity for collection, recycling or refurbishment of waste batteries. Every person or an entity involved in manufacturing of batteries shall register with Central Pollution Control Board ("CPCB") in accordance with the procedure provided in the Battery Rules.

# **Shops and Establishments Legislations**

Under the provisions of local shops and establishments legislations applicable in the states in which establishments are set up, establishments are required to be registered as prescribed. Such legislations regulate the working and employment conditions of the workers employed in shops and establishments including commercial establishments and provide for fixation of working hours, rest intervals, overtime, holiday, leave, termination of service, maintenance of shops and establishments and other rights and obligations of the employers and employee. Our locations/units have to be registered under the shops and establishments legislations of the state where they are located.

#### Legal Metrology Act, 2009 ("LM Act")

The LM Act seeks to establish and enforce standards of weights and measures, regulate trade and commerce in weights, measures and other goods which are sold or distributed by weight, measure or number and for matters connected therewith or incidental thereto. The LM Act makes it mandatory to obtain a license from the Controller of Legal Metrology by any person who manufactures sells or repairs any weight or measure. All weights or measures in use or proposed to be used in any transaction, are required to be verified and stamped at such place and during such hours as the Controller of Legal Metrology may specify, on payment of prescribed fees. Various penalties have been provided for contravention of the provisions of the LM Act. The penalty of using a non-standard weight or measure may attract a fine of up to ₹20,000 and a subsequent offence may lead to penalties and imprisonment extending to three years along with fine. In case a person imports any weight or measure without being registered under the LM Act, he may be punished with fine which may extend to ₹25,000. The LM Act also provides for provisions relating to compounding of offences.

#### Sale of Goods Act, 1930 (the "Sale of Goods Act")

The Sale of Goods Act governs contracts relating to sale of goods in India. The contracts for sale of goods are subject to the general principles of the law relating to contracts. A contract of sale may be an absolute one, or based on certain conditions. The Sale of Goods Act, 1930 contains provisions in relation to the essential aspects of such contracts,

including the transfer of ownership of the goods, delivery of gods, rights and duties of the buyer and seller, remedies for breach of contract and the conditions and warranties implied under a contract for sale of goods.

#### Motor Vehicles Act, 1988 ("MVA") and Central Motor Vehicles Rules, 1989 ("CMV Rules")

The MVA read with the CMV Rules is an umbrella legislation which regulates all aspects of road transport vehicles including licensing of drivers and conductors, registration of motor vehicles, control of motor vehicles through permits, licensing of driving schools, special provisions relating to state transport undertakings, traffic regulation and insurance. As per MVA and the CMV Rules, no person shall drive any motor vehicle in any public place or in any other place unless the vehicle is registered with the registering authority and the vehicle carries a registration mark displayed in the manner as specified in the MVA and the CMV Rules. The MVA and the CMV Rules also state that no person shall establish or maintain any driving school or establishment for imparting instructions for hire or reward in driving motor vehicles without a license in Form 11 granted by the licensing authority.

#### ("IT Act") and the rules made thereunder

The IT Act seeks to (i) provide legal recognition to transactions carried out by various means of electronic data interchange involving alternatives to paper-based methods of communication and storage of information; (ii) facilitate electronic filing of documents; and (iii) create a mechanism for the authentication of electronic documentation through digital signatures. The IT Act facilitates electronic commerce by recognizing contracts concluded through electronic means, protects intermediaries in respect of third-party information liability and creates liability for failure to protect sensitive personal data. The IT Act also prescribes civil and criminal liability. Including fines and imprisonment, for computer related offences including those relating to unauthorized access to computer systems, tampering with or unauthorised manipulation of any computer, computer system or computer network and, damaging computer systems and creates liability for negligence in dealing with or handling any sensitive personal data or information in a computer resource and in maintaining reasonable security practices and procedures in relation thereto.

The IT Act empowers the Government of India to formulate rules with respect to reasonable security practices and procedures and sensitive personal data. In exercise of this power, the Department of Information Technology, Ministry of Electronics and Information Technology, Government of India ("DoIT"), in April 2011, notified the Information Technology (Reasonable Security Practices and Procedures and Sensitive Personal Data or Information) Rules, 2011 ("IT Security Rules") which prescribe directions for the collection, disclosure, transfer and protection of sensitive personal data by a body corporate or any person acting on behalf of a body corporate. The IT Security Rules require every such body corporate to provide a privacy policy for handling and dealing with personal information, including sensitive personal data, ensuring security of all personal data collected by it and publishing such policy on its website. The IT Security Rules further require that all such personal data be used solely for the purposes for which it was collected, and any third-party disclosure of such data is made with the prior consent of the information provider, unless contractually agreed upon between them or where such disclosure is mandated by law.

#### Digital Personal Data Protection Act, 2023 ("DPDP Act")

The Parliament passed the DPDP Act on August 9, 2023. The DPDP Act, once notified, will replace the existing data protection provision, as contained in Section 43A of the IT Act. The DPDP Act seeks to balance the rights of individuals to protect their personal data, with the need to process personal data for lawful and other incidental purposes. The DPDP Act provides that personal data may be processed only for a lawful purpose after obtaining the consent of the individual and a notice has to be given before seeking consent. It further imposes certain obligations on data fiduciaries including (i) make reasonable efforts to ensure the accuracy and completeness of data, (ii) build reasonable security safeguards to prevent a data breach, (iii) inform the Data Protection Board of India (the "DPB") and affected persons in the event of a breach, and (iv) erase personal data as soon as the purpose has been met and retention is not necessary for legal purposes (storage limitation). In case of government entities, storage limitation and the right of the data principal to erasure will not apply. The Central Government will establish the DPB. Key functions of the DPB include: (i) monitoring compliance and imposing penalties, (ii) directing data fiduciaries to take necessary measures in the event of a data breach, and (iii) hearing grievances made by affected persons. The DPB members will be appointed for two years and will be eligible for re-appointment. The Central Government will prescribe details such as the number of members of the DPB and the selection process.

# II. Laws governing foreign investments

Foreign investment in India is governed by the provisions of FEMA along with the rules, regulations and notifications made by RBI thereunder, and the Consolidated FDI Policy issued by the DPIIT from time to time.

Under the current consolidated FDI Policy, effective from October 15, 2020, issued by the DPIIT including any modifications thereto or substitutions thereof, issued from time to time, 100% FDI through automatic route is permitted in the trading sector.

Under the FDI policy, FDI up to 100% is permitted in the services sector, under the automatic route, subject to compliance with the specified conditions.

#### III. Key applicable intellectual property laws

# The Copyright Act, 1957 ("Copyright Act")

The Copyright Act governs copyrights subsisting in original literary, dramatic, musical or artistic works, cinematograph films, and sound recordings, including computer programmes, tables and compilations including computer databases. Even while copyright registration is not a prerequisite for acquiring or enforcing a copyright in an otherwise copyrightable work, registration under the Copyright Act acts as a prima facie evidence of the particulars entered therein and helps expedite infringement proceedings and reduce delay caused due to evidentiary considerations.

# Trade Marks Act, 1999 ("Trade Marks Act")

The Trademarks Act provides for the application and registration of trademarks in India. The purpose of the Trademarks Act is to grant exclusive rights to marks such as a brand, label, heading and to obtain relief in case of infringement of such marks. Application for the registration of trademarks has to be made Controller-General of Patents, Designs and Trade Marks who is a Registrar of Trademarks for the purposes of the Trade Marks Act. The Trademarks Act prohibits registration of deceptively similar trademarks. It also provides for penalties for infringement, falsifying and falsely applying trademarks and using them to cause confusion among the public.

# IV. Environment Regulations

We are subject to various environment regulations as the operation of our establishments might have an impact on the environment in which they are situated. The basic purpose of the statutes given below is to control, abate and prevent pollution. In order to achieve these objectives, Pollution Control Boards ("PCBs"), which are vested with diverse powers to deal with water and air pollution, have been set up in each state. The PCBs are responsible for setting the standards for maintenance of clean air and water, directing the installation of pollution control devices in industries and undertaking inspection to ensure that industries are functioning in compliance with the standards prescribed. These authorities also have the power of search, seizure and investigation. All industries are required to obtain consent orders from the PCBs, which are indicative of the fact that the industry in question is functioning in compliance with the pollution control norms. These consent orders are required to be kept renewed.

# Environment Protection Act, 1986 ("EPA") and Environment (Protection) Rules, 1986

The EPA is the umbrella legislation in respect of the various environmental protection laws in India. Under the EPA, the GoI is empowered to take any measure it deems necessary or expedient for protecting and improving the quality of the environment and preventing and controlling environmental pollution. This includes rules for, *inter alia*, laying down standards for the quality of environment, standards for emission of discharge of environment pollutants from various sources, as provided under the Environment (Protection) Rules, 1986, inspection of any premises, plant, equipment, machinery, examination of manufacturing processes and materials likely to cause pollution. Penalties for violation of the EPA include fines up to ₹100,000 or imprisonment of up to five years, or both. The imprisonment can extend up to seven years if the violation of the EPA continues. There are provisions with respect to certain compliances by persons handling hazardous substances, furnishing of information to the authorities in certain cases, establishment of environment laboratories and appointment of Government analysts.

# Water (Prevention and Control of Pollution) Act, 1974 ("Water Act") and Water (Prevention and Control of Pollution) Cess Act, 1977

The Water Act aims to prevent and control water pollution as well as restore water quality by establishing and empowering the central and state pollution control board. Under the Water Act, any person establishing any industry, operation or process, any treatment or disposal system, using any new or altered outlet for the discharge of sewage or new discharge of sewage, must obtain the consent of the relevant state pollution control board, which is empowered to establish standards and conditions that are required to be complied with. In certain cases, the state pollution control board may cause the local magistrates to restrain the activities of such person who is likely to cause pollution. Penalty for the contravention of the provisions of the Water Act include imposition of fines and/or imprisonment.

# Air (Prevention and Control of Pollution) Act, 1981 ("Air Act")

The Air Act has been enacted to provide for the prevention, control and abatement of air pollution. The Air Act was enacted with a view to protect the environment and surroundings from any adverse effects of the pollutants that may emanate from any factory or manufacturing operation or activity. It lays down the limits with regard to emissions and pollutants that are a direct result of any operation or activity. Periodic checks on the factories are mandated in the form of yearly approvals and consents from the respective state pollution control boards. Pursuant to the provisions of the Air Act, any person, establishing or operating any industrial plant within an air pollution control area, must obtain the consent of the relevant state pollution control board, prior to establishing or operating such industrial plant. The state pollution control board may then grant consent, subject to mentioned conditions relating to pollution control equipment to be installed at the facilities. No person operating any industrial plant in any air pollution control area is permitted to discharge the emission of any air pollutant in excess of the standards laid down by the state pollution control board.

# Hazardous and Other Wastes (Management and Transboundary Movement) Rules, 2016, ("Hazardous Wastes Rules")

The Hazardous Wastes Rules impose an obligation on every occupier of a facility generating hazardous waste to deploy safe and environmentally sound measures for handling of hazardous waste generated at such facility. Every person engaged in generation, processing, treatment, packaging, storage, transportation, use, collection, destruction, conversion, offering for sale and transfer of hazardous waste, must obtain an approval from the applicable state pollution control board. The occupier, the importer, the transporter and the operator of disposal facility are liable for damages to the environment or third party resulting from the improper handling and disposal of hazardous waste.

#### Fire prevention and life safety measures

We are subject to the fire control and safety rules and regulations framed by the State Governments of Kerala, Tamil Nadu and Karnataka under the Kerala Fire Force Act, 1962, Tamil Nadu Fire Service Act, 1985, and the Karnataka Fire Force Act, 1964 respectively.

# V. Tax Legislations

The tax related laws that are applicable to our Company include the Central Goods and Services Tax Act, 2017, Kerala Goods and Services Tax Act, 2017, Tamil Nadu Goods and Services Tax Act, 2017, Karnataka Goods and Services Tax Act, 2017, Income Tax Act, 1961, Income Tax Rules, 1962, as amended by the Finance Act in respective years, along with the applicable rules framed thereunder.

#### VI. Labour laws and Regulations

In respect of our business and operations, our Company and Subsidiaries are also required to obtain licences and registrations and make timely payments as prescribed under various labour laws and regulations including, *inter alia*,

- Child Labour (Prohibition and Regulation) Act, 1986;
- Employees' Provident Funds and Miscellaneous Provisions Act, 1952;\*\*\*\*
- Employees' State Insurance Act, 1948;\*\*\*\*
- Factories Act, 1948;\*\*
- Industrial Disputes Act, 1947 and Industrial Disputes (Central) Rules, 1957;\*\*\*
- Industrial Employment (Standing Orders) Act, 1946;\*\*\*
- Maternity Benefit Act, 1961;\*\*\*\*
- Minimum Wages Act, 1948;\*
- Motor Transport Workers Act, 1961;
- Payment of Bonus Act, 1965;\*
- Payment of Gratuity Act, 1972;\*\*\*\*
- Payment of Wages Act, 1936;\*
- Equal Remuneration Act, 1976;\*
- Employee's Compensation Act, 1923;
- The Tamil Nadu Industrial Establishments (National And Festival Holidays) Act, 1958; and
- The Tamil Nadu Industrial Establishments (National And Festival Holidays) Rules 1959.
- \* The Code on Wages, 2019 received the assent of the President of India on August 8, 2019 and proposes to subsume four existing laws namely, the Payment of Wages Act, 1936, the Minimum Wages Act, 1948, the Payment of Bonus Act, 1965 and the Equal Remuneration Act, 1976. The Central Government vide notification dated December 18, 2020, notified certain provisions of the Code on Wages, mainly in relation to the constitution of the advisory board. The remaining provisions of this code will be brought into force on a date to be notified by the Central Government.
- \*\* The Government of India enacted 'The Occupational Safety, Health and Working Conditions Code, 2020 which received the assent of the President of India on September 28, 2020. The provisions of this code are proposed to be brought into force on April 1, 2021. It proposes to subsume several separate legislations, including the Factories Act, 1948, the Contract Labour (Regulation and Abolition) Act, 1970, the Inter-State Migrant Workmen (Regulation of Employment and Conditions of Service) Act, 1979 and the Building and Other Construction Workers (Regulation of Employment and Conditions of Service) Act, 1996. The code proposes to provide for inter alia standards for health, safety and working conditions for employees of the establishments. The provisions of this code will be brought into force on a date to be notified by the Central Government.
- \*\*\* The Government of India enacted 'The Industrial Relations Code, 2020' which received the assent of the President of India on September 28, 2020. The provisions of this code are proposed to be brought into force on April 1, 2021. It proposes to subsume three separate legislations, namely, the Industrial Disputes Act, 1947, the Trade Unions Act, 1926 and the Industrial Employment (Standing Orders) Act, 1946.
- \*\*\*\* The Government of India enacted 'The Code on Social Security, 2020 which received the assent of the President of India on September 28, 2020. The provisions of this code are proposed to be brought into force on April 1, 2021. It proposes to subsume several separate legislations including the Employee's Compensation Act, 1923, the Employees' State Insurance Act, 1948, the Employees' Provident Funds and Miscellaneous Provisions Act, 1952, the Maternity Benefit Act, 1961, the Payment of Gratuity Act, 1972, the Building and Other Construction Workers (Regulation of Employment and Condition of Service) Act, 1996

# VII. Other Regulations

#### Consumer Protection Act, 2019 ("Consumer Protection Act") and the rules made thereunder

The Consumer Protection Act, which repeals the Consumer Protection Act, 1986, was designed and enacted to provide simpler and quicker access to redress consumer grievances. It seeks, inter alia, to promote and protects the interests of consumers against deficiencies and defects in goods or services and secure the rights of the consumers against unfair trade practices, which may be practiced by manufacturers, service providers and traders. The definition of "consumer" has been expanded under the Consumer Protection Act to include persons engaged in offline or online transactions through electronic means or by tele-shopping or direct-selling or multi-level marketing. One of the substantial changes introduced by the Consumer Protection Act is the inclusion of the e-commerce industry under the ambit of the Consumer Protection Act, with "e-commerce" defined to refer to the buying and selling of goods or services over digital or electronic network. The Consumer Protection Act aims to cover entities that are involved in the process of selling goods or services online. It provides for the establishment of consumer disputes redressal forums and commissions for the purposes of redressal of consumer grievances. In addition to awarding compensation and/or passing corrective orders, the forums and commissions under the Consumer Protection Act, in cases of misleading and false advertisements, are empowered to impose imprisonment for a term which may extend to two years and fine which may extend to ₹1,000,000. In cases of manufacturing for sale or storing, selling or distributing or importing products containing an adulterant, the imprisonment may vary between six months to seven years and fine between ₹100,000 to Rupees ₹1,000,000 depending upon the nature of injury to the consumer.

# VIII. Applicable Plans and Policies

# The Automotive Mission Plan, 2016-2026

The Automotive Mission Plan, 2016-2026 ("Automotive Mission Plan") was released by the Department of Heavy Industry jointly with Indian Automobile Industries in September 2015, and it seeks to define the path of evolution of the automotive ecosystem in India including specific regulations and policies that govern research, design, technology, testing, manufacturing, imports/exports, sales, use, repair, and recycling of automotive vehicles, components and services The Automotive Mission Plan aims to achieve various objectives including *inter alia*, to make the Indian automotive industry a top job creating industry and the prime mover of manufacturing sector as well as of the "Make in India" programme, and to promote safe, efficient and comfortable mobility, with an eye on environmental protection and affordability through both public and personal transport options. The Automotive Mission Plan recommends increasing the export of vehicles by 5 times and components by 7.5 times and also highlights the need of a coordinated and stable policy regime for the automotive sector. Under the Automotive Mission Plan, specific interventions are envisaged to sustain and improve manufacturing competitiveness and to address challenges of environment and safety.

#### Bharat Stage (BS) VI Emission Standards ("BS-VI Standards")

The Indian Ministry of Road Transport and Highways issued a draft notification of Bharat Stage (BS) VI emission standards for all major on-road vehicle categories in India in February 2016. The adoption of these standards seeks to bring the Indian motor vehicle regulations into alignment with European Union regulations for light-duty passenger cars and commercial vehicles, heavy-duty trucks and buses, and two-wheeled vehicles. Taking a leap from the Bharat Stage-V emission standards, these standards were enforced amid the lockdown on April 1, 2020. The BS-VI Standards set forth emission standards, type approval requirements, on-board diagnostic systems specifications, and durability levels for all major vehicle categories in India. Additionally, the BS-VI standards also have specifications for reference and commercial fuels.

#### HISTORY AND CERTAIN CORPORATE MATTERS

#### **Brief history of our Company**

Our Company was originally incorporated as Popular Vehicles and Services Limited on July 5, 1983 at Kochi, Ernakulam, Kerala, India as a public limited company under the Companies Act, 1956 and received its certificate for commencement of business on July 14, 1983, issued by RoC. Our Company was converted to a private limited company pursuant to a special resolution passed by our Shareholders at the EGM held on December 29, 2014 and the name of our Company was changed to Popular Vehicles and Services Private Limited. A fresh certificate of incorporation consequent upon conversion of our Company to a private limited company was issued on March 24, 2015 by the RoC. Our Company was subsequently converted into a public limited company pursuant to a special resolution passed by our Shareholders at the EGM held on June 11, 2018 and the name of our Company was changed to Popular Vehicles and Services Limited. A fresh certificate of incorporation consequent upon conversion of our Company to a public limited company was issued on July 10, 2018 by the RoC.

#### **Changes in the Registered and Corporate Office**

Except as disclosed below, there has been no change in the registered and corporate office of our Company since the date of incorporation:

Date of change of Registered and Corporate Office	Details of change in the address of Registered and Corporate Office
July 1, 1986	From House No. XXXVII/3000, Banerji Road, Cochin 682 031, Kerala, India to Kuttukaran Centre, Mamangalam, Cochin, Ernakulam 682 025, Kerala, India

The change in the Registered and Corporate Office was made to facilitate operational convenience, to explore better synergy, proximity and rationalize costs.

#### Main objects of our Company

- "1. To carry on the business of dealing in, importing, exporting, manufacturing, assembling, repairing, servicing of and acting as agents in respect of Motor cars, Trucks, Vans, Jeeps, Tractors, Motor Cycles, Scooters, Three Wheeler Vehicles and Motor Launches and Boats and their Spare Parts.
- 2. To carry on the business of manufacture of light, medium and heavy engineering goods and equipments.
- 3. To import, export, purchase, sell, manufacture or otherwise deal in machinery, plant and equipment including precision machine tools and testing instruments and tools of every description used for the manufacture of auto parts.
- 4. To carry on the business of body builders of motor vehicles and trucks.
- 5. To carry on the business of hires, repairers, cleaners and stores of motor-cars, motor-buses, motor-lorries, motor—cycles, scooters, other two wheelers, motor boats, motor—launches, aero planes and other conveyances of all descriptions.
- 6. To carry on the business of mechanical engineers, electrical engineers, filters, founders, painters and upholsteries.
- 7. To act as agents, dealers, hire purchase, jobbers and otherwise of motor vehicles and their spare parts.
- 8. To carry on the business of manufacture, fabricating, assembling and dealing in automobile parts for cars, trucks, buses, tractors, vans, jeeps, lorries, agricultural implements and engineering goods.
- 9. To carry on the business of online shopping, net marketing, selling and marketing of consumer and other goods, internet advertising and marketing, creating virtual malls, stores, shops, providing secured payment processing, online trading in and outside India but does not include banking and money circulating business."

The main objects as contained in our Memorandum of Association enable our Company to carry on the business presently being carried out and proposed to be carried out.

#### **Amendments to the Memorandum of Association**

Set out below are the amendments to our MoA in the last 10 years:

Date of Shareholders' Resolution	Particulars Particulars
December 29, 2014	Pursuant to the change in the name of our Company from Popular Vehicles and Services Limited to Popular Vehicles and Services Private Limited, Clause 1 of the Memorandum of Association was amended to replace the words 'Popular Vehicles and Services Limited' with the words 'Popular Vehicles and Services Private Limited'

Date of Shareholders' Resolution	Particulars
September 30, 2015	Clause 5 of the Memorandum of Association was amended to reflect the increase in authorised share capital from ₹20,000,000 comprising of 2,000,000 Equity Shares of face value of ₹10 each to ₹50,000,000 comprising of 5,000,000 Equity Shares of face value of ₹10 each
May 18, 2018	Clause 3(a) of the Memorandum of Association was amended to align the Memorandum of Association with Table A to the Companies Act, 2013
June 11, 2018	Clause 1 of the MoA was amended to reflect the change in name of our Company from Popular Vehicles and Services Private Limited to Popular Vehicles and Services Limited, due to the conversion of our Company from a private limited company to a public limited company
August 6, 2018	Clause 5 of the Memorandum of Association was amended to reflect the increase in authorised share capital from ₹50,000,000 comprising of 5,000,000 Equity Shares of face value of ₹10 each to ₹150,000,000 comprising of 15,000,000 Equity Shares of face value of ₹10 each
December 10, 2019	Alteration of the Main Object Clause of the Memorandum of Association by inserting a new sub clause (9) under the main object clause (3) (a), as set out below:
	"To carry on the business of online shopping, net marketing, selling and marketing of consumer and other goods, internet advertising and marketing, creating virtual malls, stores, shops, providing secured payment processing, online trading in and outside India but does not include banking and money circulating business"
September 8, 2023	Clause 5 of the Memorandum of Association was amended to reflect the sub-division of face value of Equity Shares from ₹10 to ₹2. The authorized share capital of our Company was amended from ₹150,000,000 divided into 15,000,000 Equity Shares of face value of ₹10 each to ₹150,000,000 divided into 75,000,000 Equity Shares of ₹2 each

# Major events and milestones of our Company

The table below sets forth some of the key events in the history of our Company:

Calendar Year	Particulars
1 cai	
1984	Our Company commenced automobile dealership business with setting up their first Maruti Suzuki showroom in Trivandrum, Kerala
1997	Our Subsidiary, PMMIL commenced its first dealership in Kerala for Tata commercial vehicles
2002	Our Company commenced the 'Popular Motors' dealership in Chennai, Tamil Nadu, for Maruti Suzuki passenger vehicles
2005	Our Subsidiary, PADL commenced spare parts distribution business in Kerala
2006	Our Subsidiary, PMMIL commenced the 'Popular Motors' dealership in Tamil Nadu for Tata Motors (Commercial) commercial vehicles
2008	Our step-down Subsidiary, VMPL commenced our 'Vision Motors' dealership in Kottayam, Kerala for Honda passenger vehicles
2015	Investment by BanyanTree in our Company
2021	Our Subsidiary, KGPL, entered into a dealership agreement with Piaggio Vehicles Private Limited to operate dealerships for three-wheeler electric vehicles in Ernakulam
2021	Our Subsidiary, KCPL, entered into a letter of intent with Ather Energy Private Limited to operate the two-wheeler electric vehicles dealership in Trivandrum
2022	Our Subsidiary KCPL, entered into a letter of intent with Ather Energy Private Limited to operate the two-wheeler electric vehicles dealership in Nagercoil, Tamil Nadu
2023	Our step-down Subsidiary PMPL*, entered into a slump sale agreement to acquire BharatBenz dealership business in Maharashtra
2023	Our Company received an in-principle approval for Maruti Suzuki dealership (Arena Channel) at Bangalore, Karnataka

As on date of the acquisition of BharatBenz dealership business by PMPL, PMPL was not our subsidiary as per the Companies Act, 2013.

# Awards, accreditations and accolades received by our Company and our Subsidiaries

Calendar Year	r Awards and Accreditations							
2003	PMMIL received the first ISO 9001:2015 certification							
2004	Our Company was declared as the winner of the All India Best HR Practices Award in the Maruti Suzuki Dealers' Conference 2003-04.							
2005	Our Company was declared as the winner of the All India Best HR Practices Award (Category A) in the Maruti Suzuki Dealers' Conference 2004-05.							
2007	Our Company was declared as the winner of the All India Best HR Practices Award (Category A) in the Maruti Suzuki Dealers' Conference 2006-07.							
2008	Our Company was declared as the runner up of the Sales Award for Excellence in Sales and Best HR Practices (Category A) in the Maruti Suzuki Dealers Conference.							
2013	PAWL was recognised as the National Dealer Champion by JLR at the Dealer Excellence Awards 2012-2013.							
2014	PAWL was recognised as the National Dealer Champion by JLR at the Dealer Excellence Awards 2013-2014.							
2014	PADL received the Product Champion Brakes from Maruti Suzuki in Parts Distributor Meet 2014							
2015	PAWL was recognised as the National Champion for Overall Sales by JLRat the Dealer Excellence Awards 2014-15.							
	PMMIL received the "Best Dealer in Commercial Vehicles" Award in the first Apollo CV Awards 2015							
2016	PAWL was recognised as the Jaguar Land Rover Overall Champion Category A – at the JLR Dealer Excellence Awards 2015-16.							
2017	Our Company was declared as the top ten city dealers', runner up of the Dealer Group with the Highest Sales Volume of S-Cross Award at the NEXA Awards for Innovation & Excellence, 2017.							
	Our Company was declared as the all India second runner up as Dealer Group with the Highest Sales Award at the NEXA Awards for Innovation & Excellence.							
	Our Company was awarded the Best Corporate Presentation award along with an Excellence Award for Best Innovative Training Practice under Corporate Category at the National Trainers Summit 2017 jointly awarded by the Indian Society for Training and Development (ISTD), Jan Shikshan Sansthaan (JSS) and T4Trainer.com.							
	Kuttukaran Group received the Dhanam Best Retailer 2016 award in automobiles at the Dhanam Retail Summit & Award Nite 2017							
	VMPL showrooms in Pathanamthitta and Muvattupuzha received the Honda President's Award and were declared as the top performers, ranked as 2 <sup>nd</sup> and 3 <sup>rd</sup> , respectively, by Honda for their all-round consistency of performance in all 3 fields of sales, service and spares.							
2018	Our Company was declared as the runner up of the All India Highest Sales Award (Arena Channel) in the Maruti Suzuki Dealer Conference.							
	PMMIL was awarded the Excellence Award for highest sale of SCV Passenger by Tata Motors (Commercial).							
	PMMIL was awarded the Excellence Award and was declared as the third ranked dealer in the Tata Genuine Parts Business by Tata Motors (Commercial).							
	PMMIL was awarded the Excellence Award and was declared as the third ranked dealer in the Tata OK-Pre Owned Vehicles Business by Tata Motors (Commercial).							
	PAWL (Marqland) was recognised as the Best Luxury Car Dealership at the Times Business Awards.							
	PADL received the Best Marketer- Independent Workshop award from Maruti Suzuki.							
	PADL was awarded Retail Outlet Champion from Maruti Suzuki in Parts Distributor meet 2018							
	PADL was awarded the Highest Growth in Retail Sales in Parts Distributor meet 2018							
2019	PADL was awarded the Outstanding Distributor in the Parts Distributor Meet 2019 held at Kathmandu, Nepal by Maruti Suzuki							

Calendar Year									
	PADL was awarded the Best Infrastructure & Warehouse Facility in the Parts Distributor Meet 2019 held at Kathmandu, Nepal by Maruti Suzuki.								
	PADL received the most enterprising CEO award by Maruti Suzuki								
2020	Our Company was categorised within the "Alpha Band" in Nexa score card 2019-20 from Maruti Suzuki for Kerala and Chennai in Nexa								
	Our Company was categorised within the "Platinum Band" in balance score card 2019-20 by Maruti Suzuki for Kerala in Arena.								
	PMMIL received Global Awards for Retail Excellence Dealership with maximum Branches- South Asia-Africa-GCC Retail Shopping Centre Congress & Awards 16th Edition by ET Now News.								
	PMMIL was awarded the Best in Channel Partner Score Card (CPSC) by Tata Motors (Commercial) at the Regional Excellence Award H1 2019-20								
	PMMIL was awarded the Outstanding Market Share Performance in SCV Cargo & PU by Tata Motors (Commercial) at the Regional Excellence Award H1 2019-20								
	PMMIL was awarded the Best all Round Performance - South by Tata Motors (Commercial) at the Regional Excellence Award H1 2019-20								
	VMPL was recognised as a great workplace by Great Place to Work Institute, India from March, 2020 till February 2021								
	PAWL was recognised as a great workplace great workplace by Great Place to Work Institute, India from March, 2020 till February, 2021								
	PMMIL received the 'Safety Award – 2020' from the Government of Kerala for outstanding performance in industrial safety								
	PADL received the Highest Retail Growth 2019-20 by Maruti Suzuki.								
2021	Our Company was categorised within the "Alpha Band" in Nexa score card 2020-21 from Maruti Suzuki for Kerala and Chennai in Nexa								
	VMPL was recognised as a great workplace by Great Place to Work Institute, India from April, 2021 till March, 2022								
	Our Company has achieved the coveted 'Platinum Band' in balance score card 2020-21 by Maruti Suzuki for Kerala in Arena								
	Our Company has achieved the coveted 'Gold Band' in balance score card 2020-21 by Maruti Suzuki for Chennai in Arena								
	PAWL was recognised great workplace by Great Place to Work Institute, India from April, 2021 till March, 2022								
	PADL was awarded the 'Certificate of Excellence' by TATA Motors Limited for the month of July, 2021 and August 2021								
2022	Our Company was awarded the 'award of excellence' at the Maruti Suzuki Dealers Conference, 2022								
	The Kuttukaran Group obtained 3 <sup>rd</sup> rank at ETAuto Top 100 Power Dealers List 2022								
	PAWL was recognised as 'India's Great Mid-Size Workplace' with a rank of 68 by Great Place to Work								
	VMPL was recognised as 'Star Dealer' at the Honda President's Award 2021 organised at the Annual Dealers Convention, 2022								
	VMPL has received 'Gold Award' for retention products by Honda organised at the Annual Dealers Convention, 2022								
	VMPL has been recognised for its outstanding performance for renewal target achievement by SMC Insurance Brokers Private Limited								
	VMPL has been recognised as a 'great workplace' for the period between March 2022 to March 2023 by Great Places to Work								
	PAWL was awarded the Retailer Excellence Award 2021- 22 by Jaguar Land Rover India								
	Our Company achieved the coveted Royal Platinum Band in Balance Score Card 2021-22 from Maruti Suzuki for Kerala in Arena								
	Our Company achieved the coveted Platinum Band in Balance Score Card 2021-22 from Maruti Suzuki for Chennai in Arena								
	Our Company achieved the Alpha Band in Nexa Score Card 2021-22 from Maruti Suzuki for Kerala and Chennai in Nexa								

Calendar Year	Awards and Accreditations
2023	Our Company achieved the "Royal Platinum Band" by Maruti Suzuki for its Arena dealerships in Kerala, "Gold Band" for Arena dealerships in Chennai, and "Alpha Band" for Nexa dealerships in FY 2023
	Our Company has received ET Auto Retail Award 2023, for being the Top Dealer of the Year (South)
	PAWL was recognised as the most Trusted Dealer – Marqland Jaguar Landrover- Bangalore by Economic Times business
	PAWL has been recognised as a 'great workplace' for the period between February 2023 to February 2024 by Great Place to Work
	VMPL was awarded the KMA Excellence Award 2023, for Innovative HR Initiatives Service Sector
	VMPL was recognised as a 'great workplace' for the period between February 2023 till February 2024 by Great Place to Work
	PMMIL was awarded a certificate of excellence for implementation of Model Workshop Safety Practice

#### Time and cost over-runs

There have been no instances of time and cost overruns in the development of any of our locations or units.

# Defaults or re-scheduling/restructuring of borrowings with financial institutions/banks

There have been no defaults or rescheduling/ restructuring of borrowings with financial institutions/ banks in respect of our current borrowings from lenders. None of our outstanding loans with financial institutions/banks have been converted into equity shares.

#### Significant financial and/or strategic partners

As of the date of this Draft Red Herring Prospectus, our Company does not have any significant financial or strategic partners.

#### Corporate profile of our Company

For details in relation to our corporate profile including details of our business, profile, activities, services, market, growth, competition, launch of key products, entry into new geographies or exit from existing markets, suppliers, customers, location of facilities and managerial competence, see "Our Business", "Our Management", "Management's Discussion and Analysis of Financial Condition and Results of Operations" and "Government and Other Approvals" on pages 161, 205, 312, and 353, respectively.

# Details regarding material acquisitions or divestments of business/ undertakings, mergers, amalgamations or any revaluation of assets, in the last ten years

Except as disclosed below, our Company and Subsidiaries has not acquired any business or undertaking and has not undertaken any merger, amalgamation or revaluation of assets, in the last ten years.

# Share transfer agreement dated February 4, 2023, entered into between John K. Paul, Francis K. Paul, Naveen Philip and our Company ("Share Transfer Agreement")

Our Company has entered into a Share Transfer Agreement whereby John K. Paul Francis K. Paul and Naveen Philip (collectively, the "**Transferors**") transferred 948,000 equity shares of ₹10 each, forming the whole of the issued and paid-up equity share capital of KEPL, to our Company and its nominee ("**Transferee**"), for a price of ₹318 per equity share aggregating to ₹30.14 million with effect from February 17, 2023. In terms of the Share Transfer Agreement, the beneficial ownership of one equity share shall be transferred to Naveen Philip, nominee of our Company. As on the date of this Draft Red Herring Prospectus, PMPL is a wholly owned subsidiary of KEPL. Pursuant to the Share Transfer Agreement, transfer of the equity shares to the Transferee is absolute and includes all rights and obligations connected to the equity shares including but not limited to all rights to dividends, capital and voting rights, dividends which are due to the Transferee.

# Agreement for Sale of Undertaking on an as-is where-is slump sale basis between Provincial Trucking Private Limited ("PTPL") and Prabal Motors Private Limited ("Slump Sale Agreement 1")

Our Subsidiary, PMPL (authorized dealers of BharatBenz trucks, carrying on business under the trade name 'Prabal Trucking' in Tamil Nadu), entered into a slump sale agreement dated January 1, 2023 pursuant to which PMPL purchased BharatBenz dealership business in Maharashtra including all its scheduled assets, (excluding land and building situated in Gondkhairi, Nagpur which will continue to be owned by PTPL), buildings/ leasehold improvements, electrical fittings, office equipment, plant and machinery, tools and equipment, furniture and fixture, motor vehicles and all the diagnostic software and hardware user access, computer and accessories attached to the aforesaid business, digital and virtual assets as described in the Slump Sale Agreement, on a slump sale basis ("Business Undertaking"). The aggregate sale consideration, i.e., a lump sum value for

the Business Undertaking, is ₹90.00 million. Additionally, PMPL agreed to purchase the complete inventories including, vehicles below 6 months ageing, spare parts and vehicle accessories for a consideration not exceeding ₹60.00 million excluding GST. The parties have mutually agreed that the consideration shall be paid by PMPL in tranches and on dates as agreed in the Slump Sale Agreement 1.

Further, with the objective of facilitating unhindered operations of the Business Undertaking, among other actions to be completed within period of 30 days or 60 days from the day the agreement was entered into by the parties ("**Transition Period**"), PMPL will enter into licensing agreement with PTPL relating to any old customer vehicles that are left in the various sales branch and service centres forming part of the business mentioned under schedule I of the Slump Sale Agreement 1. Further, in terms of the slump sale agreement, PTPL will within the Transition Period prescribed in the agreement, it shall transfer and assign all its rights, title and interest over the Business Undertaking, free of all claims, liens, charges and encumbrances to PMPL. PTPL will also share details relating to the existing employees and the tracker of all the current licenses and registrations under various labour laws, transfer the provident fund, employees' state insurance of the employees, the status of the full and final settlement of resigned/ exited employees. PMPL will take over all the existing employees of the PTPL and the contract employees, after executing a formal agreement on mutual terms.

# Agreement for Sale of Undertaking on an as-is where-is slump sale basis between Malayalam Automobiles Private Limited ("MAPL") and Vision Motors Private Limited ("VMPL") ("Slump Sale Agreement 2")

Our Subsidiary, VMPL, entered into a slump sale agreement with Malayalam Automobiles Private Limited dated February 10, 2016, whereby MAPL agreed to transfer its business as a going concern and business undertaking of authorised dealership of Honda cars in Kerala including all its movable assets, including tools, equipments, computers, stock of vehicles and demo vehicles, deposits attached to the business, excluding payment outstanding to Honda Cars India Limited on a slump basis for an aggregate sale consideration of ₹128.20 million ("Purchase Consideration") to VMPL. The parties within 30 days ("Transition Period") shall transfer and assign all its rights, title, and interest over the business undertaking including unexpired lease rights free of all claims, 1iens, charges and encumbrances and all liabilities in respect of the business and business undertaking arising prior to February 2, 2016 ("Effective Date"). MAPL has obtained written consent from all the employees and has to pay all the applicable taxes and duties in respect of the business carried in. The parties have mutually agreed that the consideration shall be paid by VMPL in three tranches and upon receipt of the complete consideration, VMPL shall be in valid and legal possession of MAPL.

# Agreement pursuant to slump sale between Prerana Motors Private Limited ("Prerana") and Popular Auto Dealers Private Limited ("PADL") ("Agreement pursuant to Slump Sale")

Our Subsidiary, PADL, entered into an agreement pursuant to slump sale dated January 9, 2021, whereby the PADL agreed to pay an amount of ₹11.80 million (including GST) as consideration ("Goodwill Consideration") to Prerana for a slump sale that took place on April 1, 2019, of its sole distributorship of the spare parts/ accessories of Tata Motors vehicles in Bangalore region ("Sole Distributorship Business"), along with the warehouse premise in Bangalore, to PADL for Goodwill Consideration. As per the Agreement pursuant to Slump Sale, Prerana will not, in collaboration with any other party, carry on similar business of spare parts/ accessories of Tata Motors vehicles in the same region. Prerana will use best endeavour to promote the Sole Distributorship Business taken over by PADL and provide PADL with full support and advantage of the connections and customers. Prerana will keep the proprietary information comprising part of the transaction confidential.

# Scheme of Arrangement between Prabal Motors Private Limited ("PMPL") and Popular Kuttukaran Cars Private Limited as approved by the National Company Law Tribunal, Chennai ("Scheme")

The dealership with BharatBenz, along with all activities performed for cars manufactured under the brand BharatBenz, was being operated by our Subsidiary, Kuttukaran Cars Private Limited ("KCPL" formerly known as Prabal Motors Private Limited pursuant to a name swap under the Scheme) was demerged into Prabal Motors Private Limited ("Prabal" formerly known as Popular Kuttukaran Cars Private Limited pursuant to a name swap under the Scheme) pursuant to a scheme of arrangement under Sections 391 to 394 of the Companies Act, 1956. On an application made by the PMPL the High Court of Judicature at Ernakulam, by an order dated March 31, 2016, directed for convening the meeting of the equity shareholders and secured creditors of both the companies. Subsequently, the High Court of Judicature at Ernakulam by an order dated June 23, 2017 transferred the petition to the National Company Law Tribunal, Chennai which sanctioned the Scheme. The appointed date for the Scheme was April 1, 2016. Pursuant to this Scheme, *inter alia*, all estate, assets, properties, debts, outstandings, credits, liabilities, employees, duties and obligations of KCPL in relation to the dealership with BharatBenz were transferred to and vested in Prabal. As consideration for the transfer, Prabal issued and allotted 20,000 0.01% non-cumulative redeemable preference shares of face value ₹10 each to shareholders of KCPL, amounting to ₹0.20 million, to be redeemed at the end of 20 years from the date of allotment. Further, pursuant to the Scheme, the erstwhile names of KCPL and Prabal were interchanged.

#### **Holding Company**

Our Company does not have a holding company.

#### **Our Subsidiaries**

As of the date of this Draft Red Herring Prospectus, our Company has six Subsidiaries and two step down Subsidiaries.

#### **Direct Subsidiaries**

#### 1. Popular Mega Motors (India) Private Limited ("PMMIL")

#### Corporate Information

PMMIL was incorporated on September 2, 1997 under the Companies Act, 1956 as a public limited company under the name of Motor World (India) Limited and received its certificate for commencement of business on September 29, 1997. The name of the company was subsequently changed to Popular Mega Motors (India) Limited and a fresh certificate of incorporation consequent upon change of name was issued on February 26, 1998. PMMIL was subsequently converted to a private limited company and a fresh certificate of incorporation consequent upon conversion to a private limited company was issued on March 24, 2015. PMMIL has its registered office at Door No. 32/2571 Kuttukaran Centre Mamangalam Kanayannur Taluk, Ernakulam 682 025 Kerala, India.

PMMIL is authorized to engage in, *inter alia*, the business of dealing in, importing, exporting, assembling, repairing, servicing and acting as distributors, franchisees or agents for all kinds of vehicles and vessels and their spare parts and accessories.

#### Capital Structure

The authorised share capital of PMMIL is ₹70,000,000 divided into 7,000,000 equity shares of ₹10 each and the issued and paid-up share capital of PMMIL is ₹69,439,630 divided into 6,943,963 equity shares of ₹10 each.

# Shareholding

Our Company directly holds 6,943,962 equity shares of ₹10 each aggregating to 99.99% of the issued and paid-up share capital of PMMIL. One of our Promoters and Managing Director, Naveen Philip holds one equity share out of the issued and paid-up share capital of PMMIL as a nominee, on behalf of our Company.

#### 2. Popular Autoworks Private Limited ("PAWL")

#### Corporate Information

PAWL was incorporated on June 15, 2009 under the Companies Act, 1956 as a private limited company. It has its registered office at 32/2571-H, Kuttukaran Centre Mamangalam, Palarivattom, P.O., Ernakulam 682 025, Kerala, India.

PAWL is authorized to engage in, *inter alia*, the business of dealing in, importing, exporting, manufacturing, assembling, repairing, servicing and acting as distributors, franchisees or agents for all kinds of new and used passenger vehicles, commercial vehicles and vessels and their spare parts and accessories.

#### Capital Structure

The authorised share capital of PAWL is ₹280,000,000 divided into 28,000,000 equity shares of ₹10 each and the issued and paid-up share capital of PAWL is ₹251,117,800 divided into 25,111,780 equity shares of ₹10 each.

#### Shareholding

Our Company directly holds 25,111,779 equity shares of ₹10 each aggregating to 99.99% of the issued and paid-up share capital of PAWL. One of our Promoters and Managing Director, Naveen Philip holds one equity share out of the issued and paid-up share capital of PAWL as a nominee, on behalf of our Company.

#### 3. Kuttukaran Cars Private Limited ("KCPL")

# $Corporate\ Information$

KCPL was incorporated on October 10, 2011 under the Companies Act, 1956 as a private limited company under the name of Prabal Motors Private Limited. The name of the company was subsequently changed to Kuttukaran Cars Private Limited, pursuant to a scheme of arrangement between Prabal and KCPL, and a fresh certificate of incorporation consequent upon change of name was issued on August 31, 2018. For details in relation to the scheme of arrangement, see "- Scheme of Arrangement between Prabal Motors Private Limited and Popular Kuttukaran Cars Private Limited as approved by the National Company Law Tribunal, Chennai" on page 198.

KCPL has its registered office at Door No. 32/2571-H, Kuttukaran Centre Mamangalam, Kanayannnur Taluk, Ernakulam 682025, Kerala, India.

KCPL is authorized to engage in *inter-alia* the business of dealing in, importing, exporting, manufacturing, assembling, repairing, servicing and acting as distributors, franchisees or agents for all kinds of new and used passenger vehicles, commercial vehicles and vessels and their spare parts and accessories.

#### Capital Structure

The authorised share capital of KCPL is ₹60,000,000 divided into 4,000,000 equity shares of ₹10 each and 20,000 redeemable preference shares of ₹1,000 each. The issued and paid-up share capital of KCPL is ₹20,000,000 divided into 2,000,000 equity shares of ₹10 each. As of date, there are no redeemable preference shares that are outstanding.

#### Shareholding Pattern

Our Company directly holds 1,999,999 equity shares of ₹10 each aggregating to 99.99% of the issued and paid-up share capital of KCPL. One of our Promoters and Managing Director, Naveen Philip holds one equity share out of the issued and paid-up share capital of KCPL as a nominee, on behalf of our Company.

# 4. Popular Auto Dealers Private Limited ("PADL")

#### Corporate Information

PADL was incorporated on September 28, 2005 under the Companies Act, 1956 as a private limited company. It has its registered office at 40/1506, Kuttukaran Centre Mamangalam Palarivattom, P.O., Ernakulam 682 025, Kerala, India.

PADL is authorized to engage in, *inter alia*, the business of dealing in, importing, exporting, assembling, repairing, servicing and acting as distributors, or agents for all kinds of vehicles and vessels and their spare parts and accessories.

#### Capital Structure

The authorised share capital of PADL is ₹6,500,000 divided into 60,000 equity shares of ₹100 each and 5,000 redeemable preference shares of ₹100 each and the issued and paid-up share capital of PADL is ₹5,103,400 divided into 51,034 equity shares of ₹100 each. As of date, there are no redeemable preference shares that are outstanding.

#### Shareholding

Our Company directly holds 51,033 equity shares of ₹100 each aggregating to 99.99% of the issued and paid-up share capital of PADL. One of our Promoters and Managing Director, Naveen Philip holds one equity share out of the issued and paid-up share capital of PADL as a nominee, on behalf of our Company.

# 5. Kuttukaran Green Private Limited (formerly known as Kuttukaran Pre Owned Cars Private Limited) ("KGPL")

#### Corporate Information

KGPL was incorporated on June 14, 2017 under the Companies Act, 2013 as a private limited company under the name Kuttukaran Pre Owned Cars Private Limited. Subsequently, the name was changed to Kuttukaran Green Private Limited pursuant to a fresh certificate of Incorporation dated May 17, 2021. It has its registered office at Door No.40/3397, 1st Floor, Kuttukaran Centre, Mamangalam NA, Kochi, Ernakulam 682025, Kerala, India.

KGPL is authorised to engage in, *inter alia*, the business of buying, selling and marketing of multi brand used cars, as well as the parking, selling and refurbishment of the same, and dealing in, importing, exporting manufacturing, repairing, assembling, servicing and acting as agents in respect of all kinds of vehicles, spare parts and their accessories.

#### Capital Structure

The authorised share capital of KGPL is ₹30,100,000 divided into 1,010,000 equity shares of ₹10 each and 20,000 redeemable preference shares of ₹1,000 each. The issued and paid-up share capital of KGPL is ₹100,000 divided into 10,000 equity shares of ₹10 each and preference share capital is ₹15,000,000 divided into 15,000 redeemable preference shares of ₹1,000 each. As of date, 15,000 redeemable preference shares of ₹1,000 each are outstanding.

### Shareholding Pattern

Our Company directly holds 9,999 equity shares of ₹10 each aggregating to 99.99% of the issued and paid-up share capital of KGPL. One of our Promoters and Managing Director, Naveen Philip holds one equity share out of the issued and paid-up share capital of KGPL as a nominee, on behalf of our Company.

# 6. Keracon Equipments Private Limited ("KEPL")

#### Corporate Information

KEPL was incorporated on August 17, 2011 under the Companies Act, 1956 as a private limited company. It has its registered office at 32/2571, Kuttukaran Centre Mamangalam Palarivattom, P.O., Ernakulam 682 025, Kerala, India. KEPL is authorized to engage in, inter alia, the business of dealing in, importing, exporting, manufacturing,

assembling, repairing, servicing and acting as distributors, franchisees or agents for all kinds of passenger vehicles, commercial vehicles and vessels and their spare parts and accessories.

#### Capital Structure

The authorised share capital of KEPL is ₹10,000,000 divided into 10,00,000 equity shares of ₹10 each and the issued and paid-up share capital of KEPL is ₹94,80,000 divided into 9,48,000 equity shares of ₹10 each.

#### Shareholding

Our Company directly holds 9,47,999 equity shares of ₹10 each aggregating to 99.99% of the issued and paid-up share capital of KEPL. One of our Promoters and Non-Executive Director, Naveen Philip holds one equity share out of the issued and paid-up share capital of KEPL as a nominee, on behalf of our Company.

# **Step-down Subsidiaries**

### 1. Vision Motors Private Limited ("VMPL")

#### Corporate Information

VMPL was incorporated on March 14, 2008 under the Companies Act, 1956 as a private limited company. It has its registered office at 32/2571, Kuttukaran Centre Mamangalam, Palarivattom, P.O. Ernakulam 682 025 Kerala, India.

VMPL is authorized to engage in the business of dealing in, importing, exporting, manufacturing, assembling, repairing, servicing and acting as distributor, franchisees or agents in respect of motor cars, trucks, vans, jeeps, tractors, motor cycles, scooters, three wheeler vehicles and motor lunches and boats and their spare parts and accessories.

#### Capital Structure

The authorised share capital of VMPL is ₹155,000,000 divided into 15,500,000 equity shares of ₹10 each and the issued and paid-up share capital of VMPL is ₹146,766,660 divided into 14,676,666 equity shares of ₹10 each.

# Shareholding

Our Subsidiary, PMMIL, holds 14,676,665 equity shares of ₹10 each aggregating to 99.99% of the issued and paid-up share capital of VMPL. One of our Promoters and Managing Director, Naveen Philip holds one equity share out of the issued and paid-up share capital of VMPL as a nominee, on behalf of PMMIL.

# 2. Prabal Motors Private Limited ("PMPL")

#### Corporate Information

PMPL was incorporated on February 01, 2006 under the Companies Act, 1956 as a private limited company. It has its registered office at 32/2571 H, II Floor, Kuttukaran Towers, Mamangalam, Palarivattom, P.O. Ernakulam 682 025 Kerala, India.

PMPL is authorized to engage in the business of dealing in, importing, exporting, assembling, fabricating, converting, altering, modifying, stocking, distributing, selling, servicing, repairing and acting as franchisees or agents in respect of motor cars, passenger cars and other vehicles and their spare parts and accessories.

### Capital Structure

The authorised share capital of PMPL is ₹500,000 divided into 30,000 equity shares of ₹10 each and 20,000 non-cumulative redeemable preference shares of ₹10 each and the issued and paid-up share capital of PMPL is ₹300,000 divided into 10,000 equity shares of ₹10 each and 20,000 non-cumulative redeemable preference Shares of ₹10 each. As on date, 20,000 non-cumulative redeemable preference shares of ₹10 each are outstanding.

#### Shareholding

Our Subsidiary, KEPL, holds 9,999 equity shares of ₹10 each aggregating to 99.99% of the issued and paid-up share capital of KEPL. One of our Promoters and Non-Executive Director, John K Paul holds one equity share out of the issued and paid-up share capital of PMPL as a nominee, on behalf of KEPL.

#### **Accumulated Profits or Losses**

There are no accumulated profits or losses of any of our Subsidiaries that are not accounted for by our Company in the Restated Financial Information.

#### Common Pursuits between our Subsidiaries and our Company

Except PMMIL, VMPL, KGPL and PMPL, that are in the same line of business as that of our Company, there are no common pursuits between our Subsidiaries and our Company. We shall adopt necessary procedures and practices as permitted by law to address any conflict situations, as and when they may arise.

#### **Joint Ventures**

Our Company does not have any Joint Ventures as on the date of filing of this Draft Red Herring Prospectus.

#### Shareholders' agreements and other agreements

Share subscription agreement dated October 13, 2015 entered into amongst our Company, John K. Paul, Francis K. Paul, Naveen Philip and BanyanTree ("SSA")

Our Company entered into the SSA pursuant to which BanyanTree subscribed to 100 Equity Shares of face value of ₹10 each and 0.01% 6,500 cumulative compulsorily convertible debentures of the Company, each having a face value of ₹100,000 each, for an aggregate consideration of ₹650,010,000. Subsequently, the cumulative compulsorily convertible debentures of the Company were converted to Equity Shares on March 9, 2017. For details, see "Capital Structure – Share Capital History of our Company" on page 71.

Shareholders' agreement dated October 13, 2015 entered into amongst our Company, Promoters and BanyanTree ("SHA") as amended by the deed of amendment executed on November 30, 2015 and letter dated September 5, 2018, between our Company, John K. Paul, Francis K. Paul, Naveen Philip and BanyanTree ("SHA Amendment Agreement", and together with the SHA, the "Shareholders' Agreement")

Our Company, our Promoters and BanyanTree have entered into the SHA *inter-alia* recording their rights and obligations in relation to the operation and management of our Company. This SHA was entered pursuant to BanyanTree subscribing to 6,500 cumulative compulsorily convertible debentures ("CCDs") in terms of the SSA for an aggregate consideration of ₹ 650,010,000 ("Consideration"). Pursuant to the terms of the SHA, the Promoters have agreed among others, that they shall not directly or indirectly compete with the business of the Company during the term of the SHA, shall not make any material change in or extend its business or diversify without the prior written consent of BanyanTree, shall not do any act that restricts BanyanTree from enforcing their respective rights, shall use the Consideration amount solely for (i) setting up new automobile showrooms, workshops etc (ii) acquisition of entities engaged in similar businesses (iii) working capital for growth.

Additionally, pursuant to the SHA, BanyanTree is entitled to nominate one director and appoint one observer on the Board of the Company and the Promoters are entitled to appoint the remaining directors. The presence of the director nominated by BanyanTree is required to constitute valid quorum at Board and Shareholders' meetings. BanyanTree is also entitled to appoint one member in each committee constituted by the Board. Further, BanyanTree is also entitled to certain affirmative rights including in respect of issuance of securities, amending the business plan, entering into related party transactions etc. BanyanTree is also entitled to pre-emptive rights in respect of any issuance of securities, periodic information rights in respect of the activities and performance of the Company. Transfer of Equity Shares by our Promoters are subject to certain transfer restrictions including inter-alia the consent of BanyanTree and tag along rights except inter-se transfers in between Promoters. Further, our Company and Promoters are required to provide BanyanTree with an exit before the completion of the sixth anniversary of the closing date, i.e. December 31, 2021 by way of a qualified initial public offering or a trade sale or a secondary sale pursuant to which all the shares held by BanyanTree are purchased by a third party for cash consideration equivalent to or greater than 22% of internal rate of return or 2.5x money multiple of the consideration. Further, BanyanTree has certain event of default rights, i.e., buy back, investor put option and drag along rights in the event that our Company, our Subsidiaries or our Promoters fail to comply with their obligations under the Shareholders' Agreement. Further, in case our Company issues new Equity Shares or other instruments that are convertible into or exchangeable for Equity Shares at consideration per Equity Share on a fully converted basis which is less than the conversion price, as per the SHA, (such proposed lower price is referred to as the "Lowest Offered Price"), the Investor shall be entitled to receive additional Equity Shares from the Company such that the average subscription price of the Investor for all Equity Shares (then held by the Investor) is reduced to the Lowest Offered Price. Our Company, our Promoters and BanyanTree have entered into the SHA Amendment Agreement, which inter alia, states that at no point shall BanyanTree hold more than 40% of the total issued and paid-up equity share capital of the Company on a fully diluted basis. The SHA Amendment Agreement also clarified that BanyanTree shall, in lieu of payment of the consideration, only be deemed to be entitled to such equity shares of the Company as are equivalent to 40% of the total issued and paid-up equity share capital of the Company on a fully diluted basis.

Waiver cum termination agreement dated September 15, 2023 ("Waiver Cum Termination Agreement") entered into amongst our Company, John K. Paul, Francis K. Paul, Naveen Philip and BanyanTree

Our Company has entered into a Waiver Cum Termination Agreement dated September 15, 2023 with our Promoters and BanyanTree which provides for the termination of the Shareholders' Agreement, as amended, upon receipt of listing and trading approval of the Equity Shares of the Company on the Stock Exchanges pursuant to the Offer. However, the right of BanyanTree, in terms of the Waiver Cum Termination Agreement, to appoint one Director on the Board of the Company shall survive post listing, for so long as it holds at least 5% of the issued and paid-up share capital of the Company (calculated on a fully diluted basis), applicable laws and receipt of shareholders' approval through a special resolution by the shareholders, in passed on the

earlier of: (a) the first general meeting convened after the Offer, and (b) before the expiry of 90 days from completion of the Offer. Pursuant to the terms of the Waiver Cum Termination Agreement, the parties have also agreed to amend certain clauses setting out the exit rights of BanyanTree as per the terms of the agreement. Further, BanyanTree has agreed that its information and inspection rights in relation to the Company shall fall away from the date of filing of the Red Herring Prospectus. Pursuant to the terms of the Waiver Cum Termination Agreement, each party has consented to the issue and transfer of equity shares pursuant to the Offer and waived their respective pre-emptive and anti-dilutive rights and transfer restrictions in this regard. The Waiver Cum Termination Agreement shall *ipso facto* terminate if the bid/offer opening date of the Offer does not occur within a period of 12 months from the date of the final observations issued on the DRHP by SEBI or an earlier date on which the Board decides not to undertake the Offer.

Earmarking agreement dated November 30, 2015 entered into between our Company, Promoters, BanyanTree and Axis Trustee Service Limited ("Earmarking Agreement") and the non-disposal agreement dated November 30, 2015 entered into between our Company, Promoters, BanyanTree, Axis Trustee Service Limited and Axis Bank Limited ("NDA") as amended by the amendment agreement to the Earmarking Agreement dated September 28, 2023 ("Amendment Agreement")

Our Company, Promoters and BanyanTree have entered into the Earmarking Agreement pursuant to which BanyanTree can exercise the right to make our Promoters sell certain Equity Shares held by them to a third party as agreed in the SHA ("**Drag Along Right**"), and our Promoters, John K. Paul and Francis K. Paul ("**Sponsors**"), have agreed to keep such number of equity shares aggregating up to 26% of the issued, subscribed and paid-up equity capital and voting rights of our Company, which are legally and beneficially owned by them ("**Earmarked Shares**") free and clear of any encumbrances, along with *inter alia* other payment account (collectively with Earmarked Shares, "**Earmarked Properties**") with Axis Trustee Service Limited ("**Earmarking Agent**"), as per the terms and conditions of the Earmarking Agreement.

Pursuant to Earmarking Agreement, the Earmarking Agent has been authorised to deal with the Earmarked Properties in accordance with the written instruction issued to the Earmarking Agent by the BanyanTree to exercise the Drag Along Right specifying (i) the actions required to be taken by the Earmarking Agent, and (ii) the time within which such actions should be taken; and/or (iii) by issuing the sale procedure notice to exercise the Drag Along Right. In terms of the Earmarking Agreement, the Sponsors shall remain the legal and beneficial owners of the Equity Shares of our Company which they respectively hold, and they will have all voting rights and economic rights associated with the ownership of such shares until an Event of Default, as defined in the SHA, occurs and BanyanTree exercises the Drag Along Right. The Sponsors among other conditions, agree to (i) ensure that throughout the term of the Earmarking Agreement, the Earmarked Shares shall represent at least 26% of the issued, subscribed and paid-up equity share capital of and voting rights in the Company on a Fully Diluted Basis, held by the Sponsors, (ii) ensure that the Earmarked Properties are not the subject matter of any encumbrance, and (iii) ensure that the Earmarked Shares are and remain deposited in their respective Beneficial Ownership Account.

The Earmarking Agreement, as amended pursuant to the Amendment Agreement will be effective from date of the Earmarking Agreement and remain in force until shall remain in force until five days prior to filing of the Red Herring Prospectus of the Company with the RoC.

The parties to the Earmarking Agreement also entered into an NDA with Axis Bank Limited ("**DP**") to keep the Earmarked Shares in dematerialized form and hold it in respective Beneficial Ownership Account opened with DP. In light of the suspension of the earmarking arrangement, instructions have been given to the DP for release of the Equity Shares in terms of the NDA.

In furtherance of this Offer, the parties have entered into Amendment Agreement dated September 28, 2023, to temporarily suspend the Earmarking Agreement (including the NDA) from the date of the Amendment Agreement. The parties have agreed that there will be no encumbrance on the Earmarked Properties or Earmarked Shares pursuant to the Earmarking Agreement or the NDA from the effective date up to the termination of the Amendment Agreement.

# Brand license agreement dated November 1, 2015, entered into between Kuttukaran Trading Ventures and our Company ("Brand License Agreement")

Our Company has entered into a Brand License Agreement whereby Kuttukaran Trading Ventures has provided a non-exclusive and assignable license to our Company for a period of 15 years to the brand names and brand marks as detailed out in the Brand License Agreement ("Brand Marks") including "Kuttukaran Group", "Kuttukaran", "Popular", "Popular", "Popular", "Kuttukaran" (logo) and "Kuttukaran journeys with you" (logo), for a one-time license fee of ₹53.00 million. As per the terms of the Brand License Agreement, our Company as well as our Subsidiaries are permitted to make full use of the Brand Marks for the purposes of business for a period of 15 years ("License Period") from November 1, 2015. In the event Kuttukaran Trading Ventures is in breach of its obligations under the Brand License Agreement during the License Period, it has agreed to indemnify our Company for the same. Any dispute in relation to the terms of the Brand License Agreement is required to be settled by way of arbitration, with the arbitration venue being Kochi, India.

# Deed of assignment dated February 21, 2022, entered into between Regiis Cars Private Limited ("Regiis") and PAWL ("Deed of Assignment")

Our Subsidiary, PAWL has entered into a deed of assignment whereby Regiis has assigned its title interest and appurtenant goodwill in the trademark "CARMARQ" ("Mark"), assigned to Regiis by KGPL by way of assignment deed November 9, 2020, to PAWL, for consideration of the sum ₹25,000. As per the terms of the Deed of Assignment, PAWL owns the entire

right, title, interest and appurtenant goodwill in and to the Mark and is entitled to use the Mark absolutely and forever. PAWL is also entitled to use the Mark in the class it has been registered by Regiis and any other class it may intend to without any objection or interruption by Regiis or any person claiming through them. Regiis warrants that it has no residuary rights, title or goodwill in the Mark, charge or encumbrance or any pending proceeding in courts or tribunals in relation to the Mark. Deed shall be governed by Indian laws and courts at Aluva will have exclusive jurisdiction for any adjudication of disputes.

Memorandum of Understanding to take over the Maruti Outlets (as defined below) on rental basis between our Company, Hercules Automobiles International Private Limited and Hercules Hospitalities Private Limited ("Hercules I and II") ("MoU")

Our Company entered into a memorandum of understanding with Hercules Automobiles International Private Limited and Hercules Hospitalities Private Limited dated August 25, 2021, whereby Hercules I and II agreed to hand over legal possession of a sale outlet and 11 service centres (collectively, "Maruti Outlet(s)") as agreed in the MoU. Our Company has agreed to pay an advance security deposit amount of ₹100 million in tranches, as agreed by parties or re-negotiate such amount at the time of executing individual lease/ sub-lease agreement for each Maruti Outlet. Hercules I and II agrees to hand over the Maruti Outlets subject to covenants including, our Company, *inter alia*, will (i) pay applicable rents as mentioned in the MoU, (ii) lease/ sub lease agreements of each Maruti Outlets only after Hercules I and II hand over (a) all statutory licenses, approvals, consents, clearances and/ or permits of the respective Maruti Outlets; (b) all title deeds, revenue documents including but not limited to, latest tax receipts for land and buildings, up-to-date encumbrance certificates, possession certificates etc. and upon convincing on the legal title and possession of the respective Maruti Outlets; and (iii) rent payments shall start after seeking MSIL approval and upon signing of individual lease/ sub-lease agreements. Our Company shall have the right terminate the lease/ sub-lease agreements, in case of any business loss, by serving a six month advance notice in writing to the Hercules I and II. Hercules I and II shall have no rights to terminate the said lease/ sub-lease agreements for the whole lease periods. Upon the expiry of the termination notice period and upon vacating the respective Maruti Outlets by our Company, either of Hercules I and II shall refund the security deposit amount with respective terminated lease/ sub-lease agreement.

### **Other Agreements**

Except as disclosed above, as on the date of this Draft Red Herring Prospectus, our Company has not entered into any subsisting material agreements (other than in the ordinary course of business of our Company) and there are no subsisting shareholders' agreements with respect to our Company. For details with respect to agreements in relation to the business and operations of our Company, see "Our Business" on page 161.

#### Details of guarantees given to third parties by our Promoters who are participating in the Offer for Sale

None of the Promoters are participating in the Offer for Sale. For further details see "Our Promoters and Promoter Group - Material guarantees given by our Promoters to third parties with respect to Equity Shares of our Company" on page 227.

# Agreements with Key Managerial Personnel, Senior Management Personnel, Director, Promoter or any other employee

Other than as disclosed in "- Shareholders' agreements and other agreements" on page 202, there are no agreements entered into by a Key Managerial Personnel, Senior Management Personnel, Director or Promoters or any other employee of our Company, either by themselves or on behalf of any other person, with any shareholder or any other third party with regard to compensation or profit sharing in connection with dealings in the securities of our Company.

#### **OUR MANAGEMENT**

# **Board of Directors**

In terms of the Articles of Association, our Company is required to have not less than three and not more than 15 Directors including Independent Directors with at least one woman Director. As on the date of this Draft Red Herring Prospectus, our Board comprises of seven Directors, including three Executive Directors, one Non-Executive Non-Independent Director and three Non-Executive Independent Directors including one woman Non-Executive Independent Director.

The following table sets forth details regarding our Board of Directors:

No.   term, period of directorship and DIN   (years)	S.	Name, designation, date of birth, address, occupation,	Age	Other directorships
Designation: Chairman and Non-Executive Independent Director  Date of Birth: February 9, 1956  Address: 104 Teffilah Tranquille 154 Wheeler Road, Near Sameer House Friser Town Bangalors 560 005 Karnataka, India Occupation: Service Term: With effect from January 16, 2019 for a period of five consecutive years Period of directorship: Director since January 16, 2019 DIN: 00213259  2. John Kuttukaran Paul ("John K. Paul")*  Designation: Whole-time Director  Date of Birth: March 28, 1953  Address: 42/1058 Kuttukaran House St. Benedict Road Ermakulan, Rochi 682 018 Kerala, India Occupation: Business Term: With effect from June 15, 2022 until March 31, 2024 and liable to retire by rotation  Period of directorship: Director since July 5, 1983 DIN: 00016513  3. Francis Kuttukaran Paul ("Francis K. Paul") Designation: Whole-time Director Date of Birth: February 9, 1948 Address: 34/542, Al Kuttukaran House NH. Bye Pass Road Padivattom, Edapally, P.O. Ermakulan 682 024 Kerala, India  Depular Auto Dealers Private Limited Keracon Equipments Private Limited Keracon Equipments Private Limited Keracon Equipments Private Limited Kuttukaran Cars Private Limited Keracon Equipments Private Limited Keracon Equipments Private Limited Keracon Equipments Private Limited Kuttukaran Cars Private Limited Keracon Equipments Private Limited Keracon Equipments Private Limited Kuttukaran Pro Owned Cars Private Limited Kuttukaran Pro Owned Cars Private Limited Keracon Equipments Private Limited Keracon Equipments Private Limited Keracon Equipments Private Limited Kuttukaran Pro Owned Cars Private Limited Keracon Equipments Private Limited Kuttukaran Pro Owned Cars Private Limited Kuttukaran Pro Owned Cars Private Limited Keracon Equipments Private Limited Kuttukaran Pro Owned Cars Private Limited Keracon Equipments Private Limited Kuttukaran Pro Owned Cars Private Limited Kuttukaran Pro Owned Cars Private Limited Kuttukaran Cars Private Limited Kuttukaran Cars Private Limited Kuttukaran Cars Private Limited Kuttukaran Pro Owned Cars Private Li			_	
Director  Date of Birth: February 9, 1956  Address: 104 Teffish Tranquille 154 Wheeler Road, Near Sameer House Fruser Town Bangalore \$60 005 Kurnatuka, India  Occupation: Service Term: With effect from January 16, 2019 for a period of five consecutive years Period of directorship: Director since January 16, 2019  DIN: 00213259  2. John Kuttukaran Paul ("John K. Paul")*  Designation: Whole-time Director  Date of Birth: March 28, 1953  Address: 42/1038 Kuttukaran House St. Benedict Road Ernakulan, Rochi 682 018 Kerala, India  Occupation: Business Term: With effect from June 15, 2022 until March 31, 2024 and liable to retire by rotation' Period of directorship: Director since July 5, 1983  DIN: 00016513  3. Francis Kuttukaran Paul ("Francis K. Paul") Designation: Whole-time Director Date of Birth: February 9, 1948  Address: 34/542, A1 Kuttukaran House N.H. Bye Pass Road Padivattom, Edapally, P.O. Ernakulan 682 024 Korala, India  Depular Auto Dealers Private Limited Everacion Equipments Private Limi	1.	Jacob Kurian	67	Popular Mega Motors (India) Private Limited
Address: 104 Teflah Tranquille 154 Wheeler Road, Near Sameer House Fraser Town Bangalore 560 005 Karnataka, India  Occupation: Service  Term: With effect from January 16, 2019 for a period of five consecutive years  Period of directorship: Director since January 16, 2019  DIN: 00213259  2. John Kuttukaran Paul ("John K. Paul")  Designation: Whole-time Director  Date of Birth: March 28, 1953  Address: 42:1058 Kuttukaran House St. Benedict Road Ernaklaum, Kochi 682 018 Kerala, India  Occupation: Business  Term: With effect from June 15, 2022 until March 31, 2024 and liable to retire by rotation'  Period of directorship: Director since July 5, 1983  DIN: 00016513  3. Francis Kuttukaran Paul ("Francis K. Paul")  Designation: Whole-time Director  Date of Birth: February 9, 1948  Address: 34/542, Al Kuttukaran House N.H. Bye Pass Road Padivatron, Edapalty, P.O. Ernakland 682 024 Kerala, India  Address: 34/24 Kerala, India  Address: 34/252, I Kuttukaran House N.H. Bye Pass Road Padivatron, Edapalty, P.O. Ernakland 682 024 Kerala, India  Address: 34/24 Kerala, India  Address: 34/24 Kerala, India  Address: 34/24 Kerala, India  Address: 34/24 Kerala, India  Address: 34/2524 Kerala, India				
104 Teffalah Tranquille   154 Wheeler Road, Near Sameer House   Fraser Town   Bangalore 560 005   Karnataka, India   Occupation: Service   Term: With effect from January 16, 2019 for a period of five consecutive years   Period of directorship: Director since January 16, 2019   DIN: 00213259   70   Bluetimbre Music Private Limited   Keraon Equipments Private Limited   Keraon Equipments Private Limited   Kuttukaran Cars Private Limited   Kuttukaran Green Private Limited   Kuttukaran Pro Owned Cars Private Limited   Memorytrain Creatives Private Limited   Popular Auto Dealers Private Limited   Popular Auto Dealers Private Limited   Popular Auto Spares Private Limited   Regiis Insurance Broker Private Limited   Regiis Insurance Broker Private Limited   Kuttukaran Green Private Limited   Memorytrain Creative Private Limited   Popular Auto Dealers Private Limited   Popular Auto Spares Private Limited   Popular Auto Spare		Date of Birth: February 9, 1956		
Term: With effect from January 16, 2019 for a period of five consecutive years  Period of directorship: Director since January 16, 2019  DIN: 00213259  2. John Kuttukaran Paul ("John K. Paul")#  Designation: Whole-time Director  Date of Birth: March 28, 1953  Address: 42/1058  Kuttukaran House St. Benedict Road Ernakulam, Kochi 682 018 Kerala, India  Occupation: Business  Term: With effect from June 15, 2022 until March 31, 2024 and liable to retire by rotation*  Period of directorship: Director since July 5, 1983  DIN: 00016513  3. Francis Kuttukaran Paul ("Francis K. Paul")  Designation: Whole-time Director  Date of Birth: February 9, 1948  Address: 34/542, A1 Kuttukaran House N.H. Bye Pass Road Padivatton, Edapally. P.O. Ernakulam 682 024 Kerala, India  To Bluetimbre Music Private Limited  Kuttukaran Green Private Limited  Regiis Insurance Broker Private Limited  Kuttukaran Cars Private Limited  Kuttukaran Cars Private Limited  Kuttukaran Green Private Limited  Memorytrain Cratives Private Limited  Memorytrain Cratives Private Limited  Memorytrain Cratives Private Limited  Memorytrain Cratives Private Limited  Popular Auto Dealers Private Limited  Popular Auto Spares Private Limited  Popular Auto Spares Private Limited  Popular Autoworks Private Limited  Kuttukaran Green Private Limited  Popular Auto Spares Private Limited  Popular Autoworks Private Limited  Popular Autoworks Private Limited		104 Tefilah Tranquille 154 Wheeler Road, Near Sameer House Fraser Town Bangalore 560 005		
five consecutive years  Period of directorship: Director since January 16, 2019  DIN: 00213259  2. John Kuttukaran Paul ("John K. Paul")#  Designation: Whole-time Director  Date of Birth: March 28, 1953  Address: 42/1058  Kuttukaran House St. Benedict Road Ernakulam, Kochi 682 018 Kerala, India  Occupation: Business  Term: With effect from June 15, 2022 until March 31, 2024 and liable to retire by rotation*  Period of directorship: Director since July 5, 1983  DIN: 00016513  3. Francis Kuttukaran Paul ("Francis K. Paul")  Designation: Whole-time Director  Date of Birth: February 9, 1948  Address: 34/542, Al Kuttukaran House N.H. Bye Pass Road Padivatom, Edapally, P.O. Ernakulam 682 024 Kerala, India  70  Bluetimbre Music Private Limited  Keracon Equipments Private Limited  Popular Auto Dealers Private Limited  Regiis Insurance Broker Private Limited  Keracon Equipments Private Limited  Keracon Equipments Private Limited  Regiis Insurance Broker Private Limited  Keracon Equipments Private Limited  Keracon Equipments Private Limited  Keracon Equipments Private Limited  Regiis Insurance Broker Private Limited  Keracon Equipments Private Limited  Popular Auto Opares Private Limited  Memorytrain Creative Private Limited  Keracon Equipments Private Limited  Popular Auto Dealers Private Limited  Memorytrain Creative Private Limited  Kuttukaran Green Private Limited  Kuttukaran Green Private Limited  Memorytrain Creative Private Limited  Popular Auto Dealers Private Limited  Note The Complex of the C		Occupation: Service		
2. John Kuttukaran Paul ("John K. Paul")  Designation: Whole-time Director  Date of Birth: March 28, 1953  Address: 42/1058 Kuttukaran House St. Benedict Road Ernakulam, Kochi 682 018 Kerala, India  Occupation: Business  Term: With effect from June 15, 2022 until March 31, 2024 and liable to retire by rotation'  Period of directorship: Director since July 5, 1983  DIN: 00016513  3. Francis Kuttukaran Paul ("Francis K. Paul")  Designation: Whole-time Director  Date of Birth: February 9, 1948  Address: 34/542, Al Kuttukaran House N.H. Bye Pass Road Padivattom, Edapally. P.O. Ernakulam 682 024 Kerala, India  70  Bluetimbre Music Private Limited  Kuttukaran Green Private Limited  Nemorytrain Creatives Private Limited  Popular Auto Dealers Private Limited  Regiis Insurance Broker Private Limited  Keracon Equipments Private Limited  Keracon Equipments Private Limited  Kuttukaran Cars Private Limited  Keracon Equipments Private Limited  Kuttukaran Green Private Limited  Kuttukaran Cars Private Limited  Kuttukaran Green Private Limited  Memorytrain Creative Private Limited  Memorytrain Creative Private Limited  Memorytrain Creative Private Limited  Popular Auto Dealers Private Limited				
2. John Kuttukaran Paul ("John K. Paul")  Designation: Whole-time Director  Date of Birth: March 28, 1953  Address: 42/1058 Kuttukaran House St. Benedict Road Ernakulam, Kochi 682 018 Kerala, India  Occupation: Business  Term: With effect from June 15, 2022 until March 31, 2024 and liable to retire by rotation*  Period of directorship: Director since July 5, 1983  DIN: 00016513  3. Francis Kuttukaran Paul ("Francis K. Paul")  Date of Birth: February 9, 1948  Address: 34/542, Al Kuttukaran House N.H. Bye Pass Road Padivattom, Edapally. P.O. Ernakulam 682 024 Kerala, India  70		Period of directorship: Director since January 16, 2019		
Designation: Whole-time Director  Date of Birth: March 28, 1953  Address: 42/1058 Kuttukaran House St. Benedict Road Ernakulam, Kochi 682 018 Kerala, India  Occupation: Business  Term: With effect from June 15, 2022 until March 31, 2024 and liable to retire by rotation'  Period of directorship: Director since July 5, 1983  DIN: 00016513  3. Francis Kuttukaran Paul ("Francis K. Paul")  Designation: Whole-time Director  Date of Birth: February 9, 1948  Address: 34/542, A1 Kuttukaran House N.H. Bye Pass Road Padivattom, Edapally, P.O. Ernakulam 682 024 Kerala, India  Keracon Equipments Private Limited Kuttukaran Cars Private Limited Popular Auto Spares Private Limited Popular Autoworks Private Limited Popular Autoworks Private Limited Prabal Motors Private Limited Regiis Insurance Broker Private Limited Kuttukaran Cars Private Limited Keracon Equipments Private Limited Regiis Insurance Broker Private Limited Kuttukaran Cars Private Limited Keracon Equipments Private Limited Regiis Insurance Broker Private Limited Kuttukaran Cars Private Limited Regiis Insurance Broker Private Limited Kuttukaran Cars Private Limited Regiis Insurance Broker Private Limited		<b>DIN</b> : 00213259		
Date of Birth: March 28, 1953	2.	John Kuttukaran Paul ("John K. Paul")#	70	Bluetimbre Music Private Limited
Date of Birth: March 28, 1953  Address: 42/1058 Kuttukaran House St. Benedict Road Ernakulam, Kochi 682 018 Kerala, India  Occupation: Business  Term: With effect from June 15, 2022 until March 31, 2024 and liable to retire by rotation*  Period of directorship: Director since July 5, 1983  DIN: 00016513  3. Francis Kuttukaran Paul ("Francis K. Paul")  Designation: Whole-time Director  Date of Birth: February 9, 1948  Address: 34/542, A1 Kuttukaran House N.H. Bye Pass Road Padivattom, Edapally. P.O. Ernakulam 682 024 Kerala, India  Kuttukaran Green Private Limited (formerly know Kuttukaran Pre Owned Cars Private Limited)  Memorytrain Creatives Private Limited  Popular Autoworks Private Limited  Regiis Insurance Broker Private Limited  Regiis Insurance Broker Private Limited  Keracon Equipments Private Limited  Kuttukaran Green Private Limited  Regiis Insurance Broker Private Limited  Keracon Equipments Private Limited  Kuttukaran Green Private Limited  Kuttukaran Green Private Limited  Kuttukaran Green Private Limited  Memorytrain Creative Private Limited  Memorytrain Creative Private Limited  Popular Auto Dealers Private Limited  Popular Auto Dealers Private Limited  Popular Autoworks Private Limited		Designation: Whole-time Director		
Address: 42/1058 Kuttukaran House St. Benedict Road Ernakulam, Kochi 682 018 Kerala, India  Occupation: Business  Term: With effect from June 15, 2022 until March 31, 2024 and liable to retire by rotation*  Period of directorship: Director since July 5, 1983  DIN: 00016513  3. Francis Kuttukaran Paul ("Francis K. Paul")  Designation: Whole-time Director  Date of Birth: February 9, 1948  Address: 34/542, A1 Kuttukaran House N.H. Bye Pass Road Padivattom, Edapally. P.O. Ernakulam 682 024 Kerala, India  Wittukaran Green Private Limited  Popular Auto Dealers Private Limited  Popular Auto Spares Private Limited  Popular Auto Spares Private Limited  Prabal Motors Private Limited  Regiis Insurance Broker Private Limited  Kuttukaran Cars Private Limited  Kuttukaran Cars Private Limited  Kuttukaran Cars Private Limited  Memorytrain Creatives Private Limited  Regiis Insurance Broker Private Limited  Kuttukaran Cars Private Limited  Memorytrain Creatives Private Limited  Popular Auto Dealers Private Limited  Popular Auto Dealers Private Limited  Popular Auto Spares Private Limited  Popular Autoworks Private Limited  Popular Autoworks Private Limited  Popular Autoworks Private Limited  Popular Autoworks Private Limited		D-4 f B:4- M 29, 1052		Kuttukaran Cars Private Limited
42/1058 Kuttukaran House St. Benedict Road Ernakulam, Kochi 682 018 Kerala, India  Occupation: Business  Term: With effect from June 15, 2022 until March 31, 2024 and liable to retire by rotation*  Period of directorship: Director since July 5, 1983  DIN: 00016513  3. Francis Kuttukaran Paul ("Francis K. Paul")  Designation: Whole-time Director  Date of Birth: February 9, 1948  Address:  34/542, A1 Kuttukaran House N.H. Bye Pass Road Padivattom, Edapally. P.O. Ernakulam 682 024 Kerala, India  Memorytrain Creatives Private Limited  Popular Auto Dealers Private Limited  Regiis Insurance Broker Private Limited  Keracon Equipments Private Limited  Kuttukaran Cars Private Limited  Kuttukaran Green Private Limited  Kuttukaran Green Private Limited  Memorytrain Creative Private Limited  Regiis Insurance Broker Private Limited  Keracon Equipments Private Limited  Kuttukaran Cars Private Limited  Memorytrain Creative Private Limited  Memorytrain Creative Private Limited  Popular Auto Dealers Private Limited		-		
Kuttukaran House St. Benedict Road Ernakulam, Kochi 682 018 Kerala, India  Occupation: Business  Term: With effect from June 15, 2022 until March 31, 2024 and liable to retire by rotation*  Period of directorship: Director since July 5, 1983  DIN: 00016513  3. Francis Kuttukaran Paul ("Francis K. Paul")  Designation: Whole-time Director  Date of Birth: February 9, 1948  Address: 34/542, A1 Kuttukaran House N.H. Bye Pass Road Padivattom, Edapally. P.O. Ernakulam 682 024 Kerala, India  Popular Auto Dealers Private Limited  Popular Auto Spares Private Limited  Regiis Insurance Broker Private Limited  Keracon Equipments Private Limited  Kuttukaran Cars Private Limited  Kuttukaran Cars Private Limited  Memorytrain Creative Private Limited  Popular Auto Dealers Private Limited  Popular Auto Spares Private Limited				· ·
St. Benedict Road Ernakulam, Kochi 682 018 Kerala, India  Occupation: Business  Term: With effect from June 15, 2022 until March 31, 2024 and liable to retire by rotation*  Period of directorship: Director since July 5, 1983  DIN: 00016513  3. Francis Kuttukaran Paul ("Francis K. Paul")  Designation: Whole-time Director  Date of Birth: February 9, 1948  Address: 34/542, Al Kuttukaran House N.H. Bye Pass Road Padivattom, Edapally. P.O. Ernakulam 682 024 Kerala, India  Popular Auto Spares Private Limited  Regiis Insurance Broker Private Limited  Popular Autoworks Private Limited  Popular Autoworks Private Limited  Popular Autoworks Private Limited		Kuttukaran House		-
Kerala, India  Occupation: Business  Term: With effect from June 15, 2022 until March 31, 2024 and liable to retire by rotation*  Period of directorship: Director since July 5, 1983  DIN: 00016513  3. Francis Kuttukaran Paul ("Francis K. Paul")  Designation: Whole-time Director  Date of Birth: February 9, 1948  Address: 34/542, A1 Kuttukaran House N.H. Bye Pass Road Padivattom, Edapally. P.O. Ernakulam 682 024 Kerala, India  Popular Autoworks Private Limited Regiis Insurance Broker Private Limited				
<ul> <li>Occupation: Business</li> <li>Term: With effect from June 15, 2022 until March 31, 2024 and liable to retire by rotation*</li> <li>Period of directorship: Director since July 5, 1983</li> <li>DIN: 00016513</li> <li>Francis Kuttukaran Paul ("Francis K. Paul")</li> <li>Designation: Whole-time Director</li> <li>Date of Birth: February 9, 1948</li> <li>Address: 34/542, A1 Kuttukaran House</li> <li>N.H. Bye Pass Road Padivattom, Edapally. P.O. Ernakulam 682 024 Kerala, India</li> <li>Prabal Motors Private Limited</li> <li>Regiis Insurance Broker Private Limited</li> <li>Keracon Equipments Private Limited</li> <li>Kuttukaran Cars Private Limited</li> <li>Kuttukaran Green Private Limited (formerly know Kuttukaran Pre Owned Cars Private Limited)</li> <li>Memorytrain Creative Private Limited</li> <li>Popular Auto Dealers Private Limited</li> <li>Popular Auto Spares Private Limited</li> <li>Popular Autoworks Private Limited</li> <li>Popular Autoworks Private Limited</li> </ul>				
Term: With effect from June 15, 2022 until March 31, 2024 and liable to retire by rotation*  Period of directorship: Director since July 5, 1983  DIN: 00016513  3. Francis Kuttukaran Paul ("Francis K. Paul")  Designation: Whole-time Director  Date of Birth: February 9, 1948  Address:  34/542, A1 Kuttukaran House  N.H. Bye Pass Road  Padivattom, Edapally. P.O.  Ernakulam 682 024  Kerala, India  Regiis Insurance Broker Private Limited  Keracin Equipments Private Limited  Kuttukaran Cars Private Limited  Kuttukaran Green Private Limited  Memorytrain Creative Private Limited  Popular Auto Dealers Private Limited  Popular Auto Spares Private Limited  Popular Autoworks Private Limited  Popular Autoworks Private Limited				_
Term: With effect from June 15, 2022 until March 31, 2024 and liable to retire by rotation*  Period of directorship: Director since July 5, 1983  DIN: 00016513  3. Francis Kuttukaran Paul ("Francis K. Paul")  Designation: Whole-time Director  Date of Birth: February 9, 1948  Address: 34/542, A1 Kuttukaran House N.H. Bye Pass Road Padivattom, Edapally. P.O. Ernakulam 682 024 Kerala, India  To be Bluetimbre Music Private Limited  Keracon Equipments Private Limited  Kuttukaran Cars Private Limited  Kuttukaran Green Private Limited (formerly know Kuttukaran Pre Owned Cars Private Limited)  Memorytrain Creative Private Limited  Popular Auto Dealers Private Limited  Popular Auto Spares Private Limited  Popular Autoworks Private Limited		Occupation: Business		
3. Francis Kuttukaran Paul ("Francis K. Paul")  Designation: Whole-time Director  Date of Birth: February 9, 1948  Address:  34/542, A1 Kuttukaran House N.H. Bye Pass Road Padivattom, Edapally. P.O. Ernakulam 682 024 Kerala, India  75  Bluetimbre Music Private Limited  Keracon Equipments Private Limited  Kuttukaran Cars Private Limited  Kuttukaran Green Private Limited (formerly know Kuttukaran Pre Owned Cars Private Limited)  Memorytrain Creative Private Limited  Popular Auto Dealers Private Limited  Popular Auto Spares Private Limited  Popular Autoworks Private Limited				Regils insurance broker i fivate Limited
3. Francis Kuttukaran Paul ("Francis K. Paul")  Designation: Whole-time Director  Date of Birth: February 9, 1948  Address:  34/542, A1 Kuttukaran House N.H. Bye Pass Road Padivattom, Edapally. P.O. Ernakulam 682 024 Kerala, India  To blue Human Spare Music Private Limited  Kuttukaran Cars Private Limited  Kuttukaran Green Private Limited (formerly know Kuttukaran Pre Owned Cars Private Limited)  Memorytrain Creative Private Limited  Popular Auto Dealers Private Limited  Popular Auto Spares Private Limited  Popular Autoworks Private Limited		Period of directorship: Director since July 5, 1983		
<ul> <li>Designation: Whole-time Director</li> <li>Date of Birth: February 9, 1948</li> <li>Kuttukaran Cars Private Limited</li> <li>Kuttukaran Green Private Limited (formerly know Kuttukaran Pre Owned Cars Private Limited)</li> <li>Memorytrain Creative Private Limited</li> <li>N.H. Bye Pass Road</li> <li>Padivattom, Edapally. P.O.</li> <li>Ernakulam 682 024</li> <li>Popular Auto Spares Private Limited</li> <li>Popular Autoworks Private Limited</li> </ul>		DIN: 00016513		
<ul> <li>Date of Birth: February 9, 1948</li> <li>Kuttukaran Cars Private Limited</li> <li>Kuttukaran Green Private Limited (formerly know Kuttukaran Pre Owned Cars Private Limited)</li> <li>Memorytrain Creative Private Limited</li> <li>Popular Auto Dealers Private Limited</li> <li>Popular Auto Spares Private Limited</li> <li>Popular Autoworks Private Limited</li> </ul>	3.	Francis Kuttukaran Paul ("Francis K. Paul")	75	Bluetimbre Music Private Limited
<ul> <li>Date of Birth: February 9, 1948</li> <li>Address:         <ul> <li>34/542, A1 Kuttukaran House</li> <li>N.H. Bye Pass Road</li> <li>Padivattom, Edapally. P.O.</li> <li>Ernakulam 682 024</li> <li>Kerala, India</li> </ul> </li> <li>Kuttukaran Green Private Limited (formerly know Kuttukaran Pre Owned Cars Private Limited)</li> <li>Memorytrain Creative Private Limited</li> <li>Popular Auto Dealers Private Limited</li> <li>Popular Autoworks Private Limited</li> </ul>		Designation: Whole-time Director		• •
Address:  34/542, A1 Kuttukaran House  N.H. Bye Pass Road Padivattom, Edapally. P.O. Ernakulam 682 024  Kerala, India  Kuttukaran Green Frivate Limited (formerly known in the properties of the		Date of Rirth: February 9, 1948		
<ul> <li>34/542, A1 Kuttukaran House</li> <li>N.H. Bye Pass Road</li> <li>Padivattom, Edapally. P.O.</li> <li>Ernakulam 682 024</li> <li>Kerala, India</li> <li>Memorytrain Creative Private Limited</li> <li>Popular Auto Dealers Private Limited</li> <li>Popular Auto Spares Private Limited</li> <li>Popular Autoworks Private Limited</li> </ul>				
Padivattom, Edapally. P.O. Ernakulam 682 024 Kerala, India  Popular Auto Dealers Frivate Limited  Popular Auto Spares Private Limited  Popular Autoworks Private Limited		34/542, A1 Kuttukaran House		Memorytrain Creative Private Limited
Ernakulam 682 024 Kerala, India  Popular Auto Spares Private Limited  Popular Autoworks Private Limited				Popular Auto Dealers Private Limited
Kerala, India  • Popular Autoworks Private Limited		Ernakulam 682 024		Popular Auto Spares Private Limited
Probal Motors Private Limited				Popular Autoworks Private Limited
Occupation: Business		Occupation: Business		Prabal Motors Private Limited

S. No.	Name, designation, date of birth, address, occupation, term, period of directorship and DIN	Age (years)	Other directorships
	<i>Term:</i> With effect from April 1, 2022 for a period of two consecutive years and liable to retire by rotation**		Regiis Insurance Broker Private Limited
	Period of directorship: Director since July 5, 1983		
	DIN: 00018825		
4.	Naveen Philip	53	Bluetimbre Music Private Limited
	Designation: Managing Director		Haeal Enterprises Private Limited
	Date of Birth: March 15, 1970		Keracon Equipments Private Limited
			Kuttukaran Cars Private Limited
	Address: Valiyathottathil House		Kuttukaran Green Private Limited (formerly known as Kuttukaran Pre Owned Cars Private Limited)
	Dewans Road, Kochi, M.G. Road, Ernakulam 680 016		Memorytrain Creatives Private Limited
	Kerala, India		Popular Auto Dealers Private Limited
	Occupation: Business		Popular Autoworks Private Limited
			Popular Mega Motors (India) Private Limited
	<i>Term:</i> With effect from June 15, 2022 for a period of five consecutive years, liable to retire by rotation		Regiis Insurance Broker Private Limited
	Period of directorship: Director since April 1, 2018		Vision Motors Private Limited
	DIN: 00018827		
5.	Preeti Reddy	64	ICICI Prudential Asset Management Company Limited
5.	-	04	Kantar India Foundation; and
	Designation: Non-Executive Independent Director		Ziqitza Health Care Limited
	Date of Birth: October 31, 1958		Enquire states care Emaile
	Address: Gautam Nellore, C 478, Second Floor Defence Colony, Lajpat Nagar South Delhi 110 024 Delhi, India		
	Occupation: Professional		
	<i>Term:</i> With effect from January 16, 2019 for a period of five consecutive years		
	Period of directorship: Director since January 16, 2019		
	DIN: 07248280		
6.	George Joseph	74	Creditaccess Grameen Limited
	Designation: Non-Executive Independent Director		
	Date of Birth: April 26, 1949		
	Address: Melazhakath, Idukki, Arakulam 685591 Kerala, India		
	Occupation: Service		
	<i>Term:</i> With effect from July 1, 2021 for a period of five consecutive years		
	Period of directorship: Director since July 1, 2021		
	DIN: 00253754		
7.	Rakesh Kumar Bhutoria	56	Kanakadurga Finance Limited

S. No.	Name, designation, date of birth, address, occupation, term, period of directorship and DIN	Age (years)		Other directorships
110.	term, period of directorship and Dire	(years)		
	Designation: Non-Executive Nominee Director <sup>^</sup>		•	Mahaveer Finance India Limited
	Date of Birth: November 14, 1966			
	Address:			
	Flat 1102, Satguru Sanskar			
	Plot 19, 3 <sup>rd</sup> Rd, TPS-IV			
	Bandra West			
	Mumbai 400 050			
	Maharashtra, India			
	Occupation: Service			
	<i>Term:</i> With effect from August 14, 2023 for a period of			
	five consecutive years			
	Period of directorship: Director since August 14, 2023			
	<b>DIN:</b> 08449728			

<sup>\*</sup> Pursuant to Board resolution dated June 20, 2023, and a special resolution passed by the Shareholders of our Company dated August 18, 2023, the tenure of John K. Paul has been extended from April 1, 2024 to March 31, 2026 and is appointed as a director liable to retire by rotation.

Nominee of BanyanTree

#### Family relationship between our Directors, Key Managerial Personnel and Senior Management Personnel

None of our Directors, Key Managerial Personnel and Senior Management Personnel are related to each other, except as stated below:

- John K. Paul and Francis K. Paul are brothers; and
- Naveen Philip is the nephew of John K. Paul and Francis K. Paul

# **Brief Biographies of Directors**

**Jacob Kurian** is the Chairman and Non-Executive Independent Director of our Company. He holds a bachelor's degree in electrical engineering from the University of Madras. He also holds a post-graduate diploma in business management from Xavier Labour Relations Institute, Jamshedpur. Prior to joining our Company, he was the country manager at TATA Unisys Limited and also worked at TATA Services Limited and Titan Industries Limited.

**John K. Paul** is the Whole-time Director of our Company. He holds a bachelor's degree in mechanical engineering from the University of Calicut. He is responsible for the Maruti Suzuki dealership operations of the group. He has more than 48 years of experience in automobile industry. He is currently the president of Kerala Automobiles Dealership Association and currently a member of Federation of Automobile Dealers Association's Executive Committee and Governing Council. He is also a trustee of the Lawrence School Lovedale Alumni Foundation.

**Francis K. Paul** is a Whole-time Director of our Company. He holds a bachelor's degree in mechanical engineering from the University of Calicut. He is responsible for corporate social responsibility activities and other policy matters of our Company. He has more than 48 years of experience in the automobile sector.

**Naveen Philip** is a Managing Director of our Company. He holds a bachelor's degree in mechanical engineering from the University of Calicut and a postgraduate diploma in management from the Xavier Institute of Management, Bhubaneswar. He has more than 26 years of experience in the automobile industry. He is a member of the Federation of Automobile Dealers Association's Governing Council. Previously, he held the position of a manager at Godrej Telecom Limited.

**Preeti Reddy** is a Non-Executive Independent Director of our Company. She holds a bachelor's degree in arts from the University of Delhi and an honours diploma in business management from Xavier Labour Relations Institute, Jamshedpur. She is the chairperson South Asia at Kantar Consumer Insights organisation. She has previously served as a senior vice president at IMRB International Limited. She has previously worked in consumer consulting as a vice president at KSA Technopak (I) Pvt Ltd and has worked as Market Research Manager at VST Industries Limited.

**George Joseph** is a Non-Executive Independent Director of our Company. He holds a bachelor's degree in commerce from the University of Kerala. He is a certificated associate of the Indian Institute of Bankers. He has also completed a banking diploma from the Institute of Bankers, London. He retired as chairman and managing director of Syndicate Bank. He was associated

<sup>\*\*</sup> Pursuant to Board resolution dated June 20, 2023, and a special resolution passed by the Shareholders of our Company dated August 18, 2023, the tenure of Francis K. Paul has been extended for the period from April 1, 2024 to March 31, 2026 and is appointed as a director liable to retire by rotation.

Appointment of John K. Paul as the Whole Time Director of our Company is subject to receipt of central government approval. For details, please see "Risk Factor - Our Company has not received the required approval from the Central Government for appointment of John K. Paul as a Whole-time Director of our Company. We cannot assure you that such approval will be received in a timely manner" on page 41.

with Canara Bank for a period of over 36 years and resigned as general manager in 2006. He has also served as chairman, whole time director and joint managing director of Wonderla Holidays Limited. He has in the past served as the independent director of Muthoot Finance Ltd and ESAF Small Finance Bank Limited.

Rakesh Kumar Bhutoria is the Non-Executive Nominee Director of our Company. He holds a bachelor's degree in chemical engineering from Jadavpur University and master's degree in management studies from University of Bombay. He has also previously worked as a managing director of Standard Chartered Bank UAE and group executive vice president in commercial banking at IDFC Bank Limited. He has been appointed as a Non-Executive Nominee Director of our Company pursuant to the Shareholders' Agreement.

#### **Confirmations**

None of our Directors is or was a director of any listed company during the five years preceding the date of this Draft Red Herring Prospectus, whose shares have been, or were suspended from being traded on any of the stock exchanges during his/her tenure.

None of our Directors is or was a director of any listed company which has been or was delisted from any stock exchange during the tenure of their directorship in such company.

No consideration in cash or shares or otherwise has been paid or agreed to be paid to any of our Directors or to the firms or companies in which they are interested by any person either to induce them to become or to help them qualify as a Director, or otherwise for services rendered by them or by the firm or company in which they are interested, in connection with the promotion or formation of our Company.

#### **Terms of appointment of Executive Directors**

#### John K. Paul

John K. Paul was first appointed as our Managing Director pursuant to a Board resolution dated April 1, 2010, and was last redesignated as a Whole-time Director pursuant to the Board resolution dated June 14, 2022 and a special resolution passed by the Shareholders of our Company dated July 14, 2022 for the period from June 15, 2022 to March 31, 2024 and liable to retire by rotation.

Further, his tenure as a Whole-time Director, liable to retire by rotation, has been extended pursuant to Board resolution dated June 20, 2023, and a special resolution passed by the Shareholders of our Company dated August 18, 2023 for the period from April 1, 2024 to March 31, 2026. The details of remuneration governing his appointment as approved by the Board in their meeting held on June 14, 2022 and the Shareholders in their meeting held on July 14, 2022, is provided below.

Particulars	Remuneration			
Basic Salary	₹0.73 million per month on an annual increment as may be decided by the Board on the recommendation of the Nomination and Remuneration Committee, from time to time, subject to a maximum ceiling of 10% increase per annum.			
Performance Incentives*	As determined by the Board based on consolidated net profits of the Company in the following category:			
	• upto ₹200 million - Nil			
	• between ₹200 million - ₹300 million – 1% of the achievement in this slab;			
	• over and above the above slabs milestone based incentive for every ₹50 million			
	a. at ₹350 million, 0.16% for ₹50 million;			
	b. at ₹400 million, 0.33% for ₹100 million;			
	c. at ₹450 million, 0.50% o for ₹150 million; and			
	d. at ₹500 million and multiples of every ₹50 million after that, 0.67% of ₹200 million along with additional 0.67% of every ₹50 million achieved, over and above of ₹500 million			
Perquisites	The following perquisites are provided (valuated as per Income Tax Rules, wherever applicable and at actual cost to Company in other cases):			
	Use of Company's furnished accommodation			
	Gas, electricity, water and furnishings			
	• Club fees			

Particulars	Remuneration	
	Life an	l health insurance
	Use of	car and telephone facilities at residence
	Leave a	nd travel concessions
	Educati	onal benefits
		v: Up to half a month's salary for each completed year of service as per the provisions ayment of Gratuity Act, 1972
	Perquis 1961**	ites and tax deducted at source falling under section 194 R of the Income Tax Act

<sup>\*</sup> Pursuant to the Board resolution dated June 14, 2022, John K. Paul is entitled for a performance linked incentive of `1 million

#### Francis K. Paul

Francis K. Paul was first appointed as our Whole-time Director pursuant to a Board resolution dated April 1, 2010 and was last reappointed as a Whole-time Director, liable to retire by rotation, pursuant to the Board resolution dated August 31, 2021 and a special resolution passed by the Shareholders of the Company dated September 28, 2021, from April 1, 2022 to March 31, 2024. Subsequently, his tenure as a Whole-time Director, liable to retire by rotation, was extended pursuant to Board resolution dated June 20, 2023 and a special resolution passed by the Shareholders of our Company dated August 18, 2023 for the period from April 1, 2024 to March 31, 2026. The details of remuneration governing his reappointment as approved by the Board in their meeting held on August 31, 2021 and the Shareholders in their meeting held on September 28, 2021, is provided below.

Particulars	Remuneration		
Basic Salary	0.73 million per month on an annual increment as may be decided by the Board on the ecommendation of the Nomination and Remuneration Committee, from time to time, subject to a naximum ceiling of 10% increase per annum.		
Performance Incentives	s determined by the Board, based on consolidated net profits of the Company being:  upto ₹200 million - Nil  between ₹200 million - ₹300 million - 1% of the achievement in this slab;  over and above the above slabs milestone based incentive for every ₹50 million  a. at ₹350 million, 0.16% for ₹50 million;  b. at ₹400 million, 0.33% for ₹100 million;  c. at ₹450 million, 0.50% o for ₹150 million; and  d. at ₹500 million and multiples of every ₹50 million after that, 0.67% of ₹200 million along with additional 0.67% of every ₹50 million achieved, over and above of ₹500 million		
Perquisites	The following perquisites are provided (valuated as per Income Tax Rules, wherever applicable and at actual cost to Company in other cases):  Use of Company's furnished accommodation  Gas, electricity, water and furnishings  Club fees  Life and health insurance  Use of car and telephone facilities at residence  Leave and travel concessions  Educational benefits  Gratuity: Up to half a month's salary for each completed year of service as per the provisions of the Payment of Gratuity Act, 1972		

<sup>\*\*</sup> With retrospective effect pursuant to Shareholders' resolution dated August 18, 2023.

Particulars		Remuneration			
	•	Perquisites and tax deducted at source falling under section 194 R of the Income Tax Act 1961**			

<sup>\*</sup> Pursuant to the Board resolution dated June 14, 2022, Francis K. Paul is entitled for a performance linked incentive of ₹1 million.

### Naveen Philip

Naveen Philip was first appointed as Additional Director pursuant to a Board resolution dated September 5, 2018 and pursuant to Shareholders' resolution dated September 29, 2018, and was last re-appointed as a Managing Director pursuant to the board resolution dated June 14, 2022 and a special resolution passed by the Shareholders of the Company dated July 14, 2022.

As on the date of this DRHP, our Company is not paying remuneration to Naveen Philip. The total remuneration inclusive of salary and performance incentive payable to Naveen Philip is being paid by PMMIL. The details of remuneration as set out below are effective from April 1, 2022:

Particulars	Remuneration	
Basic Salary	₹0.73 million per month on an annual increment as may be decided by the board, subject to a maximum ceiling of 10% increase per annum.	
Performance Incentives	<ul> <li>As determined by the board based on consolidated net profits of PMMIL being:</li> <li>upto ₹200 million - Nil</li> <li>between ₹200 million - ₹300 million - 1% of the achievement in this slab;</li> <li>over and above the above slabs milestone based incentive for every ₹50 million</li> <li>a. at ₹350 million, 0.16% for ₹50 million;</li> <li>b. at ₹400 million, 0.33% for ₹100 million;</li> <li>c. at ₹450 million, 0.50% o for ₹150 million; and</li> <li>d. at ₹500 million and multiples of every ₹50 million after that, 0.67% of ₹200 million with additional 0.66% of every ₹50 million achieved, over and above of ₹500 million</li> </ul>	
Perquisites	The following perquisites are provided:  Use of Company's furnished accommodation  Gas, electricity, water and furnishings  Club fees  Life and health insurance  Use of car and telephone facilities at residence  Leave and travel concessions  Educational benefits  Gratuity: Up to half a month's salary for each completed year of service as per the provisions of the Payment of Gratuity Act, 1972  Perquisites and tax deducted at source falling under section 194 R of the Income Tax Act 1961*	

<sup>\*</sup> With retrospective effect pursuant to resolution passed by shareholders of PMMIL dated August 3, 2023.

# Payment of benefit to Directors of our Company and Subsidiaries

Other than as disclosed below, none of our Directors are entitled to remuneration from our Company and our Subsidiaries. Except as disclosed below, our Company and our Subsidiaries have not paid any remuneration or granted any benefit to any of our Directors (including contingent and deferred compensation) in any capacity during Financial Year 2023:

### 1. Executive Directors:

The details of the remuneration paid to our Executive Directors during the Financial Year 2023 is as follows:

<sup>\*\*</sup> With retrospective effect pursuant to Shareholders' resolution dated August 18, 2023.

S. No.	Name of the Director	<b>Remuneration</b> (₹ in million)
1.	John K. Paul	9.78
2.	Francis K. Paul	11.75
3.	Naveen Philip	8.78*

<sup>\*</sup> Received for holding directorships in PMMIL in FY 2023

#### 2. Non-Executive Non-Independent Directors:

Our Company has not paid any remuneration to its Non-Executive Non-Independent Directors in FY 2023.

#### 3. Non-Executive Independent Directors:

Our Non-Executive Independent Directors are entitled to a sum of ₹100,000 for attending each meeting of the Board and committees, in addition to reimbursement of actual expenses incurred for attending the meetings. Details of the remuneration paid to the Non-Executive Independent Directors in the FY 2023 is set forth below:

S. No.	Name of the Director	<b>Amount</b> (₹ in million)
1.	Jacob Kurian	1.40
2.	Preeti Reddy	1.20
3.	George Joseph	1.40

Our Company, pursuant to Board resolution dated August 31, 2021 and Shareholders' resolution dated September 28, 2021, may also pay a commission of up to 1% of net profits of our Company to it Non-Executive Directors including Independent Directors for period of five year with effect from April 1, 2021.

# Arrangement or understanding with major Shareholders, customers, suppliers or others

Except Rakesh Kumar Bhutoria, who has been appointed as a Non-Executive Nominee Director of BanyanTree pursuant to the Shareholders' Agreement there is no arrangement or understanding with the major Shareholders, customers, suppliers or others, pursuant to which any of our Directors were appointed on the Board. For details see "History and other Corporate Matters – Shareholders' agreements and other agreements" on page 202.

#### **Shareholding of Directors in our Company**

As per our Articles of Association, our Directors are not required to hold any qualification shares.

The shareholding of our Directors in our Company as of the date of filing of this Draft Red Herring Prospectus is set forth below:

Name of Director	Number of Equity Shares	Percentage Shareholding (%)
John K. Paul	13,755,625	21.93
Francis K. Paul	13,755,625	21.93
Naveen Philip	13,755,625	21.93

#### **Interest of Directors**

All our Directors may be deemed to be interested to the extent of remuneration, commission and reimbursement of expenses, if any, payable to them by our Company as well as sitting fees, if any, payable to them for attending meetings of our Board or Committees thereof. For further details, see "— Terms of Appointment of our Executive Director" and "— Payment of benefit to Directors of our Company and Subsidiaries" on pages 208 and 210, respectively. Some of our Directors may also hold positions as directors on the board of directors of our Subsidiaries and as heads of certain business verticals. In consideration for these services, they paid managerial remuneration in accordance with the provisions of applicable law. Further, our Directors, John K. Paul, Francis K. Paul and Naveen Philip receive payments towards repayment of unsecured interest-free borrowings provided by them to certain Subsidiaries and towards rent for property leased by them to the Company and Subsidiaries. For details, see "Other Financial Information - Related Party Transactions" and "Our Promoters and Promoter Group —Interests of Promoters" on pages 311 and 225, respectively.

Other than as disclosed in "Other Financial Information – Related Party Transactions" and "Our Promoters and Promoter Group – Interests of Promoters" on page 311 and 225, respectively, no amount or benefit has been paid or given within the two preceding years or is intended to be paid or given to any of our Directors except the normal remuneration, commission and sitting fees for services rendered as Directors.

Our Directors have no interest in any property acquired by our Company or proposed to be acquired by our Company, nor do our Directors have any interest in transaction for the acquisition of land, construction of building and supply of machinery in relation to the Company.

Our Directors may also be regarded as interested in the Equity Shares, if any, held by them or their relatives or that may be subscribed by or allotted to the companies, firms and trusts, in which they are interested as directors, members, partners, trustees

and promoters, pursuant to this Offer. All of our Directors may also be deemed to be interested to the extent of any dividend payable to them and other distributions in respect of the Equity Shares held by them.

Except for John K. Paul, Francis K. Paul and Naveen Philip, who are our Promoters as on the date of this Draft Red Herring Prospectus, none of our other Directors have any interest in the formation or promotion of our Company other than in the ordinary course of business.

No sum has been paid or agreed to be paid to any of our Directors or to the firms or companies in which they are interested as members in cash or shares or otherwise by any person, either to induce them to become or to qualify them, as directors or otherwise for services rendered by such Directors or by such firms or companies in connection with the promotion or formation of our Company.

None of the Directors have availed any loan from our Company.

Other than the performance linked incentives given to our Managing Director and Whole-time Directors and commission paid to Independent Directors, none of our Directors are party to any bonus or profit-sharing plan of our Company.

No Directors have entered into any service contract with our Company pursuant to which such Directors are entitled to any benefits upon termination of employment.

#### Changes in Board in the last three years

Name of the Director	Date of Appointment/ Change/ Cessation	Reason
Rakesh Kumar Bhutoria	August 14, 2023	Appointed as Non-Executive Nominee Director
Abhishek Girdharlal Poddar	June 19, 2023	Resignation as Non-Executive Nominee Director
Abhishek Girdharlal Poddar	September 27, 2022	Appointment as Non-Executive Nominee Director
Rahul G. Kurup	September 27, 2022	Resignation as Non-Executive Nominee Director
Naveen Philip	June 15, 2022	Redesignated as Managing Director
John K. Paul	June 15, 2022	Redesignated as Whole-time Director
George Joseph	July 1, 2021	Appointment as Non-Executive Independent Director

#### **Borrowing Powers of our Board**

In accordance with our Articles and pursuant to a resolution passed by the Shareholders of our Company on September 27, 2014, the Board is authorised to borrow such sum of money (including by way of debentures, bonds, secured or unsecured loans or otherwise) at any time or from time to time as may be required for the purposes of business of the Company in excess the aggregate of paid-up capital and its free reserves, that is to say, reserve not set apart for any specific purpose, subject to the condition that such conditions such borrowings together with the money which is already borrowed (apart from the temporary loans obtained by the Company from its bankers/other entities in the ordinary course of business) shall not exceed ₹5,000 million apart from the loan obtained by the Company from its bankers/other entities in the ordinary course of its business.

# **Corporate Governance**

The Corporate Governance provisions of the SEBI ICDR Regulations and SEBI Listing Regulations will be applicable to us immediately upon the listing of the Equity Shares on the Stock Exchanges. We are in compliance with the requirements of the applicable regulations, including the Companies Act, SEBI ICDR Regulations and SEBI Listing Regulations in respect of corporate governance including constitution of the Board and committees thereof and formulation of policies. The corporate governance framework is based on an effective independent Board, separation of the Board's supervisory role from the executive management team and constitution of the Board committees, as required under law.

Our Board has been constituted in compliance with the Companies Act, the SEBI ICDR Regulations, SEBI Listing Regulations and in accordance with best practices in corporate governance. The Board of Directors functions either as a full board or through various committees constituted to oversee specific operational areas.

Currently, our Board has seven Directors comprising three Executive Director, four Non-Executive Directors of whom three are Independent Directors (including one woman Independent Director).

# **Committees of the Board**

#### Audit Committee

The members of the Audit Committee are:

- 1. George Joseph, *Chairman*
- 2. Jacob Kurian
- 3. Preeti Reddy

### 4. Naveen Philip

The Audit Committee was constituted by a meeting of the Board of Directors held on January 16, 2019 and was last reconstituted in the meeting of the Board of Directors held on July 1, 2021. The terms of reference were revised in the meeting of the Board of Directors held on August 14, 2023. The scope and functions of the Audit Committee are in accordance with Section 177 of the Companies Act, 2013, Regulation 18 of the SEBI Listing Regulations and its terms of reference include the following:

The Audit Committee shall have powers, which should include the following:

- (a) To investigate any activity within its terms of reference;
- (b) To seek information from any employee of the Company;
- (c) To obtain outside legal or other professional advice;
- (d) To secure attendance of outsiders with relevant expertise, if it considers necessary; and
- (e) Such powers as may be prescribed under the Companies Act and SEBI Listing Regulations.

The role of the Audit Committee, inter alia, shall include the following:

- (a) oversight of Company's financial reporting process and the disclosure of its financial information to ensure that the financial statement is correct, sufficient and credible;
- (b) recommendation for appointment, re-appointment and replacement, remuneration and terms of appointment of auditors, including the internal auditor, cost auditor and statutory auditor, of the Company and the fixation of audit fee:
- (c) approval of payment to statutory auditors for any other services rendered by the statutory auditors;
- (d) reviewing, with the management, the annual financial statements and auditor's report thereon before submission to the board for approval, with particular reference to:
  - 1. matters required to be included in the director's responsibility statement to be included in the board's report in terms of clause (c) of sub-section (3) of Section 134 of the Companies Act, 2013;
  - 2. changes, if any, in accounting policies and practices and reasons for the same;
  - 3. major accounting entries involving estimates based on the exercise of judgment by management;
  - 4. significant adjustments made in the financial statements arising out of audit findings;
  - 5. compliance with listing and other legal requirements relating to financial statements;
  - 6. disclosure of any related party transactions;
  - 7. modified opinion(s) in the draft audit report;
- (e) reviewing, with the management, the quarterly financial statements before submission to the board for approval;
- (f) reviewing, with the management, the statement of uses / application of funds raised through an issue (public issue, rights issue, preferential issue, etc.), the statement of funds utilized for purposes other than those stated in the offer document / prospectus / notice and the report submitted by the monitoring agency monitoring the utilisation of proceeds of a public or rights issue, and making appropriate recommendations to the board to take up steps in this matter;
- (g) reviewing and monitoring the auditor's independence and performance, and effectiveness of audit process;
- (h) formulating a policy on related party transactions, which shall include materiality of related party transactions;
- (i) approval or any subsequent modification of transactions of the Company with related parties and omnibus approval for related party transactions proposed to be entered into by the Company subject to such conditions as may be prescribed;
- (j) scrutiny of inter-corporate loans and investments;
- (k) valuation of undertakings or assets of the Company, wherever it is necessary;
- (l) evaluation of internal financial controls and risk management systems;

- (m) reviewing, with the management, performance of statutory and internal auditors, adequacy of the internal control systems;
- (n) reviewing the adequacy of internal audit function, if any, including the structure of the internal audit department, staffing and seniority of the official heading the department, reporting structure coverage and frequency of internal audit;
- (o) discussion with internal auditors of any significant findings and follow up there on;
- (p) reviewing the findings of any internal investigations by the internal auditors into matters where there is suspected fraud or irregularity or a failure of internal control systems of a material nature and reporting the matter to the Board;
- (q) discussion with statutory auditors before the audit commences, about the nature and scope of audit as well as post-audit discussion to ascertain any area of concern;
- (r) to look into the reasons for substantial defaults in the payment to the depositors, debenture holders, shareholders (in case of non-payment of declared dividends) and creditors;
- (s) to review the functioning of the whistle blower mechanism;
- (t) approval of appointment of chief financial officer after assessing the qualifications, experience and background, etc. of the candidate;
- (u) carrying out any other function as is mentioned in the terms of reference of the audit committee;
- (v) reviewing the utilization of loans and/ or advances from/investment by the holding company in the subsidiary exceeding ₹100 crore or 10% of the asset size of the subsidiary, whichever is lower including existing loans / advances/investments; and
- (w) consider and comment on rationale, cost-benefits and impact of schemes involving merger, demerger, amalgamation etc., on the Company and its shareholders.

The Audit Committee shall mandatorily review the following information:

- (a) management discussion and analysis of financial condition and results of operations;
- (b) management letters / letters of internal control weaknesses issued by the statutory auditors;
- (c) internal audit reports relating to internal control weaknesses;
- (d) the appointment, removal and terms of remuneration of the chief internal auditor shall be subject to review by the audit committee.
- (e) statement of deviations:
  - a. quarterly statement of deviation(s) including report of monitoring agency, if applicable, submitted to stock exchange(s) in terms of Regulation 32(1) of SEBI (Listing Obligations and Disclosure Requirements) Regulations, 2015, as amended.
  - b. annual statement of funds utilized for purposes other than those stated in the offer document/prospectus/notice in terms of Regulation 32(7) of SEBI (Listing Obligations and Disclosure Requirements) Regulations, 2015, as amended.
- (f) To review the financial statements, in particular, the investments made by any unlisted subsidiary; and
- (g) Such information as may be prescribed under the Companies Act and the SEBI (Listing Obligations and Disclosure Requirements) Regulations, 2015, as amended.

The Audit Committee is required to meet at least four times in a year and not more than 120 days are permitted to elapse between two meetings under the terms of the SEBI Listing Regulations.

### Nomination and Remuneration Committee

The members of the Nomination and Remuneration Committee are:

- 1. Preeti Reddy, Chairperson
- Jacob Kurian
- 3. George Joseph

#### 4. Rakesh Kumar Bhutoria

The Nomination and Remuneration Committee was constituted by the Board of Directors held on January 16, 2019 and was last reconstituted on August 14, 2023, and the terms of reference were revised in the meeting of the Board of Directors held on August 14, 2023. The scope and functions of the Nomination and Remuneration Committee are in accordance with Section 178 of the Companies Act, 2013 and regulation 19 of the SEBI Listing Regulations. The terms of reference of the Nomination and Remuneration Committee shall include the following:

- (a) formulation of the criteria for determining qualifications, positive attributes and independence of a director and recommend to the board of directors of the Company (the "Board" or "Board of Directors") a policy relating to the remuneration of the directors, key managerial personnel, senior management personnel and other employees ("Remuneration Policy"). The Nomination and Remuneration Committee, while formulating the Remuneration policy, should ensure that:
  - (i) the level and composition of remuneration be reasonable and sufficient to attract, retain and motivate directors of the quality required to run our Company successfully;
  - (ii) relationship of remuneration to performance is clear and meets appropriate performance benchmarks; and
  - (iii) remuneration to directors, key managerial personnel and senior management involves a balance between fixed and incentive pay reflecting short and long term performance objectives appropriate to the working of the Company and its goals.
- (b) formulation of criteria for evaluation of performance of independent directors and the Board;
- (c) for every appointment of an independent director, the Nomination and Remuneration Committee shall evaluate the balance of skills, knowledge and experience on the Board and on the basis of such evaluation, prepare a description of the role and capabilities required of an independent director. The person recommended to the Board for appointment as an independent director shall have the capabilities identified in such description. For the purpose of identifying suitable candidates, the Committee may:
  - (i) use the services of an external agencies, if required;
  - (ii) consider candidates from a wide range of backgrounds, having due regard to diversity; and
  - (iii) consider the time commitments of the candidates.
- (d) devising a policy on Board diversity;
- (e) identifying persons who are qualified to become directors and who may be appointed in senior management in accordance with the criteria laid down, and recommend to the Board their appointment and removal and carrying out evaluation of every director's performance (including independent director);
- (f) whether to extend or continue the term of appointment of the independent director, on the basis of the report of performance evaluation of independent directors;
- (g) recommend to the Board, all remuneration, in whatever form, payable to senior management; and
- (h) carrying out any other activities as may be delegated by the Board of Directors and functions required to be carried out by the Nomination and Remuneration Committee as provided under the Companies Act, 2013 and the SEBI Listing Regulations, as and when amended from time to time.

## Stakeholders' Relationship Committee

The members of the Stakeholders' Relationship Committee are:

- 1. George Joseph, Chairman
- 2. Naveen Philip
- 3. Preeti Reddy
- 4. Rakesh Kumar Bhutoria

The Stakeholders' Relationship Committee was constituted by our Board of Directors at their meeting held on June 14, 2022 and was last reconstituted on August 14, 2023. The scope and functions of the Stakeholders' Relationship Committee is in accordance with Section 178 of the Companies Act, 2013 and regulation 20 of the SEBI Listing Regulations. The terms of reference of the Stakeholders' Relationship Committee include the following:

- a) To resolve the grievances of the security holders of the Company including complaints related to transfer/transmission of shares, non-receipt of annual report, non-receipt of declared dividends, issue of new/duplicate certificates, general meetings etc. and assisting with quarterly reports of such statements.
- b) To review measures taken for effective exercise of voting rights by the shareholders.
- c) To review adherence to the service standards adopted by the Company in respect of various services being rendered by the registrar and shares transfer agent.
- d) To review the various measures initiative taken by the Company for reducing the quantum of unclaimed dividends and ensuring timely receipt of dividend warrants/ annual reports/ statutory notices by the shareholders of the Company.
- e) Carrying out such other functions as ma be specified by the board from time to time or specified/ provided under the Companies Act or the SEBI LODR Regulations, each as amended, or by any other regulatory authority.

### Corporate Social Responsibility Committee

The members of the Corporate Social Responsibility Committee are:

- 1. Francis K. Paul, *Chairman*
- 2. John K. Paul
- Jacob Kurian
- 4. Rakesh Kumar Bhutoria

The Corporate Social Responsibility Committee was constituted by our Board of Directors at their meeting held on May 20, 2014 and was last reconstituted on August 14, 2023. The terms of reference of the Corporate Social Responsibility Committee of our Company are as per Section 135 of the Companies Act, 2013 and the applicable rules thereunder.

### Risk Management Committee

The members of the Risk Management Committee are:

- 1. Naveen Philip, Chairman
- Jacob Kurian
- 3. Francis K. Paul
- 4. Preeti Reddy
- 5. George Joseph

The Risk Management Committee was constituted by our Board of Directors at their meeting held on June 10, 2021 and was last reconstituted on July 1, 2021. The terms of reference of the Risk Management Committee of our Company include the following:

- a) To formulate a detailed risk management policy which shall include:
  - i. a framework for identification of internal and external risks specifically faced by a listed entity, in particular including financial, operational, sectoral, sustainability (particularly ESG related risks), information, cyber security risks or any other risks as may be determined by the committee;
  - ii. measures for risk mitigation including systems and processes for internal control of identified risks
  - iii. business continuity plan
- b) To ensure that appropriate methodology, processes and systems are in place to monitor and evaluate risks associated with the business of the Company;
- c) To monitor and oversee implementation of the risk management policy, including evaluating the adequacy of risk management systems;
- d) To periodically review the risk management policy, at least once in two years, including by considering the changing industry dynamics and evolving complexity;
- e) To keep the board of directors informed about the nature and its contents of discussions, recommendations and actions to be taken;

- f) To review the appointment, removal and terms of remuneration of the chief risk officer (if any); and
- g) To carry out such other functions as may be specified by the Board from time to time or specified/provided under the Companies Act, or the SEBI LODR Regulations, each as amended or by any other regulatory authority.

#### IPO Committee

The members of the IPO Committee are:

- 1. Naveen Philip, *Chairman*
- 2. John K. Paul;
- 3. Francis K. Paul:
- 4. Rakesh Kumar Bhutoria

The IPO Committee was constituted by our Board of Directors at their meeting held on August 14, 2023. The terms of reference of the IPO Committee include the following:

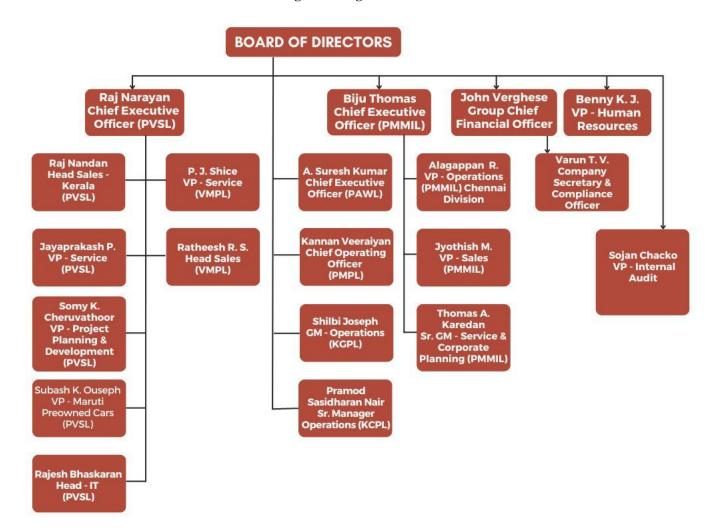
- 1. to decide with the Selling Shareholder, as applicable in consultation with the BRLMs the actual size of the Offer and taking on record the number of equity shares (the "Equity Shares"), and/or reservation on a competitive basis, and/or any rounding off in the event of any oversubscription and/or any discount to be offered to retail individual bidders or eligible employees participating in the Offer and all the terms and conditions of the Offer, including without limitation timing, opening and closing dates of the Offer, price band, allocation/allotment to eligible persons pursuant to the Offer, including any anchor investors, and to accept any amendments, modifications, variations or alterations thereto;
- 2. to appoint, instruct and enter into agreements with the BRLMs, and in consultation with BRLMs appoint and enter into agreements with intermediaries, co-managers, underwriters, syndicate members, brokers, escrow collection bankers, auditors, independent chartered accountants, refund bankers, registrar, grading agency, industry expert, legal counsels, depositories, printers, advertising agency(ies), and any other agencies or persons (including any successors or replacements thereof) whose appointment is required in relation to the Offer and to negotiate and finalize the terms of their appointment, including but not limited to execution of the mandate letters and offer agreement with the BRLMs, and the underwriting agreement with the underwriters, and to terminate agreements or arrangements with such intermediaries;
- 3. to finalise, settle, approve, adopt and arrange for submission of the draft red herring prospectus ("DRHP"), the red herring prospectus ("RHP"), the Prospectus, the preliminary and final international wrap and any amendments, supplements, notices, clarifications, reply to observations, addenda or corrigenda thereto, to appropriate government and regulatory authorities, respective stock exchanges where the Equity Shares are proposed to be listed ("Stock Exchanges"), the Registrar of Companies, Kerala at Ernakulam ("Registrar of Companies"), institutions or bodies;
- 4. to take all actions as may be necessary or authorized, in connection with the Offer for Sale, including taking on record the approval of the Selling Shareholder(s) for offering their Equity Shares including the quantum in terms of number of Equity Shares/amount offered by the Selling Shareholder(s) in the Offer for Sale, allow revision of the Offer for Sale portion in case the Selling Shareholder decides to revise it, in accordance with the Applicable Laws;
- 5. to issue advertisements in such newspapers and other media as it may deem fit and proper, in consultation with the relevant intermediaries appointed for the Offer in accordance with the Securities and Exchange Board of India (Issue of Capital and Disclosure Requirements) Regulations, 2018, as amended ("SEBI ICDR Regulations"), Companies Act, 2013, as amended and other applicable laws;
- 6. to decide the total number of Equity Shares to be reserved for allocation to eligible categories of investors, if any, and on permitting existing shareholders to sell any Equity Shares held by them;
- 7. to open separate escrow accounts as the escrow account to receive application monies from anchor investors/ underwriters in respect of the bid amounts and a bank account as the refund account for handling refunds in relation to the Offer and in respect of which a refund, if any will be made;
- 8. to open account with the bankers to the Offer to receive application monies in relation to the Offer in terms of Section 40(3) of the Companies Act, 2013, as amended;
- 9. to negotiate, finalise, sign, execute and deliver or arrange the delivery of the offer agreement, syndicate agreement, share escrow agreement, cash escrow and sponsor bank agreement, underwriting agreement, agreements with the registrar to the Offer and the advertising agency(ies) and all other agreements, documents, deeds, memorandum of understanding and other instruments whatsoever with the registrar to the Offer, legal advisors, auditors, Stock Exchanges, BRLMs and other agencies/ intermediaries in connection with Offer with the power to authorize one or more officers of the Company to execute all or any of the aforesaid documents;

- 10. to make any applications, seek clarifications, obtain approvals and seek exemptions, if necessary, from the Stock Exchange, the Securities and Exchange Board of India ("SEBI"), the Reserve Bank of India ("RBI"), Registrar of Companies, and such other statutory and governmental authorities in connection with the Offer, as required by applicable law, and to accept, on behalf of the Board, such conditions and modifications as may be prescribed or imposed by any of them while granting such approvals, exemptions, permissions and sanctions as may be required, and wherever necessary, incorporate such modifications / amendments as may be required in the DRHP, RHP and the Prospectus;
- 11. to make in-principle and final applications for listing and trading of the Equity Shares on one or more stock exchanges, to execute and to deliver or arrange the delivery of the equity listing agreement(s) or equivalent documentation to the Stock Exchanges and to take all such other actions as may be necessary in connection with obtaining such listing;
- 12. to determine and finalize with the Selling Shareholder, as applicable, in consultation with the BRLMs, the price band for the Offer and minimum bid lot for the purpose of bidding, any revision to the price band and the final Offer price after bid closure, and to finalize the basis of allocation and to allot the Equity Shares to the successful allottees and credit Equity Shares to the demat accounts of the successful allottees in accordance with applicable laws and undertake other matters in connection with or incidental to the Offer, including determining the anchor investor portion, in accordance with the SEBI ICDR Regulations;
- 13. to issue receipts/allotment advice/confirmation of allocation notes either in physical or electronic mode representing the underlying Equity Shares in the capital of the Company with such features and attributes as may be required and to provide for the tradability and free transferability thereof as per market practices and regulations, including listing on one or more stock exchange(s), with power to authorise one or more officers of the Company to sign all or any of the aforementioned documents;
- 14. to approve the code of conduct, suitable insider trading policy, whistle blower/vigil mechanism policy, risk management policy and other corporate governance requirements considered necessary by the Board or the IPO Committee or as required under applicable law;
- 15. to seek, if required, the consent and waivers of the parties with whom the Company has entered into various commercial and other agreements such as Company's lenders, joint venture partners, all concerned governmental and regulatory authorities in India or outside India, and any other consents that may be required in connection with the Offer in accordance with the applicable laws;
- 16. to determine with the Selling Shareholder, as applicable the price at which the Equity Shares are offered, allocated, transferred and/or allotted to investors in the Offer in accordance with applicable regulations in consultation with the BRLMs and/or any other advisors, and determine the discount, if any, proposed to be offered to eligible categories of investors:
- 17. to settle all questions, difficulties or doubts that may arise in relation to the Offer, as it may in its absolute discretion deem fit:
- 18. to do all acts and deeds, and execute all documents, agreements, forms, certificates, undertakings, letters and instruments as may be necessary for the purpose of or in connection with the Offer;
- 19. to authorize and approve the incurring of expenditure and payment of fees, commissions, brokerage and remuneration in connection with the Offer;
- 20. to withdraw the DRHP or RHP or to decide not to proceed with the Offer at any stage, with the Selling Shareholders, as applicable in consultation with the BRLMs and in accordance with the SEBI ICDR Regulations and applicable laws;
- 21. to submit undertaking/certificates or provide clarifications to the SEBI, Registrar of Companies and the relevant stock exchange(s) where the Equity Shares are to be listed;
- 22. to authorize and empower officers of the Company (each, an "Authorized Officer(s)"), for and on behalf of the Company, to execute and deliver, on a several basis, any agreements and arrangements as well as amendments or supplements thereto that the Authorized Officer(s) consider necessary, appropriate or advisable, in connection with the Offer, including, without limitation, engagement letter(s), memoranda of understanding, the listing agreement(s) with the stock exchange(s), the registrar agreement and memorandum of understanding, the depositories' agreements, the offer agreement with the BRLMs (and other entities as appropriate), the underwriting agreement, the syndicate agreement with the BRLMs and syndicate members, the stabilization agreement, the share escrow agreement, the cash escrow and sponsor bank agreement, confirmation of allocation notes, allotment advice, placement agents, registrar to the Offer, bankers to the Company, managers, underwriters, escrow agents, accountants, auditors, legal counsel, depositories, advertising agency(ies), syndicate members, brokers, escrow collection bankers, auditors, grading agency and all such persons or agencies as may be involved in or concerned with the Offer, if any, and to make payments to or remunerate by way of fees, commission, brokerage or the like or reimburse expenses incurred in connection with the Offer by the BRLMs and to do or cause to be done any and all such acts or things that the Authorized Officer(s)

may deem necessary, appropriate or desirable in order to carry out the purpose and intent of the foregoing resolutions for the Offer; and any such agreements or documents so executed and delivered and acts and things done by any such Authorized Officer(s) shall be conclusive evidence of the authority of the Authorized Officer and the Company in so doing; and

23. To delegate any of its powers set out hereinabove, as may be deemed necessary and permissible under Applicable Laws to the officials of the Company.

### **Management Organisation Chart**



### **Key Managerial Personnel**

The details of our Key Managerial Personnel are as follows:

**John K. Paul** is the Whole-time Director of our Company. For details in relation to John K. Paul, see "Our Management – Brief Biographies of Directors" on page 207.

**Francis K. Paul,** is the Whole-time Director of our Company. For details in relation to Francis K. Paul, see "Our Management – Brief Biographies of Directors" on page 207.

**Naveen Philip** is the Managing Director of our Company. For details in relation to Naveen Philip, see "Our Management – Brief Biographies of Directors" on page 207.

Varun T.V is the Company Secretary and Compliance Officer of our Company. He has been associated with our Company since May 15, 2018. Pursuant to resolution passed by our Board on August 31, 2023, he has been appointed as the Compliance Officer for the Offer and is in charge of the corporate compliance and secretarial of the entire Kuttukaran Group. He holds a bachelor's degree in commerce from the Mahatma Gandhi University and a master's degree in business administration from Anamalai University. He is as an associate member of the Institute of Company Secretaries of India. Prior to joining our Company he was working as a company secretary with Joyalukkas India Limited and as a company secretary and compliance officer with Muthoot Capital Services Limited. During FY 2023, he was paid a gross compensation of ₹2.69 million.

**Raj Narayan** is the Chief Executive Officer of our Company. He has been associated with our Company since October 10, 2022 and is in charge of the entire divisions of Maruti dealership business of our Company. He holds a bachelor's degree in commerce from the University of Kerala and holds a master's degree in business administration from the Institute of Chartered Financial Analysts of India University, Tripura. Prior to joining our Company, he was the director, retail sales and distribution at Globacom Limited. During FY 2023, he was paid a gross compensation of ₹5.59 million.

John Verghese is the Group Chief Financial Officer of our Company. He has been associated with our Company as Chief Financial Officer since July 31, 2018. He was appointed to this post with effect from April 1, 2022 and is responsible for the entire finance divisions of the Kuttukaran Group. He holds a bachelor's degree in commerce from University of Calcutta. He is an associate member of the Institute of Chartered Accountants of India. Prior to joining our Company, he worked as a chief financial officer with Plant Lipids Private Limited and as the president with Rane NSK Steering Systems Limited. Prior to his current appointment, he has served in our Company from September 2012 to March 2015. During FY 2023, he was paid a gross compensation of ₹6.98 million.

**Biju Jose Thomas** is the chief executive officer of PMMIL. He has been associated with PMMIL since January 3, 2022 and is in charge of the operations of Tata Motors business. He has completed a programme on 'managing retailing' from Indian Institute of Management, Ahmedabad and holds a bachelor's degree in commerce from Mahatma Gandhi University, Kottayam. He is an associate member of the Institute of Chartered Accountants of India with multiple years of experience in *inter alia* business operations and finance. Prior to joining PMMIL, he worked with Vasudev Adigas Fast Food Private Limited as the managing director and chief executive officer, with Blue Ocean Beverages Private Limited as the chief executive officer, with Aditya Birla Retail Limited as a general manager – finance and accounts and with Supplyco as the additional general manager. During FY 2023, he was paid a gross compensation of ₹3.63 million.

A. Suresh Kumar is the chief executive officer of PAWL, our Subsidiary. He has been associated with PAWL since July 10, 2019 and is in charge of the entire operations of JLR dealership business. He holds a post graduate diploma, a master's degree in science in anthropology from the Mysore University and holds a master's degree in business administration from the Karnataka State Open University. Prior to joining PAWL, he worked at Olympus Motors Private Limited as the head of sales, as the chief operating officer for A. K. Capital Finance Private Limited, as a deputy sales manager at Saud Bahwan Automatic LLC and as a sales manager at Sundaram Motors. During FY 2023, he was paid a gross compensation of ₹4.76 million.

### **Senior Management Personnel**

**P. Jayaprakash**, is the Vice President Service of our Company. He has been associated with our Company since June 1, 1998 and is in charge of the service division of Maruti dealership business. He completed the pre-degree examination from the University of Calicut. During FY 2023, he was paid a gross compensation of ₹2.69 million.

**Subhash K. Ouseph**, is the Vice President – pre-owned cars of our Company. He has been associated with our Company since August 1, 2000 and is in charge of the Maruti True Value division of our Company. He holds a diploma in computer science from Datapro Information and Technology, a bachelor's degree in commerce from the Mahatma Gandhi University and holds a master's degree in business administration from the National Institute of Business Management. During FY 2023, he was paid a gross compensation of ₹1.95 million.

Sojan Chacko, is the Vice President - Internal Audit. He has been associated with our Company since May 17, 2016 and is in charge of the internal audit division of the Kutukaran Group. He holds a bachelor's degree in commerce from the Mahatma Gandhi University, an executive post graduate diploma in management from the Indian Institute of Management, Kozhikode Society, and is a fellow member of the Institute of Chartered Accountants of India. He received the Valiaveedan Award from St. Berchman's College, Changanacherry, for securing the highest rank in the bachelor's of commerce degree examination. Prior to joining our Company, he worked with Vertex Securities Limited, Ideal Marine Products LLC, Peninsular Capital Market Limited and Kitex Garments Limited. During FY 2023, he was paid a gross compensation of ₹2.56 million.

**Raj Nandan** is the Head Sales – Kerala of our Company. He has been associated with our Company since June 21, 2023 and is in charge of the sales division of Maruti dealership business of our Company. He holds a bachelor's degree in science (agriculture) from Kerala Agricultural University, Thrissur, Kerala and post graduate diploma in management from Amrita Institute of Management, Coimbatore, Tamil Nadu. Prior to joining our Company, he worked with Abu Dhabi branch of Alliance Insurance (Public Shareholding Company) as a branch manager and with Tata Realty and Infrastructure Limited as a general manager – sales and marketing (sales). Since he was appointed on June 21, 2023, he has not received any remuneration in FY 2023 from our Company.

**Somy K. Cheruvathoor** is Vice President – project planning and development of our Company. He is associated with our Company since September 17, 1997 and is in charge of the projects and new expansions of the Company. He holds post graduate diploma in management administration from School of Communication and Management Studies. During FY 2023, he was paid a gross compensation of ₹2.62 million.

**Benny K. J.**, is the Vice President - human resource of our Company. He has been associated with our Company since October 14, 2019 and is in charge of the overall Human Resource function of the Kuttukaran Group. He holds a master's degree of arts in social work with specialization in human resource management from the University of Madras. Prior to joining our Company, he worked as the chief people officer at Rasi Seeds Private Limited, as the senior general manager human resource development at VKL Seasoning Private Limited and as the assistant general manager human resource at Videocon Telecommunications Limited. During FY 2023, he was paid a gross compensation of ₹3.04 million.

Rajesh Bhaskaran, is the Head of Information Technology of our Company. He has been associated with our Company since November 2, 2015 and is in charge of the IT division of the Kuttukaran Group. He holds a bachelor's degree in commerce from the Municipal College, Rourkela and holds an honours diploma in systems management from the National Institute of Information Technology. He has also successfully completed the project management training from the Project Management Training Institute. He has also completed a course in Linux from CMC Limited. He also successfully completed a course in oracle from the Software Technology Group International Limited. Prior to joining our Company, he worked as the general manager for information technology with Granules India Limited, DGM-IT for Carnation Auto India Private Limited, managerinformation system for Suzuki Motorcycle India Private Limited and as the assistant manager-IT for Panasonic India Private Limited. During FY 2023, he was paid a gross compensation of ₹3.17 million.

Alagappan R is the vice president – operations (Chennai division) at PMMIL, our Subsidiary. He has been associated with PMMIL since December 17, 2012 and is in charge of the Tamil Nadu operations of Tata dealership business. He holds a bachelor's degree in engineering from Madurai Kamaraj University, Palkalai Nagar and master's degree in business administration from Anna University, Madras. Prior to joining PMMIL, he worked as the head of sales operations at DSC Motors Private Limited. During FY 2023, he was paid a gross compensation of ₹2.32 million.

**Jyothish M.**, vice president - sales, of PMMIL, our Subsidiary. He has been associated with PMMIL since May 3, 1998 and is in charge of the sales division in Kerala. He holds a bachelor's degree in Commerce from the Mahatma Gandhi University. During FY 2023, he was paid a gross compensation of ₹2.19 million.

Thomas A Karedan, is the senior general manager service and corporate planning at PMMIL, our Subsidiary. He has been associated with our Company since January 24, 2000 and is in charge of the service division of Kerala. He holds a bachelor's degree in engineering from the Mangalore University. Prior to joining PMMIL, he worked in the position of trainee engineer, assistant engineer and site engineer with Techni Bharathi Private Limited and as a mechanical engineer for Galfar Engineering and Contracting, LLC. During FY 2023, he was paid a gross compensation of ₹2.29 million.

**P. J. Shice**, is the vice president service of VMPL, our Subsidiary. He has been associated with VMPL since January 4, 2016 and is in charge of the service division of Honda dealership business. He holds a bachelor's degree in industrial and production engineering from the Bangalore University. Prior to joining VMPL, he worked with MRF Limited, Oman Marketing and Services Co and Platino Classic Motors India Private Limited. He also worked as the deputy general manager at Rajasree Motors Private Limited. During FY 2023, he was paid a gross compensation of ₹2.41 million.

**Ratheesh R S Thampi**, is the head sales of VMPL, our Subsidiary. He has been associated with VMPL since March 8, 2021 and is in charge of the sales division of Honda business. He holds a master's degree in business administration from Faculty of Social Sciences, Bharathiar University. Prior to joining VMPL, he worked with AVG Motors Limited as a general manager-

sales and with Bahwan International Group Holding LLC as a manager. He was previously associated with us from October 2007 till March 2013, During FY 2023, he was paid a gross compensation of ₹1.28 million.

Pramod Sasidharan Nair is the senior manager operation at KCPL, our Subsidiary. He has been associated with KCPL since June 21, 2022 and is in charge of the entire operations of Ather dealership business. He holds a post graduate diploma in management from School of Communications and Management Studies. Prior to joining KCPL, he worked as a sales and marketing manager at ASAP International F.Z.E., as a regional manager at Sansco Technologies (Kerala) Private Limited (formerly Oppo Electronics Kerala Private Limited). He also worked as the state head − Kerala and Karnataka at Fone4 Communications (India) Private Limited and with Avery Dennison and Pacman (M.E.) LLC as sales and marketing manager. During FY 2023, he was paid a gross compensation of ₹0.79 million.

Shilbi Joseph is the general manager – operations at KGPL, our Subsidiary. He has been associated with KGPL since November 1, 2021 and is in charge of the entire operations of Piaggio dealership business. He holds a bachelor's degree of technology in engineering from Calicut University and post graduate diploma in business management from Institute of Management, Bhubaneshwar. Prior to joining KGPL, he worked at PMMIL as the assistant general manager – new business. He also worked at Alaa Industrial Equipment Factory, Qatar as a sales manager. During FY 2023, he was paid a gross compensation of ₹1.34 million.

Kannan Veeraiyan is the chief operating officer at PMPL, our Subsidiary. He has been associated with PMPL since May 15, 2018 and is in charge of the operations of BharatBenz business. He holds a bachelor's degree in science from the University of Madras and a master's degree in business administration from the University of Bombay. Prior to joining PMPL, he worked at Wattayah Motors LLC as the sales manager. He also worked at Nixynova Motoren Private Limited as the head of sales. He also worked at VST Titanium Motors Private Limited as the vice president − operation for Mercedes Benz. During FY 2023, he was paid a gross compensation of ₹2.76 million.

### Relationship between our Key Managerial Personnel, Senior Management Personnel and Directors

Except for John K. Paul and Francis K. Paul, who are brothers and Naveen Philip, who is the nephew of John K. Paul and Francis K. Paul, none of the Key Managerial Personnel and Senior Management Personnel are related to each other.

### Status of Key Managerial Personnel and Senior Management Personnel

All the Key Managerial Personnel and Senior Management Personnel are permanent employees of our Company or our Subsidiaries.

### Shareholding of Key Managerial Personnel and Senior Management Personnel

For details of the Equity Shares held by the Key Managerial Personnel and Senior Management Personnel in our Company, see "Capital structure - Details of Equity Shares held by our Directors, Key Managerial Personnel and Senior Management Personnel, Promoters and members of our Promoter Group" on page 96.

### Bonus or profit sharing plans for our Key Managerial Personnel and Senior Management Personnel

None of the Key Management Personnel and Senior Management Personnel are party to any bonus or profit sharing plan of our Company other than the performance linked incentives given to our Key Management Personnel, John K. Paul, Francis K. Paul and Naveen Philip.

### Interests of Key Managerial Personnel and Senior Management Personnel

Except as stated in "Our Management – Interest of Directors" on page 211 and other than to the extent of the remuneration or benefits to which they are entitled to as per their terms of appointment and reimbursement of expenses incurred by them during the ordinary course of business, the Key Managerial Personnel and Senior Management Personnel do not have any interest in our Company. The Key Managerial Personnel and Senior Management Personnel may also be deemed to be interested to the extent of any dividend payable to them and other distributions in respect of Equity Shares held in the Company, if any. Further, while some of our Key Managerial Personnel and Senior Management Personnel may hold positions as directors on boards of our Subsidiaries, these Key Managerial Personnel and Senior Management Personnel do not receive any remuneration or fee for being director of the subsidiaries/joint ventures in which they are directors.

There is no contingent or deferred compensation payable to the Key Managerial Personnel and Senior Management Personnel.

Further, there is no arrangement or understanding with the major shareholders, customers, suppliers or others, pursuant to which any Key Managerial Personnel and Senior Management Personnel was selected as Key Managerial Personnel and Senior Management Personnel.

None of our Key Managerial Personnel and Senior Management Personnel have availed any loan from our Company.

### Service Contracts with Key Managerial Personnel and Senior Management Personnel

No Key Managerial Personnel and Senior Management Personnel have entered into a service contract with our Company pursuant to which such Directors are entitled to any benefits upon termination of employment.

### Changes in the Key Managerial Personnel and Senior Management Personnel

The changes in the Key Managerial Personnel and Senior Management Personnel in the last three years are as follows:

Name	Designation	Date of change	Reason for change
Varun T.V.	Company Secretary and Compliance	August 31, 2023	Designated as Compliance Officer
	Officer		
Somy K.	Vice president – project planning and	July 1, 2023	Designated as Vice President – project planning
Cheruvathoor	development		and development
Dinesh A.	Vice president sales	June 26, 2023	Resigned as vice president sales
Raj Nandan	Head sales - Kerala	June 21, 2023	Appointed as Head sales- Kerala
Shilbi Joseph	General manager – operations of	November 1, 2022	Designated as general manager - operations of
	KGPL		KGPL
Raj Narayan	Chief Executive Officer	October 10, 2022	Appointed as Chief Executive Officer
Subhash K. Ouseph	Vice president - pre-owned cars	September 1, 2022	Designated as vice president - pre-owned cars
Asoka Kumar K.	Vice president sales of VMPL	July 12, 2022	Resigned as vice president sales of VMPL
Pramod Sasidharan	Senior manager operation of KCPL	June 21, 2022	Appointed as senior manager operation of KCPL
Nair			
John Verghese	Group Chief Financial Officer	April 1, 2022	Designated as Group Chief Financial Officer
Ratheesh R S Thampi	Head sales of VMPL	July 1, 2022	Designated as head sales of VMPL
Biju Jose Thomas	chief executive officer of PMMIL	January 3, 2022	Appointment as chief executive officer of PMMIL
Philip Chacko M.	Chief executive officer of the	January 7, 2022	Resignation as chief executive officer of the
	Company and PAWL	·	Company and PAWL
Alagappan P	Vice president – operation of PMMIL	January 1, 2022	Designated as vice president - operation of
			PMMIL
Sojan Chacko	Vice President- Internal Audit	November 1, 2020	Appointment as vice president- internal audit

The rate of attrition of our Key Managerial Personnel and our Senior Management is not high in comparison to the industry in which we operate. For further details, see "Risk Factor - We are highly dependent on our Key Managerial Personnel and our Senior Management Personnel for our business. The loss of or our inability to attract or retain such persons could have a material adverse effect on our business performance" on page 34.

### Payment or Benefit to Key Managerial Personnel and Senior Management Personnel of our Company

As on date of this Draft Red Herring Prospectus, no non-salary amount or benefit has been paid or given or is intended to be paid or given to any of our Company's employees including the Key Management Personnel and Senior Management Personnel within the two preceding years.

### **Employees Stock Options**

As on the date of this Draft Red Herring Prospectus, our Company has not instituted any employee stock option plan or scheme.

### OUR PROMOTERS AND PROMOTER GROUP

### **Our Promoters**

John K. Paul, Francis K. Paul and Naveen Philip are the Promoters of our Company. Our Promoters currently hold an aggregate of 41,266,875 Equity Shares, aggregating to 65.79% of the pre-Offer issued, subscribed and paid-up Equity Share capital of our Company. For details, see "Capital Structure - Details of Equity Shares held by our Directors, Key Managerial Personnel, Senior Management Personnel, Promoters and members of our Promoter Group" on page 96.



#### John K. Paul

Our Promoter, John K. Paul is the Whole-time Director of our Company. For further details in respect of his age, date of birth, personal address, educational qualifications, professional experience, positions/ posts held in the past, other directorships, special achievements, other ventures and business and financial activities, see "Our Management" on page 205.

His permanent account number is AFFPP1585F.

John K. Paul holds 13,755,625 Equity Shares in our Company.



#### Francis K. Paul

Our Promoter, Francis K. Paul, is the Whole-time Director of our Company. For further details in respect of his age, date of birth, personal address, educational qualifications, professional experience, positions/ posts held in the past, other directorships, special achievements, other ventures and business and financial activities, see "Our Management" on page 205.

His permanent account number is AFFPP1584E.

Francis K. Paul holds 13,755,625 Equity Shares in our Company.



# Naveen Philip

Our Promoter, Naveen Philip, is the Managing Director of our Company. For further details in respect of his age, date of birth, personal address, educational qualifications, professional experience, positions/ posts held in the past, other directorships, special achievements, other ventures and business and financial activities see "Our Management" on page 205.

His permanent account number is AFHPP3516N.

Naveen Philip holds 13,755,625 Equity Shares in our Company.

Our Company confirms that the permanent account numbers, bank account numbers, passport numbers, Aadhaar card numbers and driving license numbers of John K. Paul, Francis K. Paul and Naveen Philip shall be submitted to the Stock Exchanges at the time of filing of this Draft Red Herring Prospectus.

### Changes in control

There has been no change in control of our Company in the five years immediately preceding the date of this Draft Red Herring Prospectus.

### **Interests of Promoters**

Our Promoters are interested in our Company to the extent that they are promoters of our Company and to the extent of their shareholding and their relatives' shareholding in the Company and dividend payable, if any, and other distributions in respect of the Equity Shares held by them. For details, see "Capital Structure" on page 71.

Our Promoters, John K. Paul, Francis K. Paul and Naveen Philip receive payments towards repayment of unsecured interest-free borrowings provided by them to certain Subsidiaries. Our Promoters also received payments towards rent for the following properties leased by them to the Company and its Subsidiaries:

- i. Our Company has entered into a lease agreement dated July 1, 2016 with John K. Paul ("Lease Agreement I") for a term of 9 years in respect of the property leased by us for the purposes of setting up a warehouse for storage of spare parts and accessories associated with the business of our Company. Our Company is liable to pay fixed deposits and monthly rents for the leased property, with the monthly rents subject to increase by 15% every three years, as stipulated in Lease Agreement I.
- ii. Our Company has entered into a lease agreement dated September 21, 2020 with Francis K. Paul ("**Lease Agreement II**") for a term of five years starting from October 1, 2020, in respect of the property leased by us for the purposes of, *inter alia*, operating an authorised automobile service centre for Maruti vehicles, for parking of vehicles. Our Company is liable to pay fixed deposits and monthly rents for the leased property, with the monthly rents subject to increase by 15% every three years, as stipulated in Lease Agreement II.
- iii. Our Subsidiary, VMPL, has entered into a lease agreement dated June 20, 2019 with Francis K. Paul ("**Lease Agreement III**") for a term of five years starting from April 1, 2019, in respect of the property leased by VMPL for the purposes of, *inter alia*, parking of vehicles which form part of its business dealership in vehicles. VMPL is liable to pay monthly rents for the leased property, with the monthly rents subject to increase by 15% every three years, as stipulated in Lease Agreement III.
- iv. Our Subsidiary, VMPL, has entered into a lease agreement dated July 1, 2016 with Francis K. Paul ("**Lease Agreement IV**") for a term of 9 years starting from May 1, 2016, in respect of the property leased by VMPL for the purposes of, *inter alia*, operating automobile service centre. VMPL is liable to pay monthly rents for the leased property, with the monthly rents subject to increase by 15% every three years, as stipulated in Lease Agreement IV.
- v. Our Subsidiary, VMPL, has entered into a lease agreement dated October 21, 2021 with Francis K. Paul ("**Lease Agreement V**") for a term of four years starting from November 1, 2021, in respect of the property leased by VMPL for the purposes of, *inter alia*, parking vehicles which form part of its dealership in vehicles. VMPL is liable to pay fixed deposits and monthly rents for the leased property, with the monthly rents subject to increase by 15% every three years, as stipulated in Lease Agreement V.
- vi. Our Subsidiary, VMPL, has entered into a lease agreement dated September 20, 2022 with Francis K. Paul ("**Lease Agreement VI**") for a term of six years starting from September 15, 2022, in respect of the property leased by VMPL for the purposes of, *inter alia*, operating an automobile service centre. VMPL is liable to pay monthly rents for the leased property, with the monthly rents subject to increase by 15% after the first year of the lease period, as stipulated in Lease Agreement VI.
- vii. Our Subsidiary, PMMIL, has entered into a lease agreement dated December 1, 2014 with Naveen Philip ("**Lease Agreement VII**") for a term of 15 years in respect of the property leased by PMMIL for purposes of, *inter alia*, sales. PMMIL is liable to pay fixed deposits and monthly rents for the leased property, with the monthly rents subject to increase by 5% every year, as stipulated in Lease Agreement VII.
- viii. Our Subsidiary, VMPL, has entered into a lease agreement dated March 20, 2018 with Naveen Philip ("**Lease Agreement VIII**") for a term of 10 years starting from March 20, 2018, in respect of the property leased by VMPL for the purposes of, *inter alia*, constructing an automobile body building work center. VMPL is liable to pay fixed deposits and monthly rents for the leased property, with the monthly rents subject to increase by 5% every year, as stipulated in Lease Agreement VIII.
- ix. Our Subsidiary, VMPL, has entered into a lease agreement dated June 25, 2014 with Naveen Philip ("**Lease Agreement IX**") for a term of 15 years starting from December 1, 2014, in respect of the property leased by VMPL for the purposes of, *inter alia*, constructing and automobile sales and service center. VMPL is liable to pay fixed deposits and monthly rents for the leased property, with the monthly rents subject to increase by 15% every three years, as stipulated in Lease Agreement IX.
- x. Our Subsidiary, VMPL, has entered into a lease agreement dated January 9, 2014 with Naveen Philip ("**Lease Agreement X**") for a term of 15 years in respect of the property leased by VMPL for the purposes of, *inter alia*, constructing and automobile service center. VMPL is liable to pay fixed deposits and monthly rents for the leased property, with the monthly rents subject to increase by 5% every year, as stipulated in Lease Agreement X.

For details, see "Other Financial Information – Related Party Transactions" on page 311.

Our Promoters may also hold positions as directors on the board of directors of our Subsidiaries and as heads of certain business verticals. Further, our Promoters are also interested in our Company to the extent of remuneration, reimbursements and/or sitting fee received by them from our Company in their capacity as Directors. For details, see "Our Management – Payment of benefit to Directors our Company and Subsidiaries" on page 210.

Our Promoters have no interest in any property acquired by our Company in the three years preceding the date of this Draft Red Herring Prospectus or proposed to be acquired by our Company or in any transaction by our Company for acquisition of land, construction of building or supply of machinery.

Our Promoters are not interested as a member in any firm or company which has any interest in our Company. Further, no sum has been paid or agreed to be paid to our Promoters or to the firms or companies in which our Promoters are interested as a member in cash or shares or otherwise by any person, either to induce them to become or to qualify them, as directors or promoters or otherwise for services rendered by such Promoters or by such firms or companies in connection with the promotion or formation of our Company.

### Payment of benefits to our Promoters or our Promoter Group

Kuttukaran Trading Ventures, Kuttukaran Homes LLP and Rushil John, who are part of our Promoter Group, receive payments towards rent for the properties leased by them to our Company and our Subsidiary, PMMIL.

Except for the above and as stated in "Other Financial Information - Related Party Transactions" and "Our Promoters and Promoter Group –Interests of Promoters" on pages 311 and 225, respectively, there has been no payment of benefits to our Promoters or Promoter Group during the two years preceding the filing of this Draft Red Herring Prospectus nor is there any intention to pay or give any benefit to our Promoters or Promoter Group.

#### Other considerations

Pursuant to a letter dated September 28, 2023 from BanyanTree to our Promoters, BanyanTree has agreed, as a goodwill gesture to gift an amount in cash to our Promoters. The quantum of such amount will be paid from the proceeds of the Offer and will be mutually agreed between BanyanTree and our Promoters, prior to completion of the Offer.

### Material guarantees given by our Promoters to third parties with respect to Equity Shares of our Company

Our Promoters have not given any material guarantees to third parties with respect to the Equity Shares of our Company as on the date of this Draft Red Herring Prospectus.

### Companies or firms with which our Promoters have disassociated in the last three years

Except as stated below, our Promoters have not disassociated with any company or firm during the three years preceding the filing of this Draft Red Herring Prospectus.

S.No.	Name of the Promoter	Name of Company/firm	Reasons for disassociation	Date of disassociation
1.	Naveen Philip	Regiis Cars Private Limited;	Sale of investment	January 21, 2021
2.	Naveen Philip	Kartel Ventures LLP	Sale of Investment	August 8, 2021

### **Our Promoter Group**

In addition to the Promoters named above and the Subsidiaries, the following individuals and entities form a part of the Promoter Group.

### A. Natural persons who are part of the Promoter Group

Name of Promoter	Name of relative	Relationship
John K. Paul	Shalet John	Spouse
	Mary John	Sister
	Leela Philip	Sister
	Susan Varghese	Sister
	Susheela George	Sister
	Francis K. Paul	Brother
	Serah John	Child
	Elizabeth Zachariah	Child
	Paul Kuttukaran John	Child
	Rita Mathew	Spouse's sister
	Shirley Thomas	Spouse's sister
	Merina S. Mohan	Spouse's sister
	Paul Mathew	Spouse's brother
Francis K. Paul	Susan Francis	Spouse
	Mary John	Sister
	Leela Philip	Sister
	Susan Varghese	Sister
	Susheela George	Sister

Name of Promoter	Name of relative	Relationship
	John K. Paul	Brother
	Mariam Kuttukaran Francis	Child
	Paul Francis Kuttukaran	Child
	Ronnie Joseph	Spouse's brother
	Donnie Abraham	Spouse's brother
	Sonnie Joseph	Spouse's brother
Naveen Philip	Mailini Eapen	Spouse
	Leela Philip	Mother
	Nileena Koshy	Sister
	Rushil John	Child
	Mridul Eapen	Spouse's mother
	Ansuiya Eapen	Spouse's sister

### B. Entities forming part of the Promoter Group

The entities forming part of our Promoter Group are as follows:

- Auto House
- Bluetimbre Music Private Limited;
- Francis and John Family Trust;
- Francis Paul Daughters Trust;
- Francis Paul Heirs Trust;
- Francis Paul Trust;
- John Paul Daughters Trust;
- John Paul Heirs Trust;
- John Paul Trust;
- K.P. Paul Foundation;
- Kuttukaran Family Trust;
- Kuttukaran Foundation;
- Kuttukaran Homes LLP;
- Kuttukaran Mobility Services LLP;
- Kuttukaran Trading Ventures;
- Kuttukaran Trust;
- Leela Philip Family Trust;
- Memorytrain Creatives Private Limited;
- Naveen Philip Trust;
- Popular Auto Spares Private Limited;
- Regiis Insurance Brokers Private Limited;
- Saju Thomas Daughters Trust;
- Saju Thomas Heirs Trust; and
- Susheela George Family Trust.

#### **OUR GROUP COMPANIES**

In terms of the SEBI ICDR Regulations, the term 'group companies' of our Company, for the purpose of disclosure in this Draft Red Herring Prospectus, shall include:

- (i) the companies (other than the promoter entities and Subsidiaries of our Company) with which there were related party transactions as disclosed in the Restated Financial Information during any of the last three FYs, in respect of which the Restated Financial Information, as covered under the applicable standards (i.e., Ind AS 24), is included in this Draft Red Herring Prospectus; and
- (ii) such other companies as considered material by the Board pursuant to the Materiality Policy.

For the purposes of (ii) above, pursuant to the resolutions passed by our Board at its meeting held on August 14, 2023 and September 28, 2023 has adopted the Materiality Policy and has considered group companies of our Company to be such companies (other than the companies categorised under (i) above) that are a part, of the Promoter Group with which the Company has had one or more transactions in the most recent completed FY for which Restated Financial Information is being included in the Offer Documents, which exceed, individually or in aggregate, 10% of the total consolidated revenue of the Company as derived from the Restated Financial Information in the last completed FY shall be considered material.

Accordingly, based on the parameters outlined above, as on the date of this Draft Red Herring Prospectus, our Board has not identified any group companies.

### DIVIDEND POLICY

The dividend policy was adopted and approved by our Board in their meeting held on June 10, 2021 ("**Dividend Policy**"). Pursuant to the policy, the declaration and payment of dividends, if any, will be recommended by the Board and approved by the Shareholders' at their discretion, subject to the provisions of the Articles of Association, the Companies Act, 2013 and other applicable law.

In terms of the dividend policy, the dividend, if any, will depend on a number of internal and external factors, which, *inter alia*, includes:

- (a) the future expansion plans and capital requirements;
- (b) profit earned during the Financial Year;
- (c) liquidity and applicable taxes including dividend distribution tax payable by our Company;
- (d) regulatory changes;
- (e) state of economy and capital markets; and
- (f) applicable taxes.

Our Company has not paid any dividend in the Financial Years 2023, 2022 and 2021 or from April 1, 2023 till the date of this Draft Red Herring Prospectus There is no guarantee that any dividends will be declared or paid in the future. Our Company may also, from time to time, pay interim dividends. We may retain all our future earnings, if any, for use in the operations and expansion of our business. Future dividends, if any, shall depend on various factors such as our revenues, profits, cash flow, financial condition, contractual restrictions, and capital requirements of our Company. Additionally, our ability to pay dividends may be impacted by a number of factors, including restrictive covenants under the loans or financing arrangements our Company is currently availing or may enter to finance our fund requirements for our business activities. For details, see "Restated Financial Information" and "Risk Factors - Our ability to pay dividends in the future will depend on our financial condition, results of operations, cash flows, capital requirements, capital expenditures and restrictive covenants of our financing arrangements" and "Financial Indebtedness" on pages 231, 52 and 337, respectively.

# SECTION V: FINANCIAL INFORMATION RESTATED FINANCIAL INFORMATION

(The remainder of this page has intentionally been left blank)

# INDEPENDENT AUDITOR'S EXAMINATION REPORT ON RESTATED CONSOLIDATED FINANCIAL INFORMATION

To
The Board of Directors
Popular Vehicles and Services Limited
Kuttukaran Centre,
Mamangalam,
Cochin 682 025

Dear Sirs,

- 1. We B S R & Associates LLP, Chartered Accountants ("we" or "us" or "B S R") have examined the attached restated consolidated financial information of Popular Vehicles and Services Limited (the "Company" or the "Issuer") and its subsidiaries (the Company and its subsidiaries together referred to as the "Group"), comprising the restated consolidated balance sheet as at 31 March 2023, 31 March 2022 and 31 March 2021, the restated consolidated statements of profit and loss (including other comprehensive income), the restated consolidated statement of changes in equity, the restated consolidated statement of cash flows for the years ended 31 March 2023, 31 March 2022 and 31 March 2021, the summary statement of significant accounting policies, the statement of adjustments to restated consolidated financial information and the notes to the restated consolidated financial information (collectively, the "Restated Consolidated Financial Information"), as approved by the Board of Directors of the Company at their meeting held on 28 September 2023 for the purpose of inclusion in the draft red herring prospectus ("DRHP") prepared by the Company in connection with its proposed initial public offer of equity shares ("IPO") prepared in terms of the requirements of:
  - a) Section 26 of Part I of Chapter III of the Companies Act, 2013 (the "Act");
  - b) The Securities and Exchange Board of India (Issue of Capital and Disclosure Requirements) Regulations, 2018, as amended ("ICDR Regulations"); and
  - c) The Guidance Note on Reports in Company Prospectuses (Revised 2019) issued by the Institute of Chartered Accountants of India ("ICAI"), as amended from time to time (the "Guidance Note").
- 2. The Company's Board of Directors is responsible for the preparation of the Restated Consolidated Financial Information for the purpose of inclusion in the DRHP to be filed with Securities and Exchange Board of India, the relevant stock exchanges where the equity shares of the Company are proposed to be listed and Registrar of Companies, Kerala situated at Ernakulam in connection with the proposed IPO. The Restated Consolidated Financial Information have been prepared by the management of the Company on the basis of preparation stated in Note 2 of Annexure V to the Restated Consolidated Financial Information.

The responsibility of respective Board of Directors of the companies included in the Group includes designing, implementing and maintaining adequate internal control relevant to the preparation and presentation of the Restated Consolidated Financial Information. The respective Board of Directors are also responsible for identifying and ensuring that the Group complies with the Act, ICDR Regulations and the Guidance Note.

- 3. We have examined such Restated Consolidated Financial Information taking into consideration:
  - a) The terms of reference and terms of our engagement agreed upon with you in accordance with our engagement letter dated 28 July 2023 in connection with the proposed IPO of equity shares of the Company;
  - b) The Guidance Note. The Guidance Note also requires that we comply with the ethical requirements of the Code of Ethics issued by the ICAI;
  - c) Concepts of test checks and materiality to obtain reasonable assurance based on verification of evidence supporting the Restated Consolidated Financial Information; and
  - d) The requirements of Section 26 of the Act, the ICDR Regulations.

Our work was performed solely to assist you in meeting your responsibilities in relation to your compliance with the Act, the ICDR Regulations and the Guidance Note in connection with the IPO.

- 4. These Restated Consolidated Financial Information have been compiled by the Company's management from the audited consolidated financial statements of the Group as at and for the year ended 31 March 2023, 31 March 2022 and 31 March 2021 prepared in accordance with the Indian Accounting Standards (referred to as "Ind AS") as prescribed under Section 133 of the Act read with Companies (Indian Accounting Standards) Rules 2015, as amended, and other accounting principles generally accepted in India (the "consolidated financial statements"), which have been approved by the Board of Directors at their meeting held on 20 June 2023, 14 June 2022 and 1 July 2021 respectively.
- 5. For the purpose of our examination, we have relied on auditor's report issued by us dated 20 June 2023, 14 June 2022 and 1 July 2021 respectively on the consolidated financial statements of the Group as at and for the year ended 31 March 2023, 31 March 2022 and 31 March 2021 respectively as referred in Paragraph 4 above.

The auditor's report on the consolidated financial statements of the Group as at and for the year ended 31 March 2021 included the following Emphasis of Matter paragraph (as referred in Annexure VII of the Restated Consolidated Financial Information):

### Emphasis of Matter:

"As more fully described in Note 39 to the audited consolidated financial statements, the extent to which the COVID-19 pandemic will have impact on the Company's financial performance is dependent on future developments, which are highly uncertain.

Our opinion is not modified in respect of this matter."

- 6. As indicated in our audit reports referred above:
  - a) we did not audit the financial statements of eight subsidiaries included in the Group as of and for the year ended 31 March 2023, six subsidiaries included in the Group as of and for the year ended 31 March 2022 and seven subsidiaries included in the Group as of and for the year ended 31 March 2021 whose share of total assets, total revenues and net cash inflows / (outflows), before consolidation adjustments, included in the consolidated financial statements, for the relevant years is tabulated below, which have been audited by other auditors as mentioned in Appendix I, and whose reports have been furnished to us by the Company's management and our opinion on the consolidated financial statements, in so far as it relates to the amounts and disclosures included in respect of these components, is based solely on the reports of the other auditors:

(Rs in million)

Particulars	As at/ for the year ended 31 March 2023	As at/ for the year ended 31 March 2022	As at/ for the year ended 31 March 2021
Total assets	7,557.54	5,342.74	5,087.29
Total revenue	22,558.79	16,190.07	12,163.43
Net cash inflows / (outflows)	20.61	(65.66)	(36.45)

Our opinion on the consolidated financial statements is not modified in respect of the matters above.

These other auditors of the subsidiaries, as mentioned in Appendix II, have examined the restated standalone financial information of respective entities included in the Restated Consolidated Financial Information for the respective years and have confirmed that the restated standalone financial information of respective entities:

- a) have been prepared after incorporating adjustments for the changes in accounting policies, material errors and regrouping/reclassifications retrospectively in the financial year ended 31 March 2022 and 31 March 2021 to reflect the same accounting treatment as per the accounting policies and grouping/classifications followed as at and for the year ended 31 March 2023;
- b) does not contain any qualifications requiring adjustments. Moreover, those qualifications in the Companies (Auditor's Report) Order, 2020 and 2016 issued by the Central Government of India in terms of sub section (11) of section 143 of the Act, which do not require any corrective adjustments in the Restated Consolidated Financial Information have been disclosed in Annexure VII to the Restated Consolidated Financial Information; and
- c) have been prepared in accordance with the Act, ICDR Regulations and the Guidance Note.
- 7. Based on our examination and according to the information and explanations given to us and also as per the reliance placed on the examination report submitted by the other auditors for the respective years, we report that the Restated Consolidated Financial Information:
  - a) have been prepared after incorporating adjustments for the changes in accounting policies, material errors and regrouping/reclassifications retrospectively in the financial years ended 31 March 2022 and 31 March 2021 to reflect the same accounting treatment as per the accounting policies and grouping/classifications followed as at and for the year ended 31 March 2023;
  - b) does not contain any qualifications requiring adjustments to the Restated Consolidated Financial Information. Moreover, those qualifications in the Companies (Auditor's Report) Order, 2020 and 2016 issued by the Central Government of India in terms of sub section (11) of section 143 of the Act, which do not require any corrective adjustments in the Restated Consolidated Financial Information have been disclosed in Annexure VII to the Restated Consolidated Financial Information; and
  - c) have been prepared in accordance with the Act, ICDR Regulations and the Guidance Note.
- 8. We have not audited any financial statements of the Group as of any date or for any period subsequent to 31 March 2023. Accordingly, we express no opinion on the financial position, results of operations, cash flows and statement of changes in equity of the Group as of any date or for any period subsequent to 31 March 2023.

- 9. The Restated Consolidated Financial Information do not reflect the effects of events that occurred subsequent to the respective dates of the reports on the audited consolidated financial statements mentioned in paragraph 4 above.
- 10. This report should not in any way be construed as a reissuance or re-dating of any of the previous audit reports issued by us, nor should this report be construed as a new opinion on any of the financial statements referred to herein.
- 11. We have no responsibility to update our report for events and circumstances occurring after the date of the report.
- 12. Our report is intended solely for use of the Board of Directors for inclusion in the DRHP to be filed with Securities and Exchange Board of India and the stock exchanges where the equity shares of the company are proposed to be listed and the Registrar of Companies, Kerala, in connection with the proposed IPO. Our report should not be used, referred to, or distributed for any other purpose except with our prior consent in writing. Accordingly, we do not accept or assume any liability or any duty of care for any other purpose or to any other person to whom this report is shown or into whose hands it may come without our prior consent in writing.

# for B S R & Associates LLP

Chartered Accountants

ICAI Firm's Registration No: 116231W/W-100024

### **Baby Paul**

Partner

Membership No: 218255

UDIN: 23218255BGXTLD6239

Date: 28 September 2023

Place: Kochi

Appendix I
i) List of subsidiaries of Popular Vehicles and Services Limited

Si.	Name of the entity	Relationship	Country of
No			Incorporation
1	Popular Mega Motors (India) Private Limited	Subsidiary	India
2	Popular Auto Dealers Private Limited	Subsidiary	India
3	Popular Auto Works Private Limited	Subsidiary	India
4	Kuttukaran Cars Private Limited	Subsidiary	India
5	Keracon Equipments Private Limited (w.e.f. 1 February 2023)	Subsidiary	India
6	Avita Insurance Broking LLP (till 29 October 2021)	Subsidiary	India
7	Kuttukaran Green Private Limited	Subsidiary	India
8	Vision Motors Private Limited	Step-down subsidiary	India
9	Prabal Motors Private Limited (w.e.f. 1 February 2023)	Step-down subsidiary	India

# ii) Details of entities for the years not audited by us and name of the auditor for the respective year

Name of the entity	Name of Auditors	Year of their Audit
Popular Mega Motors (India) Private Limited	P S D Y and Associates	31 March 2023 31 March 2022 31 March 2021
Popular Auto Dealers Private Limited	A.S Narayanamoorthy *	31 March 2023 31 March 2022 31 March 2021
Popular Auto Works Private Limited	A.S Narayanamoorthy *	31 March 2023 31 March 2022 31 March 2021
Kuttukaran Cars Private Limited	R G N Price & Co	31 March 2023 31 March 2022 31 March 2021
Vision Motors Private Limited	P S D Y and Associates	31 March 2023 31 March 2022 31 March 2021
Avita Insurance Broking LLP	R G N Price & Co	31 March 2021
Keracon Equipments Private Limited	R G N Price & Co	31 March 2023
Prabal Motors Private Limited	R G N Price & Co	31 March 2023
Kuttukaran Green Private Limited	R G N Price & Co	31 March 2023 31 March 2022 31 March 2021

<sup>\*</sup> As informed to us by the management, the auditor does not hold a valid peer review certificate as issued by the 'Peer Review Board' of the Institute of Chartered Accountants of India'.

# Appendix II

# ii) Details of subsidiaries where the examination report is issued by other auditors and relied by us

Name of the entity	Name of Auditors
Popular Mega Motors (India) Private Limited	R G N Price & Co
Popular Auto Dealers Private Limited	R G N Price & Co
Popular Auto Works Private Limited	R G N Price & Co
Kuttukaran Cars Private Limited	R G N Price & Co
Vision Motors Private Limited	R G N Price & Co
Avita Insurance Broking LLP	R G N Price & Co
Keracon Equipments Private Limited	R G N Price & Co
Prabal Motors Private Limited	R G N Price & Co
Kuttukaran Green Private Limited	R G N Price & Co

# **Annexure I - Restated Consolidated Balance Sheet**

(All amounts are in Indian Rupees in millions, unless otherwise stated)

	Notes	As at 31 March 2023	As at 31 March 2022	As at 31 March 2021
Assets		31 Watch 2023	31 Watch 2022	31 Whatch 2021
Non-current assets				
Property, plant and equipment	1	2,935.35	2,464.05	2,244.20
Capital work-in-progress	1	77.26	123.28	173.09
Right-of-use assets	30	3,479.87	3,129.94	2,329.47
Goodwill	2	115.47	11.80	11.80
Other intangible assets	2	182.28	39.05	49.87
Intangible assets under development	2	2.42	-	-
Financial assets				
Investments	3	57.69	44.31	49.21
Other financial assets	4	379.17	329.37	277.57
Deferred tax assets (net)	24	161.22	157.69	177.84
Other tax assets (net)	24	97.60	85.46	67.73
Other non-current assets	5 _	193.26	176.90	143.19
Total non-current assets		7,681.59	6,561.85	5,523.97
Current assets				
Inventories	6	4,349.47	3,620.38	3,116.83
Financial assets				
Investments	3	2.24	15.89	-
Trade receivables	7	2,237.84	1,766.01	1,607.27
Cash and cash equivalents	8	238.25	183.96	555.08
Bank balances other than cash and cash equivalents	9	43.35	19.56	38.92
Other financial assets	4	44.73	58.93	46.36
Other current assets	5	424.91	390.88	285.51
Total current assets		7,340.79	6,055.61	5,649.97
Assets classified as held for sale	34	15.42	15.42	15.42
Total assets	-	15,037.80	12,632.88	11,189.36
Equity and liabilities				
Equity				
Equity share capital	10	125.44	125.44	125.44
Other equity	<u>-</u>	3,305.00	2,673.42	2,334.58
Total equity		3,430.44	2,798.86	2,460.02
Liabilities				
Non-current liabilities Financial liabilities				
Borrowings	11	911.32	880.55	893.29
Lease liabilities	30	3,998.02	3,570.07	2,665.08
Provisions	13	59.43	62.79	48.19
Non-current tax liabilities (net)	24	2.46	1.05	2.09
Other non-current liabilities	14	<u>-</u>	97.14	204.48
Total non-current liabilities		4,971.23	4,611.60	3,813.13
Current liabilities Financial liabilities				
Borrowings	11	4,138.74	2,838.55	2,637.13
Lease liabilities	30	335.39	269.94	304.35
Trade payables	15			
- Total outstanding dues of micro and small enterprises		45.80	27.67	1.94
- Total outstanding dues of creditors other than micro and small enterprises		861.94	840.63	661.49
Other financial liabilities	12	228.00	164.16	156.90
Other current liabilities	14	981.27	1,054.34	1,114.76
Provisions	13	32.70	27.13	36.49
Current tax liabilities (net)	24	12.29	<u>-</u>	3.15
Total current liabilities		6,636.13	5,222.42	4,916.21
Total equity and liabilities		15,037.80	12,632.88	11,189.36
	_			

The above Annexure should be read with the basis of preparation and significant accounting policies appearing in Annexure V, Notes to the restated consolidated financial information appearing in Annexure VII.

As per our examination report of even date attached.

for BSR & Associates LLP

Chartered Accountants

Firm registration number: 116231W/W-100024

*for* and on behalf of the Board of Directors of **Popular Vehicles and Services Limited** CIN:U50102KL1983PLC003741

Baby PaulNaveen PhilipFrancis K PaulRaj NarayanPartnerManaging DirectorWhole Time DirectorChief Executive OfficerMembership No.: 218255DIN: 00018827DIN: 00018825

Kochi 28 September 2023

> **John Verghese** Chief Financial Officer

Varun T V Company Secretary Membership no. 22044

Kochi 28 September 2023 (All amounts are in Indian Rupees in millions, unless otherwise stated)

	Notes	Year ended 31 March 2023	Year ended 31 March 2022	Year ended 31 March 2021
Income		40.750.00	24 (50 50	20.025.25
Revenue from operations	16	48,750.02	34,658.79	28,935.25
Other income  Total income	17	176.26 <b>48,926.28</b>	183.20 34,841.99	257.27 29,192.52
1 otai income		40,920.20	34,041.99	29,192.52
Expenses				
Purchases of stock-in-trade	18	41,751.51	29,671.24	24,573.83
Changes in inventories of stock-in-trade	19	(325.52)	(503.55)	(243.55)
Employee benefits expenses	20	3,082.06	2,420.12	2,035.07
Finance costs	21	705.34	608.60	551.10
Depreciation and amortisation	22	794.45	692.57	724.91
Impairment loss on financial assets and contract assets	29	30.53	9.42	24.76
Other expenses	23	2,039.24	1,458.13	1,053.88
Total expenses		48,077.61	34,356.53	28,720.00
Profit before tax	_	848.67	485.46	472.52
Tax expense	24			
Current tax		240.10	129.42	99.86
Deferred tax (credit) / charge		(32.17)	19.35	48.11
Total tax expense		207.93	148.77	147.97
Profit for the year	_	640.74	336.69	324.55
Other comprehensive income  Items that will not be reclassified subsequently to profit or loss  Remeasurement of net defined benefit plan (loss) / income  Income tax (credit) / charge relating to the above  Other comprehensive (loss) / income for the year, net of income tax	_	(12.47) 3.31 (9.16)	2.94 (0.79) <b>2.15</b>	9.09 (1.34) 7.75
	_	631.58	338.84	332.30
Total comprehensive income for the year	_	031.30	330.04	332.30
Profit attributable to: Owners of the company Non-controlling interest		640.74	336.69	324.55
Profit for the year	_	640.74	336.69	324.55
Other comprehensive (loss) / income attributable to:		(0.16)	2.15	7.75
Owners of the company		(9.16)	2.15	7.75
Non-controlling interest	_		<del>-</del> -	<u> </u>
Other comprehensive (loss) / income for the year, net of income tax	_	(9.16)	2.15	7.75
Total comprehensive income attributable to:  Owners of the company  Non-controlling interest		631.58	338.84	332.30
Non-controlling interest	_	631.58	338.84	332.30
	<del>-</del>	031.30	330.04	332.30
Earnings per share (equity share of face value of Rs. 2 each)	26			
Basic (in INR)		10.22	5.37	5.17
Diluted (in INR)		10.22	5.37	5.17
2 110000 (III II 111)		10.22	3.31	J.1 /

The above Annexure should be read with the basis of preparation and significant accounting policies appearing in Annexure V, Notes to the Restated consolidated financial information appearing in Annexure VI and Statement of adjustments to the restated consolidated financial information appearing in Annexure VII.

As per our examination report of even date attached.

for BSR & Associates LLP

Chartered Accountants

Firm registration number: 116231W/ W-100024

for and on behalf of the Board of Directors of **Popular Vehicles and Services Limited** 

CIN:U50102KL1983PLC003741

**Baby Paul**Partner

Membership No.: 218255

Kochi

28 September 2023

Naveen Philip
Managing Director
DIN: 00018827

Francis K Paul Whole Time Director DIN: 00018825

Raj Narayan Chief Executive Officer

**John Verghese** Chief Financial Officer Varun T V Company Secretary Membership no. 22044

Kochi 28 September 2023

# **Annexure III - Restated Consolidated Statement of Changes in Equity**

(All amounts are in Indian Rupees in millions, unless otherwise stated)

# A. Equity share capital

Particulars	Note	Equity shares (in millions)	Amount
Balance as at 1 April 2020		12.54	125.44
Share issued during the year	10	-	-
Balance as at 31 March 2021		12.54	125.44
Share issued during the year	10	-	-
Balance as at 31 March 2022		12.54	125.44
Share issued during the year	10		
Balance as at 31 March 2023	_	12.54	125.44

**B** Other equity

Particulars		Reserves and surplus					
	Securities				Retained	Items of other comprehensive income	Total other equity attributable to equity owners of the Company
	premium	General reserve	Other reserves	Capital reserve	earnings	Remeasurement of net defined benefit liability/ (asset), net of tax	
Balance as at 1 April 2020	636.68	43.41	(16.82)	21.75	1,317.26	-	2,002.28
Total comprehensive income for the year							
Profit for the year	-	-	-	-	324.55	-	324.55
Other comprehensive income, net of tax	-	-	-	-	-	7.75	7.75
Total comprehensive income	-	-	-	-	324.55	7.75	332.30
Transferred to retained earnings	-	-	-	-	7.75	(7.75)	-
Balance as at 31 March 2021	636.68	43.41	(16.82)	21.75	1,649.56	-	2,334.58
Balance as at 1 April 2021	636.68	43.41	(16.82)	21.75	1,649.56	-	2,334.58
Total comprehensive income for the year							
Profit for the year	-	-	-	-	336.69	-	336.69
Other comprehensive loss, net of tax	-	-	-	-	-	2.15	2.15
Total comprehensive income	-	-	-	-	336.69	2.15	338.84
Transferred to retained earnings	-	-	-	-	2.15	(2.15)	-
Balance as at 31 March 2022	636.68	43.41	(16.82)	21.75	1,988.40	-	2,673.42
Balance as at 1 April 2022	636.68	43.41	(16.82)	21.75	1,988.40	-	2,673.42
Total comprehensive income for the year							
Profit for the year	-	-	-	-	640.74	-	640.74
Other comprehensive loss, net of tax	-	-	-	-	-	(9.16)	(9.16)
Total comprehensive income	-	-	-	-	640.74	(9.16)	631.58
Transferred to retained earnings	-	_	-	-	(9.16)	9.16	-
Balance as at 31 March 2023	636.68	43.41	(16.82)	21.75	2,619.98	-	3,305.00

# The description of the nature and purpose of each reserve within equity is as follows:

# a) Securities premium

Securities premium is used to record the premium received on issue of shares. It is utilised in accordance with the provisions of the Companies Act, 2013.

# b) General reserve

General reserve is used from time to time to transfer profits from retained earnings for appropriate purposes.

# c) Other reserve

This reserve represents the difference between the value of net asset acquired and the consideration paid on account of acquisition of minority interests.

# d) Capital reserve

This reserve represents the difference between the value of net asset transferred from the Group and the consideration received on account of scheme of demerger.

# e) Retained earnings

This represents the profits / losses of the Group earned till date, net of appropriations.

# f) Remeasurement of net defined benefit liability/ (asset)

Remeasurement of net defined benefit liability (asset) comprises actuarial gains and losses and return on plan assets (excluding interest income).

The above Annexure should be read with the basis of preparation and significant accounting policies appearing in Annexure V, Notes to the restated consolidated financial Information appearing in Annexure VII.

As per our examination report of even date attached.

for BSR & Associates LLP

Chartered Accountants

Firm registration number: 116231W/W-100024

for and on behalf of the Board of Directors of **Popular Vehicles and Services Limited** CIN:U50102KL1983PLC003741

**Baby Paul** 

Partner
Membership No.: 218255

Kochi

28 September 2023

Naveen Philip
Managing Director
DIN: 00018827

Francis K Paul
Whole Time Director
DIN: 00018825

**Raj Narayan**Chief Executive Officer

John Verghese Chief Financial Officer

Varun T V Company Secretary Membership no. 22044

Kochi

28 September 2023

# Annexure IV - Restated Consolidated Statement of Cash Flows

(All amounts are in Indian Rupees in millions, unless otherwise stated)

Part		Year ended 31 March 2023	Year ended 31 March 2022	Year ended 31 March 2021
Adjustments:         Finance costs         705.34         618.60         551.10           Finance costs         709.45         692.57         724.91           Imposiment loss on financial assets and contract assets         30.53         9.42         24.76           Liabilities' provisions no longer required writen back         (66.40)         (60.01)         (56.67)           Incerts income         (19.93)         31.98         (26.13)           Gain on derecognition of right-of-use assets         (36.21)         (0.78)         (28.10)           Net gain on financial assets measured at fair value through profit and loss         (0.64)         (6.89)         (19.24)           Net gain on sile of property. plant and equipment (net)         11.24         (8.20)         (20.77)           Operating cash flow before working capital changes         32.67.95         1,683.37         1,582.06           Increase in trade receivables         (39.44)         (168.16)         (34.32)           Increase) in trade receivables         (39.44)         (36.11)         (68.16)         (43.12)           Increase) in trade receivables         (30.04)         (236.19)         649.20         (242.10)           Increase) in trade receivables         (30.04)         (236.19)         69.12         642.10         649.10	Cash flows from operating activities			
Finance costs         795.34         608.60         551.10           Depreciation and amortisation         794.45         692.57         724.91           Impairment loss on financial assets and contract assets         30.53         9.42         24.76           Liabilities/ provisions no longer required written back         (66.40)         (60.00)         36.67           Interest income         (19.03)         31.98         22.613           Rent concession received         -         (34.82)         (70.35)           Gain on derecognition of right-of-use assets         (36.21)         (0.78)         (28.10)           Loss (gain) on sale of property, plant and equipment (net)         11.24         (8.20)         (20.74)           Loss (gain) on sale of property, plant and equipment (net)         11.24         (8.20)         (20.74)           Loss (gain) on sale of property, plant and equipment (net)         (325.52)         (503.55)         (243.55)           Increase in trade receivables         (30.40)         (235.52)         (503.55)         (243.55)           Increase in inventories         (394.47)         (168.61)         (431.12)           (Increase) in trade receivables         (30.04)         (235.52)         (503.55)         (643.12)           (Increase) in trade receivables	Profit before tax	848.67	485.46	472.52
Depreciation and amortisation   794.45   692.57   724.91   Impairment loss on financial assets and contract assets   30.53   9.42   24.76   16.66.670   16.66.67	Adjustments:			
Impairment loss on financial assets and contract assets   30.53   9.42   24.76     Itabilities/ provisions no longer required written back   (66.40)   (66.00)   (56.67)     Interest income   (19.03)   (31.98)   (26.13)     Rent concession received   - (34.82)   (70.35)     Gain on derecognition of right-of-use assets   (36.21)   (0.78)   (28.10)     Net gain on financial assets measured at fair value through profit and loss   (0.64)   (6.89)   (19.24)     Loss' (gain) on sale of property, plant and equipment (net)   11.24   (8.20)   (20.74)     Operating capital movements   (30.41)   (168.16)   (543.12)     Increase in inventories   (33.47)   (168.16)   (543.12)     Increase in inventories   (39.47)   (168.16)   (543.12)     Increase in inventories   (39.47)   (168.16)   (543.12)     Increase in leads and other financial assets and other assets   (30.04)   (236.19)   (60.40)     Checrease) / decrease in leabilities and provisions   (175.76)   (10.79)   (423.10)     Income taxes (paid) / refund, net   (25.32.33)   (151.34)   (48.26)   (47.53)     Income taxes (paid) / refund, net   (39.47)   (168.16)   (41.02)   (47.53)     Cash (acquisition) of investments (net)   (9.91)   (4.10)   (81.85)     Interest received   (9.91)   (4.10)   (81.85)     Acquisition of property, plant and equipment   (36.02)   (47.85.7)   (27.341)     Acquisition of intangible assets including intangible assets under development   (36.80)   (47.85.7)   (20.87)     Proceeds from sale of property, plant and equipment   (36.80)   (32.47)   (20.87)     Acquisition of intangible assets including intangible assets under development   (36.80)   (32.60)   (41.84)   (66.50)     Cash and costs paid in investing activities (B)   (796.20)   (41.84)   (66.50)     Cash one from financing activities   (36.34)   (32.25)   (36.43)   (32.25)   (36.45)   (36.80)   (36.8	Finance costs	705.34	608.60	551.10
Labilities   provisions no longer required written back   (66.40)   (60.01)   (31.98)   (26.03	Depreciation and amortisation	794.45	692.57	724.91
Rent concession received	Impairment loss on financial assets and contract assets	30.53	9.42	24.76
Rent concession received	Liabilities/ provisions no longer required written back	(66.40)	(60.01)	(56.67)
Gain on derecognition of right-of-use assets         (36.21)         (0.78)         (28.10)           Net gain on financial assets measured at fair value through profit and loss         (0.64)         (6.89)         (19.24)           Loss/ (gain) on sale of property, plant and equipment (net)         11.24         (8.20)         (20.74)           Operating cash flow before working capital changes         2,267.95         1,653.37         1,552.06           Working capital movements:         1         1,653.37         1,552.06           Increase in indomovements:         (394.47)         (168.16)         (543.12)           (Increase) / decrease in loans and other financial assets and other assets         (30.04)         (236.19)         604.90           (Decrease) / increase in loans and provisions         (175.76)         102.79         (423.10)           Cash generated from operations         1,342.16         848.26         947.19           Income taxes (paid) / refund, net         (255.23)         (151.34)         4.55           Net cash generated from operating activities (A)         1,088.93         666.92         951.74           Cash flows from investing activities         1,088.93         169.59         951.74           Cash flows from investing activities         1,09         (4.10)         81.85 <t< td=""><td>Interest income</td><td>(19.03)</td><td>(31.98)</td><td>(26.13)</td></t<>	Interest income	(19.03)	(31.98)	(26.13)
Net gain on financial assets measured at fair value through profit and loss         (0.64)         (6.89)         (19.24)           Loss (gain) on sale of property, plant and equipment (net)         11.24         (8.20)         (20.74)           Operating cash flow before working capital changes         2267.95         1,653.37         1,552.06           Working capital movements:         1         1         1         1         2         1,633.37         1,552.06           Increase in inventories         (325.52)         (503.55)         (243.15)         1	Rent concession received	-	(34.82)	(70.35)
Coss' (gain) on sale of property, plant and equipment (net)   11.24   (8.20)   (20.74)     Operating cash flow before working capital changes   1,552.06     Working capital movements:     1,552.06     Working capital movements:   (325.52)   (503.55)   (243.55)     Increase in inventories   (325.52)   (503.55)   (243.55)     Increase in trade receivables   (394.47)   (168.16)   (543.12)     (Increase) / decrease in loans and other financial assets and other assets   (30.04)   (236.19)   (604.09)     (Decrease) / increase in liabilities and provisions   (175.76)   102.79   (423.10)     (Cosh generated from operatins   (253.23)   (151.34)   (4.55)     (Decrease) / increase in tabilities and provisions   (233.23)   (151.34)   (4.55)     (Decrease) / increase in reading activities (A)   (283.23)   (191.34)   (4.55)     (Decrease) / increase in reading activities (A)   (283.23)   (283.23)   (283.23)   (283.23)     (Decrease) / increase in reading activities (A)   (283.23)   (283.23)   (283.23)   (283.23)     (Decrease) / increase in liabilities and provisions   (283.23)   (283.23)   (283.23)   (283.23)     (Decrease) / increase in liabilities and provisions   (283.23)   (28		(36.21)	(0.78)	(28.10)
Operating cash flow before working capital changes         2,267.95         1,653.37         1,552.06           Working capital movements:         Increase in inventories         (325.52)         (503.55)         (243.55)           Increase in inventories         (394.47)         (168.16)         (543.12)           (Increase) / decrease in loans and other financial assets and other assets         (30.04)         (236.19)         604.90           (Decrease) / increase in liabilities and provisions         (175.76)         102.79         (423.10)           (Decrease) / increase in liabilities and provisions         (175.76)         102.79         (423.10)           (Cash generated from operations         (1,342.16)         848.26         947.19           Income taxes (paid) / refund, net         (253.23)         (151.34)         4.55           Net cash generated from operating activities (A)         1,088.93         696.92         951.74           Cash flows from investing activities (A)         0.91         (4.10)         81.85           Interest received         19.03         31.98         15.68           Acquisition of intengible assets including intangible assets under development         (540.20)         (478.57)         (273.41)           Acquisition of intangible assets including intangible assets under development	Net gain on financial assets measured at fair value through profit and loss	(0.64)	(6.89)	(19.24)
Working capital movements:         (325.52)         (503.55)         (243.55)           Increase in inventories         (394.47)         (168.16)         (543.12)           (Increase) receivables         (30.04)         (236.19)         604.90           (Increase) / decrease in loans and other financial assets and other assets         (30.04)         (236.19)         604.90           (Decrease) / increase in liabilities and provisions         (175.76)         102.79         (423.10)           Cash generated from operating         1,342.16         848.26         947.19           Income taxes (paid) / refund, net         (255.23)         (151.34)         4.55           Net cash generated from operating activities (A)         1,088.93         696.92         951.74           Cash flows from investing activities (A)         0.91         (4.10)         81.85           Net cash generated from operating activities (B)         0.91         (4.10)         81.85           Interest received         19.03         31.98         15.68           Acquisition of intergible assets including intangible assets under development         (540.20)         (478.57)         (273.41)           Acquisition of intangible assets including intangible assets under development         (26.86)         (2.47)         (20.87)	Loss/ (gain) on sale of property, plant and equipment (net)	11.24	(8.20)	(20.74)
Increase in inventories   (325.52)   (503.55)   (243.55)     Increase in trade receivables   (39.447)   (168.16)   (543.12)     Increase in trade receivables   (30.04)   (236.19)   (604.90)     Increase in loans and other financial assets and other assets   (30.04)   (236.19)   (604.90)     Increase in liabilities and provisions   (175.76)   102.79   (423.10)     Cash generated from operations   (1342.16   848.26   947.19     Income taxes (paid) / refund, net   (253.23)   (151.34)   4.55     Net cash generated from operating activities (A)   (1,088.93   696.92   951.74     Cash flows from investing activities   (253.23)   (151.34)   4.55     Net cash generated from operating activities (A)   (1,088.93   696.92   951.74     Cash flows from investing activities   (4.10)   81.85     Interest received   (1,09.03   31.98   15.68     Acquisition of investments (net)   (4.10)   81.85     Interest received   (19.03   31.98   15.68     Acquisition of property, plant and equipment   (540.20)   (478.57)   (273.41)     Acquisition of intangible assets including intangible assets under development   (540.20)   (478.57)   (273.41)     Acquisition of subsidiary net of cash   (26.86)   (2.47)   (20.87)     Proceeds from sale of property, plant and equipment   (26.86)   (2.47)   (20.87)     Acquisition of subsidiary net of cash   (285.84)       Net cash used in investing activities (B)   (796.20)   (413.84)   (66.50)     Cash flows from financing activities (B)   (796.20)   (413.84)   (66.50)     Cash flows from financing activities (B)   (277.86)     Cong-term borrowings availed   (19.04)   (19.46)     Cong-term borrowings availed   (19.04)   (19.04)	Operating cash flow before working capital changes	2,267.95	1,653.37	1,552.06
Increase in trade receivables   394.47   (168.16)   (543.12)     (Increase) / (decrease in loans and other financial assets and other assets   30.04   (236.19)   604.90     (Decrease) / increase in liabilities and provisions   (175.76)   102.79   (423.10)     (Cash generated from operations   1,342.16   848.26   947.19     Income taxes (paid) / refund, net   (253.23)   (151.34)   4.55     Net cash generated from operating activities (A)   (258.23)   (151.34)   4.55     Net cash generated from operating activities   (253.23)   (151.34)   4.55     Net cash generated from operating activities   (253.23)   (151.34)   4.55     Net cash generated from operating activities   (253.23)   (151.34)   4.55     Net cash generated from operating activities   (253.23)   (151.34)   4.55     Net cash generated from operating activities   (268.60)   (247.00)   (418.57)   (273.41)     Net cash used in investing activities (B)   (26.86)   (24.70)   (20.87)     Proceeds from sale of property, plant and equipment   (26.86)   (24.70)   (20.87)     Net cash used in investing activities (B)   (285.84)   -	Working capital movements:			
(Increase) / decrease in loans and other financial assets and other assets         (30.04)         (236.19)         604.90           (Decrease) / increase in liabilities and provisions         (175.76)         102.79         (423.10)           Cash generated from operations         1,342.16         848.26         947.19           Income taxes (paid) / refund, net         (253.23)         (151.34)         4.55           Net cash generated from operating activities         368.29         951.74           Cash flows from investing activities         31.08         366.92         951.74           Cash flows from investing activities         19.03         31.98         15.68           Sale / (acquisition) of investments (net)         19.03         31.98         15.68           Interest received         19.03         31.98         15.68           Acquisition of property, plant and equipment         (540.20)         (478.57)         (273.41)           Acquisition of property, plant and equipment         36.76         39.32         130.25           Acquisition of subsidiary net of cash         (285.84)         -         -           Net cash used in investing activities (B)         (796.20)         (413.84)         (66.50)           Cash flows from financing activities         (332.46)         (286.70)	Increase in inventories	(325.52)	(503.55)	(243.55)
Cbeerease / increase in liabilities and provisions         (175.76)         102.79         (423.10)           Cash generated from operations         1,342.16         848.26         947.19           Income taxes (paid) / refund, net         (253.23)         (151.34)         4.55           Net cash generated from operating activities (A)         1,088.93         696.92         951.74           Cash flows from investing activities         8         3         696.92         951.74           Cash flows from investing activities         0.91         (4.10)         81.85           Sale / (acquisition) of investments (net)         0.91         (4.10)         81.85           Interest received         19.03         31.98         15.68           Acquisition of property, plant and equipment         (540.20)         (478.57)         (273.41)           Acquisition of intangible assets including intangible assets under development         (26.86)         (2.47)         (20.87)           Proceeds from sale of property, plant and equipment         36.76         39.32         130.25           Acquisition of subsidiary net of cash         (28.584)         -         -           Net cash used in investing activities (B)         (332.46)         (286.70)         (277.86)           Long-term borrowings availed <th< td=""><td>Increase in trade receivables</td><td>(394.47)</td><td>(168.16)</td><td>(543.12)</td></th<>	Increase in trade receivables	(394.47)	(168.16)	(543.12)
Cash generated from operations         1,342.16         848.26         947.19           Income taxes (paid) / refund, net         (253.23)         (151.34)         4.55           Net cash generated from operating activities (A)         1,088.93         696.92         951.74           Cash flows from investing activities         8         8         266.92         951.74           Cash flows from investing activities         8         8         1.088.93         696.92         951.74           Cash flows from investing activities         0.91         (4.10)         81.85         1.168.83         15.68           Interest received         19.03         31.98         15.68         15.29         130.25         130.25	(Increase) / decrease in loans and other financial assets and other assets	(30.04)	(236.19)	604.90
Income taxes (paid) / refund, net         (253.23)         (151.34)         4.55           Net cash generated from operating activities (A)         1,088.93         696.92         951.74           Cash flows from investing activities         8         9         9         9         9         1         9         9         9         9         9         9         9         9         9         9         9         9         9         9	(Decrease) / increase in liabilities and provisions	(175.76)	102.79	(423.10)
Net cash generated from operating activities (A)         1,088.93         696.92         951.74           Cash flows from investing activities         Sale / (acquisition) of investments (net)         0.91         (4.10)         81.85           Interest received         19.03         31.98         15.68           Acquisition of property, plant and equipment         (540.20)         (478.57)         (273.41)           Acquisition of intangible assets including intangible assets under development         (26.86)         (2.47)         (20.87)           Proceeds from sale of property, plant and equipment         36.76         39.32         130.25           Acquisition of subsidiary net of cash         (285.84)         -         -           Net cash used in investing activities (B)         (796.20)         (413.84)         (66.50)           Cash flows from financing activities         (332.46)         (286.70)         (277.86)           Long-term borrowings availed         352.19         266.43         638.99           Long-term borrowings availed / (repaid), (net)         762.87         172.57         (404.82)           Interest on lease liabilities         (363.40)         (322.57)         (280.92)           Principal payment of lease liabilities         (297.75)         (231.94)         (187.48) <th< td=""><td>Cash generated from operations</td><td>1,342.16</td><td>848.26</td><td>947.19</td></th<>	Cash generated from operations	1,342.16	848.26	947.19
Cash flows from investing activities         Sale / (acquisition) of investments (net)       0.91       (4.10)       81.85         Interest received       19.03       31.98       15.68         Acquisition of property, plant and equipment       (540.20)       (478.57)       (273.41)         Acquisition of intangible assets including intangible assets under development       (26.86)       (2.47)       (20.87)         Proceeds from sale of property, plant and equipment       36.76       39.32       130.25         Acquisition of subsidiary net of cash       (285.84)       -       -         Net cash used in investing activities (B)       (796.20)       (413.84)       (66.50)         Cash flows from financing activities       (332.46)       (286.70)       (277.86)         Long-term borrowings availed       352.19       266.43       638.99         Long-term borrowings repaid       (359.89)       (250.32)       (194.67)         Short-term borrowings availed / (repaid), (net)       762.87       172.57       (404.82)         Interest on lease liabilities       (363.40)       (322.57)       (280.92)         Principal payment of lease liabilities       (297.75)       (231.94)       (187.48)         Net cash used in financing activities (C)       (238.44)       (	Income taxes (paid) / refund, net	(253.23)	(151.34)	4.55
Sale / (acquisition) of investments (net)         0.91         (4.10)         81.85           Interest received         19.03         31.98         15.68           Acquisition of property, plant and equipment         (540.20)         (478.57)         (273.41)           Acquisition of intangible assets including intangible assets under development         (26.86)         (2.47)         (20.87)           Proceeds from sale of property, plant and equipment         36.76         39.32         130.25           Acquisition of subsidiary net of cash         (285.84)         -         -           Net cash used in investing activities (B)         (796.20)         (413.84)         (66.50)           Cash flows from financing activities         (332.46)         (286.70)         (277.86)           Long-term borrowings availed         352.19         266.43         638.99           Long-term borrowings availed / (repaid), (net)         762.87         172.57         (404.82)           Interest on lease liabilities         (363.40)         (322.57)         (280.92)           Principal payment of lease liabilities         (297.75)         (231.94)         (187.48)           Net cash used in financing activities (C)         (238.44)         (652.53)         (706.76)           Net (decrease) / increase in cash and cash equivalents (	Net cash generated from operating activities (A)	1,088.93	696.92	951.74
Interest received         19.03         31.98         15.68           Acquisition of property, plant and equipment         (540.20)         (478.57)         (273.41)           Acquisition of intangible assets including intangible assets under development         (26.86)         (2.47)         (20.87)           Proceeds from sale of property, plant and equipment         36.76         39.32         130.25           Acquisition of subsidiary net of cash         (285.84)         -         -           Net cash used in investing activities (B)         (796.20)         (413.84)         (66.50)           Cash flows from financing activities         (332.46)         (286.70)         (277.86)           Long-term borrowings availed         (332.46)         (286.70)         (277.86)           Long-term borrowings availed borrowings availed (repaid), (net)         352.19         266.43         638.99           Long-term borrowings availed (repaid), (net)         762.87         172.57         (404.82)           Interest on lease liabilities         (363.40)         (322.57)         (280.92)           Principal payment of lease liabilities         (297.75)         (231.94)         (187.48)           Net cash used in financing activities (C)         (238.44)         (652.53)         (706.76)           Net (decrease) / increase i	Cash flows from investing activities			
Acquisition of property, plant and equipment       (540.20)       (478.57)       (273.41)         Acquisition of intangible assets including intangible assets under development       (26.86)       (2.47)       (20.87)         Proceeds from sale of property, plant and equipment       36.76       39.32       130.25         Acquisition of subsidiary net of cash       (285.84)       -       -         Net cash used in investing activities (B)       (796.20)       (413.84)       (66.50)         Cash flows from financing activities       (332.46)       (286.70)       (277.86)         Enimance costs paid       (332.46)       (286.70)       (277.86)         Long-term borrowings availed       352.19       266.43       638.99         Long-term borrowings repaid       (359.89)       (250.32)       (194.67)         Short-term borrowings availed / (repaid), (net)       762.87       172.57       (404.82)         Interest on lease liabilities       (363.40)       (322.57)       (280.92)         Principal payment of lease liabilities       (297.75)       (231.94)       (187.48)         Net cash used in financing activities (C)       438.44       652.53       (706.76)         Net (decrease) / increase in cash and cash equivalents (A+B+C)       54.29       369.45       178.48 <t< td=""><td>Sale / (acquisition) of investments (net)</td><td>0.91</td><td>(4.10)</td><td>81.85</td></t<>	Sale / (acquisition) of investments (net)	0.91	(4.10)	81.85
Acquisition of intangible assets including intangible assets under development       (26.86)       (2.47)       (20.87)         Proceeds from sale of property, plant and equipment       36.76       39.32       130.25         Acquisition of subsidiary net of cash       (285.84)       -       -         Net cash used in investing activities (B)       (796.20)       (413.84)       (66.50)         Cash flows from financing activities       (322.46)       (286.70)       (277.86)         Long-term borrowings availed       352.19       266.43       638.99         Long-term borrowings repaid       (359.89)       (250.32)       (194.67)         Short-term borrowings availed / (repaid), (net)       762.87       172.57       (404.82)         Interest on lease liabilities       (363.40)       (322.57)       (280.92)         Principal payment of lease liabilities       (297.75)       (231.94)       (187.48)         Net cash used in financing activities (C)       (238.44)       (652.53)       (706.76)         Net (decrease) / increase in cash and cash equivalents (A+B+C)       54.29       (369.45)       178.48         Cash and cash equivalents at the beginning of the year       183.96       553.41       374.93	Interest received	19.03	31.98	15.68
Proceeds from sale of property, plant and equipment         36.76         39.32         130.25           Acquisition of subsidiary net of cash         (285.84)         -         -           Net cash used in investing activities (B)         (796.20)         (413.84)         (66.50)           Cash flows from financing activities         Standard of the cash used in investing activities         Standard of the cash used in investing activities         C286.70         (277.86)           Cash flows from financing activities         (332.46)         (286.70)         (277.86)           Long-term borrowings availed         352.19         266.43         638.99           Long-term borrowings repaid         (359.89)         (250.32)         (194.67)           Short-term borrowings availed / (repaid), (net)         762.87         172.57         (404.82)           Interest on lease liabilities         (363.40)         (322.57)         (280.92)           Principal payment of lease liabilities         (297.75)         (231.94)         (187.48)           Net cash used in financing activities (C)         (238.44)         (652.53)         (706.76)           Net (decrease) / increase in cash and cash equivalents (A+B+C)         54.29         (369.45)         178.48           Cash and cash equivalents at the beginning of the year         183.96         553.4	Acquisition of property, plant and equipment	(540.20)	(478.57)	(273.41)
Acquisition of subsidiary net of cash         (285.84)         -         -           Net cash used in investing activities (B)         (796.20)         (413.84)         (66.50)           Cash flows from financing activities         (332.46)         (286.70)         (277.86)           Finance costs paid         (332.46)         (286.70)         (277.86)           Long-term borrowings availed         352.19         266.43         638.99           Long-term borrowings repaid         (359.89)         (250.32)         (194.67)           Short-term borrowings availed / (repaid), (net)         762.87         172.57         (404.82)           Interest on lease liabilities         (363.40)         (322.57)         (280.92)           Principal payment of lease liabilities         (297.75)         (231.94)         (187.48)           Net cash used in financing activities (C)         (238.44)         (652.53)         (706.76)           Net (decrease) / increase in cash and cash equivalents (A+B+C)         54.29         (369.45)         178.48           Cash and cash equivalents at the beginning of the year         183.96         553.41         374.93	Acquisition of intangible assets including intangible assets under development	(26.86)	(2.47)	(20.87)
Net cash used in investing activities (B)       (796.20)       (413.84)       (66.50)         Cash flows from financing activities       (332.46)       (286.70)       (277.86)         Finance costs paid       (332.46)       (286.70)       (277.86)         Long-term borrowings availed       352.19       266.43       638.99         Long-term borrowings repaid       (359.89)       (250.32)       (194.67)         Short-term borrowings availed / (repaid), (net)       762.87       172.57       (404.82)         Interest on lease liabilities       (363.40)       (322.57)       (280.92)         Principal payment of lease liabilities       (297.75)       (231.94)       (187.48)         Net cash used in financing activities (C)       (238.44)       (652.53)       (706.76)         Net (decrease) / increase in cash and cash equivalents (A+B+C)       54.29       (369.45)       178.48         Cash and cash equivalents at the beginning of the year       183.96       553.41       374.93	Proceeds from sale of property, plant and equipment	36.76	39.32	130.25
Cash flows from financing activities         Finance costs paid       (332.46)       (286.70)       (277.86)         Long-term borrowings availed       352.19       266.43       638.99         Long-term borrowings repaid       (359.89)       (250.32)       (194.67)         Short-term borrowings availed / (repaid), (net)       762.87       172.57       (404.82)         Interest on lease liabilities       (363.40)       (322.57)       (280.92)         Principal payment of lease liabilities       (297.75)       (231.94)       (187.48)         Net cash used in financing activities (C)       (238.44)       (652.53)       (706.76)         Net (decrease) / increase in cash and cash equivalents (A+B+C)       54.29       (369.45)       178.48         Cash and cash equivalents at the beginning of the year       183.96       553.41       374.93	Acquisition of subsidiary net of cash	(285.84)	<u>-</u> _	
Finance costs paid       (332.46)       (286.70)       (277.86)         Long-term borrowings availed       352.19       266.43       638.99         Long-term borrowings repaid       (359.89)       (250.32)       (194.67)         Short-term borrowings availed / (repaid), (net)       762.87       172.57       (404.82)         Interest on lease liabilities       (363.40)       (322.57)       (280.92)         Principal payment of lease liabilities       (297.75)       (231.94)       (187.48)         Net cash used in financing activities (C)       (238.44)       (652.53)       (706.76)         Net (decrease) / increase in cash and cash equivalents (A+B+C)       54.29       (369.45)       178.48         Cash and cash equivalents at the beginning of the year       183.96       553.41       374.93	Net cash used in investing activities (B)	(796.20)	(413.84)	(66.50)
Long-term borrowings availed       352.19       266.43       638.99         Long-term borrowings repaid       (359.89)       (250.32)       (194.67)         Short-term borrowings availed / (repaid), (net)       762.87       172.57       (404.82)         Interest on lease liabilities       (363.40)       (322.57)       (280.92)         Principal payment of lease liabilities       (297.75)       (231.94)       (187.48)         Net cash used in financing activities (C)       (238.44)       (652.53)       (706.76)         Net (decrease) / increase in cash and cash equivalents (A+B+C)       54.29       (369.45)       178.48         Cash and cash equivalents at the beginning of the year       183.96       553.41       374.93	Cash flows from financing activities			
Long-term borrowings repaid       (359.89)       (250.32)       (194.67)         Short-term borrowings availed / (repaid), (net)       762.87       172.57       (404.82)         Interest on lease liabilities       (363.40)       (322.57)       (280.92)         Principal payment of lease liabilities       (297.75)       (231.94)       (187.48)         Net cash used in financing activities (C)       (238.44)       (652.53)       (706.76)         Net (decrease) / increase in cash and cash equivalents (A+B+C)       54.29       (369.45)       178.48         Cash and cash equivalents at the beginning of the year       183.96       553.41       374.93	Finance costs paid	(332.46)	(286.70)	(277.86)
Short-term borrowings availed / (repaid), (net)       762.87       172.57       (404.82)         Interest on lease liabilities       (363.40)       (322.57)       (280.92)         Principal payment of lease liabilities       (297.75)       (231.94)       (187.48)         Net cash used in financing activities (C)       (238.44)       (652.53)       (706.76)         Net (decrease) / increase in cash and cash equivalents (A+B+C)       54.29       (369.45)       178.48         Cash and cash equivalents at the beginning of the year       183.96       553.41       374.93	Long-term borrowings availed	352.19	266.43	638.99
Interest on lease liabilities (363.40) (322.57) (280.92) Principal payment of lease liabilities (297.75) (231.94) (187.48)  Net cash used in financing activities (C) (238.44) (652.53) (706.76)  Net (decrease) / increase in cash and cash equivalents (A+B+C) (369.45) 178.48  Cash and cash equivalents at the beginning of the year 183.96 553.41 374.93	Long-term borrowings repaid	(359.89)	(250.32)	(194.67)
Principal payment of lease liabilities (297.75) (231.94) (187.48)  Net cash used in financing activities (C) (238.44) (652.53) (706.76)  Net (decrease) / increase in cash and cash equivalents (A+B+C) (238.44) (369.45) (369.45) (369.45) (374.93)	Short-term borrowings availed / (repaid), (net)	762.87	172.57	(404.82)
Net cash used in financing activities (C)(238.44)(652.53)(706.76)Net (decrease) / increase in cash and cash equivalents (A+B+C)54.29(369.45)178.48Cash and cash equivalents at the beginning of the year183.96553.41374.93	Interest on lease liabilities	(363.40)	(322.57)	(280.92)
Net (decrease) / increase in cash and cash equivalents (A+B+C)  Cash and cash equivalents at the beginning of the year  183.96  54.29  (369.45)  178.48  374.93	Principal payment of lease liabilities	(297.75)	(231.94)	(187.48)
Cash and cash equivalents at the beginning of the year 183.96 553.41 374.93	Net cash used in financing activities (C)	(238.44)	(652.53)	(706.76)
	Net (decrease) / increase in cash and cash equivalents (A+B+C)	54.29	(369.45)	178.48
	Cash and cash equivalents at the beginning of the year	183.96	553.41	374.93

(Refer to note 8- Cash and cash equivalents)

# **Annexure IV - Restated Consolidated Statement of Cash Flows**

(All amounts are in Indian Rupees in millions, unless otherwise stated)

Reconciliation of financial liabilities forming part of financing activities in accordance with Ind AS 7:

Particulars	As at 1 April 2022	Loan availed / (repaid) net	Principle payment of lease p liability	Interest payment on lease liability	On acccount of acquisition	Other non cash changes	As at 31 March 2023
Non current borrowings including current maturities (refer note 11)	1,184.89	(7.70)	-	-	101.85	-	1,279.04
Current borrowings (refer note 11)	2,534.21	762.87	-	-	473.94	-	3,771.02
Lease liabilities (refer note 30)	3,840.01	-	(297.75)	(363.40)	268.76	885.79	4,333.41

Particulars	As at 1 April 2021	Loan availed / (repaid) net	Principle payment of lease liability	Interest payment of lease liability	On acccount of acquisition	Other non cash changes	As at 31 March 2022
Non current borrowings including current maturities (refer note 11)	1,168.78	16.11	-	-	-	-	1,184.89
Current borrowings (refer note 11)	2,361.64	172.57	-	-	-	-	2,534.21
Lease liabilities (refer note 30)	2,969.43	-	(231.94)	(322.57)	-	1,425.09	3,840.01

Particulars	As at 1 April 2020	Loan availed / (repaid) net	Principle payment of lease liability	Interest payment of lease liability	On acccount of acquisition	Other non cash changes	As at 31 March 2021
Non current borrowings including current maturities (refer note 11)	724.46	444.32	-	-	-	-	1,168.78
Current borrowings (refer note 11)	2,766.46	(404.82)	-	-	-	-	2,361.64
Lease liabilities (refer note 30)	2,961.46	-	(187.48)	(280.92)	-	476.37	2,969.43

(Refer to note 8 - Cash and cash equivalents)

The above Annexure should be read with the basis of preparation and significant accounting policies appearing in Annexure V, Notes to the restated consolidated financial information appearing in Annexure VII.

As per our examination report of even date attached.

for BSR & Associates LLP

Chartered Accountants

Firm registration number: 116231W/W-100024

for and on behalf of the Board of Directors of **Popular Vehicles and Services Limited** CIN:U50102KL1983PLC003741

**Baby Paul** 

Partner

Membership No.: 218255

Kochi

28 September 2023

Naveen Philip
Managing Director
DIN: 00018827

Francis K Paul Whole Time Director DIN: 00018825

**Raj Narayan**Chief Executive Officer

John Verghese Chief Financial Officer

Varun T V Company Secretary Membership no. 22044

Kochi

28 September 2023

### Basis of preparation and significant accounting policies

### 1. Company overview

Popular Vehicles and Services Limited ('the Holding Company' or 'the Company' or 'the Parent') was incorporated in India in 1983. The Company is engaged in the business of sale and service of automobiles, sale of spare parts and accessories, finance and insurance commission. The Company is headquartered in Kochi, India and has operations in Kerala and Tamil Nadu. The Company primarily operates as the Maruti Suzuki vehicle dealer in Kerala and was amongst the first batch of dealers appointed by Maruti Suzuki in the country. The Company got converted to a public limited company on 10 July 2018 consequent to which the name of the Company is changed to Popular Vehicles and Services Limited.

These Restated Consolidated Financial Information of the Group comprise the Company and its subsidiaries (collectively referred to as the 'Group'). The Company has eight subsidiaries; Popular Mega Motors (India) Private Limited, Vision Motors Private Limited, Popular Auto Dealers Private Limited, Kuttukaran Cars Private Limited, Kuttukaran Green Private Limited (formerly known as Kuttukaran Pre Owned Cars Private Limited), Popular Auto Works Private Limited, Keracon Equipments Private Limited and Prabal Motors Private Limited which are engaged in the business of sale and services of automobiles, sale of spare parts and accessories, finance and insurance commission. These subsidiaries have operations in Kerala, Tamil Nadu, Karnataka and Maharashtra.

### 2. Basis of preparation

### A. Statement of compliance

The Restated Consolidated Balance Sheet of the Group as at 31 March 2023, 31 March 2022 and 31 March 2021 and the Restated Consolidated Statement of Profit and Loss (including other comprehensive income), the Restated Consolidated Statement of Changes in Equity and the Restated Consolidated Cash Flow Statement for the years ended 31 March 2023, 31 March 31 March 2021, the summary statement of significant accounting policies, and the statement of adjustments to restated consolidated financial information and the notes to the restated consolidated financial information (together referred to as 'Restated Consolidated Financial Information') has been prepared in accordance with Indian Accounting Standards (Ind AS) as per the Companies (Indian Accounting Standards) Rules, 2015, notified under Section 133 of Companies Act, 2013, (the 'Act') as amended and other relevant provisions of the Act.

The Restated Consolidated Financial Information have been prepared on a going concern basis. The accounting policies are applied consistently to all the periods presented in the Restated Consolidated Financial Information.

The Restated Consolidated Financial Information have been approved by the Board of Directors on 28 September 2023.

The Restated Consolidated Financial Information has been prepared for inclusion in the Offer Document to be filed by the Company with the Securities and Exchange Board of India ('SEBI') in connection with proposed Initial Public Offering of its equity shares, in accordance with the requirements of:

- i. Section 26 of Chapter III of the Act;
- ii. Relevant provisions of the Securities and Exchange Board of India (Issue of Capital and Disclosure Requirements) Regulations, 2018, issued by the Securities and Exchange Board of India ('SEBI') on 11 September 2018 in pursuance of the Securities and Exchange Board of India Act, 1992; and
- iii. Guidance Note on Reports in Company Prospectuses (Revised 2019) issued by the Institute of Chartered Accountants of India ("ICAI").

### 2. Basis of preparation (continued)

These Restated Consolidated Financial Information has been prepared by the management of the holding company from:

(a) audited consolidated financial statements of the Group as at and for the year ended 31 March 2023, 31 March 2022 and 31 March 2021 prepared in accordance with the Indian Accounting Standards (referred to as "Ind AS") as prescribed under Section 133 of the Act read with the Companies (Indian Accounting Standards) Rules 2015, as amended, and other accounting principles generally accepted in India, which have been approved by the Board of Directors at their meeting held on 20 June 2023, 14 June 2022 and 1 July 2021 respectively.

Further, in Restated Consolidated Financial Information:

- there were no changes in accounting policies during the years of these financial statements.
- there were no material amounts which have been adjusted for in arriving at profit for the respective years.
- there were no material adjustments for reclassification of the corresponding items of income, expenses, assets and liabilities, in order to bring them in line with the groupings as per the audited consolidated financial statements of the Group as at and for the year ended 31 March 2023.

### B. Functional and presentation currency

These Restated Consolidated Financial Information are presented in Indian Rupees (INR), which is also the Company's functional currency. All amounts have been rounded off to the nearest millions, unless otherwise stated.

#### C. Basis of measurement

The Restated Consolidated Financial Information have been prepared on the historical cost basis except for the following items:

Items	Measurement basis						
Net defined benefit (asset)/ liability	Fair value of plan assets less present value of defined benefit obligations						
Investments	Fair value						

### D. Significant estimates and assumptions

In preparing these Restated Consolidated Financial Information, management has made judgements, estimates and assumptions that affect the application of accounting policies and the reported amounts of assets, liabilities, the disclosures of contingent liabilities at the date of the financial statements and reported amounts of revenues and expenses during the years. Actual results may differ from these estimates.

Appropriate changes in estimates are made as management becomes aware of changes in circumstances surrounding the estimates. Changes in estimates are reflected in the financial statements in the years in which changes are made and, if material, their effects are disclosed in the notes to the financial statements.

Estimates and underlying assumptions are reviewed on an ongoing basis. Revisions to accounting estimates are recognized prospectively.

### **Judgements**

Information about judgements made in applying accounting policies that have the most significant effects on the amounts recognized in Restated Consolidated Financial Information is included in Note 30 - Lease classification.

### 2. Basis of Preparation (continued)

### D. Significant estimates and assumptions (continued)

### Assumptions and estimation uncertainties

Information about assumptions and estimation uncertainties that have a significant risk of resulting in a material adjustment on amounts recognized in Restated Consolidated Financial Information is included in the following notes:

Note 28 of Annexure VI – measurement of defined benefit obligations: key actuarial assumptions;

Note 25 of Annexure VI – recognition and measurement of provisions and contingencies: key assumptions about the likelihood and magnitude of an outflow of resources;

Note 24 of Annexure VI – recognition of deferred tax asset: availability of future taxable profit against which tax losses carried forward can be used:

Note 29 of Annexure VI – financial instruments;

Note 2 of Annexure VI - impairment test of goodwill: key assumptions underlying recoverable amounts, including the recoverability of development costs;

Note 30 of Annexure VI – lease term: whether the Group is reasonably certain to exercise extension option; discount rate: the discount rate is generally the incremental borrowing rate specific to the lease being evaluated or for the portfolio of leases with similar characteristics.

### E. Measurement of fair values

A number of the Group's accounting policies and disclosures require measurement of fair values, for both financial and non-financial assets and liabilities. The Group has an established control framework with respect to the measurement of fair values.

Fair values are categorised into different levels in a fair value hierarchy based on the inputs used in the valuation techniques as follows:

- Level 1: quoted prices (unadjusted) in active markets for identical assets or liabilities.
- Level 2: inputs other than quoted prices included in Level 1 that are observable for the asset or liability, either directly (i.e. as prices) or indirectly (i.e. derived from prices).
- Level 3: inputs for the asset or liability that are not based on observable market data (unobservable inputs).

When measuring the fair value of an asset or a liability, the Group uses observable market data as far as possible. If the inputs used to measure the fair value of an asset or a liability fall into different levels of the fair value hierarchy, then the fair value measurement is categorised in its entirety in the same level of the fair value hierarchy as the lowest level input that is significant to the entire measurement.

Further information about the assumptions made in measuring fair values is included in the following notes:

- Note 29 financial instruments
- Note 36 acquisition of subsidiary

### 2. Basis of Preparation (continued)

#### F. Current/Non-current classification

The Group classifies an asset as current when:

- it expects to realise the asset, or intends to sell or consume it, in its normal operating cycle;
- it holds the asset primarily for the purpose of trading
- it expects to realise the asset within twelve months after the reporting period; or
- the asset is cash or a cash equivalent unless the asset is restricted from being exchanged or used to settle a liability for at least twelve months after the reporting period.

All other assets are classified as non-current.

A liability is classified as current when -

- it expects to realise the asset, or intends to sell or consume it, in its normal operating cycle;
- it holds the liability primarily for the purpose of trading;
- the liability is due to be settled within twelve months after the reporting period; or
- it does not have an unconditional right to defer settlement of the liability for at least twelve months after the reporting period. Terms of a liability that could, at the option of the counterparty, result in its settlement by the issue of equity instruments do not affect its classification.

All other liabilities are classified as non-current.

The operating cycle is the time between the acquisition of assets for processing and their realization in cash and cash equivalents. The Group's normal operating cycle is twelve months.

### **G.** Recent Accounting Pronouncements

### **Amendments:**

'Ministry of Corporate Affairs ("MCA") notifies new standards or amendments to the existing standards under Companies (Indian Accounting Standards) Rules as issued from time to time. On 31 March 2023, MCA amended the Companies (Indian Accounting Standards) Rules, 2015 by issuing the Companies (Indian Accounting Standards) Amendment Rules, 2023, applicable from 1 April 2023, as below:

# (a) Ind AS 1 — Presentation of financial statements

The amendments require companies to disclose their material accounting policies rather than their significant accounting policies.

Accounting policy information, together with other information, is material when it can reasonably be expected to influence decisions of primary users of general purpose financial statements. The Company does not expect this amendment to have any significant impact in its financial statements.

### (b) Ind AS 12 – Income Taxes

The amendments clarify how companies account for deferred tax on transactions such as leases and decommissioning obligations. The amendments narrowed the scope of the recognition exemption in paragraphs 15 and 24 of Ind AS 12 (recognition exemption) so that it no longer applies to transactions that, on initial recognition, give rise to equal taxable and deductible temporary differences. The Company is evaluating the impact, if any, in its financial statements.

### 2. Basis of Preparation (continued)

### **G.** Recent Accounting Pronouncements (continued)

(c) Ind AS 8 – Accounting Policies, Changes in Accounting Estimates and Errors

The amendments will help entities to distinguish between accounting policies and accounting estimates. The definition of a change in accounting estimates has been replaced with a definition of accounting estimates. Under the new definition, accounting estimates are "monetary amounts in financial statements that are subject to measurement uncertainty". Entities develop accounting estimates if accounting policies require items in financial statements to be measured in a way that involves measurement uncertainty. The Company does not expect this amendment to have any significant impact in its financial statements.

### 3. Significant accounting policies

#### 3.1 Basis of consolidation

The Restated Consolidated Financial Information includes the results of the subsidiaries/ step down subsidiaries as listed in below:

Name of the company	Country	Proportion of ownership interest (%)	Proportion of voting power held directly or indirectly (%)	Proportio n of ownershi p interest (%)	Proportion of voting power held directly or indirectly (%)	Proportion of ownership interest (%)	Proportion of voting power held directly or indirectly (%)	
		As at 31 March 2023		As at 31 N	March 2022	As at 31 March 2021		
Subsidiaries								
Popular Mega Motors (India) Private Limited	India	100%	100%	100%	100%	100%	100%	
Popular Auto Dealers Private Limited	India	100%	100%	100%	100%	100%	100%	
Popular Auto Works Private Limited	India	100%	100%	100%	100%	100%	100%	
Kuttukaran Cars Private Limited	India	100%	100%	100%	100%	100%	100%	
Kuttukaran Green Private Limited	India	100%	100%	100%	100%	100%	100%	
Keracon Equipments Private Limited	India	100%	100%	-	-	-	-	

### 3. Significant accounting policies

### 3.1 Basis of consolidation (continued)

Name of the company	Country	Proportion of ownership interest (%)	Proportion of voting power held directly or indirectly (%)	Proportion of ownership interest (%)	Proportion of voting power held directly or indirectly (%)	Proportion of ownership interest (%)	Proportion of voting power held directly or indirectly (%)
		As at 31 M	Iarch 2023	As at 31 M	Iarch 2022	As at 31 M	larch 2021
Step-down subsidiaries							
Vision Motors Private Limited	India	100%	100%	100%	100%	100%	100%
Avita Insurance Broking LLP	India	-	-	-	-	100%	100%
Prabal Motors Private Limited	India	100%	100%	-	-	-	-

The Restated Consolidated Financial Information have been prepared in the following basis:

The restated financial information of the Company and its subsidiaries have been combined on a line-by-line basis by adding together the book values of like assets, liabilities, income and expenses after eliminating intragroup balances/ transactions and resulting unrealized profits in full.

The Restated Consolidated Financial Information are presented, to the extent possible, in the same format as that adopted by the Company for its separate financial statements. The Restated Consolidated Financial Information are prepared using uniform accounting policies for like transactions and other events in similar circumstances.

### i. Business Combination

In accordance with Ind AS 103, the Group accounts for the business combinations using the acquisition method when control is transferred to the Group. The consideration transferred for the business combination is generally measured at fair value as at the date the control is acquired (acquisition date), as are the net identifiable assets acquired. Any goodwill that arises is tested annually for impairment.

Any gain on a bargain purchase is recognised in OCI and accumulated in equity as capital reserve if there exists clear evidence of the underlying reasons for classifying the business combination as resulting in a bargain purchase; otherwise the gain is recognised directly in equity as capital reserve. Transaction costs are expensed as incurred, except to the extent related to the issue of debt or equity securities.

The consideration transferred does not include amounts related to the settlement of pre-existing relationships with the acquiree. Such amounts are generally recognised in profit or loss.

#### 3. Significant accounting policies (continued)

#### 3.1 Basis of consolidation (continued)

Any contingent consideration is measured at fair value at the date of acquisition. If an obligation to pay contingent consideration that meets the definition of a financial instrument is classified as equity, then it is not remeasured subsequently, and settlement is accounted for within equity. Other contingent consideration is remeasured at fair value at each reporting date and changes in the fair value of the contingent consideration are recognised in profit or loss.

If a business combination is achieved in stages, any previously held equity interest in the acquiree is re-measured at its acquisition date fair value and any resulting gain or loss is recognised in profit or loss or other comprehensive income (OCI), as appropriate.

Business combinations (common control business combinations)

Business combinations arising from transfers of interest in entities that are under the control of the shareholder that controls the Group are accounted for as if the acquisition had occurred at the beginning of the earliest comparative period presented or, if later, at the date that common control was established; for this purpose comparatives are revised. The assets and liabilities acquired are recognised at their carrying amounts. The identity of the reserves is preserved and they appear in the financial statements of the Group in the same form in which they appeared in the financial statements of the acquired entity. The difference, if any, between the value of net assets and the consequent reduction in value of investment held by the Group is transferred to the capital reserve or to the accumulated balance of profit and loss.

#### ii. Subsidiaries

Subsidiaries are all entities over which the Group has control. The Group controls an entity when the Group is exposed to, or has rights to, variable returns from its involvement with the entity and has the ability to affect those returns through its power to direct the relevant activities of the entity. Subsidiaries are fully restated consolidated from the date on which control is transferred to the Group till the date on which the control ceases.

The Group combines the financial statements of the holding company and its subsidiaries line by line adding together like items of assets, liabilities, equity, income and expenses. Inter-company transactions, balances and unrealised gains on transactions between Group Companies are eliminated. Unrealised losses are also eliminated unless the transaction provides evidence of an impairment of the transferred asset. Accounting policies of subsidiaries have been changed where necessary to ensure consistency with the policies adopted by the Group.

### iii. Non-controlling interests (NCI)

NCI are measured at their proportionate share of the acquiree's net identifiable assets at the date of acquisition. Changes in the Group's equity interest in a subsidiary that do not result in a loss of control are accounted for as equity transactions and grouped under other reserves.

The Group does not have any non-controlling interests as at balance sheet dates.

## iv. Transactions eliminated on consolidation

Intra - Group balances and transactions, and any unrealised income and expenses arising from intra - Group transactions, are eliminated. Unrealised gains arising from transactions with equity accounted investees are eliminated against the investment to the extent of the Group's interest in the Investee. Unrealised losses are eliminated in the same way as unrealised gains, but only to the extent that there is no evidence of impairment.

#### 3. Significant accounting policies (continued)

#### 3.1 Basis of consolidation (continued)

#### v. Loss of control

When the Group loses control over a subsidiary, it derecognizes the assets and liabilities of the subsidiary, and any related NCI and other components of equity. Any resulting gain or loss is recognized in profit or loss. Any interest retained in the former subsidiary is measured at fair value when control is lost.

### 3.2 Property, plant and equipment

#### A. Recognition and measurement

Items of property, plant and equipment are measured at cost, which includes capitalized borrowing costs, less accumulated depreciation and accumulated impairment losses, if any.

Cost of an item of property, plant and equipment comprises its purchase price, including import duties and non-refundable purchase taxes, after deducting trade discounts and rebates, any directly attributable cost of bringing the item to its working condition for its intended use and estimated costs of dismantling and removing the item and restoring the site on which it is located.

The cost of a self-constructed item of property, plant and equipment comprises the cost of materials and direct labor, any other costs directly attributable to bringing the item to working condition for its intended use, and estimated costs of dismantling and removing the item and restoring the site on which it is located.

If significant parts of an item of property, plant and equipment have different useful lives, then they are accounted for as separate items (major components) of property, plant and equipment.

Any gain or loss on disposal of an item of property, plant and equipment is recognized in profit or loss.

Advances paid towards the acquisition of property, plant and equipment, outstanding at each balance sheet date are shown under long-term loans and advances. The cost of property, plant and equipment not ready for its intended use at each balance sheet date are disclosed as capital work-in-progress.

Borrowing costs directly attributable to the acquisition, construction or production of those property, plant and equipment that necessarily take a substantial period to get ready for their intended use, are capitalized. Other borrowing costs are accounted as an expense in the statement of profit and loss.

#### B. Transition to Ind AS

The cost property, plant and equipment at 1 April 2018, the Group's date of transition to Ind AS, was determined with reference to its carrying value recognised as per the previous GAAP (deemed cost), as at the date of transition to Ind AS.

### C. Subsequent expenditure

Subsequent expenditure is capitalized only if it is probable that the future economic benefits associated with the expenditure will flow to the Group and the cost of the item can be measured reliably.

#### D. Depreciation

Depreciation is calculated on cost of items of property, plant and equipment less their estimated residual values over their estimated useful lives using the straight-line method, and is generally recognised in the profit or loss. Leasehold improvements are amortized over the lease term or useful lives of assets, whichever is lower. Freehold land is not depreciated.

### 3. Significant accounting policies (continued)

## 3.2 Property, plant and equipment (continued)

The estimated useful lives of items of property, plant and equipment are as follows:

Class of assets	Useful life
Building owned	60
Motor cars	8
Motor cycles and trucks	10
Office Equipment	5
Plant and machinery	15 – 25
Tools and Equipment	5 – 15
Electrical fittings	10
Furniture and fittings	10
Computer equipment	3

The useful life of items of property, plant and equipment is in line with the Schedule II of the Companies Act 2013.

Depreciation method, useful lives and residual values are reviewed at each financial year end and adjusted, if appropriate.

Depreciation on additions/ disposals is provided on a pro-rata basis i.e, from/ upto the date on which the asset is ready for use/disposed off.

#### 3.3 Intangible assets and goodwill

*Intangible assets other than goodwill:* 

Intangibles assets are stated at cost less accumulated amortization and impairment. Intangible assets are amortized over their respective individual estimated useful lives on a straight-line basis, commencing from the date the asset is available to the Group for its use and is included in amortization in profit or loss.

The estimated useful lives are as follows:

Class of assets	Years
Software	3
Supplier Relationship	5
Brand and Non-compete fee	2-15

Amortization method, useful lives and residual values are reviewed at the end of each financial year and adjusted if appropriate.

The estimated useful life of an identifiable intangible asset is based on a number of factors including the effects of obsolescence, demand, competition and other economic factors (such as the stability of the industry and known technological advances) and the level of maintenance expenditures required to obtain the expected future cash flows from the asset.

Subsequent expenditure is capitalized only when it increases the future economic benefits embodied in the specific asset to which it relates. All other expenditure is recognized in profit or loss as incurred.

#### Goodwill:

For measurement of goodwill that arise from business combination [see note 3.1 (i)] above. Subsequent measurement is at cost less any accumulated impairment loss.

#### 3. Significant accounting policies (continued)

#### 3.3. Intangible assets and goodwill

Transition to Ind AS

The cost Intangible assets at 1 April 2018, the Group's date of transition to Ind AS, was determined with reference to its carrying value recognised as per the previous GAAP (deemed cost), as at the date of transition to Ind AS.

#### 3.3 Employee benefits

Short-term employee benefits

Employee benefits payable wholly within twelve months of receiving employee services are classified as short-term employee benefits. These benefits include salaries and wages, bonus and ex-gratia. Short-term employee benefit obligations are measured on an undiscounted basis and are expensed as the related service is provided. A liability is recognized for the amount expected to be paid e.g., under short-term cash bonus, if the Group has a present legal or constructive obligation to pay this amount as a result of past service provided by the employee and the amount of obligation can be estimated reliably.

### Post-employment benefits

### Defined contribution plans

A defined contribution plan is a post-employment benefit plan under which an entity pays fixed contributions into a separate entity and will have no legal or constructive obligation to pay further amounts. The Group makes specified monthly contributions towards Government administered provident fund scheme and employee state insurance scheme. Obligations for contributions to defined contribution plans are recognized as an employee benefit expense in profit or loss in the periods during which the related services are rendered by employees.

If the contribution already paid is less than the contribution payable under the scheme for service received before the balance sheet date, the deficit payable under the scheme is recognized as a liability after deducting the contribution already paid.

Prepaid contributions are recognised as an asset to the extent that a cash refund or a reduction in future payments is available.

#### Defined benefit plans

A defined benefit plan is a post-employment benefit plan other than a defined contribution plan. The Group's net obligation in respect of defined benefit plan is calculated by estimating the amount of future benefit that employees have earned in the current and prior periods and discounting that amount and deducting the fair value of any plan assets, if any.

The Group's gratuity scheme is a defined benefit plan. The calculation of defined benefit obligation is performed annually by a qualified actuary using the projected unit credit method. When the calculation results in a potential asset for the Group, the recognised asset is limited to the present value of economic benefits available in the form of any future refunds from the plan or reductions in future contributions to the plan ('the asset ceiling').

The obligation is measured at the present value of estimated future cash flows. The discount rates used for determining the present value of obligation under defined benefit plans, are based on the market yields on government securities as at the balance sheet date, having maturity period approximating to the terms of related obligations.

Re-measurements of the net defined benefit liability, which comprise actuarial gains and losses, the return on plan assets (excluding interest) and the effect of the asset ceiling (if any, excluding interest), are recognized in other comprehensive income (OCI). The Group determines the net interest expense on the net defined benefit liability for the period by applying the discount rate used to measure the defined benefit obligation at the beginning of the annual period to the then-net defined benefit liability, taking into account any changes in the net defined benefit liability during the period as a result of contributions and benefit payments. Net interest expense and other expenses related to defined benefit plans are recognized in profit or loss.

### 3. Significant accounting policies (continued)

#### 3.3. Employee benefits (continued)

Other long term employee benefits – compensated absences

The employees can carry-forward a portion of the unutilized accrued compensated absences and utilize it in future service periods or receive cash compensation on termination of employment. Since the compensated absences do not fall due wholly within twelve months after the end of the period in which the employees render the related service and are also not expected to be utilized wholly within twelve months after the end of such period, the benefit is classified as a long-term employee benefit. The Group records an obligation for such compensated absences in the period in which the employee renders the services that increase this entitlement. The obligation is measured on the basis of independent actuarial valuation using the projected unit credit method. Remeasurement as a result of experience adjustments and changes in actuarial assumptions are recognized in the profit or loss.

#### 3.4 Provisions

A provision is recognized if, as a result of a past event, the Group has a present legal or constructive obligation that can be estimated reliably, and it is probable that an outflow of economic benefits will be required to settle the obligation. Provisions are determined by discounting the expected future cash flows (representing the best estimate of the expenditure required to settle the present obligation at the balance sheet date) at a pre-tax rate that reflects current market assessments of the time value of money and the risks specific to the liability. The unwinding of the discount is recognized as finance cost. Expected future operating losses are not provided for.

A contract is considered to be onerous when the expected economic benefits to be derived by the Group from the contract are lower than the unavoidable cost of meeting its obligations under the contract. The provision for an onerous contract is measured at the present value of the lower of the expected cost of terminating the contract and the expected net cost of continuing with the contract. Before such a provision is made, the Group recognizes any impairment loss on the assets associated with that contract.

#### 3.5 Revenue

#### i) Sale of products

Revenue on sale of vehicles, spare parts and accessories is recognised when the control is transferred to the customer and is accounted net of goods and service tax and trade discounts, if any. Revenues are recognised when collectability of the resulting receivable is reasonably assured.

The Group generates revenue from sale of vehicles, services, spare parts and accessories and other operating avenues. Under Ind AS 115, revenue is recognized when a customer obtains control of the goods or services and revenue is recognized point in time.

Contract asset represents the Group's right to consideration in exchange for services that the Group has transferred to a customer when that right is conditioned on something other than the passage of time.

When there is unconditional right to receive cash, and only passage of time is required to do invoicing, the same is presented as Unbilled revenue.

A contract liability is the obligation to transfer goods or services to a customer for which the Group has received consideration (or an amount of consideration is due) from the customer. If a customer pays consideration before the Group transfers goods or services to the customer, a contract liability is recognised when the payment is made or the payment is due (whichever is earlier). Contract liabilities are recognised as revenue when the Group performs its obligation under the contract.

#### 3. Significant accounting policies (continued)

### 3.5 Revenue (continued)

#### ii) Rendering of services

Revenues from services including income from driving school are recognised when services are rendered and related costs are incurred.

#### iii) Commission, discount and incentive income

Commission income is recognised when services are rendered and in accordance with the commission agreements.

Discounts and incentive income is recognised when the services are rendered and as per the relevant scheme/ arrangement provided by the manufacturer. In respect of other heads of income, the Group follows the practice of recognising income on an accrual basis.

#### 3.6 Inventories

Inventories are carried at lower of cost and net realisable value. Cost comprises purchase price, cost of conversion and other costs incurred in bringing the inventory to its present location and condition. The cost is calculated on specific identification, except for spares, lubricants and accessories which is based on weighted average cost adjusted for indirect taxes.

Net realizable value is the estimated selling price in the ordinary course of business, less estimated costs of completion and the estimated cost necessary to make the sale.

The comparison of cost and net realisable value of inventory is made on an item by item basis.

The provision for inventory obsolescence is assessed annually and is provided as considered necessary.

#### 3.7 Financial instruments

#### i) Recognition and initial measurement

Trade receivables and debt securities issued are initially recognized when they are originated. All other financial assets and financial liabilities are initially recognised when the Group becomes a party to the contractual provisions of the instrument.

A financial asset or financial liability is initially measured at fair value plus, for an item not at fair value through profit and loss (FVTPL), transaction costs that are directly attributable to its acquisition or issue.

#### ii) Classification and subsequent measurement

#### Financial assets

On initial recognition, a financial asset is classified as measured at either at amortized cost, FVTPL or fair value in other comprehensive income (FVOCI).

Financial assets are not reclassified subsequent to their initial recognition, except if and in the period the Group changes its business model for managing financial assets.

A financial asset is measured at amortized cost if it meets both of the following conditions and is not designated as at FVTPL:

- the asset is held within a business model whose objective is to hold assets to collect contractual cash flows; and
- the contractual terms of the financial asset give rise on specified dates to cash flows that are solely payments of principal and interest on the principal amount outstanding.

On initial recognition of an equity investment that is not held for trading, the Group may irrevocably elect to present subsequent changes in the investment's fair value in OCI (designated as FVOCI – equity investment). This election is made on an investment by investment basis.

#### 3. Significant accounting policies (continued)

## 3.7 Financial instruments (continued)

### ii) Classification and subsequent measurement (continued)

All financial assets not classified as measured at amortized cost or FVOCI as described above are measured at FVTPL. This includes all derivative financial assets. On initial recognition, the Group may irrevocably designate a financial asset that otherwise meets the requirements to be measured at amortized cost or at FVOCI as at FVTPL if doing so eliminates or significantly reduces an accounting mismatch that would otherwise arise.

#### Financial assets: Business model assessment

The Group makes an assessment of the objective of the business model in which a financial asset is held at investment level because this best reflects the way the business is managed and information is provided to management. The information considered includes:

- the stated policies and objectives for each of such investments and the operation of those policies in practice.
- the risks that affect the performance of the business model (and the financial assets held within that business model) and how those risks are managed;
- the frequency, volume and timing of sales of financial assets in prior periods, the reasons for such sales and expectations about future sales activity.

Transfers of financial assets to third parties in transactions that do not qualify for derecognition are not considered sales for this purpose, consistent with the Group's continuing recognition of the assets.

Financial assets that are held for trading or are managed and whose performance is evaluated on a fair value basis are measured at FVTPL.

### Financial assets: Assessment whether contractual cash flows are solely payments of principal and interest

For the purposes of this assessment, 'principal' is defined as the fair value of the financial asset on initial recognition. 'Interest' is defined as consideration for the time value of money and for the credit risk associated with the principal amount outstanding during a particular period of time and for other basic lending risks and costs (e.g. liquidity risk and administrative costs), as well as a profit margin.

In assessing whether the contractual cash flows are solely payments of principal and interest, the Group considers the contractual terms of the instrument. This includes assessing whether the financial asset contains a contractual term that could change the timing or amount of contractual cash flows such that it would not meet this condition. In making this assessment, the Group considers:

- contingent events that would change the amount or timing of cash flows;
- terms that may adjust the contractual coupon rate, including variable interest rate features;
- prepayment and extension features; and
- terms that limit the Group's claim to cash flows from specified assets (e.g. non-recourse features).

#### 3. Significant accounting policies (continued)

### 3.7 Financial instruments (continued)

#### Financial assets: Subsequent measurement and gains and losses

Financial assets at FVTPL	These assets are subsequently measured at fair value. Net gains and losses, including any interest or dividend income, are recognized in profit or loss.
Financial assets at amortised cost	These assets are subsequently measured at amortized cost using the effective interest method. The amortized cost is reduced by impairment losses. Interest income, foreign exchange gains and losses and impairment are recognized in profit or loss. Any gain or loss on derecognition is recognized in profit or loss.
Equity investments at FVOCI	These assets are subsequently measured at fair value. Dividends are recognized as income in profit or loss unless the dividend clearly represents a recovery of part of the cost of the investment. Other net gains and losses are recognized in OCI and are not reclassified to profit or loss.

#### Financial liabilities: Classification, subsequent measurement and gains and losses

Financial liabilities are classified as measured at amortized cost or FVTPL. A financial liability is classified as at FVTPL if it is classified as held for trading, or it is a derivative or it is designated as such on initial recognition. Financial liabilities at FVTPL are measured at fair value and net gains and losses, including any interest expense, are recognized in profit or loss. Other financial liabilities are subsequently measured at amortized cost using the effective interest method. Interest expense and foreign exchange gains and losses are recognized in profit or loss. Any gain or loss on de recognition is also recognized in profit or loss.

#### iii) De recognition

#### Financial assets

The Group derecognizes a financial asset when the contractual rights to the cash flows from the financial asset expire, or it transfers the rights to receive the contractual cash flows in a transaction in which substantially all of the risks and rewards of ownership of the financial asset are transferred or in which the Group neither transfers nor retains substantially all of the risks and rewards of ownership and does not retain control of the financial asset.

If the Group enters into transactions whereby it transfers assets recognized on its balance sheet, but retains either all or substantially all of the risks and rewards of the transferred assets, the transferred assets are not derecognized.

#### Financial liabilities

The Group derecognizes a financial liability when its contractual obligations are discharged or cancelled, or expire.

The Group also derecognizes a financial liability when its terms are modified and the cash flows under the modified terms are substantially different. In this case, a new financial liability based on the modified terms is recognized at fair value. The difference between the carrying amount of the financial liability extinguished and the new financial liability with modified terms is recognized in profit or loss.

### iv) Off setting

Financial assets and financial liabilities are offset and the net amount presented in the balance sheet when, and only when, the Group currently has a legally enforceable right to set off the amounts and it intends either to settle them on a net basis or to realize the asset and settle the liability simultaneously.

#### 3. Significant accounting policies (continued)

## 3.8 Impairment

#### i. Impairment of financial instruments

The Group recognizes loss allowances for expected credit losses on financial assets measured at amortized cost.

At each reporting date, the Group assesses whether financial assets carried at amortized cost are credit impaired. A financial asset is 'credit impaired' when one or more events that have a detrimental impact on the estimated future cash flows of the financial asset have occurred.

Loss allowances for trade receivables and other financial assets are always measured at an amount equal to lifetime expected credit losses. Lifetime expected credit losses are the expected credit losses that result from all possible default events over the expected life of a financial instrument.

In all cases, the maximum period considered when estimating expected credit losses is the maximum contractual period over which the Group is exposed to credit risk.

### Measurement of expected credit losses

Expected credit losses are a probability weighted estimate of credit losses. Credit losses are measured as the present value of all cash shortfalls (i.e. the difference between the cash flows due to the Group in accordance with the contract and the cash flows that the Group expects to receive).

### Presentation of allowance for expected credit losses in the balance sheet

Loss allowances for financial assets measured at amortized cost are deducted from the gross carrying amount of the assets.

#### Write-off

The gross carrying amount of a financial asset is written off (either partially or in full) to the extent that there is no realistic prospect of recovery. This is generally the case when the Group determines that the debtor does not have assets or sources of income that could generate sufficient cash flows to repay the amounts subject to the write off.

## ii. Impairment of non-financial assets

The Group's non-financial assets, other than inventories and deferred tax assets, are reviewed at each reporting date to determine whether there is any indication of impairment. If any such indication exists, then the asset's recoverable amount is estimated.

Goodwill is tested annually for impairment.

For impairment testing, assets that do not generate independent cash inflows are grouped together into cash-generating units (CGUs). Each CGU represents the smallest group of assets that generates cash inflows that are largely independent of the cash inflows of other assets or CGUs. Goodwill arising from a business combination is allocated to CGUs or groups of CGUs that are expected to benefit from the synergies of the combination.

The recoverable amount of a CGU (or an individual asset) is the higher of its value in use and its fair value less costs to sell. Value in use is based on the estimated future cash flows, discounted to their present value using a pre-tax discount rate that reflects current market assessments of the time value of money and the risks specific to the CGU (or the asset).

An impairment loss is recognized if the carrying amount of an asset or CGU exceeds its estimated recoverable amount. Impairment losses are recognized in profit or loss.

In respect of assets for which impairment loss has been recognized in prior periods, the Group reviews at each reporting date whether there is any indication that the loss has decreased or no longer exists. An impairment loss is reversed if there has been a change in the estimates used to determine the recoverable amount. Such a reversal is made only to the extent that the asset's carrying amount does not exceed the carrying amount that would have been determined, net of depreciation or amortization, if no impairment loss had been recognized.

#### 3. Significant accounting policies (continued)

#### 3.9 Leases

#### i. Determining whether an arrangement contains a lease

At inception of an arrangement, it is determined whether the arrangement is or contains a lease. At inception or on reassessment of the arrangement that contains a lease, the payments and other consideration required by such an arrangement are separated into those for the lease and those for other elements on the basis of their relative fair values.

#### ii. Group as a lessee

The Group accounts for each lease component within the contract as a lease separately from non-lease components of the contract and allocates the consideration in the contract to each lease component on the basis of the relative stand-alone price of the lease component and the aggregate stand-alone price of the non-lease components.

The Group recognises right-of-use asset representing its right to use the underlying asset for the lease term at the lease commencement date. The cost of the right-of-use asset measured at inception shall comprise of the amount of the initial measurement of the lease liability adjusted for any lease payments made at or before the commencement date less any lease incentives received, plus any initial direct costs incurred and an estimate of costs to be incurred by the lessee in dismantling and removing the underlying asset or restoring the underlying asset or site on which it is located. The right-of-use assets is subsequently measured at cost less any accumulated depreciation, accumulated impairment losses, if any and adjusted for any remeasurement of the lease liability. The right-of-use assets is depreciated using the straight-line method from the commencement date over the shorter of lease term or useful life of right-of-use asset.

The estimated useful lives of right-of-use assets are determined on the same basis as those of property, plant and equipment. Right-of-use assets are tested for impairment whenever there is any indication that their carrying amounts may not be recoverable. Impairment loss, if any, is recognised in the statement of profit and loss. The Group measures the lease liability at the present value of the lease payments that are not paid at the commencement date of the lease. The lease payments are discounted using the interest rate implicit in the lease, if that rate can be readily determined. If that rate cannot be readily determined, the Group uses incremental borrowing rate. The lease payments shall include fixed payments, variable lease payments, residual value guarantees, exercise price of a purchase option where the Group is reasonably certain to exercise that option and payments of penalties for terminating the lease, if the lease term reflects the lessee exercising an option to terminate the lease.

The Group determines its incremental borrowing rate by obtaining interest rates from various external financing sources and makes certain adjustments to reflect the terms of the lease and type of the asset leased.

The lease liability is subsequently remeasured by increasing the carrying amount to reflect interest on the lease liability, reducing the carrying amount to reflect the lease payments made and remeasuring the carrying amount to reflect any reassessment or lease modifications or to reflect revised in-substance fixed lease payments. The Group recognises the amount of the re-measurement of lease liability due to modification as an adjustment to the right-of-use asset and statement of profit and loss depending upon the nature of modification. Where the carrying amount of the right-of-use asset is reduced to zero and there is a further reduction in the measurement of the lease liability, the Group recognises any remaining amount of the re-measurement in statement of profit and loss.

The Group has elected not to apply the requirements of Ind AS 116 Leases to short-term leases of all assets that have a lease term of 12 months or less. The lease payments associated with these leases are recognized as an expense on a straight-line basis over the lease term.

#### 3. Significant accounting policies (continued)

#### 3.9 Leases (continued)

#### iii. Group as a lessor

At the inception of the lease the Group classifies each of its leases as either an operating lease or a finance lease. The Group recognises lease payments received under operating leases as income on a straight-line basis over the lease term. In case of a finance lease, finance income is recognised over the lease term based on a pattern reflecting a constant periodic rate of return on the lessor's net investment in the lease. When the Group is an intermediate lessor it accounts for its interests in the head lease and the sub-lease separately. It assesses the lease classification of a sub-lease with reference to the right-of-use asset arising from the head lease, not with reference to the underlying asset. If a head lease is a short term lease to which the Group applies the exemption described above, then it classifies the sub-lease as an operating lease.

If an arrangement contains lease and non-lease components, the Group applies Ind AS 115 Revenue from contracts with customers to allocate the consideration in the contract.

#### 3.10 Recognition of interest income or interest expense

Interest income or expense is recognized using the effective interest method.

The 'effective interest rate' is the rate that exactly discounts estimated future cash payments or receipts through the expected life of the financial instrument to the gross carrying amount of the financial asset or the amortized cost of the financial liability.

In calculating interest income and expense, the effective interest rate is applied to the gross carrying amount of the asset (when the asset is not credit-impaired) or to the amortized cost of the liability.

Dividend income on mutual fund is recognised in profit or loss on the date on which the right to receive payment is established.

## 3.11 Income tax

Income tax comprises current and deferred tax. It is recognized in profit or loss except to the extent that it relates to an item recognized directly in equity or in other comprehensive income.

#### i. Current tax

Current tax comprises the expected tax payable or receivable on the taxable income or loss for the year and any adjustment to the tax payable or receivable in respect of previous years. The amount of current tax reflects the best estimate of the tax amount expected to be paid or recoverable from tax authorities after considering the uncertainty, if any, related to income taxes. It is measured using tax rates (and tax laws) enacted or substantively enacted by the reporting date.

Current tax assets and current tax liabilities are offset only if there is a legally enforceable right to set off the recognized amounts, and it is intended to realize the asset and settle the liability on a net basis or simultaneously.

#### ii. Deferred tax

Deferred tax is recognized in respect of temporary differences between the carrying amounts of assets and liabilities for financial reporting purposes and the corresponding amounts used for taxation purposes. Deferred tax is also recognized in respect of carried forward tax losses and tax credits.

Deferred tax assets are recognized to the extent that it is probable that future taxable profits will be available against which they can be used. The existence of unused tax losses is strong evidence that future taxable profit may not be available. Therefore, in case of a history of recent losses, the Group recognizes a deferred tax asset only to the extent that it has sufficient taxable temporary differences or there is convincing other evidence that sufficient taxable profit will be available against which such deferred tax asset can be realized.

#### 3. Significant accounting policies (continued)

#### 3.11 Income tax (continued)

Deferred tax assets – unrecognized or recognized, are reviewed at each reporting date and are recognized/ reduced to the extent that it is probable/ no longer probable respectively that the related tax benefit will be realized.

Deferred tax is measured at the tax rates that are expected to apply to the period when the asset is realized or the liability is settled, based on the laws that have been enacted or substantively enacted by the reporting date. The measurement of deferred tax reflects the tax consequences that would follow from the manner in which the Group expects, at the reporting date, to recover or settle the carrying amount of its assets and liabilities.

Deferred tax assets and liabilities are offset if there is a legally enforceable right to offset current tax liabilities and assets, and they relate to income taxes levied by the same tax authority on the same taxable entity, or on different tax entities, but they intend to settle current tax liabilities and assets on a net basis or their tax assets and liabilities will be realized simultaneously.

#### 3.12 Borrowing cost

Borrowing costs are interest and other costs (including exchange differences relating to foreign currency borrowings to the extent that they are regarded as an adjustment to interest costs) incurred in connection with the borrowing of funds. Borrowing costs directly attributable to acquisition or construction of an asset which necessarily take a substantial period of time to get ready for their intended use are capitalized as part of the cost of that asset. Other borrowing costs are recognized as an expense in the period in which they are incurred.

### 3.13 Earnings per share

The basic earnings per share is computed by dividing the net profit after tax for the year attributable to equity shareholders by the weighted average number of equity shares outstanding during the year.

The number of shares used in computing diluted earnings per share comprises the weighted average number of shares considered for deriving basic earnings per share and also the weighted average number of equity shares that could have been issued on the conversion of all dilutive potential equity shares. Dilutive potential equity shares are deemed converted as of the beginning of the period unless issued at a later date. In computing dilutive earning per share, only potential equity shares that are dilutive i.e. which reduces earnings per share or increases loss per share are included.

#### 3.14 Cash-flow statement

Cash flows are reported using the indirect method, whereby net profit before tax is adjusted for the effects of transactions of a non-cash nature and any deferrals or accruals of past or future cash receipts or payments. The cash flows from regular revenue generating, investing and financing activities of the Group are segregated.

#### 3.15 Cash and cash equivalents

Cash and cash equivalents comprise cash at bank and on hand and short-term deposits with an original maturity of three months or less which are subject to insignificant risk of changes in value.

## 3. Significant accounting policies (continued)

#### 3.16 Contingent liabilities and assets

Contingent liabilities are disclosed when there is a possible obligation arising from past events, the existence of which will be confirmed only by the occurrence or non-occurrence of one or more uncertain future events not wholly within the control of the Company or a present obligation that arises from past events where it is either not probable that an outflow of resources will be required to settle or a reliable estimate of the amount cannot be made, is termed as a contingent liability. The existence of a contingent liability is disclosed in the notes to the financial statements.

Contingent asset is not recognised in consolidated financial statements since this may result in the recognition of income that may never be realised. However, when the realisation of income is virtually certain, then the related asset is not a contingent asset and is recognized.

Provisions, contingent liabilities and contingent assets are reviewed at each Balance Sheet date

#### 3.17 Non-current assets classified as held for sale

Assets are classified as held for disposal and stated at the lower of carrying amount and fair value less costs to sell. To classify any Asset as "Asset classified as held for sale" the asset must be available for immediate sale and its sale must be highly probable. Such assets or group of assets are presented separately in the Balance Sheet, in the line "Assets classified as held for sale". Once classified as held for sale, intangible assets and Property Plant Equipment are no longer amortised or depreciated.

# **Annexure VI - Notes to Restated Consolidated Financial Information**

(All amounts are in Indian Rupees in millions, unless otherwise stated)

1 Property, plant and equipment and capital work-in-progress

Particulars	Freehold	Buildings	Leasehold	Furniture	Electrical	Plant and	Tools and	Motor car	Computer	Office	Motor cycles	Total	Capital work	Total
	land	#	improvements	and fixtures	equipment	machinery	equipment		equipment	equipment	and trucks	(A)	in-progress (B)	(A+B)
Gross carrying value													\ \ \ \ \ \ \ \ \ \ \ \ \ \ \ \ \ \ \	
Balance at 1 April 2020	107.39	580.35	656.07	264.21	125.18	569.99	65.45	423.52	114.19	69.42	23.94	2,999.71	293.67	3,293.38
Additions	-	63.22	107.46	55.23	24.45	70.21	5.91	68.44	19.25	15.41	0.94	430.52	121.96	552.48
Disposals	15.42	4.01	7.75	3.46	0.15	3.11	-	129.14	1.15	0.41	2.38	166.98	242.54	409.52
Balance at 31 March 2021	91.97	639.56	755.78	315.98	149.48	637.09	71.36	362.82	132.29	84.42	22.50	3,263.25	173.09	3,436.34
Balance at 1 April 2021	91.97	639.56	755.78	315.98	149.48	637.09	71.36	362.82	132.29	84.42	22.50	3,263.25	173.09	3,436.34
Additions	-	51.71	217.58	61.97	32.31	80.88	9.97	29.74	23.93	12.63	6.42	527.14	245.62	772.76
Disposals		2.17	0.68	7.14	0.89	3.34	0.33	82.89	47.05	2.51	2.93	149.93	295.43	445.36
Balance at 31 March 2022	91.97	689.10	972.68	370.81	180.90	714.63	81.00	309.67	109.17	94.54	25.99	3,640.46	123.28	3,763.74
Balance at 1 April 2022	91.97	689.10	972.68	370.81	180.90	714.63	81.00	309.67	109.17	94.54	25.99	3,640.46	123.28	3,763.74
Additions	-	47.05	211.09	73.96	37.57	120.66	12.53	35.18	33.94	16.63	0.98	589.59	294.39	883.98
Acquisition through business combination - Refer Note 36	-	148.33	-	19.25	6.36	16.92	17.98	4.95	3.20	10.64	16.05	243.68	1.17	244.85
Disposals	-	0.09	9.91	27.37	5.80	59.26	13.41	71.57	18.65	17.04	1.78	224.88	341.58	566.46
Balance at 31 March 2023	91.97	884.39	1,173.86	436.65	219.03	792.95	98.10	278.23	127.66	104.77	41.24	4,248.85	77.26	4,326.11
Accumulated depreciation Balance at 1 April 2020 Depreciation for the year	<del>-</del>	38.54 78.45	160.69 39.23	86.65 33.83	47.70 16.33	143.52 66.23	25.87 7.28	128.95 59.54	68.57 27.63	33.51 12.89	6.99 2.71	740.99 344.12	-	740.99 344.12
	-													
Disposals  Release et 21 March 2021		0.13	1.11	2.89	0.12	2.20	22.15	57.08	0.97	0.40	1.16	66.06	-	66.06
Balance at 31 March 2021		<b>116.86</b> 116.86	<b>198.81</b> 198.81	<b>117.59</b> 117.59	<b>63.91</b> 63.91	<b>207.55</b> 207.55	<b>33.15</b> 33.15	131.41 131.41	<b>95.23</b> 95.23	<b>46.00</b> 46.00	<b>8.54</b> 8.54	1,019.05 1,019.05		1,019.05
Balance at 1 April 2021	-	18.31	56.01	34.69	15.82	53.31	7.08	49.64	24.96	13.44	2.91	276.17	-	1,019.05 276.17
Depreciation for the year	-	0.14	0.37	5.75	0.79	2.09	0.31	57.56	46.83	2.36	2.61	118.81	-	118.81
Disposals  Balance at 31 March 2022		135.03	254.45	146.53	78.94	258.77	39.92	123.49	73.36	57.08	8.84	1,176.41	-	1,176.41
Balance at 1 April 2022		135.03	254.45	146.53	78.94	258.77	39.92	123.49	73.36	57.08	8.84	1,176.41	-	1,176.41
Depreciation for the year	-	52.56	60.05	37.81	18.87	56.60	8.76	39.88	21.13	14.73	3.59	313.98	- -	313.98
Disposals	<del>-</del>	0.87	1.13	26.20	5.59	48.81	12.98	45.23	17.92	16.53	1.63	176.89		176.89
Balance at 31 March 2023		186.72	313.37	158.14	92.22	266.56	35.70	118.14	76.57	55.28	10.80	1,313.50	_	1,313.50
Dalance at 31 March 2023		100.72	313.37	130.14	72.22	200.30	33.70	110.14	70.37	33,20	10.00	1,015.50	<del>-</del>	1,010.30
Net carrying amount														
At 31 March 2023	91.97	697.67	860.49	278.51	126.81	526.39	62.40	160.09	51.09	49.49	30.44	2,935.35	77.26	3,012.61
At 31 March 2022	91.97	554.07	718.23	224.28	101.96	455.86	41.08	186.18	35.81	37.46	17.15	2,464.05	123.28	2,587.33
At 31 March 2021	91.97	522.70	556.97	198.39	85.57	429.54	38.21	231.41	37.06	38.42	13.96	2,244.20	173.09	2,417.29

<sup>#</sup> Buildings disclosed above includes showrooms and service centers constructed on the land taken under long term lease. The summary is as follows;

Particulars	As at 31 M	larch 2023	As at 31 Ma	rch 2022	As at 31 March 2021		
1 at ticular s	Gross block	Net block	Gross block	Net block	Gross block	Net block	
Building	769.87	554.27	684.37	534.53	619.35	497.78	

# **Annexure VI - Notes to Restated Consolidated Financial Information**

(All amounts are in Indian Rupees in millions, unless otherwise stated)

# 1 Property, plant and equipment and capital work-in-progress (continued)

## a) Title deeds of immovable properties not held in the name of the Company

a) The decas of minovable properties not need in the name of the company				
Description	As at	As at	As at	
	31 March	31 March	31 March	
	2023	2022	2021	
Title deeds held in the name of the company	The Company			
Whether title deed holder is a promoter, director or relative of promoter/director or employee of promoter/director	Not applicable			
Reason for not being held in the name of the Company	No			

# b) Ageing of capital work in progress (CWIP)

Capital work-in-progress represents expenditure towards construction of new workshops/ service centres.

# As at 31 March 2023

	Amount in CWIP for a period of					
Description	Less than 1 year	1-2 years	2-3 years	More than 3 years	Total	
Projects in progress	77.10	0.16	-	-	77.26	
Projects temporarily suspended	-	-	-	-	-	
	77.10	0.16	-	-	77.26	

# As at 31 March 2022

	Amount in CWIP for a period of					
Description	Less than 1 year	1-2 years	2-3 years	More than 3 years	Total	
Projects in progress	123.06	0.22	-	-	123.28	
Projects temporarily suspended	-	-	-	-	-	
	123.06	0.22	-	-	123.28	

# As at 31 March 2021

		Amount in CWIP for a period of						
Description	Less than 1 year	1-2 years	2-3 years	More than 3 years	Total			
Projects in progress	22.35	150.74	-	-	173.09			
Projects temporarily suspended	-	-	-	-	-			
	22.35	150.74	-	-	173.09			

# **Annexure VI - Notes to Restated Consolidated Financial Information**

(All amounts are in Indian Rupees in millions, unless otherwise stated)

# c) Details of Capital Work-in-progress, whose completion is overdue or has exceeded its cost compared to its orginal plan

# As at 31 March 2023

THE WAY OF THE THE TOTAL THE TANK THE T								
Description I		To be completed in						
	Less than 1	1.2 W	2.2 W	More Than 3	T-4-1			
	Year	1-2 Years 2-3 Years	2-3 Years	Years	Total			
Pre- Owned Cars - Chalakudy	3.50	_	-	-	3.50			
Veppampattu E outlet (Sales & Service)	14.22	-	-	-	14.22			

# As at 31 March 2022

	To be completed in					
Description	Less than 1 Year	1-2 Years	2-3 Years	More Than 3 Years	Total	
Project - Trivandrum Commercial Vehicles Showroom	1.67	-	-	-	1.67	

# As at 31 March 2021

		To be completed in						
	Less than 1 Year	1-2 Years	2-3 Years	More Than 3 Years	Total			
Project - corporate office renovation	5.50	-	-	-	5.50			
Project - Payyanur PDI	18.49	1	-	-	18.49			
Project Arena Kannur	44.33	1	-	-	44.33			
Project Iritty service	0.55	-	-	-	0.55			
Project Nedumanagadu service	3.31	-	-	-	3.31			

d) For details of property, plant and equipment pledged, refer note 11.

(All amounts are in Indian Rupees in millions, unless otherwise stated)

# 2 Other intangible assets

Particulars	Computer software	Supplier Relationship	Brand and non- compete fee	Total (A)	Goodwill (Refer Note below) (B)	Intangible Assets under development (C)	Total (A+B)
Reconciliation of carrying amount							
Gross carrying value							
Balance at 1 April 2020	31.08	-	97.37	128.45	-	-	128.45
Additions/transfers	9.07	-	-	9.07	11.80	-	20.87
Balance at 31 March 2021	40.15	-	97.37	137.52	11.80	-	149.32
Balance at 1 April 2021	40.15	-	97.37	137.52	11.80	-	149.32
Additions/transfers	2.47	-	-	2.47	-	-	2.47
Balance at 31 March 2022	42.62	-	97.37	139.99	11.80	-	151.79
Balance at 1 April 2022	42.62	-	97.37	139.99	11.80	-	151.79
Additions/transfers	4.44	-	20.00	24.44	-	3.34	27.78
Acquisition through business combination - Refer Note	6.53	90.30	42.06		103.67	-	
36				138.89			242.56
Disposals	0.88	-	-	0.88	-	0.92	1.80
Balance at 31 March 2023	52.71	90.30	159.43	302.44	115.47	2.42	420.33
Accumulated amortisation							
Balance at 1 April 2020	13.25	-	59.28	72.53	-	-	72.53
Amortisation for the year	10.22	-	4.90	15.12	-	_	15.12
Balance at 31 March 2021	23.47	-	64.18	87.65	-	-	87.65
Balance at 1 April 2021	23.47	-	64.18	87.65	-	-	87.65
Amortisation/impairment for the year	7.76	-	5.53	13.29	-	-	13.29
Balance at 31 March 2022	31.23	-	69.71	100.94	-	-	100.94
Balance at 1 April 2022	31.23	-	69.71	100.94	-	-	100.94
Amortisation for the year	7.69	3.01	9.39	20.09	-	-	20.09
Disposals / write off	0.87	-	-	0.87	-	-	0.87
Balance at 31 March 2023	38.05	3.01	79.10	120.16	-	-	120.16
Net carrying amount							
At 31 March 2023	14.66	87.29	80.33	182.28	115.47	2.42	300.17
At 31 March 2022	11.39	_	27.66	39.05	11.80	-	50.85
At 31 March 2021	16.68	_	33.19	49.87	11.80	-	61.67

Ageing schedule of intangible assets under development

# As at 31 March 2023

Intangible assets under development		Amount in intangible assets under development for a period of						
	Less than 1 year	1-2 Year	2-3 Years	More than 3 years	Total			
Projects in progress	2.42	1	-	-	2.42			
Projects temporarily suspended	-	1	-	-	-			
Total	2.42	-	-	-	2.42			

# As at 31 March 2022

Intangible assets under development		Amount in intangible assets under development for a period of						
	Less than 1 year	1-2 Year	2-3 Years	More than 3 years	Total			
Projects in progress	-	-	-	-	-			
Projects temporarily suspended	-	1	-	-	-			
Total	-		-	-	-			

# As at 31 March 2021

Intangible assets under development		Amount in intangible assets under development for a period of					
	Less than 1 year	year 1-2 Year 2-3 Years More than 3 years		Total			
Projects in progress	-	-	-	-	-		
Projects temporarily suspended	-	1	-	-	-		
Total	-	1	-	-	-		

# Impairment testing for CGUs containing goodwill

For the purposes of impairment testing, goodwill has been allocated to the Group's Cash generating units ('CGU') (operating divisions) as follows;

Particulars	As at 31 March 2023	As at 31 March 2022	
Keracon Equipment Private Limited	103.67	-	-
Other units without significant goodwill	11.80	11.80	11.80
	115.47	11.80	11.80

# **Keracon Equipment Private Limited**

Goodwill is tested for impairment annually in accordance with the Group's procedure for determining the recoverable value of such assets.

The recoverable amount of the CGUs was based on its value in use, determined by discounting the future cash flows to be generated from the continuing use of the CGU. The recoverable amount of the CGU was determined to be higher than its carrying amount and therefore goodwill is not impaired at the balance sheet date. Key assumptions on which the Group has based its

(In percent)	As at 31 March 2023	As at 31 March 2022	
Discount rate	15%	-	-
Terminal value growth rate	2%	-	-
Budgeted EBITDA growth rate	4%	_	_

The discount rate was a pre-tax measure based on the rate of 10-year government bonds issued by the government in the relevant market and in the same currency as the cash flows, adjusted for a risk premium to reflect both the increased risk of investing in equities generally and the systematic risk of the specific CGU.

Five years of cash flows were included in the discounted cash flow model. A long-term growth rate into perpetuity has been determined based on the expected long term growth in EBITDA as estimated by management.

Management believes that any reasonable possible change in any of these assumptions would not cause the carrying amount to exceed its recoverable amount.

# Annexure VI - Notes to Restated Consolidated Financial Information (continued)

(All amounts are in Indian Rupees in millions, unless otherwise stated)

(1 in amounts are in manan respects in minions, unless otherwise stated)	As at 31 March 2023	As at 31 March 2022	As at 31 March 2021
3 Investments	31 Waren 2023	31 March 2022	51 March 2021
Non-current investments, unquoted			
Investments in equity shares at FVTPL			
Loginomic Tech Solutions Private Limited	2.40	2.40	2.40
9,600 equity shares of Rs. 10 each	2.10	2.10	2.10
Less: Loss on fair value of investments	(2.40)	(2.40)	(2.40)
Investments in preference shares at FVTPL	(2.10)	(2.10)	(2.10)
Prabal Motors Private Limited (formerly known as Popular Kuttukaran Cars	<u>-</u>	0.20	0.20
Private Limited)		0.20	0.20
20,000 redeemable preference shares of face value of Rs. 10 each			
Non-current investment in others, FVTPL			
Quoted	15.00	20.04	10.15
Investments in Equity Instruments (valued at FMV), fully paid up	17.99	20.94	18.17
Unquoted			
Investment in mutual funds	39.70	23.17	30.84
	57.69	44.31	49.21
Aggregate book value of non-current investments-unquoted	42.10	25.77	33.44
Aggregate book/ market value of non-current investments-quoted	17.99	20.94	18.17
Aggregate provision for loss on fair value of investment	(2.40)	(2.40)	(2.40)
Current investments Investment in debentures at FVTPL			
Investment in debentures at FVII E  Investment in debentures measured at fair value through profit or loss	_	15.89	_
Investment in liquid mutual funds	2.24	-	- -
	2.24	15.89	_
Aggregate book value of current investments-unquoted	2.24	15.89	-
· ·			
4 Other financial assets			
Non-current			
Considered good - Unsecured			
Rent and other deposits	374.76	302.86	277.57
Balance with bank held as margin money (due to mature after 12 months from the reporting date)*	4.41	26.51	
	<u>379.17</u>	329.37	277.57
Current			
Considered good - Unsecured	44.50	50.00	16.26
Rent and other deposits  Dues from others	44.73	58.93	46.36
Less: Allowances for expected credit loss	5.00 (5.00)	5.00 (5.00)	5.00
Less. Allowances for expected credit loss	44.73	58.93	(5.00) <b>46.36</b>
	44.73	30.73	40.30
* This represents bank gurantee deposits given to various vendors in relation to purchase of goods and services.			
5 Other assets			
Non-current			
Considered good - Unsecured			
Capital advances	29.08	31.01	15.15
Less: allowances for expected credit loss	(5.58)	(4.18)	-
Prepayments	135.03	115.35	90.20
Balance with statutory / government authorities	34.73	34.72	37.84
Balance with statutory / go vernment authorities	193.26	176.90	143.19
Current		170.70	145,17
Considered good - Unsecured			
Prepayments #	93.04	89.23	33.79
Balance with statutory/ government authorities	159.21	219.91	157.04
Advance to staff	1.50	0.81	0.46
Balance with Life Insurance Corporation Gratuity Fund, net (refer note 28)	2.04	-	11.76
Payment to vendors for supply of goods and services	169.12	80.93	82.46
A	424.91	390.88	285.51
	618.17	567.78	428.70

<sup>#</sup> Prepayments include the expenditure incurred by the Company amounting to Rs. 58.37 million as on 31 March 2023 (Rs. 52.80 million as on 31 March 2022) towards the proposed initial public offer which has been classified under "other current assets" in the financial statements. The Company expects to recover certain amounts from the shareholders and the balance amount would be charged-off to securities premium account in accordance with Section 52 of the Companies Act, 2013 upon the shares being issued.

The Company has not given any loan to their directors during years ended 31 March 2023, 31 March 2022 and 31 March 2021.

# Annexure VI - Notes to Restated Consolidated Financial Information (continued)

(All amounts are in Indian Rupees in millions, unless otherwise stated)

	As at	As at	As at
	31 March 2023	31 March 2022	31 March 2021
6 Inventories			
(Valued at lower of cost and net realisable value)			
New vehicles	2,904.37	2,490.89	2,194.63
Pre-owned vehicles	461.21	442.66	364.71
Spares and lubricants	904.01	614.22	554.74
Accessories	143.58_	118.73	70.99
	4,413.17	3,666.50	3,185.07
Less: Provision for obsolete inventory	(63.70)	(46.12)	(68.24)
	4,349.47	3,620.38	3,116.83

Closing stock includes value of goods in transit of new vehicles for Rs. 987.77 million (31 March 2022:Rs. 1,349.96 million,31 March 2021:Rs 1,330.54 million), accessories for Rs.27.11 (31 March 2022:Rs. 27.78 million,31 March 2021:Rs 18.86 millions) and spares and lubricants for Rs. 65.94 million (31 March 2022: Rs. 55.42 million,31 March 2021:Rs. 45.81 million)

# 7 Trade receivables

Unsecured, considered good			
From related parties (refer note 33)	0.19	10.03	3.06
Other than related parties	2,237.65	1,755.98	1,604.21
	2,237.84	1,766.01	1,607.27
Unsecured, credit impaired			
From related parties (refer note 33)		-	-
Other than related parties	60.94	49.50	50.50
	60.94	49.50	50.50
Less: allowances for expected credit loss (refer note 29 B(ii))	(60.94)	(49.50)	(50.50)
Net trade receivables	2,237.84	1,766.01	1,607.27

For details of trade receivables pledged, refer note 11.

The Group's exposure to credit and currency risks and loss allowances related to trade receivables are disclosed in note 29.

Trade receivables ageing schedule

## As at 31 March 2023

	Outstanding for following periods from due date of payment								
	Not due	Less than 6 months	6 months - 1 year	1-2 year	2-3 years	More than 3 years	Total		
i)Undisputed trade receivables – considered good	13.42	2,125.58	20.99	5.51	-	-	2,165.50		
ii)Undisputed trade receivables – which have significant increase in credit risk	-	65.58	5.96	0.16	0.17	0.47	72.34		
iii)Undisputed trade receivables – credit impaired	-	9.55	12.04	25.68	4.16	9.51	60.94		
	13.42	2,200.71	38.99	31.35	4.33	9.98	2,298.78		

# As at 31 March 2022

	Outstanding for following periods from due date of payment								
Description	Not due	Less than 6	6 months - 1	1 2 years	2.2 22000	More than 3	Total		
	Not due	months	year	1-2 years	2-3 years	years	Total		
i)Undisputed trade receivables – considered good	18.88	1,659.43	9.69	8.05	-	-	1,696.05		
ii)Undisputed trade receivables – which have significant increase in credit risk	-	-	69.06	0.90	-	-	69.96		
iii)Undisputed trade receivables – credit impaired	-	12.75	9.09	21.94	5.72	-	49.50		
	18.88	1,672.18	87.84	30.89	5.72	_	1,815.51		

# As at 31 March 2021

	Outstanding for following periods from due date of payment							
	Not due	Less than 6 months	6 months - 1 year	1-2 years	2-3 years	More than 3 years	Total	
i)Undisputed Trade receivables – considered good	19.61	1,572.18	15.48	-	-	-	1,607.27	
ii)Undisputed Trade Receivables – which have significant increase in credit risk	-	-	-	-	-	-	-	
iii)Undisputed Trade Receivables – credit impaired	-	8.54	6.57	30.18	5.21	-	50.50	
	19.61	1,580.72	22.05	30.18	5.21	-	1,657.77	

		As at 31 March 2023	As at 31 March 2022	As at 31 March 2021
8	Cash and cash equivalents			
	Balance with banks on current account	219.85	162.81	533.68
	Cheques on hand	4.10	6.79	7.71
	Cash on hand	14.30	14.36	13.69
	Cash and cash equivalents in balance sheet	238.25	183.96	555.08
	Less: Book overdrafts used for cash management purposes	-		1.67
	Cash and cash equivalents in the statement of cash flows	238.25	183.96	553.41
9	Bank balances other than cash and cash equivalents			
	Balance with banks held as margin money (due to mature more than 3 months but less than 12 months)*	43.35	19.56	38.92
		43.35	19.56	38.92

<sup>\*</sup>This represents bank gurantee deposits given to various vendors in relation to purchase of goods and services.

10

(All amounts and number of shares in Indian rupees million)

	As at 31 March 20	As at 31 March 2023		As at 31 March 2022		As at 31 March 2021	
0 Share capital	Number of shares	Amount	Number of shares	Amount	Number of shares	Amount	
Authorised							
Equity shares of Rs. 10 each (refer note (f) below)	15.00	150.00	15.00	150.00	15.00	150.00	
	15.00	150.00	15.00	150.00	15.00	150.00	
Issued, subscribed and paid-up							
Equity shares of Rs. 10 each, fully paid-up (refer note (f) below)	12.54	125.44	12.54	125.44	12.54	125.44	
	12.54	125.44	12.54	125.44	12.54	125.44	
Reconciliation of shares outstanding at the beginning and at the end of Equity shares of Rs. 10 each fully paid-up (refer note (f) below)	f the year						
At the beginning of the year	12.54	125.44	12.54	125.44	12.54	125.44	
Issued during the year							
At the end of the year	12.54	125.44	12.54	125.44	12.54	125.44	

## (a) Terms and rights attached to equity shares

The Company has a single class of equity shares. All the equity shares rank equally with regard to dividends and share in the Company's residual assets. The equity shares are entitled to receive dividend as declared from time to time. The voting rights of an equity shareholder on a poll (not on show of hands) are in proportion to share of paid-up equity capital of the Company. Voting rights cannot be exercised in respect of shares on which any call or other sums presently payable have not been paid. Failure to pay any amount called up on the shares may lead to the forfeiture of shares. On winding up of the Company, the holders of the equity shares will be entitled to receive the residual assets of the Company, remaining after the distribution of all preferential amounts, if any, in proportion to the number of equity shares held.

The Company is largely held by individuals and accordingly does not have a holding/ultimate holding company.

# (b) Details of shareholders holding more than 5% shares of the Company

	As at 31 Ma	As at 31 N	1arch 2022	As at 31 March 2021		
Equity shares of Rs. 10 each fully paid up held by (refer note (f) below)	Number of	% holding	Number of	% holding	Number of	% holding
	shares	in the class	shares	in the class	shares	in the class
a) BanyanTree Growth Capital II, LLC	4.27	34.01%	4.27	34.01%	4.27	34.01%
b) Francis K Paul - Promoter	2.75	21.93%	2.75	21.93%	2.75	21.93%
c) John K Paul - Promoter	2.75	21.93%	2.75	21.93%	2.75	21.93%
d) Naveen Philip - Promoter	2.75	21.93%	2.75	21.93%	2.75	21.93%

# (c) Details of shares held by promoters at the end of the year

	As at 31 March 2023			larch 2022	As at 31 March 2021	
Name of the promoters	Number of	% holding	Number of	% holding	Number of	% holding
	shares	in the class	shares	in the class	shares	in the class
a) Francis K Paul - Promoter	2.75	21.93%	2.75	21.93%	2.75	21.93%
b) John K Paul - Promoter	2.75	21.93%	2.75	21.93%	2.75	21.93%
c) Naveen Philip - Promoter	2.75	21.93%	2.75	21.93%	2.75	21.93%

There has been no change in the share holding pattern during the respective years.

# (d) Details of bonus shares issued during the five years immediately preceding the balance sheet date.

During the year ending 31 March 2019, 8.62 million equity shares of Rs. 10 each, fully paid up, has been allotted as bonus shares by capitalisation of general reserve.

# (e) Details of buyback and shares issued for consideration other than for cash in the five years immediately preceding the balance sheet date.

The group has not bought back any class of equity shares nor has there been any issue for consideration other than for cash during the period of five years immediate preceding the balance sheet date.

# (f) Note on share split

The Board of Directors of the Company, at its meeting held on 31 August 2023, had approved the sub division of the existing paid up share capital of the company from 12,544,289 equity shares of Rs. 10 each into 62,721,445 equity shares of Rs. 2 each, which is approved by the shareholders by an extra ordinary general meeting held on 8 September 2023. The record date of the split is 8 September 2023.

# **Annexure VI - Notes to Restated Consolidated Financial Information (continued)**

(All amounts are in Indian Rupees in millions, unless otherwise stated)

	As at	As at	As at
	31 March 2023	31 March 2022	31 March 2021
11 Borrowings			
Non-current			
Secured			
Loan from banks			
Term loans from banks	822.16	839.99	842.39
Loan from financial institutions			
Term loans from financial institutions	37.60	13.90	29.72
Vehicle loans from financial institutions	10.71	6.38	21.18
Unsecured			
Loans from directors (refer note 33)	40.85	20.28	-
	911.32	880.55	893.29
Current			
Secured			
Loan from banks			
Short term loans from banks	2,511.10	2,062.77	1,878.86
Current portion of term loan	322.97	246.80	126.00
Cash credit and overdraft facilities from banks	751.07	171.88	206.09
Loan from financial institutions			
Short term loans from financial institutions	299.51	192.73	191.64
Current portion of loan from financial institutions	44.75	57.54	149.49
Unsecured			
Short term loans from banks	63.83	-	-
Short term loans from financial institutions	87.51	53.83	48.87
Loans from directors (refer note 33)	58.00	53.00	36.18
	4,138.74	2,838.55	2,637.13
	5,050.06	3,719.10	3,530.42

# **Total borrowings**

<sup>(</sup>i) Information about the Group's exposure to interest rate and liquidity risks are included in note 29.

<sup>(</sup>ii) For details with respect to terms and conditions of borrowings, refer note 11A.

Borrowings (continued)
 A Statement of details of terms and conditions of the current and non-current borrowings.

				Saarrite tarrie
parent / subsidiaries	As at 31 March 2023	As at 31 March 2022	As at 31 March 2021	Security terms
Parent	372.34	292.72	361.48	Secured by: a) primary security by way of hypothecation of fixed assets (comprising plant and machinery, office equipments, inventories etc) of the Company funded by the term loan b) collateral security by way of equitable mortgage over immovable properties (comprising land and buildings) in the name of the Company. These movable and immovable properties are also pledged as securities for other loans. c) personal guarantees by John K Paul, Francis K Paul and Naveen Philip, directors of the Company. This borrowings carries an interest rate ranging from 9.50% to 10.05% p.a with a tenure of 48 to 84 months repayable in monthly installments which is maturing latest by year ending 31 March 2027.
Parent	427.88	470.84	379.08	Secured by: a) primary security by way of charge over all moveable properties (comprising plant and machinery, office equipments, inventories etc) created out of the term loan b) collateral security by way of equitable mortgage over immovable properties (comprising land and buildings) in the name of the Company. These movable and immovable properties are also pledged as securities for other loans. This borrowings carries an interest rate ranging from 9.00% to 9.25% p.a with a tenure of 48 to 60 months repayable in monthly installments which is
Subsidiaries	157.08	70.62		Secured by: a) primary security by way of hypothecation of fixed assets (comprising plant and machinery, office equipments, inventories etc) of the Company funded by the term loan b) collateral security by way of equitable mortgage over immovable properties (comprising land and buildings) in the name of the Company. These movable and immovable properties are also pledged as securities for other loans. c) personal guarantees by John K Paul, Francis K Paul and Naveen Philip, directors of the Company. This borrowings carries an interest rate ranging from 9.05% to 10.45% p.a with a tenure of 48 to 84 months repayable in monthly installments which is maturing latest by year ending 31 March 2026.
Subsidiaries	232.58	252.58		Secured by: a) primary security by way of charge over all moveable properties (comprising plant and machinery, office equipments, inventories etc) created out of the term loan b) collateral security by way of equitable mortgage over immovable properties (comprising land and buildings) in the name of the Company. These movable and immovable properties are also pledged as securities for other loans. This borrowings carries an interest rate ranging from 9.00% to 9.25% p.a with a tenure of 48 to 60 months repayable in monthly installments which is maturing latest by year ending 31 March 2026.
Subsidiaries	37.60	42.80		Secured by: a) a) primary security by way of hypothecation of fixed assets (comprising plant and machinery, office equipments, inventories etc) of the Company funded by the term loan b) personal guarantees by Naveen Philip, director of the company. This borrowings carries an interest rate ranging from 8.55% to 10.40% p.a. with a tenure of 24 to 48 months repayable in monthly installments which is maturing latest by year ending 31 March 2026.
Parent	4.65	11.94	32.67	Secured by: a) hypothecation of the respective motor vehicles and b) personal guarantees by John K Paul and Francis K Paul, directors of the Company. This borrowings carries an interest rate ranging from 7.55% to 9.35% p.a. with a tenure of 24 to 48 months repayable in monthly installments with maturity date ending latest by 31 March 2026.
Subsidiaries	6.06	23.12	31.51	Secured by: a) hypothecation of the respective motor vehicles and b) personal guarantees by John K Paul, Francis K Paul and Naveen Philip, directors of the company and promotor directors of the group. This borrowings carries an interest rate ranging from 7.15% to 16.00% p.a. with a tenure of 24 to 48 months repayable in monthly installments with maturity date ending latest by 31 March 2027.
1				<u> </u>
Subsidiaries	40.85	20.28	-	Represents the unsecured loan taken by certain subsidiaries from their directors where terms of repayment are not stipulated but mutually agreed that these loans are not repayable in the next 12 months as on the respective balance sheet dates.
Subsidiaries	751.07	171.88	206.09	Secured by: a) first charge on the current assets of the Group excluding specific charges given for inventory funding; b) collateral security by way of equitable mortgage of the immovable properties of the Group and c) personal guarantees by John K Paul, Francis K Paul and Naveen Philip, directors of the company and promotor directors of the group.
Parent	1,496.87	1,323.39	1,175.56	Secured by: a) exclusive charge on the stock and receivables funded by bank and marked with lien; b) equitable mortgage on residential property of the director & property belonging to the Group as collateral secutities and c) personal guarantees by John K Paul, Francis K Paul and Naveen Philip, directors of the Company.
Subsidiaries	1,014.23	739.38		Secured by: a) exclusive charge on the stock and receivables funded by bank and marked with lien; b) equitable mortgage on residential property of the director & property belonging to the Group as collateral secutities and c) personal guarantees by John K Paul, Francis K Paul and Naveen Philip, directors of the company and promotor directors of the group.
Subsidiaries	299.51	192.73	191.64	Secured by: a) equitable mortgage of common collateral securities of immovable properties belonging to Kuttukaran Trading Ventures and Kuttukaran Homes LLP; b) equitable mortgage of immovable properties belonging to directors of the Company c) personal guarantees by John K Paul, Francis K Paul and Naveen Philip, directors of the company and promotor directors of the group and d) corporate guarantee of Kuttukaran Trading Ventures.
	Parent  Subsidiaries  Subsidiaries  Subsidiaries  Subsidiaries  Subsidiaries  Subsidiaries  Subsidiaries	Borrowed by parent / subsidiaries         As at parent / 2023           Parent         372.34           Parent         427.88           Parent         427.88           Subsidiaries         157.08           Subsidiaries         232.58           Subsidiaries         37.60           Parent         4.65           Subsidiaries         6.06           Subsidiaries         751.07           Parent         1,014.23	Borrowed by parent / subsidiaries         As at 31 March 2023         As at 31 March 2022           Parent         372.34         292.72           Parent         427.88         470.84           Subsidiaries         157.08         70.62           Subsidiaries         232.58         252.58           Subsidiaries         37.60         42.80           Parent         4.65         11.94           Subsidiaries         6.06         23.12           Subsidiaries         751.07         171.88           Parent         1,496.87         1,323.39           Subsidiaries         1,014.23         739.38	parent         31 March 2023         31 March 2022         31 March 2021           Parent         372.34         292.72         361.48           Parent         427.88         470.84         379.08           Subsidiaries         157.08         70.62         145.69           Subsidiaries         232.58         252.58         76.35           Subsidiaries         37.60         42.80         142.00           Parent         4.65         11.94         32.67           Subsidiaries         6.06         23.12         31.51           Subsidiaries         40.85         20.28         -           Subsidiaries         751.07         171.88         206.09           Parent         1,496.87         1,323.39         1,175.56           Subsidiaries         1,014.23         739.38         703.30

# 11 Borrowings (continued)

## A Statement of details of terms and conditions of the current and non-current borrowings. (continued

Nature of borrowing	<b>Borrowed by</b>	As at	As at	As at	Security terms
	parent /	31 March 2023	31 March 2022	31 March 2021	
	subsidiaries				
Short term loans from	Parent	63.09	-	-	Personal guarantees by John K Paul and Francis K Paul, directors of the Company.
banks					
Short term loans from	Subsidiaries	0.74	-	-	Personal guarantees by John K Paul, Francis K Paul and Naveen Philip, directors of the
banks					company and promotor directors of the group
Short term loans from	Parent	58.11	53.83	30.11	Personal guarantees by John K Paul and Francis K Paul, directors of the Company.
financial institutions					
Short term loans from	Subsidiaries	29.40	-	18.76	Personal guarantees by John K Paul, Francis K Paul and Naveen Philip, directors of the
financial institutions					company and promotor directors of the group
Loans from directors	Subsidiaries	58.00	52.99	36.18	As per the agreed terms the loans were repayable within a period of one year from the balance
					sheet date.
	•	5,050.06	3,719.10	3,530.42	

# **Note:**

The borrowings from banks / financial institutions carry interest rates from 7.15% to 16% per annum

The Group has utilised the loans for the purpose it was availed

# B Borrowing facilities and filing of quarterly returns with the bankers

# As at 31 March 2023

The Group has availed working capital facilities from banks on the basis of security of current assets and have submitted quarterly returns of current assets and current liabilities to the bankers. The quartery returns are matching with the books of accounts

# As at 31 March 2022

The Group has availed working capital facilities from banks on the basis of security of current assets and have submitted quarterly returns of current assets and current liabilities to the bankers. Following is the summary of reconciliations and reasons for differences between such returns and books of accounts.

Quarter ended	Name of bank	Particulars	Amount as per	Amount reported in	Amount of difference	Whether return/statement subsequently
			books of account	the quarterly		rectified
				return/statement		
30 June 2021	Federal Bank	Inventory	2,622.50	3,040.00	(417.50)	
30 September 2021	Federal Bank	Inventory	1,497.14	1,692.90	(195.76)	No
31 December 2021	Federal Bank	Inventory	1,057.64	1,140.00	(82.36)	NO
31 March 2022	Federal Bank	Inventory	2,022.21	2,420.00	(397.79)	]
30 June 2021	Federal Bank	Other current liabilities	2,342.91	2,020.00	322.91	
30 September 2021	Federal Bank	Other current liabilities	660.54	530.73	129.81	N.
31 December 2021	Federal Bank	Other current liabilities	862.87	410.00	452.87	No
31 March 2022	Federal Bank	Other current liabilities	952.06	970.00	(17.94)	1

The Group has been sanctioned working capital limits from banks/ financial institutions on the basis of security of current assets which consists of inventory. The value declared to the bank is inclusive of GST paid on it as banks/financial institution funding is inclusive of GST. However, the value considered in the financial statement is exclusive of GST and since such GST portion was not considered as part of cost of inventory.

As per the condition upon which banks/ financial institutions have funded the working capital requirements, the Group is also required to provide details of its trade payables and other current liabilities on a periodic basis. As the working capital support is for meeting the day-to-day operational requirements, the Company did not consider trade payable and other current liabilities pertaining to its corporate office functions while providing periodic statement to banks/ financial institutions. However, the trade payable and other current liabilities disclosed in the financial statement is inclusive of trade payables and other current liabilities pertaining to its corporate office functions.

# As at 31 March 2021

Not applicable

# Annexure VI - Notes to Restated Consolidated Financial Information (continued)

(All amounts are in Indian Rupees in millions, unless otherwise stated)

	As at 31 March 2023	As at 31 March 2022	As a 31 March 202
2 Other financial liabilities	51 Waren 2023	ST WIATCH 2022	51 WIATCH 202
Current			
Interest accrued but not due on borrowings	10.89	1.41	2.08
Accrued salaries and benefits	195.48	142.56	143.40
Book overdrafts	-	-	1.67
Dues to creditors for capital goods	21.63	20.19	9.75
	228.00	164.16	156.90
The Group's exposure to currency and liquidity risk related to the above financial liabilities is	disclosed in note 29.	_	
3 Provisions			
Non-current			
Provision for employee benefits *			
Net defined benefit liability - Gratuity	9.24	17.21	4.51
Compensated absences	50.19	45.58	43.68
	59.43	62.79	48.19
Current			
Provision for employee benefits *		1.50	0.00
Net defined benefit liability - Gratuity	-	1.50	0.98
Compensated absences	32.70	25.63	35.51
	<u>32.70</u> 92.13	27.13 89.92	36.49 84.68
* Also refer note 28	92.13	09.92	04.00
Other liabilities			
Non-current			
Advance from vendors for rebates	<u> </u>	97.14	204.48
	<del></del>	97.14	204.48
Current			
Contract liabilities	728.94	788.41	824.53
Advance from vendors for rebates	34.73	89.00	97.10
Statutory dues payables	217.60	176.93	193.13
	981.27	1,054.34	1,114.76
	981.27	1,151.48	1,319.24
Movement in contract liabilities		0-4	***
Opening balance at the beginning of the year	788.41	824.53	481.85
Less: revenue recognised during the year	(788.41)	(824.53)	(481.85
Add: additions to advances from customers during the year	728.94	788.41	824.53
Closing balance at the end of year	728.94	788.41	824.53

The contract liabilities primarily relate to the advance consideration received from the customers for the purchase of vehicles. This will be recognised as revenue as and when the Company meet the performance obligation by delivering the vehicles. Refer Note 16 for more details.

# 15 Trade payables

Total outstanding dues of micro and small enterprises	45.80	27.67	1.94
Total outstanding dues of creditors other than micro and small enterprises	861.94	840.63	661.49
	907.74	868.30	663.43

Trade payable ageing schedule

# As at 31 March 2023

	Outstanding for following periods from due date of payment							
	Less than 1 year	1-2 years	2-3 years	More than 3 years	Total			
i)MSME	45.80	-	-	-	45.80			
ii)Others	756.18	9.15	3.95	1.15	770.43			
iii)Disputed Dues-MSME	-	-	-	-	-			
iv)Disputed Dues-Others	-	-	-	-	-			
v)Unbilled dues	91.51	-	-	-	91.51			
	893.49	9.15	3.95	1.15	907.74			

# As at 31 March 2022

	Outstanding for following periods from due date of payment					
	Less than 1 year	1-2 years	2-3 years	More than 3 years	Total	
i)MSME	27.67	-	-	-	27.67	
ii)Others	700.06	66.89	1.44	0.16	768.55	
iii)Disputed Dues-MSME	-	-	-	-	-	
iv)Disputed Dues-Others	-	-	-	-	-	
v)Unbilled dues	72.08	-	-	-	72.08	
·	799.81	66.89	1.44	0.16	868.30	

# Annexure VI - Notes to Restated Consolidated Financial Information (continued)

(All amounts are in Indian Rupees in millions, unless otherwise stated)

\* Amount is below the round off norms adopted by the Group

# 15 Trade payables (continued)

As at 31 March 2021

		Outstanding for fo	ollowing periods from du	e date of payment	
	Less than			More than	
	1 year	1-2 years	2-3 years	3 years	Total
i)MSME	1.94	-	-	-	1.94
ii)Others	660.32	0.93	0.24	-	661.49
iii)Disputed Dues-MSME	-	-	-	-	-
iv)Disputed Dues-Others	-	-	-	-	-
v)Unbilled dues	-	-	-	-	-
	662.26	0.93	0.24	-	663.43
Disclosures as required under the Micro, Small and Medium Enterprises Devo The principal amount remaining unpaid to any supplier as at the end of the year	,	in the field of the	45.80	27.67	1.94
The principal amount remaining unpaid to any supplier as at the end of the year			13.00	27.07	1.74
The interest due on the principal remaining outstanding as at the end of the			*	*	*
year					
The amount of interest paid under the Act, along with the amounts of the			-	-	-
payment made beyond the appointed day during the year					
The amount of interest due and payable for the period of delay in making			-	-	-
payment (which have been paid but beyond the appointed day during the year)					
The amount of interest accrued and remaining unpaid at the end of the year.			-	-	-
The amount of further interest remaining due and payable even in the			-	-	-

16

(All amounts are in Indian Rupees in millions, unless otherwise stated)

	Year ended 31 March 2023	Year ended 31 March 2022	Year ended 31 March 2021
Revenue from operations			
Sale of products			
Sales of new vehicles	33,305.06	23,222.61	19,395.41
Sale of spare parts and accessories	6,820.19	4,687.13	3,783.64
Sale of pre-owned vehicles	3,705.97	2,872.81	2,473.08
•	43,831.22	30,782.55	25,652.13
Sale of services	2,872.91	2,183.97	1,803.63
	46,704.13	32,966.52	27,455.76
Other operating revenues			
Income from schemes and incentives	1,358.23	1,177.95	991.02
Finance and insurance commission	613.84	466.88	455.99
Income from driving school	30.50	18.04	13.14
Other operating income	43.32	29.40	19.34
	48,750.02	34,658.79	28,935.25
Reconciliation of revenue from sale of products and services			
Gross revenue	48,639.47	34,257.78	28,259.57
Less: discount allowed	1,935.34	1,291.26	803.81
	46,704.13	32,966.52	27,455.76

## (A) Disaggregate of revenue information

The table below presents disaggregated revenues from contracts with customers for the below years ended by offerings and contract type. The Group believe that this disaggregation best depicts how the nature, amount, timing and uncertainty of our revenues and cashflows are effected by industry, market and other economic factors.

D (1)	Year ended	Year ended	Year ended
Particulars	31 March 2023	31 March 2022	31 March 2021
Revenue by category			_
Passenger cars	28,320.13	21,790.46	19,262.73
Luxury vehicles	1,823.38	1,612.54	1,442.00
Commercial vehicles	15,702.54	9,591.31	6,906.65
Others	2,903.97	1,664.48	1,323.87
	48,750.02	34,658.79	28,935.25
Revenue by contract type	<del></del>		
Fixed price	48,750.02	34,658.79	28,935.25
	48,750.02	34,658.79	28,935.25

# (B) Contract balances

The following table provides information about trade receivables and contract liabilities from contract with customers.

Particulars	Year ended	Year ended	Year ended
	31 March 2023	31 March 2022	31 March 2021
Trade receivables	2,237.84	1,766.01	1,607.27
Contract liabilities	728.94	788.41	824.53

# (C) Transaction price allocated to remaining performance obligations

The following table includes revenue expected to be recognised in the future related to performance obligations that are unsatisfied (or partially satisfied) at the reporting date.

Particulars	Year ended	Year ended	Year ended
1 at ticulars	31 March 2023	31 March 2022	31 March 2021
Within 1 year	728.94	788.41	824.53
More than 1 year	-	-	-
Closing balance	728.94	788.41	824.53
17 Other income			
Interest income based on effective interest rate			
Rent deposits	14.14	18.65	10.39
Fixed deposits with banks	2.96	11.62	5.29
Interest on income-tax refund	1.93	1.71	10.45
Gain on sale of property, plant and equipment (net)	-	8.20	20.74
Liabilities / provisions no longer required written back	66.40	60.01	56.67
Net gain on financial assets measured at fair value through profit and loss	0.64	6.89	19.24
Gain on derecognition of right-of-use assets	36.21	0.78	28.10
Rent concession received - (refer note 30)	-	34.82	70.35
Other non-operating income	53.98	40.52	36.04
	176.26	183.20	257.27

(All amounts are in Indian Rupees in millions, unless otherwise stated)

		Year ended 31 March 2023	Year ended 31 March 2022	Year ended 31 March 2021
18	Purchases of stock-in-trade			
	New vehicles	32,720.02	22,831.11	19,035.03
	Pre-owned vehicles	3,451.37	2,740.27	2,366.22
	Spares, lubricants and accessories	5,580.12	4,099.86	3,172.58
		41,751.51	29,671.24	24,573.83
19	Changes in inventories of stock in trade			
	Opening inventory	3,620.38	3,116.83	2,873.28
	Add: Inventory on accquisiton	403.57	-	-
	Closing inventory	4,349.47	3,620.38	3,116.83
		(325.52)	(503.55)	(243.55)
20	Employee benefits expenses	<del></del>		
	Salaries and allowances	2,696.60	2,157.02	1,794.21
	Contribution to provident and other funds (refer note 28)	208.92	160.27	155.39
	Staff welfare expense	176.54	102.83	85.47
		3,082.06	2,420.12	2,035.07

The Code on Social Security, 2020 ('Code') relating to employee benefits during employment and post employment benefits received Presidential assent in September 2020. The Code has been published in the Gazette of India. However, the date on which the Code will come into effect has not been notified and the final rules/interpretation have not yet been issued. The Company will assess the impact of the Code when it comes into effect and will record any related impact in the period the Code becomes effective. Based on a preliminary assessment, the entity believes the impact of the change will not be significant.

inibolianeous expenses		2,039.24	1,458.13	1,053.88
Miscellaneous expenses		22.16	18.48	30.33
Expenditure on corporate social responsil	bility (CSR)	5.50	5.09	4.28
Donation and charity	,	0.44	0.14	0.15
Legal and professional (Refer note below	)	37.14	26.41	18.34
Management fee on pre-owned vehicles		14.04	12.86	9.93
Insurance		42.51	47.54	47.34
Bank charges		33.60	29.25	26.24
Transportation charges		72.14	45.75	39.99
Pre delivery inspection charges Rates and taxes		87.16 31.17	61.20 22.48	47.04 25.70
Loss on sale of property, plant and equipr	nent (net)	11.24	- 61.20	47.04
Refurbishment charges on pre-owned veh		36.52	40.90	35.09
Communication	::-1	66.70	54.62	52.70
Office expenses		106.09	57.79	38.68
Housekeeping and security		288.75	197.79	85.15
Travelling and conveyance		145.57	86.82	65.72
Power, water and fuel		151.85	109.12	91.97
Others		138.94	17.67	26.70
Plant and machinery		16.00	100.35	59.50
Buildings		51.36	31.65	25.20
Repairs and maintenance:			• • • •	-
Consumables		338.30	248.30	155.83
Advertising and sales promotion		208.12	142.18	120.06
Rent (refer note 30)		133.94	101.74	47.94
23 Other expenses				
		<u>794.45</u>	692.57	724.91
Amortisation on intangible assets		20.09	13.29	15.12
Depreciation on right- of-use asset (refer		460.38	403.11	365.67
Depreciation on property, plant and equip	oment	313.98	276.17	344.12
22 Depreciation and amortisation expense				
-		705.34	608.60	551.10
Other borrowing costs	,	22.59	18.84	32.56
Interest expense on lease liability (refer n	ote 30)	363.40	322.57	280.92
Interest expense on financial liabilities me Interest on bank borrowings		319.35	267.19	237.62
	casarca at amortisea cost			

# Note

Includes payment to statutory auditors (net of goods and services tax) as follows:

Particulars	Year ended 31 March 2023	Year ended 31 March 2022	Year ended 31 March 2021
Statutory audit	2.95	2.30	2.30
Other services			
- Expense in relation to initial public offer	1.47	10.68	-
- Certifications	-	0.24	0.24
	4.42	13.22	2.54

# Annexure VI - Notes to Restated Consolidated Financial Information (continued)

(All amounts are in Indian Rupees in millions, unless otherwise stated)

## 24 Taxes

A	Income taxes	As at 31 March 2023	As at 31 March 2022	As at 31 March 2021
	Income tax assets, net	97.60	85.46	67.73
	Income tax liabilities (current)	(12.29)	-	(3.15)
	Income tax liabilities (non-current)	(2.46)	(1.05)	(2.09)
	Net income tax assets/(liabilities) at the end of the year	82.85	84.41	62.49

(i) Tax expense recognised in the statement of profit and loss	Year ended 31 March 2023	Year ended 31 March 2022	Year ended 31 March 2021
Current tax (including MAT)			
Current year	240.57	129.42	124.27
Earlier years	(0.47)	-	(24.41)
Deferred tax (benefit) / charge (including MAT credit entitlement)	(32.17)	19.35	48.11
Total tax expenses	207.93	148.77	147.97

(ii) Amount recognised in other comprehensive income	Year ended	Year ended	Year ended
(ii) Amount recognised in other comprehensive income	31 March 2023	31 March 2022	31 March 2021
Remeasurement of the net defined benefit plans			
(Loss) / gain before tax	(12.47)	2.94	9.09
Tax benefit / (expense)	3.31	(0.79)	(1.34)
Net of tax	(9.16)	2.15	7.75

(iii) Reconciliation of effective tax rate	Year ended	Year ended	Year ended
(iii) Recollemation of effective tax rate	31 March 2023	31 March 2022	31 March 2021
Profit before income tax	848.67	485.46	472.52
Enacted tax rates in India	25.17%	25.17%	34.94%
Tax expenses	213.61	122.19	165.10
Other permanent differences	1.36	50.95	8.23
On account of change in tax rate			-
Income at differential rate - subsidiaries	(7.04)	(25.26)	(25.36)
Income at differential rate - long term capital gain	-	0.89	-
Tax expense	207.93	148.77	147.97
Effective tax rate	24.50%	30.65%	31.32%

<sup>\*</sup> For financial year 2021-22, the Group elected to exercise the option permitted under section 115BAA of the Income Tax Act, 1961 as introduced by the Taxation Laws (Amendment) Ordinance, 2019.

# B Deferred tax asset/ (liabilities)

Particulars	As at	As at	As at
	31 March 2023	31 March 2022	31 March 2021
Deferred tax assets	161.22	157.69	177.84
Net deferred tax asset/ (liability) at the end of the year	161.22	157.69	177.84

# (ii) Deferred tax assets and liabilities are attributable to the following:

Particulars	As at	As at	As at
	31 March 2023	31 March 2022	31 March 2021
Deferred tax asset			
Allowance for expected credit loss	18.80	12.50	15.37
Provision for employee benefits	20.14	6.85	21.42
Lease liabilities, impact on account of Ind AS 116	218.13	181.27	201.76
Other timing differences	9.25	5.47	-
On unabsorbed business losses	6.47	22.89	31.68
Total deferred tax assets (A)	272.79	228.98	270.23
Deferred tax liabilities			
Property, plant and equipment	(80.62)	(71.29)	(92.39)
Intangible assets on acquisition through business combination (refer note 36)	(30.95)	-	-
Total deferred tax liability (B)	(111.57)	(71.29)	(92.39)
Net deferred tax asset/ (liability) at the end of the year ( A+B)	161.22	157.69	177.84

The Group offsets tax assets and liabilities if and only if it has a legally enforceable right to set off current tax assets and current tax liabilities and the deferred tax assets and deferred tax liabilities relate to income taxes levied by the same tax authority. Group has recognised deferred tax assets arising out of tax losses (unabsorbed depreciation) to the extent of net deferred tax liability on account of taxable temporary differences.

# Annexure VI - Notes to Restated Consolidated Financial Information (continued) (All amounts are in Indian Rupees in millions, unless otherwise stated)

# 24 Taxes (continued)

# B Deferred tax asset/ (liabilities) (continued)

# (iii) Movement in temporary differences

Movement during the year ended 31 March 2023	As at 1 April 2022	Acquisition through business combination	Charge/ (credit) in the statement of profit and loss		As at 31 March 2023
				income	
Other timing differences	5.47	-	(3.78)	-	9.25
Allowance for expected credit loss	12.50	-	(6.30)	-	18.80
Provision for employee benefits	6.85	-	(9.98)	(3.31)	20.14
On unabsorbed business losses	22.89	-	16.42	-	6.47
Lease liabilities, impact on account of Ind AS 116	181.27	-	(36.86)	-	218.13
Property, plant and equipment	(71.29)	-	9.33	-	(80.62)
Intangible assets on acquisition through business combination (refer note 36)	-	(31.95)	(1.00)	-	(30.95)
Net deferred tax asset/ (liability) at the end of the year	157.69	(31.95)	(32.17)	(3.31)	161.22

Movement during the year ended 31 March 2022	As at 1 April 2021	Acquisition through business combination	Charge/ (credit) in the statement of profit and loss	Charge/ (credit) in other comprehensive income	As at 31 March 2022
Other timing differences	-	-	(5.47)	-	5.47
Allowance for expected credit loss	15.37	-	2.87	-	12.50
Provision for employee benefits	21.42	-	13.77	0.79	6.85
On unabsorbed business losses	31.68	-	8.79	-	22.89
Lease liabilities, impact on account of Ind AS 116	201.76	-	20.49	-	181.27
Property, plant and equipment	(92.39)	-	(21.10)	-	(71.29)
Net deferred tax asset/ (liability) at the end of the year	177.84	-	19.35	0.79	157.69

Movement during the year ended 31 March 2021	As at 1 April 2020	Acquisition through business combination	Charge/ (credit) in the statement of profit and loss	Charge/ (credit) in other comprehensive income	As at 31 March 2021
MAT credit entitlement	17.67	-	17.67	-	-
Allowance for expected credit loss	17.99	-	2.62	-	15.37
Provision for employee benefits	19.28	-	(3.48)	1.34	21.42
On unabsorbed business losses	89.88	-	58.20	-	31.68
Lease liabilities,impact on account of Ind AS 116	183.77	-	(17.99)	-	201.76
Property, plant and equipment	(101.30)	-	(8.91)	-	(92.39)
Net deferred tax asset at the end of the year	227.29	-	48.11	1.34	177.84

(iv) Tax losses carried forward

(iv) Tax losses carried forward						
Particulars	As at	Expiry date	As at	Expiry date	As at	Expiry date
31	March 2023		31 March 2022		31 March 2021	
Brought forward losses - allowed to carry forward for specific period	20.51	AY 2031-32	7.10	AY 2030-31	89.78	AY 2030-31
Long term capital loss - allowed to carry forward for specific period	0.89	AY 2031-32	1.26	AY 2029-30	2.95	AY 2025-26 to AY 2030-31
Unabsorbed depreciation- allowed to carry forward for infinite period	8.08	-	22.11	-	119.82	-

(All amounts are in Indian Rupees in millions, unless otherwise stated)

## 25 Contingent liabilities and commitments

Particulars	As at	As at	As at
	31 March 2023	31 March 2022	31 March 2021
Contingent liabilities			
Claims against the Group not acknowledged as debts:			
Service tax related matters	18.93	15.97	16.80
Excise related matters	3.03	3.03	-
KVAT related matters	112.54	114.47	127.67
Income tax matters	38.04	33.42	96.09
Employees' state insurance/provident fund demand	7.95	7.95	7.95
Customer claims	106.82	86.67	83.15
GST related matters	7.43	-	-
Commitments			
Estimated amount of contracts remaining to be executed on	346.53	98.67	180.41
capital account (net of advances) and not provided for			

#### Details of claims against the Group

- a) Pending resolution of the respective proceedings, it is not practicable for the Group to estimate the timing of cash flows, if any, in respect of the above as it is determinable only on receipt of judgement/ decision pending with various forums/ authorities. The Group has received all its pending litigations and proceedings and has adequately provided for when provision is required and disclosed as contingent liabilities where applicable, in the financial information. The Group does not expect the outcome of these proceedings to have a materially adverse effect on its financial position.
- b) There are certain claims raised by various customers, pending before various consumer forums. The management does not expect the outcome of the action to have a material effect on its financial position.
- c) On 28 February 2019, the Hon'ble Supreme Court of India has delivered a judgment clarifying the principles that need to be applied in determining the components of salaries and wages on which Provident Fund (PF) contributions need to be made by establishments. Basis this judgment, the Group has recomputed its liability towards PF for the month of March 2019. In respect of the earlier periods/years, the Group has been legally advised that there are numerous interpretative challenges on the application of the judgment retrospectively. Based on such legal advice, the management believes that it is impracticable at this stage to reliably measure the provision required, if any, and accordingly, no provision has been made towards the same. Necessary adjustments, if any, will be made to the books as more clarity emerges on this subject.

## 26 Earnings per share

## A. Basic earnings per share

The calculation of profit attributable to equity share holders and weighted average number of equity shares outstanding for the purpose of calculation of basic earnings per share are as follows:

i) Net profit attributable to equity share holders

Particulars	Year ended	Year ended	Year ended
	31 March 2023	31 March 2022	31 March 2021
Net profit for the year, attributable to the owners of the Company	640.74	336.69	324.55

# ii) Weighted average number of equity shares(basic and diluted ) #

Particulars	Year ended 31 March 2023	Year ended 31 March 2022	Year ended 31 March 2021
Number of equity shares at the beginning of the year (refer note 10) *	62.72	62.72	62.72
Weighted average number of equity shares of Rs. 2 each outstanding during the year *	62.72	62.72	62.72
Earnings per share, basic and diluted	10.22	5.37	5.17

<sup>#</sup> Number of equity shares are in millions

# B. Diluted earnings per share

There are no potential dilutive equity shares as at balance sheet dates.

<sup>\*</sup> The basic and diluted earning per share for the current year and previous years presented have been calculated/ restated after considering the share split approved by the Board of Directors in the meeting held on 31 August 2023 and approved by the shareholders by way of special resolution in the extra ordinary general meeting held on 8 September 2023.

## Annexure VI - Notes to Restated Consolidated Financial Information (continued)

(All amounts are in Indian Rupees in millions, unless otherwise stated)

## 27 Segment reporting

Ind AS 108 "Operating Segment" ("Ind AS 108") establishes standards for the way that public business enterprises report information about operating segments and related disclosures about products and services, geographic areas, and major customers. Based on the "management approach" as defined in Ind AS 108, Operating segments are to be reported in a manner consistent with the internal reporting provided to the Chief Operating Decision Maker (CODM). Members of Board of the Group have been identified as the Chief Operating Decision Maker ("CODM") as defined by Ind AS 108 "Operating Segments". All operating segments' operating results are reviewed regularly by the Group's CODM to make decisions about resources to be allocated to the segments and assess their performance.

## Geographical segments

Geographical information analyses the company's revenue and non current assets by the Company's country of domicile (i.e.India) and other countries. The Company's sole geographical segment is India. Accordingly, there are no additional disclosure to be provided under Ind AS 108, other than those already provided in the financial statements.

## Operational segments

The Group has structured its business broadly into four verticals – Passenger cars, Luxury vehicles, Commercial vehicles and others. Others primarily comprises of direct sale of spares, other than through the business segments. The accounting principles consistently used in the preparation of the financial statements are also consistently applied to record income and expenditure in individual segments.

Income, direct expenses, assets and liabilities in relation to segments are categorised based on items that are individually identifiable to that segment.

There is no single customers in excess of 10% of the revenue from operations during any years.

Particulars	Year ended	Year ended	Year ended
	31 March 2023	31 March 2022	31 March 2021
Segment revenue			_
Passenger cars	28,320.13	21,790.46	19,262.73
Luxury vehicles	1,823.38	1,612.54	1,442.00
Commercial vehicles	15,702.54	9,591.31	6,906.66
Others	2,903.97	1,664.48	1,323.86
Total	48,750.02	34,658.79	28,935.25
Segment profits before income tax			
Passenger cars	1,030.45	695.19	664.72
Luxury vehicles	95.15	64.50	38.98
Commercial vehicles	323.84	249.99	234.56
Others	122.16	93.91	85.36
Total	1,571.60	1,103.59	1,023.62
Less:			
Finance charges	705.34	608.60	551.10
Unallocated expenses (net of unallocated income)	17.59	9.53	-
Profit before tax	848.67	485.46	472.52
Particulars	As at	As at	As at
	31 March 2023	31 March 2022	31 March 2021
Segment assets			
Passenger cars	8,763.16	8,258.17	7,068.15
Luxury vehicles	1,115.37	952.36	1,092.40
Commercial vehicles	4,091.57	2,936.60	2,729.79
Others	1,067.70	485.75	299.02
Total	15,037.80	12,632.88	11,189.36
Segment liabilities			
Passenger cars	6,713.88	6,600.32	5,606.00
Luxury vehicles	897.64	750.27	861.17
Commercial vehicles	3,263.27	2,006.75	1,916.60
Others	732.57	476.68	345.57
Total	11,607.36	9,834.02	8,729.34

# Annexure VI - Notes to Restated Consolidated Financial Information (continued)

(All amounts are in Indian Rupees in millions, unless otherwise stated)

## 28 Employee benefits

# **A** Defined contribution plan

The Group makes contributions, determined as a specified percentage of employee salaries, in respect of qualifying employees towards provident fund and other funds which are defined contribution plans. The Group has no obligations other than to make the specified contributions. The contributions are charged to the statement of profit and loss as they accrue.

## B Defined benefit plan

The Group operates a post-employment defined benefit plan which is provided for based on an actuarial valuation carried out by an independent actuary using the projected unit credit method. The Group accrues gratuity as per the provisions of the Payment of Gratuity Act, 1972 ('Gratuity Act').

The Gratuity Plan entitles an employee, who has rendered atleast five years of continuous service, to receive one-half month's salary for each year of completed service (service of six months or above is rounded off to one year) at the time of retirement/ exit, restricted to a sum of Rs. 2.00 million.

Based on an actuarial valuation obtained in this respect, the following table sets out the status of the benefit plan and the amounts recognised in the Group's consolidated financial statements as at balance sheet date:

Reconciliation of the projected defined benefit obligation

As at	As at	As at
31 March 2023	31 March 2022	31 March 2021
309.40	269.63	245.12
302.20	250.92	251.39
7.20	18.71	(6.27)
9.24	17.21	4.51
-	1.50	0.98
(2.04)	-	(11.76)
82.89	71.21	79.19
50.19	45.58	43.68
32.70	25.63	35.51
	31 March 2023 309.40 302.20 7.20 9.24 - (2.04) 82.89 50.19	31 March 2023 31 March 2022  309.40 269.63 302.20 250.92  7.20 18.71 9.24 17.21 - 1.50 (2.04) -  82.89 71.21 50.19 45.58

## C Reconciliation of net defined benefit (asset)/ liability

i) Reconciliation of present values of defined benefit obligation

The following table shows a reconciliation from the opening balances to the closing balances for net defined benfit (asset)/ liability and its components:

Particulars	As at	As at	As at
	31 March 2023	31 March 2022	31 March 2021
Defined benefit obligation as at the beginning of the year	269.63	245.12	221.00
Current service cost	39.4	34.99	32.13
Past service cost			-
Interest cost	16.95	14.4	13.13
Benefits paid	(30.51)	(22.08)	(14.57)
Liabilities assumed /(settled)	-	-	1.86
Re-measurements			
Actuarial gain/(loss) recognised in other comprehensive income			
- changes in financial assumptions	12.88	(8.32)	2.08
- changes in demographic assumptions	-	-	-
- changes in experience over the past period	1.05	5.52	(10.51)
Defined benefit obligation as at the end of the year	309.40	269.63	245.12

ii) Reconciliation of present value of plan assets

Particulars	As at	As at	As at
	31 March 2023	31 March 2022	31 March 2021
Plan assets at the beginning of the year	250.92	251.39	226.20
Contributions paid into the plan	67.82	5.58	22.39
Benefits paid	(34.67)	(22.09)	(14.57)
Interest income	16.76	15.89	14.86
Assets acquired/(settled)	-	-	1.86
Re-measurements			
- changes in demographic assumptions	0.88	0.14	-
- return on plan assets excluding amount included in net interest on the net defined	0.49	0.01	0.65
liability/(asset)			
Balance at the end of the year	302.20	250.92	251.39
Net defined benefit liability	7.20	18.71	(6.27)

(i) Expenses recognised in the consolidated statement of profit and loss

(1) Expenses reedginged in the consonauted statement of profit and loss			
Particulars	Year ended	Year ended	Year ended
	31 March 2023	31 March 2022	31 March 2021
Current service cost	39.40	34.99	32.13
Past service cost		-	-
Net interest on net defined liability	0.17	(1.49)	(1.73)
Net gratuity cost	39.57	33.50	30.40

(ii) Remeasurements recognised in other comprehensive income

(ii) Itemeasurements reesginsed in other comprehensive meome			
Particulars	Year ended		Year ended
	31 March 2023	31 March 2022	31 March 2021
Actuarial (gain)/ loss on defined benefit obligation	12.32	(2.80)	(8.43)
(Return) / loss on plan asset excluding interest income	(1.92)	(0.01)	(0.65)
Net gratuity cost (before tax)	10.40	(2.81)	(9.08)

## **Annexure VI - Notes to Restated Consolidated Financial Information (continued)**

(All amounts are in Indian Rupees in millions, unless otherwise stated)

## 28 Employee benefits (continued)

## E Plan asset

Plan asset comprises of the following:

Particulars	Year ended	Year ended	Year ended
	31 March 2023	31 March 2022	31 March 2021
Funds managed by Life Insurance Corporation of India	302.20	250.92	251.39

The Group makes annual contribution to the Life Insurance Corporation of India ('LIC') of an amount advised by LIC. The Group was not informed by LIC of the investments made by them or the breakup of the plan assets into various type of investments.

## F Defined benefit obligation

## (i) Actuarial Assumptions for defined benefit liability

The following are the principal acturial assumptions at the reporting date (expressed as weighted average):

Particulars	Year ended	Year ended	Year ended
	31 March 2023	31 March 2022	31 March 2021
Discount rate	7.15%-7.30%	5.40%- 6.9% p.a	4.80%- 6.5% p.a
Salary growth rate	7% p.a	6% p.a	6% p.a
Attrition rate	14% - 29% p.a	14%-29% p.a	14%-29% p.a
Weighted average duration of defined benefit obligation	3.43 Yrs - 9 Yrs	3.15 Yrs- 9 Yrs	3.77 Yrs- 9 Yrs

The weighted average assumptions used to determine net periodic benefit cost as set out below;

Assumptions regarding future mortality experience are set in accordance with the standard table - IALM 2012-14 (Ultimate). The Group assesses these assumptions with its projected long-term plans of growth and prevalent industry standards. The discount rate is based on the government securities yield.

Gratuity is applicable only to employees drawing a salary in Indian rupees and there are no other foreign defined benefit gratuity plans.

## (ii) Sensitivity analysis

Reasonably possible changes at the reporting date to one of the acturial assumptions, holding other assumptions constant, would have affected the defined benefit obligation by the amounts shown below

Particulars	As at 31 M	arch 2023	As at 31	March 2022	As at 31 March 2021		
raruculars	Increase	Decrease	Increase	Decrease	Increase	Decrease	
Discount rate (1% movement)	(62.40)	67.14	(55.18)	59.17	(13.84)	16.19	
Future salary growth (1% movement)	66.32	(62.18)	58.70	(55.05)	15.87	(13.83)	
Attrition rate (1% movement)	(0.10)	0.08	0.79	(0.96)	0.18	(0.24)	

Although the analysis does not take account of the full distribution of the cash flows expected under the plan, it does provide an approximation of the sensitivity of the assumption shown.

(iii) Actuarial Assumptions for compensated absences

(III) Actuarial Assumptions for compensated absences			
Particulars	Year ended	Year ended	Year ended
	31 March 2023	31 March 2022	31 March 2021
Discount rate	7.15%-7.30%	5.40%- 6.9% p.a	4.80%- 6.5% p.a
Salary growth rate	7% p.a	6% p.a	6% p.a
Attrition rate	14% - 29% p.a	14%-29% p.a	14%-29% p.a
Mortality rate	IALM 2012-14 Ult.	IALM 2012-14 Ult.	IALM 2012-14 Ult.

# Annexure VI - Notes to Restated Consolidated Financial Information (continued)

(All amounts are in Indian Rupees in millions, unless otherwise stated)

## 29 Financial Instruments- Fair values and risk management

## A Accounting classifications and fair values

The following table shows the carrying amounts and fair values of financial assets and financial liabilities, including their levels in the fair value hierarchy.

#### As at 31 March 2023

Particulars	Note	Note Carrying amount					Fair value			
		Financial assets at	Mandatorily at	Other financial	Total carrying	Level 1	Level 2	Level 3	Total	
		amortised cost	FVTPL	liabilities at amortised cost	value					
Assets										
Financial assets not measured at fair value										
Cash and cash equivalents	8	238.25	-	-	238.25	-	-	-	-	
Bank balances other than cash and cash equivalents	9	43.35			43.35					
Trade receivables	7	2,237.84	-	-	2,237.84	-	-	-	-	
Other financial assets	4	423.90	-	-	423.90	-	-	-	-	
Financial assets measured at fair value										
Investments	3	-	59.93	-	59.93	17.99	41.94	-	59.93	
Total		2,943.34	59.93	-	3,003.27	17.99	41.94	-	59.93	
Liabilities										
Financial liabilities not measured at fair value										
Trade payables	15	-	-	907.74	907.74	-	-	-	-	
Borrowings	11	-	-	5,050.06	5,050.06	-	5,009.21	-	5,009.21	
Lease liabilities	30	-	-	4,333.41	4,333.41	-	-	-	-	
Other financial liabilities	12	-	-	228.00	228.00	-	=	-	-	
Total		=	-	10,519.21	10,519.21	-	5,009.21	-	5,009.21	

## As at 31 March 2022

Particulars	Note	Note Carrying amount					Fair value			
		Financial assets at amortised cost	Mandatorily at FVTPL	Other financial liabilities at amortised cost	Total carrying value	Level 1	Level 2	Level 3	Total	
Assets				amortisca cost						
Financial assets not measured at fair value										
Cash and cash equivalents	8	183.96	-	-	183.96	-	-	-	_	
Bank balances other than cash and cash equivalents	9	19.56			19.56					
Trade receivables	7	1,766.01	-	-	1,766.01	-	-	-	-	
Other financial assets	4	388.30	-	-	388.30	-	-	-	-	
Financial assets measured at fair value										
Investments	3	-	60.20	-	60.20	20.94	39.06	0.20	60.20	
Total		2,357.83	60.20	-	2,418.03	20.94	39.06	0.20	60.20	
Liabilities										
Financial liabilities not measured at fair value										
Trade payables	15	-	-	868.30	868.30	-	-	-	-	
Borrowings	11	-	-	3,719.10	3,719.10	-	3,645.82	-	3,645.82	
Lease liabilities	30	-	-	3,840.01	3,840.01	-	-	-	-	
Other financial liabilities	12	-	-	164.16	164.16	-	-	-	-	
Total		_	-	8,591.57	8,591.57	-	3,645.82	-	3,645.82	

# As at 31 March 2021

Particulars	Note	e Carrying amount					Fair value			
		Financial assets at	Mandatorily at	Other financial	Total carrying	Level 1	Level 2	Level 3	Total	
		amortised cost	FVTPL	liabilities at	value					
				amortised cost						
Assets										
Financial assets not measured at fair value										
Cash and cash equivalents	8	555.08	-	-	555.08	-	-	-	-	
Bank balances other than cash and cash equivalents	9	38.92			38.92					
Trade receivables	7	1,607.27	-	-	1,607.27	-	-	-	-	
Other financial assets	4	323.93	-	-	323.93	-	-	-	-	
Financial assets measured at fair value										
Investments	3		49.21	-	49.21	18.17	30.84	0.20	49.21	
Total		2,525.20	49.21	-	2,574.41	18.17	30.84	0.20	49.21	
Liabilities										
Financial liabilities not measured at fair value										
Trade payables	15	-	-	663.43	663.43	-	-	-	-	
Borrowings	11	-	-	3,530.42	3,530.42	-	3,494.24	-	3,494.24	
Lease liabilities	30	_	-	2,969.43	2,969.43	-	-	-	-	
Other financial liabilities	12	-	-	156.90	156.90	-	-	-	-	
Total		-	-	7,320.18	7,320.18	-	3,494.24	-	3,494.24	

The Group has not disclosed the fair values for financial instrument such as cash and cash equivalent, trade receivables, other financial assets, trade payables, borrowings and other financial liabilities because their carrying amount are reasonable approximation of fair value.

# Measurement of fair values

The fair value of the financial instruments is determined using discounted cash flow analysis. The discount rates used is based on management estimates.

# Level 1 fair value

Investment in equity shares that has a quoted price and which are actively traded on the stock exchanges. It is been valued using the closing price as at the reporting period on the stock exchanges.

# Level 2 fair values

Investment in mutual funds - is unquoted price and are observable for the asset or liability, either directly (i.e., as prices) or indirectly (i.e., derived from prices).

# Level 3 fair values

If one or more of the significant inputs is not based on observable data, the instrument is included in level 3.

The quantitative sensitivity analysis of level 3 fair value of financial instrument as at 31 March 2023, 31 March 2022 and 31 March 2021 has not been disclosed as it is not material to the Group.

## Annexure VI - Notes to Restated Consolidated Financial Information (continued)

(All amounts are in Indian Rupees in millions, unless otherwise stated)

## 29 Financial Instruments- Fair values and risk management (continued)

### **B** Measurement of fair values

The following methods and assumptions were used to estimate the fair values:

The fair values of the unquoted equity shares have been estimated using a DCF model. The valuation requires management to make certain assumptions about the model inputs, including forecast cash flows, discount rate, credit risk and volatility. The probabilities of the various estimates within the range can be reasonably assessed and are used in management's estimate of fair value for these unquoted equity investments. Discounted cash flows consider the present value of the net cash flows expected to be generated from the facility, taking into account the budgeted EBITDA growth rate and budgeted capital expenditure growth rate; the expected net cash flows are discounted using a risk-adjusted discount rate. There are no movement in the fair value of the Level 3 investment for the year ended 31 March 2022 and 31 March 2021.

The fair values of investments in mutual fund units is based on the net asset value ('NAV') as stated by the issuers of these mutual fund units in the published statements as at balance sheet date. NAV represents the price at which the issuer will issue further units of mutual fund and the price at which issuers will redeem such units from the investors.

## C Financial risk management

The Group's activities expose it to a variety of financial risks: credit risk, liquidity risk and market risk.

## i) Risk management framework

The Group's board of directors ('the Board') has overall responsibility for the establishment and oversight of the risk management framework. They oversee how management monitors compliance with the risk management policies and procedures, and reviews the adequacy of the risk management framework in relation to the risks faced by the Group. The Board is assisted in its oversight role by internal audit. Internal audit undertakes both regular and ad hoc reviews of risk management controls and procedures, the results of which are reported to the Board.

## ii) Credit risk

Credit risk is the risk that the counterparty will not meet its obligation under a financial instrument or customer contract, leading to financial loss. The credit risk arises principally from its operating activities (primarily trade receivables and other financial assets).

Credit risk is controlled by analysing credit limits and creditworthiness of customers on a continuous basis to whom credit has been granted after obtaining necessary approvals for credit. The collection from the trade receivables are monitored on a continuous basis by the receivables team.

The maximum exposure to credit risk for trade receivables and other financial assets was as follows;

Particulars	As at 31 March 2023	As at 31 March 2022	As at 31 March 2021
Trade receivables	2,298.78	1,815.51	1,657.77
Other financial assets	5.00	5.00	5.00
	2,303.78	1,820.51	1,662.77

The movement in allowance for credit loss in respect of trade and other receivables during the year was as follows:

Allowance for credit loss	As at	As at	As at
	31 March 2023	31 March 2022	31 March 2021
Balance at the beginning	54.50	55.50	56.81
Provision created during the year	30.53	9.42	24.76
Impairment loss recognised during the year	(19.09)	(10.42)	(26.07)
Balance at the end	65.94	54.50	55.50

No single customer accounted for more than 10% of the revenue. There is no significant concentration of credit risk.

Credit risk on cash and cash equivalent and other bank balances is limited as the Group generally transacts with banks and financial institutions with high credit ratings assigned by domestic credit rating agencies.

The group allocates each exposure to a credit risk grade based on the historic trend of receivables movement between the ageing buckets. The loss rates are calculated based on the simple average of the trend in receivable ageing.

biniple average of the trend in receivable agents.	Average loss rate				
Ageing Period	As at	As at	As at		
	31 March 2023	31 March 2022	31 March 2021		
Not due	0.00%	0.00%	0.00%		
Less than 6 months	0.43%	0.76%	1.00%		
6 months - 1 year	30.88%	10.35%	30.00%		
1 - 2 years	81.91%	71.03%	100.00%		
2 - 3 years	96.07%	100.00%	100.00%		
More than 3 years	95.29%	100.00%	100.00%		

## Annexure VI - Notes to Restated Consolidated Financial Information (continued)

(All amounts are in Indian Rupees in millions, unless otherwise stated)

## 29 Financial Instruments- Fair values and risk management (continued)

## iii) Liquidity risk

Liquidity risk is the risk that the Group will encounter difficulty in meeting the obligations associated with its financial liabilities that are settled by delivering cash or another financial asset. The Group's approach to managing liquidity is to ensure, as far as possible, that it will always have sufficient liquidity to meet its liabilities when due, under both normal and stressed conditions, without incurring unacceptable losses or risking damage to the Group's reputation.

The Group believes that the working capital is sufficient to meet its current requirements. Accordingly, no liquidity risk is perceived.

The table below provides details regarding the undiscounted contractual maturities of significant financial liabilities as of 31 March 2023:

		Contractual maturities of financial liabilities		
Particulars	Carrying amount	Payable within 1	More than 1 year	Total
		year		
Trade payables	907.74	907.74	-	907.74
Borrowings	5,050.06	4,238.01	1,016.22	5,254.23
Lease liabilities	4,333.41	671.02	6,750.63	7,421.65
Other financial liabilities	228.00	228.00	-	228.00

The table below provides details regarding the undiscounted contractual maturities of significant financial liabilities as of 31 March 2022:

		Contractual maturities of financial liabilities		
Particulars	Carrying amount	Payable within 1	More than 1 year	Total
		year		
Trade payables	868.30	868.30	-	868.30
Borrowings	3,719.10	2,924.16	1,005.21	3,929.37
Lease liabilities	3,840.01	604.95	6,364.94	6,969.89
Other financial liabilities	164.16	164.16	-	164.16

The table below provides details regarding the undiscounted contractual maturities of significant financial liabilities as of 31 March 2021:

			Contractual maturities of financial liabilities		
	Particulars	Carrying amount	Payable within 1	More than 1 year	Total
		year			
Trade payables		663.43	663.43	-	663.43
Borrowings		3,530.42	2,713.80	1,057.00	3,770.80
Lease liabilities		2,969.43	444.90	4,467.98	4,912.88
Other financial liabilities		156.90	156.90	-	156.90

# iv) Market risk

Market risk is the risk that the fair value of future cash flows of a financial instrument will fluctuate because of changes in market prices, such as foreign exchange rates, interest rates and equity prices.

# Foreign currency risk

The Group is exposed to currency risk to the extent that there is a mismatch between the currencies in which transactions are denominated and the functional currency of the Group. The functional currency of the Group is INR and the Group does not have any material foreign currency transactions during the years ended 31 March 2023, 31 March 2022 and 31 March 2021

## Cash flow and fair value interest rate risk

The Group's main interest rate risk arises from long-term and short-term borrowings with variable rates, which expose the Group to cash flow interest rate risk. The interest rate on the Group's financial instruments is based on market rates. The Group monitors the movement in interest rates on an ongoing basis.

## (a) Interest rate risk exposure

The exposure of the Group's borrowing to interest rate changes at the end of the year are as follows:

Financial liabilities (bank borrowings)	As at	As at	As at
	31 March 2023	31 March 2022	31 March 2021
Variable rate long term borrowings including current maturities	1,091.02	940.97	923.82

Sensitivity

Particulars	Impact on profit or (loss)			Impact on equity, net of tax		
	As at 31 March 2023	As at 31 March 2022	As at 31 March 2021		As at 31 March 2022	As at 31 March 2021
1% increase in variable rate 1% decrease in variable rate	(10.91) 10.91	(9.41) 9.41	(9.24) 9.24	(8.16) 8.16	(7.04) 7.04	(6.01) 6.01

The interest rate sensitivity is based on the closing balance of variable rate borrowings from banks and financial institutions.

## **Annexure VI - Notes to Restated Consolidated Financial Information (continued)**

(All amounts are in Indian Rupees in millions, unless otherwise stated)

### 30 Leases

### Group as a lessee

The Group has taken showrooms and service centres on lease from various parties from where business operations are performed. The leases typically run for a period of 2 year - 60 years. Lease payments are renegotiated nearing the expiry to reflect market rentals.

# (i) Lease liabilities

Following are the changes in the lease liabilities for the year ended;

Particulars	As at	As at	As at
	31 March 2023	31 March 2022	31 March 2021
Balance as at beginning of the year	3,840.01	2,969.43	2,961.46
On account of acquisition of a subsidiary	268.76	-	-
Additions	631.74	1,131.62	263.90
Finance cost accrued during the year	363.40	322.57	280.92
Payment during the year:			
Principal payment of lease liabilities	(297.75)	(231.94)	(187.48)
Interest on lease liabilities	(363.40)	(322.57)	(280.92)
Rent concession received *	- · ·	(34.82)	(70.35)
Remeasurement on account of modification	-	20.94	83.61
Derecognition of lease liability during the year	(109.35)	(15.22)	(81.71)
Balance as at end of the year	4,333.41	3,840.01	2,969.43
Non-current lease liabilities	3,998.02	3,570.07	2,665.08
Current lease liabilities	335.39	269.94	304.35

<sup>\*</sup> The Group has renegotiated with certain landlords on the rent concession due to COVID 19 pandemic. These rent concessions are short term in nature and meets the other conditions specified in the notification issued by the Central Government in consultation with National Financial Reporting Authority dated 24th July 2020 as Companies (Indian Accounting Standards) Amendment Rules, 2020 with effect from 1st April 2020. Thus, in accordance with the said notification, the Company has elected to apply exemption as the concession does not necessitate a lease modification as envisaged in the Standard by recording in the "Other income".

## **Annexure VI - Notes to Restated Consolidated Financial Information (continued)**

(All amounts are in Indian Rupees in millions, unless otherwise stated)

## 30 Leases (continued)

## (ii) Maturity analysis – contractual undiscounted cash flows

Particulars	As at	As at	As at
	31 March 2023	31 March 2022	31 March 2021
Less than one year	671.02	604.95	444.90
One to five years	2,533.01	2,269.36	1,678.89
More than five years	4,217.62	4,095.58	2,789.09
Total undiscounted lease liabilities	7,421.65	6,969.89	4,912.88

### (iii) Right-of-use assets

Right-of-use assets related to leased properties that do not meet the definition of investment property are presented as property, plant and equipment

Particulars	As at	As at	As at
	31 March 2023	31 March 2022	31 March 2021
Balance at beginning of the year	3,129.94	2,329.47	2,401.24
On account of acquisition of a subsidiary	245.88	-	
Addition to right-of-use assets	638.03	1,191.71	263.90
Depreciation for the year	(460.38)	(403.11)	(365.67)
Remeasurement on account of modification	-	20.91	83.61
Derecognition of right-of-use assets	(73.60)	(9.04)	(53.61)
Balance at end of the year	3,479.87	3,129.94	2,329.47

### (iv) Amounts recognised in statement of profit or loss

Particulars	Year ended	Year ended	Year ended
	31 March 2023	31 March 2022	31 March 2021
Interest on lease liabilities	363.40	322.57	280.92
Depreciation on right-of-use assets	460.38	403.11	365.67

### (v) Amounts recognised in statement of cash flows

(1) 12 to the state of the stat			
Particulars	Year ended	Year ended	Year ended
	31 March 2023	31 March 2022	31 March 2021
Total cash outflow for leases	(661.15)	(554.51)	(468.40)

# (vi) Low value and short term leases

The Group is obligated under cancellable low value and short term leases for its certain office premises which are renewable at the option of both the lessor and lessee. Total rental expenses under such leases amounted to Rs. 133.94 million (31 March 2022: Rs 101.74 million,31 March 2021:Rs 47.94 millions). These arrangements do not qualify as a lease as per the requirements of Ind AS 116.

## 31 Capital Management

The Group's policy is to maintain a stable capital base so as to maintain investor, creditor and market confidence and to sustain future development of the business. Management monitors capital on the basis of return on capital employed as well as the debt to total equity ratio. For the purpose of debt to total equity ratio, debt considered is long-term and short-term borrowings. Total equity comprise of issued share capital and all other equity reserves.

Particulars	As at	As at	As at
	31 March 2023	31 March 2022	31 March 2021
Total equity attributable to the equity shareholders of the Company (A)	3,430.44	2,798.86	2,460.02
Long-term borrowings	911.32	880.55	893.29
Short-term borrowings	4138.74	2,838.55	2,637.13
Total borrowings	5,050.06	3,719.10	3,530.42
Less: cash and cash equivalents	238.25	183.96	555.08
Adjusted net debt (B)	4,811.81	3,535.14	2,975.34
Adjusted net debt to total equity ratio (B/A)	1.40	1.26	1.21

# **Annexure VI - Notes to Restated Consolidated Financial Information (continued)**

(All amounts are in Indian Rupees in millions, unless otherwise stated)

# Non-controlling interest

Additional information pursuant to paragraph 2 of Division II of Schedule III to the Companies Act 2013 - 'General instructions for the preparation of consolidated financial statements'.

			As a	t / For the yea	r ended 31 March 2023			
Name of the entity	Net assets	Net assets Share in profit / (loss)		Share in other comprehensive income/ (loss)		Share in total comprehe / (loss)	Share in total comprehensive income / (loss)	
	As a % of consolidated net assets	Amount	As a % of consolidated profit or loss	Amount	As a % of other comprehensive income	Amount	As a % of total comprehensive income	Amount
Parent								
Popular Vehicles and Services Limited	67.81%	2,326.31	45.79%	293.37	85.26%	(7.81)	45.21%	285.56
Subsidiaries								
Popular Auto Dealers Private Limited	9.85%	338.03	11.98%	76.79	6.66%	(0.61)	12.06%	76.18
Kuttukarn Green Private Limited	(0.02%)	(0.76)	(1.34%)	(8.60)	(1.85%)	0.17	(1.33%)	(8.43)
Popular AutoWorks Private Limited	5.20%	178.45	3.59%	22.98	(5.34%)	0.49	3.72%	23.47
Vision Motors Private Limited	11.41%	391.51	18.80%	120.45	0.98%	(0.09)	19.06%	120.36
Kuttukaran Cars Private Limited	(0.23%)	(7.99)	(0.70%)	(4.46)	0.00%	-	(0.71%)	(4.46)
Popular Mega Motors (India) Private Limited	30.50%	1,046.14	18.34%	117.56	8.29%	(0.76)	18.49%	116.80
Avita Insurance Broking LLP *	0.00%	-	0.00%		0.00%		0.00%	-
Keracon Equipments Private Limited	(0.05%)	(1.61)	0.51%	3.29	0.00%		0.52%	3.29
Prabal Motors Private Limited	0.72%	24.64	3.52%	22.53	6.00%	(0.55)	3.48%	21.98
		4,294.72		643.91		(9.16)		634.75
Adjustment arising out of consolidation	(25.19%)	(864.28)	(0.49%)	(3.17)	0.00%	-	(0.50%)	(3.17)
Non controlling interest in subsidiaries	-	-	-	-	-	-	-	-
Consolidated net assets / profit after tax	100.00%	3,430.44	100.00%	640.74	100.00%	(9.16)	100.00%	631.58
			As a	t / For the yea	er ended 31 March 2022			
Name of the entity	Net assets	S	Share in profit	t / (loss)	Share in other comprehe / (loss)	ensive inome	Share in total comprehe / (loss)	nsive income
	As a % of consolidated net	Amount	As a % of	Amount	As a % of other	Amount	As a % of total	Amount

Traine of the energy	Tiet asser	S	Share in prone	.7 (1033)	/ (loss)		/ (loss)	msive meome
	As a % of consolidated net assets	Amount	As a % of consolidated profit or loss	Amount	As a % of other comprehensive income	Amount	As a % of total comprehensive income	Amount
Parent			•					
Popular Vehicles and Services Limited	72.90%	2,040.77	20.72%	69.75	176.28%	3.79	21.70%	73.54
Subsidiaries								
Popular Auto Dealers Private Limited	9.36%	261.85	16.85%	56.74	12.09%	0.26	16.82%	57.00
Kuttukarn Green Private Limited	(0.17%)	(4.79)	(1.37%)	(4.61)	0.00%	-	(1.36%)	(4.61)
Popular AutoWorks Private Limited	5.54%	154.99	0.47%	1.58	(5.12%)	(0.11)	0.43%	1.47
Vision Motors Private Limited	9.69%	271.16	28.75%	96.79	(17.20%)	(0.37)	28.46%	96.42
Kuttukaran Cars Private Limited	(0.13%)	(3.66)	(1.00%)	(3.36)	0.00%	-	(0.99%)	(3.36)
Popular Mega Motors (India) Private Limited	33.23%	929.99	35.58%	119.80	(66.05%)	(1.42)	34.94%	118.38
Avita Insurance Broking LLP *	0.00%	-	0.00%	-	0.00%	-	0.00%	-
		3,650.31		336.69		2.15		338.84
Adjustment arising out of consolidation	(30.42%)	(851.45)	0.00%	-	-		0.00%	-
Non controlling interest in subsidiaries				<u>-</u> _	-		-	<u> </u>
Consolidated net assets/ Profit after tax	100.00%	2,798.86	100.00%	336.69	100.00%	2.15	100.00%	338.84

# **Annexure VI - Notes to Restated Consolidated Financial Information (continued)**

(All amounts are in Indian Rupees in millions, unless otherwise stated)

# Non-controlling interest (continued)

			As a	t / For the year	r ended 31 March 2021			
Name of the entity	Net assets	S	Share in profit	or loss	Share in other compr income/ (loss		Share in total comprehe	ensive income
	As a % of consolidated net assets	Amount	As a % of consolidated profit or loss	Amount	As a % of other comprehensive income	Amount	As a % of total comprehensive income	Amount
Parent								
Popular Vehicles and Services Limited	79.98%	1,967.23	48.83%	158.50	(82.06%)	(6.36)	45.79%	152.14
Subsidiaries								
Popular Auto Dealers Private Limited	8.33%	205.02	15.79%	51.25	10.19%	0.79	15.66%	52.04
Kuttukarn Green Private Limited	(0.01%)	(0.18)	(0.01%)	(0.04)	0.00%	-	(0.01%)	(0.04)
Popular AutoWorks Private Limited	6.24%	153.51	(8.75%)	(28.41)	4.00%	0.31	(8.46%)	(28.10)
Vision Motors Private Limited	7.10%	174.70	12.93%	41.95	1.29%	0.10	12.65%	42.05
Kuttukaran Cars Private Limited	(0.01%)	(0.30)	(0.02%)	(0.06)	0.00%	-	(0.02%)	(0.06)
Popular Mega Motors (India) Private Limited	32.99%	811.61	31.23%	101.36	166.58%	12.91	34.39%	114.27
Avita Insurance Broking LLP *	0.00%	-	0.00%	-	0.00%	-	0.00%	-
		3,311.59		324.55		7.75		332.30
Adjustment arising out of consolidation	(34.62%)	(851.57)	0.00%	-	0.00%	-	0.00%	-
Non controlling interest in subsidiaries	-	-	-	-	-	-	-	-
Consolidated net assets/ Profit after tax	100.00%	2,460.02	100.00%	324.55	100.00%	7.75	100.00%	332.30

<sup>\*</sup> Avita Insurance Broking LLP has been struck off from the Registrar of LLP's and the same has been dissolved pursuant to notice u/s 37(1) dated 29 October 2021 from the office of the Registrar of Companies, Ministry of Corporate Affairs.

## Annexure VI - Notes to Restated Consolidated Financial Information (continued)

(All amounts are in Indian Rupees in millions, unless otherwise stated)

#### 33 **Related parties**

#### A Disclosure post elimination of intra-group transactions;

I. Names of related parties and description of relationship:

(a) Entity having significant influence over the Company BanyanTree Growth Capital II, LLC, Mauritius

(b) Other related parties with whom the Company had transactions during the year

- Key management personnel and their relatives (KMP) Mr. Francis K Paul, Whole Time Director

Mr. John K Paul, Whole Time Director

Mr. Naveen Philip, Managing Director (w.e.f 14 June, 2022)

Mr. Jacob Kurian, Director Mrs. Preeti Reddy, Director

Mr. George Joseph, Director

Mr. Rahul Kurup, Nominee Director (till 27 September, 2022)

Mr. Abhishek Giridharilal Poddar, Nominee Director (w.e.f 27 September 2022 till 19 June 2023)

Mr. Rakesh Bhutoria (w.e.f 14 August 2023)

Mr . John Verghese , Chief Financial Officer

Mr. Philip Chacko Mundanilkunnathil, Chief Executive Officer (till 7 January 2022)

Mr. Raj Narayan, Chief Executive Officer (w.e.f 10 October, 2022)

Mr .Varun Thazhathu Veedu , Company Secretary

Mr. Rushil John, Relative of KMP

Mrs. Leela Philip, Relative of KMP

- Entities in which KMP has significant influence Prabal Motors Private Limited, India (till 31 January 2023)

> Kuttukaran Institute for Human Resource Development, India Keracon Equipment Private Limited, India (till 31 January 2023)

Kuttukaran Trading Ventures, India Kuttukaran Homes LLP, India

## II. Related party transactions:

(a) The Group has entered into the following transactions with related parties;

Particulars	Year ended 31 March 2023	Year ended 31 March 2022	Year ended 31 March 2021
Revenue from operations			
Kuttukaran Institute for Human Resource Development	0.03	-	0.04
Keracon Equipments Private Limted	-	62.19	36.83
Prabal Motors Private Limited	3.06	1.90	1.37
Other Income			
Kuttukaran Trading Ventures	0.17	-	-
Expense reimbursed by the Company			
Keracon Equipments Private Limted	-	0.06	0.06
Kuttukaran Institute for Human Resource Development, India	-	-	0.04
Kuttukaran Trading Ventures	0.86	-	-
Prabal Motors Private Limited	0.14	-	-
Expense reimbursed on behalf of the Company			
Kuttukaran Institute for Human Resource Development	0.58	0.08	0.10
Kuttukaran Homes LLP	0.41	0.24	0.16
Prabal Motors Private Limited	2.36	1.46	0.68
Kuttukaran Trading Ventures	0.49	-	-
Repairs and maintenances	0.47	_	_
Kuttukaran Trading Ventures	0.79		_
Guarantee commission received	0.79	-	-
Prabal Motors Private Limited			
	-	-	-
Rent paid	9.03	5.78	5.02
Francis K Paul			5.03
John K Paul	0.92	0.79	0.69
Naveen Philip	3.48	2.87	2.66
Kuttukaran Trading Ventures	12.31	-	-
Leela Philip	-	10.00	0.05
Kuttukaran Homes LLP	20.69	19.98	15.26
Rushil John	0.79	0.75	0.45
Purchase of assets			
Prabal Motors Private Limited	-	-	0.12
Sale of asset			
Prabal Motors Private Limited	-	0.08	-
Kuttukaran Homes LLP	-	-	41.32
Loan (availed)/ repaid from directors			
Francis K Paul	(3.12)	-	-
John K Paul	(6.12)	(1.20)	(0.10)
Naveen Philip	(22.04)	(35.90)	28.82
Remuneration to KMP			
Short term employee benefits			
- Salaries and allowances*			
Francis K Paul	10.75	7.38	5.67
John K Paul	8.78	7.38	5.67
Naveen Philip	8.78	7.41	7.17
Philip Chacko Mundanilkunnathil	-	10.00	10.61
Raj Narayan	5.60	-	-
Others	13.35	9.53	7.51
-Commission and incentive to KMP			
Francis K Paul	3.00	1.50	1.50
John K Paul	3.00	1.50	1.50
Naveen Philip	3.00	1.00	-
Others	3.90	1.10	_
Sitting fees to independent directors	4.00	3.38	0.95

<sup>\*</sup> Managerial remuneration paid to key managerial personnel does not include retirement benefits such as gratuity and compensated absences since provision for these are based on actuarial valuation as it is carried out for the Group as a whole.

# Annexure VI - Notes to Restated Consolidated Financial Information (continued)

(All amounts are in Indian Rupees in millions, unless otherwise stated)

# 33 Related parties (continued)

Naveen Philip

A

# Disclosure post elimination of intra-group transactions (continued)

(b) Balance receivable from/ (payable) to related parties as at the balance sheet date: **Particulars** As at As at As at 31 March 2023 31 March 2022 31 March 2021 Trade receivables 0.12 Prabal Motors Private Limited 0.19 Kuttukaran Institute for Human Resource Development 0.01 Kuttukaran Trading Ventures 0.09 Keracon Equipments Private Limited 9.91 2.96 Dues to creditors for expenses and others Kuttukaran Homes LLP (1.06)(1.59)(1.55)(0.39)Kuttukaran Trading Ventures Payable to KMP (0.04)(0.27)Naveen Philip (1.77)Rushil John (0.06)(0.06)(0.05)John K Paul (3.00)(1.50)(1.56)Francis K Paul (3.37)(1.83)(2.05)Others (3.90)(1.10)Loan from director (36.12)(18.25)(17.05)John K Paul (35.43) (17.65)Francis K Paul (17.55)

(1.48)

(27.30)

(37.38)

## Annexure VI - Notes to Restated Consolidated Financial Information (continued)

(All amounts are in Indian Rupees in millions, unless otherwise stated)

#### 33 Related parties

#### В Disclosure prior to elimination of intra-group transactions; (As per Schedule VI (Para 11(I)(A)(i)(g)) of ICDR Regulations)

I. Names of related parties and description of relationship:

(a) Entity having significant influence over the Company BanyanTree Growth Capital II, LLC, Mauritius

(b) Subsidiaries and step down subsidiaries Popular Mega Motors (India) Private Limited, India

> Popular Autoworks Private Limited, India Vision Motors Private Limited, India Kuttukaran Cars Private Limited Popular Auto Dealers Private Limited, India

Kuttukarn Green Private Limited(Formerly Kuttukaran Pre Owned Cars Private Limited, India)

Keracon Equipments Private Limited, India (w.e.f 1 February 2023) Prabal Motors Private Limited, India (w.e.f 1 February 2023)

(c) Other related parties with whom the Company had transactions during the year

- Key management personnel and their relatives (KMP) Mr. Naveen Philip, Managing Director (w.e.f 14 June 2022)

Mr. Francis K Paul, Whole Time Director Mr. John K Paul, Whole Time Director Mr. Jacob Kurian, Director

Mrs. Preeti Reddy, Director Mr. George Joseph, Director (w.e.f - 1 July 2021)

Mr. Rahul Kurup, Nominee Director (till 27 September 2022)

Mr. Abhishek Giridharilal Poddar, Nominee Director (w.e.f 27 September 2022 till 19 June 2023)

Mr. Rakesh Bhutoria (w.e.f 14 August 2023) Mr. John Verghese, Chief Financial Officer

Mr. Philip Chacko Mundanilkunnathil, Chief Executive Officer (till 7 January 2022)

Mr. Raj Narayan, Chief Executive Officer (w.e.f 10 October 2022)

Mr . Varun Thazhathu Veedu , Company Secretary

Kuttukaran Homes LLP,India

Kuttukaran Trading Ventures, India

Kuttukaran Institute for Human Resource Development, India

II. Related party transactions:

- Entities in which KMP has significant influence

Particulars	Year ended	Year ended	Year ended
rarticulars	31 March 2023	31 March 2022	31 March 2021
Transaction by the Company with other group entities			
Revenue from operations			
Popular Auto Dealers Private Limited	5.21	4.70	1.56
Popular Mega Motors (India) Private Limited	2.13	1.42	1.15
Prabal Motors Private Limited	0.59	1.90	0.03
Vision Motors Private Limited	-	-	0.16
Popular Autoworks Private Limited	0.01	0.07	0.01
Kuttukaran Institute for Human Resource Development	0.03	-	0.04
Income from rent			
Popular Auto Dealers Private Limited	2.44	2.31	2.17
Popular Mega Motors (India) Private Limited	0.48	0.46	0.36
Intercorporate loan repaid by subsidiaries			
Popular Autoworks Private Limited	8.18	29.02	4.10
Kuttukaran Cars Private Limited	4.00	-	-
Intercorporate loan given			
Kuttukaran Cars Private Limited	8.50	15.00	-
Interest on loan to related parties			
Popular Autoworks Private Limited	4.67	6.42	7.64
Kuttukaran Cars Private Limited	1.55	-	-
Purchase of assets			
Popular Mega Motors (India) Private Limited	0.70	3.65	0.80
Prabal Motors Private Limited	-	-	0.12
Popular Auto Dealers Private Limited	-	-	0.15
Vision Motors Private Limited	-	-	0.01
Investment			
Keracon Equipments Private Limited - Equity shares	301.46	-	-
Popular Auto Dealers Private Limited	-	-	1.25
Kuttukaran Green Private Limited - Preference Shares	15.00	-	-
Kuttukaran Green Private Limited - Equity Shares	0.10	-	-
Purchase of vehicles/accessories and spares			
Popular Auto Dealers Private Limited	152.33	114.30	73.08
Popular Autoworks Private Limited	0.39	-	
Popular Mega Motors (India) Private Limited	-	-	0.24
Vision Motors Private Limited	35.03	25.31	33.78

(All amounts are in Indian Rupees in millions, unless otherwise stated)

# 33 Related parties (continued)

# B Disclosure prior to elimination of intra-group transactions; (continued)

II. Related party transactions (continued);

Particulars	Year ended 31 March 2023	Year ended 31 March 2022	Year ended 31 March 2021
Expense met by the Company			
Kuttukaran Institute for Human Resource Development	0	-	0.04
Popular Auto Dealers Private Limited	0.02	0.20	0.05
Popular Mega Motors (India) Private Limited	0.10	0.03	_
Vision Motors Private Limited			0.05
Popular Autoworks Private Limited	0.18	0.12	-
Prabal Motors Private Limited	0.14	-	_
Kuttukaran Trading Ventures	0.25	-	_
Expense met on behalf of the Company	*		
Kuttukaran Institute for Human Resource Development	0.19	0.08	0.10
Popular Auto Dealers Private Limited	3.00	0.63	0.31
Popular Autoworks Private Limited	4.21	1.07	0.52
Popular Mega Motors (India) Private Limited	3.42	4.76	2.14
Kuttukaran Cars Private Limited	0.08	0.02	-
Kuttukaran Green Private Limited	0.25	-	<del>-</del>
Prabal Motors Private Limited	3.01	1.46	0.61
Vision Motors Private Limited	6.89	2.23	1.10
Kuttukaran Homes LLP	0.17	0.24	0.16
Kuttukaran Trading Ventures	0.17	0.24	-
Repairs and maintenances	0.47	_	_
Popular Auto Dealers Private Limited	0.52	0.05	
Vision Motors Private Limited	0.32	0.03	0.01
Popular Mega Motors (India) Private Limited	0.12	0.54	0.41
	0.03	0.34	
Kuttukaran Trading Ventures  Sale of assets	0.79	-	-
			0.75
Popular Mega Motors (India) Private Limited Prabal Motors Private Ltd	-	-	0.75
	-	0.08	0.02
Guarantee commission received	1.25	0.62	0.64
Popular Autodealers Private Limited	1.25	0.62	0.64
Popular Autoworks Private Limited	0.07	-	2.00
Popular Mega Motors (India) Private Limited	7.62	3.31	2.90
Vision Motors Private Limited	0.29	0.58	0.18
Rent paid	2.44	2.25	1.02
Francis K Paul	2.44	2.35	1.92
John K Paul	0.92	0.79	0.69
Popular Mega Motors (India) Private Limited	0.12	0.12	0.11
Kuttukaran Homes LLP	17.25	16.68	13.25
Vision Motors Private Limited	0.12	0.23	0.24
Kuttukaran Trading Ventures	12.31	-	-
Remuneration to KMP			
Short term employee benefits			
- Salaries and allowances*			
Francis K Paul	10.75	7.38	5.67
John K Paul	8.78	7.38	5.67
Philip Chacko Mundanilkunnathil	-	10.00	10.61
John Verghese	7.02	6.27	5.46
Varun Thazhathu Veedu	2.72	2.38	2.05
Raj Narayan	5.60	-	-
- Commission and incentive to KMP			
Francis K Paul	3.00	1.50	1.50
John K Paul	3.00	1.50	1.50
Others	3.90	1.10	-
Sitting fees to independent directors	4.00	3.38	0.95

<sup>\*</sup> Managerial remuneration paid to key managerial personnel does not include retirement benefits such as gratuity and compensated absences since provision for these are based on actuarial valuation as it is carried out for the Group as a whole.

# Annexure VI - Notes to Restated Consolidated Financial Information (continued)

(All amounts are in Indian Rupees in millions, unless otherwise stated)

#### Related parties (continued) 33

# B

Disclosure prior to elimination of intra-group transactions; (continued)
(b) Balance receivable from/ (payable) to related parties as at the balance sheet date:

Particulars	As at	As at	As at
	31 March 2023	31 March 2022	31 March 2021
Loans to related parties			
Popular Autoworks Private Limited	38.70	46.88	75.90
Kuttukaran Cars Private Limited	19.50	15.00	-
Trade receivables			
Kuttukaran Cars Private Limited	0.08	-	-
Kuttukaran Institute for Human Resource Development	0.19	-	0.01
Popular Auto Dealers Private Limited	1.46	0.71	5.12
Popular Autoworks Private Limited	0.43	0.10	1.30
Popular Mega Motors (India) Private Limited	2.24	1.21	4.00
Prabal Motors Private Limited	1.15	0.12	-
Vision Motors Private Limited	0.81	0.22	0.21
Commission and incentive payable			
Francis K Paul	(3.00)	(1.50)	(1.50)
John K Paul	(3.00)	(1.50)	(1.50)
Others	(3.90)	(1.10)	· -
Naveen Philip	, ,	, ,	
Dues to creditors for expenses and others			
Popular Auto Dealers Private Limited	(11.92)	(14.37)	(9.18)
Kuttukaran Homes LLP	(1.06)	(1.55)	(1.59)
Kuttukaran Trading ventures	(0.34)	-	-
Popular Mega Motors (India) Private Limited	(0.03)	(0.01)	(0.02)
Vision Motors Private Limited	(0.60)	(1.91)	(1.14)
Francis K Paul	-	-	(0.22)
John K Paul	-	-	(0.06)
Rent deposit payable			
Popular Auto Dealers Private Limited	(0.20)	(0.20)	(0.20)
Corporate guarantees given			
Popular Auto Dealers Private Limited	134.58	101.59	105.60
Popular Autoworks Private Limited	36.96	-	-
Popular Mega Motors (India) Private Limited	743.51	648.21	386.52
Vision Motors Private Limited	51.15	13.74	27.94

## Annexure VI - Notes to Restated Consolidated Financial Information (continued)

(All amounts are in Indian Rupees in millions, unless otherwise stated)

### 34 Asset held for sale

i) The Group has classified following land and buildings as Asset held for sale as at balance sheet dates and the same has stated at carrying value (being lower of fair value less cost to sell or net book value).

Entity		As at 31 March 2023	As at 31 March 2022	As at 31 March 2021
Popular Vehicles and Services Limited	Holding Company	15.42	15.42	15.42
		15.42	15.42	15.42

- (i) The Group received notice from the NH authorities to acquire a portion of the land on 10 August 2020 for the acquisition of 25.79 ares of land with an acquisition award of Rs. 31.47 million. The group received an amount of Rs. 31.47 million on 1 June 2023.
- 35 (a) No funds have been advanced or loaned or invested (either from borrowed funds or share premium or any other sources or kind of funds) by the Group to or in any other persons or entities, including foreign entities ("Intermediaries"), with the understanding, whether recorded in writing or otherwise, that the Intermediary shall, directly or indirectly lend or invest in other persons or entities identified in any manner whatsoever by or on behalf of the Group ("Ultimate Beneficiaries") or provide any guarantee, security or the like on behalf of the Ultimate Beneficiaries.
  - (b) No funds have been received by the Group from any persons or entities, including foreign entities ("Funding Parties"), with the understanding, whether recorded in writing or otherwise, that the Group shall, directly or indirectly, lend or invest in other persons or entities identified in any manner whatsoever by or on behalf of the Funding Party ("Ultimate Beneficiaries") or provide any guarantee, security or the like on behalf of the Ultimate Beneficiaries.

## 36 Business combination - Goodwill on acquisition

## **Keracon Equipments Private Limited**

During the current year, the Group has acquired 100% equity shares of Keracon Equipments Private Limited ('Keracon') at a consolidated price of Rs 301.46 million. Keracon has a 100% subsidiary - Prabal Motors Private Limited ('Prabal') which is in the business of trading and servicing of commercial vehicles (Bharat Benz).

The identifiable assets and liabilities acquired at the date of acquisition of Keracon / Prabal comprises of various showrooms and service centers, inventories, brand and supplier relationships etc. The Group has determined that together the acquired inputs and processes significantly contribute to the ability to create revenue. The Group has concluded that the acquired set is a business and acquisition from Keracon falls within the ambit of Ind AS 103 "Business Combination".

Consequent to this acquisition, Keracon and Prabal have become wholly-owned subsidiaries of the Company, with effect from 1 February 2023. The acquisition is expected to increase the footprint of the group to other states in South India.

For the two months ended 31 March 2023, Keracon / Prabal contributed revenue of Rs. 1,297.07 million and profit of Rs. 25.82 million to the Group's results. If the acquisition had occurred on 1 April 2022, management estimates that consolidated revenue would have been Rs.51,346.33 million, and consolidated profit for the year would have been Rs.690.49 million. In determining these amounts, management has assumed that the fair value adjustments, determined provisionally, that arose on the date of acquisition would have been the same if the acquisition had occurred on 1 April 2022.

# a Purchase consideration transferred

-		
	Particulars	Amount
	Consideration paid in cash	301.46

As per the share transfer agreement, entire purchase consideration is settled in cash and there are no settlement by issue of equity shares, share basement rewards or any contingent consideration.

# b Assets and Liabilities recognised as a result of the acquisition

Particulars	Amount
Non-current assets	497.44
Current assets	611.31
Non-current liabilities	(292.98)
Current liabilities	(713.23)
Other intangibles	127.20
Deferred tax liability	(31.95)
Net Identifiable assets acquired	197.79

# Popular Vehicles and Services Limited Annexure VI - Notes to Restated Consolidated Financial Information (continued) (All amounts are in Indian Rupees in millions, unless otherwise stated)

### 36 Business combination - Goodwill on acquisition (continued)

### c Goodwill

Particulars	Amount
Purchase consideration (a)	301.46
Less net identifiable assets acquired (b)	(197.79)
Goodwill (a) - (b)	103.67

### (i) Measurement of fair values

The valuation techniques used for measuring the fair value of material assets acquired were as follows:

**Brand** - The Fair Value of an acquired Brand is established using a form of the income approach known as the relief from-royalty method. The notional price paid by the operating company to the brand company is expressed as a royalty rate. The Net Present Value (NPV) of all forecast royalties represents the value of the brand to the business.

**Supplier Relationship** - The Fair Value of an acquired Supplier relationship is established using a form of the income approach known as Multi Period Excess Earnings method (MPEEM). This method discounts company earnings based on two capitalization rates: a rate of return on tangible assets and a rate attributable to company's goodwill. This method is often described as hybrid method because takes into accounts the company's asset values as well as discounts expected cash flows.

**Property, plant and equipment -** *Market comparison technique and cost technique:* The valuation model considers quoted market prices for similar items when they are available, and depreciated replacement cost when appropriate. Depreciated replacement cost reflects adjustments for physical deterioration as well as functional and economic obsolescence.

**Inventories -** *Market comparison technique:* The fair value is determined based on the estimated selling price in the ordinary course of business less the estimated costs of completion and sale, and a reasonable profit margin based on the effort required to complete and sell the inventories.

### (ii) Acquired receivable

Fair value of the acquired trade receivables at the date of acquisition is Rs. 107.89 millions.

- 37 Additional regulatory information pursuant to the requirement in Division II of Schedule III to the Companies Act, 2013, for the year ended 31 March 2023,
  - 31 March 2022 and 31 March 2021.
  - i) The Group does not have any Benami property, where any proceeding has been initiated or pending against the Group for holding any Benami property.
  - ii) The Group does not have any transactions with companies struck off.
  - iii) The Group has not traded or invested in Crypto currency or Virtual Currency.
  - iv) The Group has not revalued its property, plant and equipment ,right-of-use assets or intangible assets or both.
  - v) The Group does not have any such transaction which is not recorded in the books of accounts that has been surrendered or disclosed as income during the respective years in the tax assessments under the Income Tax Act, 1961.
  - vi) None of the entities in The Group have been declared wilful defaulter by any bank or financial institution or government or any government authority.
  - vii) The Group has complied with the number of layers prescribed under the Companies Act, 2013.
  - viii) The Group has not entered into any scheme of arrangement which has an accounting impact on current or previous financial year.

# Annexure VII - Statement of Adjustments to the Restated Consolidated Financial Information

(All amounts are in Indian Rupees in millions, unless otherwise stated)

## Part A - Statement of adjustments to restated consolidated financial information

a) Reconciliation between total equity as per audited financial statements and restated consolidated balance sheet

Particulars	Notes	As at 31 March 2023	As at 31 March 2022	As at 31 March 2021
A. Total equity as per audited consolidated financial statements		3,430.44	2,798.86	2,460.02
B. Adjustments: Material restatement adjustments:				
(i) Audit qualifications Total		<del>-</del>	<u>-</u>	-
(ii) Adjustments due to prior period items / other adjustments Total		<u>-</u>	- -	<del>-</del>
(iii) Deferred tax impact on adjustments in (i) and (ii), as applicable Total		<u>-</u>	<u>-</u>	<u>-</u>
C. Total impact of adjustments (i+ii+iii)		-	-	-
D. Total equity as per restated consolidated financial information (A+C)		3,430.44	2,798.86	2,460.02
b) Reconciliation between profit after tax as per audited financial statements and restated of	onsolidated statement of pro			
Particulars	Notes	As at 31 March 2023	As at 31 March 2022	As at 31 March 2021
A. Net Profit after tax as per audited consolidated financial statements		640.74	336.69	324.55
B. Adjustments: Material restatement adjustments:				
(i) Audit qualifications Total		<u>-</u>	<u>-</u> -	-
ii) Adjustments due to prior period items / other adjustments Total		<u>-</u>	<u>-</u>	
(iii) Deferred tax impact on adjustments in (i) and (ii), as applicable Total		- -	- -	- -
C. Total impact of adjustments (i+ii+iii)			-	-
D. Net Profit after tax as per restated consolidated financial information (A+C)		640.74	336.69	324.55

# Part B - Material regrouping:

Consequent to amendments made in Schedule III of Companies Act, 2013, being made effective from 1 April 2021, previous year numbers pertaining to current maturities of long term debt of Rs.275.49 million have been reclassified from 'Other financial liabilities (current)' to 'Borrowings (current)'. Similary, an amount of Rs.323.93 million pertaining to security deposits has been reclassified from Loans to Other financial assets.

Further, dues to other creditors and accruals amounting to Rs. 254.72 million have been reclassified from 'Other financial liabilities (current)' to Trade payables - dues of other than micro enterprises and small enterprises'.

# Part C - Adjusting and non-adjusting events (reproduced as per the signed financial statements for respective years)

Audit qualifications, Emphasis of matter paragraphs and material uncertainty related to going concern paragraph for the respective years, which require/ do not require any corrective adjustments in the Restated Consolidated Financial Information are as follows:

For the year ended 31 March 2021

Popular Vehicles and Services Limited (Standalone financial statements)

# a) Emphasis of matters in the Auditors' Report, which do not require any corrective adjustments in the Restated Consolidated Financial Information

As more fully described in Note 39 to the audited consolidated financial statements, the extent to which the COVID-19 pandemic will have impact on the Company's financial performance is dependent on future developments, which are highly uncertain.

Our opinion is not modified in respect of this matter.

Annexure VII - Statement of Adjustments to the Restated Consolidated Financial Information

(All amounts are in Indian Rupees in millions, unless otherwise stated)

Part C - Adjusting and non-adjusting events (reproduced as per the signed financial statements for respective years) (continued)

Audit qualification in auditor's report for the respective year which which do not require any corrective adjustments in the Restated Consolidated Financial Information

Statement or comments included in the Companies (Auditor's Report) Order, 2020, which do not require any corrective adjustments in the Restated Consolidated Financial Information

### For the year ended 31 March 2023

Popular Vehicles and Services Limited (Consolidated financial statements)

Clause (xxi) of Companies (Auditor's Report) Order, 2020

In our opinion and according to the information and explanations given to us, following companies incorporated in India and included in the consolidated financial statements, have unfavourable remarks, qualification or adverse remarks given by its auditor in his reports under the Companies (Auditor's Report) Order, 2020 (CARO)

Sr No.	Name of the entities	CIN	Holding company/Subsidiary/ JV/ Asscoiate	Clause number of the CARO report which is unfavourable or qualified or adverse
1	Popular Mega Motors (India) Private Limited	U31103KL1997PTC011748	Subsidiary Company	Clause (xi)(a)
2	Kuttukaran Cars Private Limited	U34100KL2011PTC029542	Subsidiary Company	Clause (ix)(d)
3	Prabal Motors Private Limited	U50101KL2006PTC019140	Subsidiary Company	Clause (ix)(d)
4	Prabal Motors Private Limited	U50101KL2006PTC019140	Subsidiary Company	Clause (ii)(b)

## Popular Mega Motors (India) Private Limited (Standalone financial statements)

Statement or comments included in the Companies (Auditor's Report) Order, 2020, which do not require any corrective adjustments in the Restated Consolidated Financial Information

## Clause (xi)(a) of Companies (Auditor's Report) Order, 2020

According to the information and explanations given to us, no fraud, on or by the company, has been noticed or reported during the year except for one instance of cash misappropriation by employee of Rs. 4,29,449 in one of the service branches out of Rs. 3,00,000 was recovered and the balance amount of Rs. 1,29,449 is written off.

# Kuttukaran Cars Private Limited (Standalone financial statements)

Statement or comments included in the Companies (Auditor's Report) Order, 2020, which do not require any corrective adjustments in the Restated Consolidated Financial Information

## Clause (ix)(d) of Companies (Auditor's Report) Order, 2020

According to the information and explanations given to us, and the procedures performed by us, and on an overall examination of the financial statements of the company, we report that the company has used funds raised on short term basis aggregating to Rs. 6.13 millions for long term purposes as on the date of Balance sheet.

# **Prabal Motors Private Limited (Standalone financial statements)**

Statement or comments included in the Companies (Auditor's Report) Order, 2020, which do not require any corrective adjustments in the Restated Consolidated Financial Information

# Clause (ix)(d) of Companies (Auditor's Report) Order, 2020

According to the information and explanations given to us, and the procedures performed by us, and on an overall examination of the financial statements of the company, we report that an amount of Rs. 75.76 million out of short terms funds were used for long term purposes as on the date of Balance sheet.

# Clause (ii)(b) of Companies (Auditor's Report) Order, 2020

The company has been sanctioned/ renewed working capital limits in excess of five crore rupees, in aggregate, from banks or financial institutions on the basis of security of current assets during the year. In our opinion and according to the information and explanation furnished to us, the quarterly returns or statements filed by the company with such banks or financial institutions are in agreement with the books of account of the Company except for instances as explained in Note No 42 of the Financial Statements.

Annexure VII - Statement of Adjustments to the Restated Consolidated Financial Information

(All amounts are in Indian Rupees in millions, unless otherwise stated)

Part C - Adjusting and non-adjusting events (reproduced as per the signed financial statements for respective years) (continued)

For the year ended 31 March 2022

Popular Vehicles and Services Limited (Consolidated financial statements)

Statement or comments included in the Companies (Auditor's Report) Order, 2020, which do not require any corrective adjustments in the Restated Consolidated Financial Information

## Clause (xxi) of Companies (Auditor's Report) Order, 2020

In our opinion and according to the information and explanations given to us, following companies incorporated in India and included in the consolidated financial statements, have unfavourable remarks, qualification or adverse remarks given by its auditor in his reports under the Companies (Auditor's Report) Order, 2020 (CARO)

Sr No.	Name of the entities	CIN	Holding company/Subsidiary/ JV/ Asscoiate	Clause number of the CARO report which is unfavourable or qualified or adverse
1	Popular Vehicles and Services Limited	U50102KL1983PLC003741	Holding Company	(i)(c) and (ii)(b)

## Popular Vehicles and Services Limited (Standalone financial statements)

Statement or comments included in the Companies (Auditor's Report) Order, 2020, which do not require any corrective adjustments in the Restated Consolidated Financial Information

# Clause (i)(c) of Companies (Auditor's Report) Order, 2020

According to the information and explanations given to us, and on the basis of our examination of the records of the Company, the title deeds of immovable properties (other than immovable properties where the Company is the lessee and the lease agreements are duly executed in favour of the lessee, except as disclosed in Note 34, certain lease agreements where Company is in the process of executing the lease agreements) disclosed in the standalone financial statements are held in name of the Company.

## Clause (ii)(b) of Companies (Auditor's Report) Order, 2020

According to the information and explanations given to us, and on the basis of our examination of the records of the Company, the Company has been sanctioned working capital limits in excess of five crore rupees, in aggregate, from banks or financial institutions on the basis of security of current assets. In our opinion, the quarterly returns or statements filed by the Company with such banks or financial institutions are in agreement with the books of account of the Company except as follows:

Quarter ended	Name of bank	Particulars	Amount as per books of	Amount reported in the quarterly return/statemen t		Whether return/statement subsequently rectified
Q1			2,622.50	3,040.00	(417.50)	
Q2	Federal Bank	Invantory	1,497.14	1,692.90	(195.76)	No. Refer Note 14(b) to Standalone Financial
Q3	rederal Dalik	Inventory	1,057.64	1,140.00	(82.36)	Statements
Q4			2,022.21	2,420.00	(397.79)	
Q1			2,342.91	2,020.00	322.91	
Q2	Federal Bank	Other current liabilities	660.54	530.73	129.81	No. Refer Note 14(b) to Standalone Financial
Q3		Other current natilities	862.87	410.00	452.87	Statements
Q4			952.06	970.00	(17.94)	

As per our examination report of even date attached.

for BSR & Associates LLP

Chartered Accountants
Firm registration number: 116231W/ W-100024

for and on behalf of the Board of Directors of **Popular Vehicles and Services Limited** 

CIN: U50102KL1983PLC003741

**Baby Paul** 

Partner

Membership No.: 218255

Naveen Philip Managing Director DIN: 00018827 **Francis K Paul** *Whole Time Director*DIN: 00018825

Raj Narayan Chief Executive Officer

Kochi

28 September 2023

John Verghese Chief Financial Officer Varun T V
Company Secretary
Membership no. 22044

Kochi

28 September 2023

## PRO FORMA FINANCIAL INFORMATION

(The remainder of this page has intentionally been left blank)

# INDEPENDENT AUDITOR'S ASSURANCE REPORT ON THE COMPILATION OF PROFORMA CONDENSED COMBINED FINANCIAL INFORMATION INCLUDED IN THE DRAFT RED HERRING PROSPECTUS (THE "DRHP")

The Board of Directors Popular Vehicles and Services Limited Kuttukaran Centre, Mamangalam, Kochi – 682025

# Report on the compilation of proforma condensed combined financial information included in the Draft Red Herring Prospectus (the "DRHP")

- 1. We have completed our assurance engagement to report on the compilation of proforma condensed combined financial information of Popular Vehicles and Services Limited (hereinafter referred to as the "Company") and its subsidiaries (collectively, the "Kuttukaran Group") including Prabal Motors Private Limited (the "PMPL") and Keracon Equipments Private Limited (the "KEPL") (the Kuttukaran Group, the PMPL and the KEPL are collectively referred to as the "Kuttukaran Proforma Group") prepared by the Management of the Company. The proforma condensed combined financial information consists of the proforma condensed combined balance sheet as at March 31, 2023, the proforma condensed combined statement of profit and loss for the year ended March 31, 2023, and selected explanatory notes (collectively, Proforma Condensed Combined Financial Information) as set out in the Draft Red Herring Prospectus (the "DRHP") prepared by the Company in connection with its proposed Initial Public Offer of equity shares ("IPO"). The applicable criteria on the basis of which the Company has compiled the Proforma Condensed Combined Financial Information. Because of its nature, the Proforma Condensed Combined Financial Information does not represent the actual financial position and financial performance of the Kuttukaran Proforma Group.
- 2. The Proforma Condensed Combined Financial Information has been compiled by Management of the Company to illustrate the impact of the acquisition of PMPL and KEPL as set out in Note 2 to the Proforma Condensed Combined Financial Information as if the acquisitions had taken place at an earlier date (i.e. April 1, 2022) selected for purposes of the illustration. As part of this process, the financial position and financial performance as at and for the year ended March 31, 2023 of the Kuttukaran Proforma Group have been compiled by the Management of the Company from (a) Restated Consolidated Financial Information of Kuttukaran Group (including PMPL and KEPL from the date of acquisition) as at and for the year ended March 31, 2023 on which other auditor have issued examination report dated September xx, 2023; (b) financial information of PMPL for the period from April 1, 2022 till March 31, 2023 is compiled / extracted from audited books of accounts for the year ended March 31, 2023, these audited books of accounts were used for the preparation of Audited Ind AS Financial Statement of PMPL as at and for the year ended March 31, 2023 on which we have issued a report dated May 30, 2023; and (c) financial information of KEPL for the period from April 1, 2022 till March 31, 2023 is compiled / extracted from audited books of

accounts for the year ended March 31, 2023, these audited books of accounts were used for the preparation of Audited Ind AS Financial Statement of KEPL as at and for the year ended March 31, 2023 on which we have issued a report dated May 30, 2023

### Management's Responsibility for the Proforma Condensed Combined Financial Information

3. The Board of Directors of the Company (the "Management") is responsible for compiling the Proforma Condensed Combined Financial Information on the basis set out in the Note 3 to the Proforma Condensed Combined Financial Information. This responsibility includes the responsibility for designing, implementing and maintaining internal control relevant for compiling the Proforma Condensed Combined Financial Information on the basis as set out in Note 3 to the Proforma Condensed Combined Financial Information that is free from material misstatement, whether due to fraud or error. The Board of Directors of the Company is also responsible for identifying and ensuring that the companies included in the Kuttukaran Proforma Group comply with the laws and regulations applicable to their activities, including compliance with the provisions of the laws and regulations for the compilation of Proforma Condensed Combined Financial Information.

### **Auditor's Responsibilities**

- 4. Considering the requirements of Securities and Exchange Board of India (Issue of Capital and Disclosure Requirements) Regulations, 2018, as amended (the "ICDR Regulations"), the Company is required to present the Proforma Condensed Combined Financial Information in the DRHP for the acquisition of KEPL (acquired on February 01, 2023) and PMPL (a subsidiary of KEPL and a step subsidiary of the company post-acquisition of KEPL) as the acquisition is material and has happened during the last reporting period (i.e. as at and for the year ended March 31, 2023) included in the DRHP. Our responsibility is to express an opinion, about whether the Proforma Condensed Combined Financial Information has been compiled, in all material respects, by the Management on the basis set out in the Note 3 to the Proforma Condensed Combined Financial Information.
- 5. We conducted our engagement in accordance with Standard on Assurance Engagements (SAE) 3420, Assurance Engagements to Report on the Compilation of Proforma Financial Information included in a Prospectus, issued by the Institute of Chartered Accountants of India. This Standard requires that the auditors comply with ethical requirements and plan and perform procedures to obtain reasonable assurance about whether the Management has compiled, in all material respects, the Proforma Condensed Combined Financial Information on the basis set out in the Note 3 to the Proforma Condensed Combined Financial Information.
- 6. For purposes of this engagement, we are not responsible for updating or reissuing any reports or opinions on any historical financial information used in compiling the Proforma Condensed Combined Financial Information, nor have we, in the course of this engagement, performed an audit or review of the financial information used in compiling the Proforma Condensed Combined Financial Information.
- 7. The purpose of Proforma Condensed Combined Financial Information included in the DRHP is solely to illustrate the impact of the above-mentioned acquisitions of PMPL and KEPL on unadjusted restated consolidated financial information of the Kuttukaran Group as if the acquisition of PMPL and KEPL had occurred at an earlier date selected for purposes of the illustration. Accordingly, we do not provide any assurance that the actual outcome of the above-mentioned acquisitions at selected dates as described in Note 2 to the Proforma Condensed Combined Financial Information, would have been as presented.

8. A reasonable assurance engagement to report on whether the Proforma Condensed Combined Financial Information has been compiled, in all material respects, on the basis of the applicable criteria as specified in Note 3 to the Proforma Condensed Combined Financial Information, and to

obtain sufficient appropriate evidence about whether:

a) the related proforma adjustments give appropriate effect to those criteria; and

b) the Proforma Condensed Combined Financial Information reflects the proper application of those

adjustments to the unadjusted financial information.

9. The procedures selected depend on the auditor's judgment, having regard to the auditor's understanding of the nature of the Company, the event or transaction in respect of which the

Proforma Condensed Combined Financial Information has been compiled, and other relevant engagement circumstances. The engagement also involves evaluating the overall presentation of the

pro forma financial information

10. We believe that the evidence we have obtained is sufficient and appropriate to provide a basis for

our opinion.

Opinion

11. In our opinion the Proforma Condensed Combined Financial Information has been compiled, in all material respects, on the basis set out in Note 3 to the Proforma Condensed Combined Financial

Information.

Restriction of use

12. Our report is intended solely for use of the Board of Directors of the Company for inclusion in the DRHP to be filed with Securities and Exchange Board of India, BSE Limited and National Stock

Exchange of India Limited in connection with the proposed IPO. Our report should not be used, referred to, or distributed for any other purpose except with our prior consent in writing. As a result, these Proforma Condensed Combined Financial Information may not be suitable for any other purpose. Accordingly, we do not accept or assume any liability or any duty of care for any other

purpose or to any other person to whom this report is shown or into whose hands it may come without

our prior consent in writing.

For R.G.N Price & Co

ICAI Firm Registration No: 002785 S

P.M. Veeramani Partner

Membership No. 023933

UDIN: 23023933BGVFZZ9172

302

# Popular ehicles and Ser ices Limited Proforma Condensed Combined Statement of Profit and Loss for the period ended March (All amounts are in Indian Rupees in millions, unless otherwise stated)

(All amounts are in Indian Rupees in millions, unless otherwise stated)									
	Proforma Combined Amount before ad ustment	Prabal Motors Pri ate Limited	eracon E uipments Pri ate Limited	Popular ehicles and Ser ices Limited	s	Classification ad ustment	Intra group ad ustment	Total ad ustment	Proforma combined amount after ad ustment
					Proforma ad ustment				
Income									
Revenue from operations	47,452.95	3,893.38	(0.12)	51,346.21				-	51,346.21
Other income	172.42	17.76	3.92	194.10	-			-	194.10
Total income	•	•	•	-					•
E penses									
Purchases of stock-in-trade	40,480.08	3,646.42	(0.12)	44,126.38				-	44,126.38
Changes in inventories of stock-in-trade	(256.68)	(151.30)	-	(407.98)				-	(407.98)
Employee benefits expenses	3,049.77	147.23	-	3,197.00				-	3,197.00
Finance costs	690.97	45.69	-	736.66				-	736.66
Depreciation and amortisation	781.92	40.44	-	822.36				21.20	843.56
Impairment loss on financial assets and contract assets Other expenses	32.79 2,023.45	76.02	0.63	32.79 2,100.10					32.79 2,100.10
Total e penses									
-		•	•	•	•			•	•
Profit before ta	•				( . )			( . )	
Tax expense									
Current tax	240.10	33.05	-	273.15					273.15
Deferred tax (credit) / charge	(31.95)	1.30		(30.65				(5.34)	(35.99)
Total ta e pense				•	(.)			(.)	•
Profit after ta for the year		•	•		( . )			( . )	<u> </u>
Other comprehensi e income									
Items that will not be reclassified subsequently to profit or loss									
Remeasurement of net defined benefit plan (loss) / income	(12.47)	-	-	(12.47)		-	-	-	(12.47)
Income tax (credit) / charge relating to the above	3.31	-	-	3.31		-		-	3.31
Other comprehensi e (loss) income for the year net of income ta	(.)			(. )	)				(.)
Total comprehensi e income for the year			•		( . )			( . )	·
Profit attributable to :									
Owners of the company	614.92	72.28	3.29	690.49	(15.86)	-	-	(15.86)	674.63
Non-controlling interest			-	-	-	-	-	-	
Profit for the year	•	•	•	•	( . )			( . )	·
Other comprehensi e (loss) income attributable to :									
Owners of the company	(9.16)	-		(9.16)	) -	-	-	-	(9.16)
Non-controlling interest			-		-	-	-		
Other comprehensi e (loss) income for the year net of income ta	(.)			(	)				(.)
Total comprehensi e income attributable to :									
Owners of the company	605.76	72.28	3.29	681.33	(15.86)	-	-	(15.86)	665.47
Non-controlling interest			-	-			-		
					( . )			( . )	

Earnings per share ( e uity share of face alue of INR each) Basic (in INR) Diluted (in INR) 10.76 10.76

See accompanying notes forming part of Proforma Condensed combined Financial Information

In terms of our report attached of even date

for R.G.N Price & Co. Chartered Accountants Firm registration number: 002785S

for and on behalf of Board of Directors of **Popular ehicles and Ser ices Limited** CIN: U50102KL1983PLC003741

Na een Philip Managing Director DIN: 00018827

Francis Paul Whole Time Director DIN: 00018825

Ra Narayan Chief Executive Officer

ohn erghese Chief Financial Officer

arun T Company Secretary Membership No : 22044

Kochi

### Proforma Condensed Combined Statement of Assets and Liabilities as at March

(All amounts are in Indian Rupees in millions, unless otherwise stated)

(All amounts are in Indian Rupees in millions, unless otherwise stated)						
	Proforma	Proforma	Classification	Intra group	Total	Proforma
	Combined	ad ustment	ad ustment	ad ustment	ad ustment	combined
	Amount before ad ustment					amount after ad ustment
Assets	au ustinent					au ustiliciti
Non current assets						
Property, plant and equipment	2,935.35				_	2,935.35
Capital work-in-progress	77.26				_	77.26
Right-of-use assets	3,479.87				_	3,479.87
Goodwill	115.47				_	115.47
Other intangible assets	182.28				_	182.28
Intangible assets under development	2.42				-	2.42
Financial assets	-				-	-
Investments	57.69				-	57.69
Other financial assets	379.17				-	379.17
Non-current tax liabilities (net)	97.60				-	97.60
Deferred tax assets (net)	161.22				-	161.22
Other non-current assets	193.26				-	193.26
Total non current assets						
Current assets						
Inventories	4,349.47				-	4,349.47
Financial assets	-				-	-
Investments	2.24				-	2.24
Trade receivables	2,237.84				-	2,237.84
Cash and cash equivalents	238.25				-	238.25
Bank balances other than cash and cash equivalents	43.35				-	43.35
Other financial assets	44.73				-	44.73
Other current assets	424.91				-	424.91
Total current assets						
Assets classified as held for sale	15.42				-	15.42
Total assets	•					
E uity and liabilities						
E uity						
Equity share capital	125.44				-	125.44
Other equity	3,305.00				-	3,305.00
Total e uity						
Liabilities						
Non current liabilities						
Financial liabilities						
Borrowings	911.32				-	911.32
Lease liabilities	3,998.02				-	3,998.02
Provisions	59.43				-	59.43
Current tax liabilities (net)	2.46					2.46
Total non current liabilities	•					
Current liabilities						
Financial liabilities						
Borrowings	4,138.74				_	4,138.74
Lease liabilities	335.39				_	335.39
Trade payables	-				_	-
- Total outstanding dues of micro and small enterprises	45.80				-	45.80
- Total outstanding dues of micro and small enterprises - Total outstanding dues of creditors other than micro and small enterprises	861.94				-	861.94
Other financial liabilities	228.00				-	228.00
Provisions	32.70				_	32.70
Current tax liabilities (net)	12.29				-	12.29
Other current liabilities	981.27				-	981.27
Total current liabilities	981.27				<del></del>	
Total e uity and liabilities						•
- van v any and marmines						

See accompanying notes forming part of Proforma Condensed combined Financial

nformation

In terms of our report attached of even date

for R.G.N Price & Co. Chartered Accountants Firm registration number : 002785S for and on behalf of Board of Directors of **Popular ehicles and Ser ices Limited**CIN: U50102KL1983PLC003741

Na een Philip Managing Director DIN: 00018827 Francis Paul Whole Time Director DIN: 00018825 Ra Narayan Chief Executive Officer

**ohn erghese** Chief Financial Officer

Arun T Company Secretary Membership No : 22044

### **Notes to the Proforma Condensed Combined Financials Information**

All amounts are in INR million unless otherwise stated

### Bac ground of entities forming part of the Proforma Condensed Combined Financial Information:

### Popular ehicles and Ser ices Limited

Popular Vehicles and Services Limited (the "Company) or PVSL is a Limited Company domiciled and incorporated in India under the Companies Act, 1956. The registered office of the Company is located at Kuttukaran Centre, Mamangalam Cochin, Ernakulam, Kerala 682025. The Company is the authorized dealer of Maruti Vehicles.

The Group comprise the Company and its subsidiaries (including step-down subsidiaries) listed below:

- (i) Popular Mega Motors (India) Private Limited
- (ii) Kuttukaran Cars Private Limited
- (iii) Popular Auto Dealers Private Limited
- (iv) Kuttukaran Green Private Limited
- (v) Vision Motors Private Limited
- (vi) Popular Autoworks Private Limited
- (vii)Keracon Equipments Private Limited (w.e.f. February 1, 2023)
- (viii) Prabal Motors Private Limited (w.e.f. February 1, 2023)

### eracon E uipments Pri ate Limited

Keracon Equipments Private Limited (KEPL) is a private limited company (hereinafter referred as "KEPL") registered under the companies Act 1956 ("the Act) was into authorised dealers for sale of automobile spare parts for Maruti & TATA. The registered office of the company is located at 325/2571, Kuttukaran Centre, Mamangalam, Palarivattom P.O. Ernakulam -682025, Kerala

### **Prabal Motors Pri ate Limited**

Prabal Motors Private Limited (PMPL) is a private limited company registered under the companies Act 1956 ("the Act) a wholly owned subsidiary company of Keracon Equipments Private Limited into dealership of BharatBenz Commercial vehicles. The registered office of the company is located at 325/2571 H, II Floor, Kuttukaran Towers, Mamangalam, Palarivattom P.O, Ernakulam -682025, Kerala

### **Bac ground of the transactions:**

The Company has acquired 100% equity shares of Keracon Equipments Private Limited (KEPL) with effect from February 1, 2023 at a consolidated price of Rs. 301.46 million. KEPL has a 100% subsidiary – Prabal Motors Private Limited (PMPL). Consequent to the acquisition, KEPL and PMPL became the wholly owned subsidiary and step – down subsidiary respectively, with effect from February 1, 2023.

Name of entity	Date of transaction	% stake acquired	Amount of	Relationship since
			consideration paid	date of acquisition
			(Amt in Rs million)	_
Keracon	February 1, 2023	100%	301.46	Subsidiary
Equipments Private				-
Limited				
Prabal Motors	February 1, 2023	100%	-	Step Down
Private Limited	-			Subsidiary

## Purpose and basis of Preparation of the Proforma Condensed Combined Financial Information

The proforma condensed combined financial information of the Group comprises of the proforma condensed combined Balance Sheet as at March 31, 2023, the proforma condensed combined statements of Profit and Loss for the year ended March 31, 2023, and selected explanatory notes (collectively, "Proforma Condensed Combined Financial Information").

These Proforma Condensed Combined Financial Information have been prepared by the management of the Company for the purpose of inclusion in the Draft Red Herring Prospectus ("DRHP") prepared by the Company in connection with its proposed Initial Public Offer of equity shares ("IPO") and have been prepared in accordance with the Guidance Note on Combined and Carve Out Financial Statements and Guide to Reporting on Proforma Financial Statements issued by the Institute of Chartered Accountants of India (the "ICAI") (the "Guidance Note").

The Proforma Condensed Combined Financial Information has been included on a voluntary basis as additional information in the DRHP.

The Proforma Condensed Combined Financial Information have been prepared solely to illustrate what the Balance Sheet as at March 31, 2023 and statement of Profit and Loss (including other comprehensive income) and for the year ended March 31, 2023 for the Group might have been, had the acquisitions of KEPL been completed at the beginning of the period presented (i.e. April 1, 2022) and controlled by the Company and accounted for as subsidiaries from April 1, 2022. The Proforma Condensed Combined Financial Information represents a hypothetical situation and therefore, do not represent the actual consolidated financial position or financial performance of the Group. Accordingly, the Proforma Condensed Combined Financial Information are not intended to present the financial position or financial performance or that the business would have actually achieved had any of the above-described effects taken effect on the reported dates; nor are they intended to be indicative of expected results or operations in the future periods or the future financial position of the Group.

As the acquisition was prior to March 31,2023, the Proforma condensed combined Balance Sheet represent restated consolidated balances as on March 31,2023.

Earnings per share is calculated on the basis of share split approved by the Board of Directors at its meeting held on August 31,2023 for the sub division of existing paid up capital of the company from 12,544,289 equity shares of Rs. 10 each into 62,721,445 equity shares of Rs. 2 each, which is approved by the shareholders by an extra ordinary general meeting held on September 8, 2023.

The Proforma Condensed Combined Financial Information of the Group has been compiled by the Company from:

- 1. Restated Consolidated Financial Information of the Group (including KEPL from the date of acquisition) as at and for the year ended March 31, 2023 approved by the Board of Directors on xxxxx (the "Restated Consolidated Financial Information");
- 2. Financial information of KEPL for the year ended March 31, 2023 from the Audited IND AS financial information for year ended March 31, 2023, approved by the Board of Directors on May 30,2023.
- 3. Financial information of PMPL for the year ended March 31, 2023 from the Audited IND AS financial information for year ended March 31, 2023, approved by the Board of Directors on May 30,2023.

The above financial information have been prepared in accordance with the basis of preparation and accounting policies mentioned in the Restated Consolidated Financial Information included in the DRHP.

The Proforma Condensed Combined Financial Information have been prepared by combining on a line-by-line basis by adding together like items of assets, liabilities, income and expenses.

The acquisition of the KEPL is accounted for as per the requirements of the Ind AS 103 "Business Combinations" as on the date of acquisition and appropriately included in the Restated Consolidated Financial Information referred in (i) above. The proforma adjustments to the balance sheet as at April 1, 2022 with respect to calculation of provisional supplier relationship and brand, based on the provisional purchase price allocation, as if acquisition occurred on April 1, 2022 are described in Note 4.1.(a) to these Proforma Condensed Combined Financial

### Information.

The Proforma Condensed Combined Financial Information is not a complete set of financial statements of the Group prepared in accordance with the Ind AS prescribed under section 133 of the Companies Act, 2013 (the "Act"), as applicable and it is not intended to give true and fair view of the financial position or the financial performance of the Group for the year in accordance with Ind AS prescribed under section 133 of the Act. However, selected explanatory notes are included to explain events and transactions that are significant to an understanding of the changes in the financial position and financial performance of the Group. Hence, these Proforma Condensed Combined Financial information have been indicated as Condensed Financial Information. Further, the relevant comparative financial information under Ind AS have not been included in these Proforma Condensed Combined Financial Information. As a result, these Proforma Condensed Combined Financial Information may not be comparable and suitable for any other purpose.

The unaudited proforma adjustments are based upon available information and assumptions that the management of the Company believes to be reasonable. Such Proforma Condensed Combined Financial Information has not been prepared in accordance with accounting or other standards and practices generally accepted in other jurisdictions and accordingly should not be relied upon as if it had been carried out in accordance with those standards and practices. Accordingly, the degree of reliance placed by investors in other jurisdictions on such proforma information should be limited. In addition, the rules and regulations related to the preparation of Proforma Condensed Combined Financial Information in other jurisdictions may also vary significantly from the basis of preparation as set out in paragraphs below to prepare these Proforma Condensed Combined Financial Information.

These Proforma Condensed Combined Financial Information have been approved by the Board of Directors on xx xxxx, 2023

## . Description of Proforma ad ustments in the preparation of Proforma Financial Information

# The follo ing ad ustments ha e been made to present the Proforma Condensed Combined financial information

### 4.1 Proforma ad ustment

Proforma intangible assets – supplier relationship and brand considered as at April 01, 2022 have been computed based on provisional purchase price allocation as at February 01, 2023. Amount recorded as at the actual date of acquisition (i.e February 01,2023) have been grossed up for the amortisation for the period April 01, 2022 to January 31,2023.

Particulars	Amount
Fair value of supplier relationship and brand considered as at February 01, 2023	127.20
Add: Grossed up for the amortisation for the period April 01, 2022 to January 31,2023	21.20
Pro isional fair alue of supplier relationship and brand considered as at April	

### Total impact on total e uity as at April

Particulars	Amount
Provisional fair value impact of supplier relationship and brand	21.20
Less: Deferred tax liability recognized on intangible assets acquired	(5.34)
Total impact on total e uity as at April	•

### 4.2 Classification adjustments

(a) There has been no classification adjustments made for preparation of proforma financial statements

### 4.3 Intra Group elimination adjustments

- (a) There has been no intra Group elimination adjustments
- (b) The details of adjustments to Other equity is as follows:

Particulars	As at March
Balance as per Restated Consolidated Financial Information	•
Adjustments:	
Provisional fair value impact of supplier relationship and brand as at April 01, 2022 (refer note	21.20
4.1.(a))	
Deferred tax liability recognised on the grossed up value of supplier relationship and brand	(5.34)
(refer note 4.1.(a))	
Amortisation of supplier relationship and brand for the period April 01, 2022 to January 31,	(21.20)
2023 (refer note 4.1.(a))	
Deferred tax impact on amortisation (refer note 4.1.(a))	5.34
Balance as per Proforma Condensed Combined Financials Information	•

For and on behalf of Board of Directors of **Popular ehicles and Ser ices Limited** *CIN: U5010KL1983PLC003741* 

Naveen Philip Francis K Paul Raj Narayan

Managing Director Whole Time Director Chief Executive Officer

DIN: 00018827 DIN: 00018825

John Verghese Varun T V Chief Financial Officer Company Secretary

Membership no: 22044

### OTHER FINANCIAL INFORMATION

The accounting ratios derived from our Restated Financial Information are given below:

Particulars	As at and for the year ended	As at and for the year	As at and for the year ended
	March 31, 2023	ended March 31, 2022	March 31, 2021
Basic EPS* (in ₹)	10.22	5.37	5.17
Diluted EPS* (in ₹)	10.22	5.37	5.17
Return on Net worth (%)	18.68%	12.03%	13.19%
Net asset value per share (in ₹)	54.69	44.62	39.22
EBITDA (in ₹ million)	2,348.46	1,786.63	1,748.53

Notes: The ratios have been computed as under:

- Basic and diluted earnings (loss) per share: Basic and diluted earnings per share are computed in accordance with Indian Accounting Standard 33 notified under the Companies (Indian Accounting Standards) Rules of 2015 (as amended). After taking into account stock split of the Equity Shares post March 31, 2023.
- 2. Return on Net worth (%): Return on Net worth is the ratio of restated profit for the year to Net worth for the year.
- 3. Net worth = The total equity or total share capital of the Company and other equity as per the Restated Financial Information. The Net worth of the Company, as restated and consolidated, has been defined as the aggregate value of the paid-up share capital and all reserves created out of the profits and securities premium account and debit or credit balance of profit and loss account, after deducting the aggregate value of the accumulated losses, deferred expenditure and miscellaneous expenditure not written off, as per the audited balance sheet, but does not include reserves created out of revaluation of assets, write-back of depreciation and amalgamation
- 4. Net asset value per share (in ₹) represents restated Net worth divided by weighted average number of equity shares outstanding at the end of year. Net asset value per share is calculated by dividing Net worth by number of equity shares outstanding as on the respective date post share split.
- 5. EBITDA = Earnings before interest, tax, depreciation and amortisation. It is calculated by adding the restated profit for the year, finance costs plus tax expense/(benefit) and depreciation and amortisation expense.
- 6. Accounting and other ratios are derived from the Restated Financial Information.

### The accounting ratios as per Pro Forma Financial Information are given below:

Particulars	As at and for the year ended March 31, 2023
Basic Earnings Per Share* (in ₹)	10.76
Diluted Earnings Per Share* (in ₹)	10.76
Return on Net worth (%)	19.67%
Net asset value per share (in ₹)	54.69
EBITDA (in ₹ million)	2,492.00

Notes: The ratios have been computed as under:

- Basic and diluted earnings/ (loss) per share: Basic and diluted earnings per share are computed in accordance with Indian Accounting Standard 33
  notified under the Companies (Indian Accounting Standards) Rules of 2015 (as amended).
- 2. Return on Net worth %: Return on Net worth is the ratio of profit for the year to Net worth for the year.
- 3. Net worth = The total equity or total share capital of the Company and other equity as per the Pro Forma Financial Information
- 4. Net asset value per share (in ₹) represents Net worth at the end of the year divided by total number of equity shares outstanding at the end of year. Net asset value per share is calculated by dividing Net worth by number of equity shares outstanding as on the respective date after share split
- 5. EBITDA = EBITDA stands for aggregate of profit before tax, finance costs, depreciation and amortisation. For a reconciliation from our pro forma profits for the year/period to EBITDA, see "Pro Forma Financial Information" on page 299.

### Non-GAAP financial measures

This section includes certain Non-GAAP financial measures relating to our financial performance (together, "Non-GAAP financial measures"), as presented below. These Non-GAAP financial measures are not required by or presented in accordance with Indian GAAP.

### Reconciliation of non-GAAP measures

Analysts, and other interested parties frequently use various non-GAAP financial measures as performance measures, and our management believes that providing such non-GAAP financial measure allows users to make additional comparisons and to understand our ongoing business. Reconciliation for the following non-GAAP financial measures included in this Draft Red Herring Prospectus, EBIT, EBITDA, EBITDA Margin, Gross Profit, Gross Margin, PAT Margin and other financial parameters such as Net debt/ (net cash), Net worth, Return on Net worth, Return on Capital employed, Net asset value per share and Debt to Equity are given below:

## Reconciliation of EBITDA and EBITDA Margin

EBITDA stands for the Restated profit for the year for the year plus tax expenses, depreciation and amortisation and finance cost during the year.

(₹ in million)

	As at and for the year	As at and for the year	As at and for the year
	ended March 31, 2023	ended March 31, 2022	ended March 31, 2021
Restated profit for the year (I)	640.74	336.69	324.55
Total tax expense (II)	207.93	148.77	147.97
Depreciation expense and amortisation (III)	794.45	692.57	724.91
Finance costs (IV)	705.34	608.60	551.10
EBITDA $(I+II+III+IV) = (V)$	2,348.46	1,786.63	1,748.53
Total Income (VI)	48,926.28	34,841.99	29,192.52

	As at and for the year ended March 31, 2023		As at and for the year ended March 31, 2021
EBITDA Margin (%) (V/VI)	4.80%	5.13%	5.99%

### Reconciliation of other financial parameters

Reconciliation of Net debt/(net cash)

(₹ in million)

	As at and for the year ended March 31, 2023	As at and for the year ended March 31, 2022	As at and for the year ended March 31, 2021
Non-current borrowings (I)	911.32	880.55	893.29
Current borrowings (II)	4,138.74	2,838.55	2,637.13
Total borrowings III = (I+II)	5,050.06	3,719.10	3,530.42
Cash and cash equivalents (IV)	238.25	183.96	555.08
Bank balances other than cash and cash equivalents (V)	43.35	19.56	38.92
Net debt / (net cash) (VI=III-IV-V)	4,768.46	3,515.58	2,936.42

Reconciliation of Net worth and Return on Net worth

(₹ in million)

	As at and for the year ended March 31, 2023	As at and for the year ended March 31, 2022	As at and for the year ended March 31, 2021
Equity share capital (I)	125.44	125.44	125.44
Other equity (II)	3,305.00	2,673.42	2,334.58
Net worth (III)=(I+II)	3,430.44	2,798.86	2,460.02
Restated profit for the year (IV)	640.74	336.69	324.55
Return on Net worth (IV/(I+II)) (%)	18.68%	12.03%	13.19%

Reconciliation of Return on Capital employed

(₹ in million)

	As at and for the year	As at and for the year	As at and for the year
	ended March 31, 2023	ended March 31, 2022	ended March 31, 2021
Total equity (I)	3,430.44	2,798.86	2,460.02
Total borrowings (II)	5,050.06	3,719.10	3,530.42
Capital employed (III=I+II)	8,480.50	6,517.96	5,990.44
EBIT* (IV)	1,554.01	1,094.06	1,023.62
Return on Capital employed (V=IV/III) (%)	18.32%	16.79%	17.09%

EBIT means earnings before interest and Tax. It is calculated by adding the Profit before tax plus finance costs

Reconciliation of Net asset value per share

(₹ in million)

	As at and for the year ended March 31, 2023	As at and for the year ended March 31, 2022	As at and for the year ended March 31, 2021
Equity share capital (I)	125.44	125.44	125.44
Other equity (II)	3,305.00	2,673.42	2,334.58
Net worth (III)=(I+II)	3,430.44	2,798.86	2,460.02
Number of equity shares* (IV)	62,721,445	62,721,445	62,721,445
Net asset value per share (in ₹) (V= (I+II)/IV)	54.69	44.62	39.22

<sup>\*</sup> Equity shares after share split

## Reconciliation of PAT Margin

(₹ in million)

	As at and for the year ended March 31, 2023	As at and for the year ended March 31, 2022	As at and for the year ended March 31, 2021
Profit for the year (I)	640.74	336.69	324.55
Total income (II)	48,926.28	34,841.99	29,192.52
PAT Margin (%) (I/II)	1.31%	0.97%	1.11%

Reconciliation of Gross Profit and Gross Margin

(₹ in million)

	As at and for the year ended March 31, 2023	As at and for the year ended March 31, 2022	As at and for the year ended March 31, 2021
Revenue from operations (I)	48,750.02	/	/
		,	,
Purchase of stock in trade (II)	41,751.51	29,671.24	24,573.83
Changes in inventories of stock in trade (III)	(325.52)	(503.55)	(243.55)
Gross Profit (IV=I-II-III)	7,324.03	5,491.10	4,604.97
Gross Margin (%) (IV/I)	15.02%	15.84%	15.91%

(₹ in million)

	As at and for the year ended March 31, 2023	As at and for the year ended March 31, 2022	As at and for the year ended March 31, 2021
Non-current borrowings (I)	911.32	880.55	893.29
Current borrowings (II)	4,138.74	2,838.55	2,637.13
Total borrowings III = (I+II)	5,050.06	3,719.10	3,530.42
Equity share capital (IV)	125.44	125.44	125.44
Other equity (V)	3,305.00	2,673.42	2,334.58
Total equity (VI)=(IV+V)	3,430.44	2,798.86	2,460.02
Debt to Equity (VII=III/VI)	1.47	1.33	1.44

In accordance with the SEBI ICDR Regulations the audited financial statements of the Company and our Material Subsidiaries for the financial year ended March 31, 2023, March 31, 2022 and March 31, 2021 (collectively, the "Audited Financial Statements") are available on our website at https://www.popularmaruti.com/investor-relations/financials/financial-reports-and-presentations/company/.

Our Company is providing a link to this website solely to comply with the requirements specified in the SEBI ICDR Regulations. The Audited Financial Statements do not constitute, (i) a part of this Draft Red Herring Prospectus; or (ii) a prospectus, a statement in lieu of a prospectus, an offering circular, an offering memorandum, an advertisement, an offer or a solicitation of any offer or an offer document or recommendation or solicitation to purchase or sell any securities under the Companies Act, the SEBI ICDR Regulations, or any other applicable law in India or elsewhere. The Audited Financial Statements should not be considered as part of information that any investor should consider for subscription to or purchase of any securities of our Company and should not be relied upon or used as a basis for any investment decision.

None of our Company, our Subsidiaries or any of its advisors, nor BRLMs or the Selling Shareholder, nor any of their respective employees, directors, affiliates, agents or representatives accept any liability whatsoever for any loss, direct or indirect, arising from any information presented or contained in the Audited Financial Statements, or the opinions expressed therein.

### RELATED PARTY TRANSACTIONS

For details of the related party transactions, as per the requirements under applicable Accounting Standards i.e. Ind AS 24 'Related Party Disclosures' for FY 2023, 2022 and 2021 and as reported in the Restated Financial Information, see "Restated Financial Information – Annexure VI – Note 33: Related Party Transactions" on page 289.

# MANAGEMENT'S DISCUSSION AND ANALYSIS OF FINANCIAL CONDITION AND RESULTS OF OPERATIONS

You should read the following discussion of our financial condition and results of operations together with our Restated Financial Information, which are included in this Draft Red Herring Prospectus. The following discussion and analysis of our financial condition and results of operations for the FY 2021, 2022 and 2023, based on our Restated Financial Information, including the related notes and reports, which have been prepared and presented in accordance with Ind AS, in each case restated in accordance with the requirements of Section 26 of the Companies Act, 2013 read with Rule 4 of Companies (Prospectus and Allotment of Securities) Rules 2014, as amended, the SEBI ICDR Regulations and the Guidance Note on "Reports in Company Prospectus (Revised 2019)" issued by the ICAI (the "Guidance Note").

This discussion and analysis contain forward-looking statements that reflect our current views with respect to future events and our financial performance, which are subject to numerous risks and uncertainties. Our actual results may differ materially from those anticipated in these forward-looking statements. As such, you should also read "Risk Factors" and "Forward Looking Statements" on pages 26 and 24, respectively, which discuss a number of factors and contingencies that could affect our business, financial condition and results of operations.

Unless otherwise stated, or the context otherwise requires, the financial information used in this section is derived from our Restated Financial Information included in this Draft Red Herring Prospectus on page 231.

Certain information contained in this section is derived from the CRISIL Report titled "An assessment of the automobile dealership industry in India" dated September, 2023, which was commissioned and paid for by our Company exclusively for the Offer. For details, see "Industry Overview" on page 121. A copy of the CRISIL Report will be made available on the website of our Company www.popularmaruti.com/investor-relations/investor-update/reports/industry-report/ until the Bid/Offer Closing Date.

Ind AS differs in certain respects from Indian GAAP, IFRS and US GAAP and other accounting principles with which prospective investors may be familiar. Accordingly, the degree to which our Restated Financial Information will provide meaningful information to a prospective investor in countries other than India is dependent on the reader's level of familiarity with Ind AS. Please also see "Risk Factors — Significant differences exist between Ind AS and other accounting principles, such as US GAAP and IFRS, which may be material to investors' assessments of our financial condition." on page 48.

Our fiscal year ends on 31 March of each year. Accordingly, all references to a particular fiscal year, or "fiscal", are to the 12 months ended 31 March of that year.

### **Overview of our Business**

We are a leading diversified automobile dealership in India in terms of revenue as of Fiscal 2023, (*Source: CRISIL Report*) having a fully integrated business model. We cater to the complete life cycle of vehicle ownership, right from the sale of new vehicles, servicing and repairing vehicles, distributing spare parts and accessories, to facilitating sale and exchange of preowned vehicles, operating driving schools and facilitating the sale of third-party financial and insurance products. We categorise our automobile dealership business into three key segments, namely, (a) passenger vehicles including luxury vehicles, (b) commercial vehicles and (c) electric two-wheeler and three-wheeler vehicles, which contributed to our revenue from operations aggregating ₹30,143.51 million, ₹15,702.54 million and ₹559.05 million, respectively, in Fiscal 2023.

We operate (a) passenger vehicle dealerships covering economy, premium and luxury vehicles across our dealerships for the following OEMs: (i) Maruti Suzuki India Limited ("Maruti Suzuki") for both Arena and Nexa, through our Company, (ii) Honda Cars India Limited ("Honda") through our Subsidiary, VMPL, and (iii) Jaguar Land Rover India Limited ("JLR") through our Subsidiary, PAWL; (b) commercial vehicle dealerships of (i) Tata Motors Limited ("Tata Motors (Commercial)"), through our Subsidiary, PMMIL and (ii) Daimler India Commercial Vehicles Private Limited ("BharatBenz"), through our Subsidiary, PMPL; and (c) electric three-wheeler vehicle dealership of Piaggio Vehicles Private Limited, including commercial and cargo vehicles ("Piaggio"), through our Subsidiary, KGPL and electric two-wheeler vehicle dealership of Ather Energy Private Limited ("Ather"), through our Subsidiary, KCPL. Our presence across vehicle categories, including passenger vehicles, commercial vehicles, and electric two-wheeler and three-wheeler vehicles, further diversifies our revenue streams.

As of Fiscal 2023, passenger vehicle sales in India were concentrated in a few major states. The top 5 states are Maharashtra, Uttar Pradesh, Gujarat, Karnataka, and Tamil Nadu. These states cumulatively contributed to more than 40.00% of national sales. In Fiscal 2023, Kerala, Tamil Nadu and Maharashtra featured in the top 10 contributing states of the country, contributing 23.00% to the national sales. In line with the overall domestic market, Maruti Suzuki dominated sales in all these states. (*Source: CRISIL Report*)

As of July 31, 2023, we operated through our network of 59 showrooms, 126 sales outlets and booking offices, 31 pre-owned vehicle showrooms and outlets, 134 authorised service centres, 40 retail outlets, and 24 warehouses located across 14 districts of Kerala, 8 districts in Karnataka, 12 districts in Tamil Nadu and 7 districts in Maharashtra. While our sales outlets and booking offices complement our sales through our showrooms, our retail outlets facilitate sale and distribution of spare parts and accessories.

The automobile industry is one of the primary contributors to the Indian economy. Its contribution to India's GDP has increased from 2.80% in Fiscal 1993 to approximately 7.10% in Fiscal 2023. India's domestic automobile market is one of the largest automobile markets in the world, with annual domestic sales of over 20 million vehicles in Fiscal 2023. Further, in Fiscal 2023, domestic automobile industry was dominated by the two-wheeler vehicle sub-segment which contributed more than 70.00% to the overall automobile industry, followed by passenger vehicles contributing 18.00% of automobile sales volume in Fiscal 2023. Tractors, commercial vehicles and three-wheeler vehicles contributed the rest 10.00%. (Source: CRISIL Report) With the growth of the automobile industry, we have achieved significant organic growth in our revenue from sales over the past three Fiscals.

We acquired 11 service centres and 2 showrooms from a dealer of Maruti Suzuki in Kerala in 2021. Further, we acquired 8 showrooms, 17 service centres and 3 sales outlets and booking offices of BharatBenz in Tamil Nadu and Maharashtra. We have also expanded our post-sale services and repair verticals in the last three Fiscals. Our revenue from servicing of passenger vehicles and commercial vehicles has seen a significant increase, from ₹3,651.64 million and ₹675.06 million in Fiscal 2021 to ₹5,716.13 million and ₹1,418.65 million in Fiscal 2023, respectively. In Fiscal 2023, we were ranked 'All India Highest in the Bodyshop Load' for Maruti Suzuki. Further, the number of electric two-wheeler and three-wheeler vehicles sold by us has also increased from 252 in Fiscal 2022 to 3,381 in Fiscal 2023.

Our key segments are as follows:

### 1. Passenger Vehicles

We operate passenger vehicle dealerships of Maruti Suzuki, Honda and JLR. Our passenger vehicle offerings cover a complete spectrum of vehicles ranging from economy to premium and luxury vehicles including electric vehicles. Our product and brand mix is well-suited to what customers demand in the markets where we operate. During Fiscal 2023, we sold an aggregate of 33,681 passenger vehicles across our dealerships.

The first dealership in Kerala for Maruti Suzuki vehicles was awarded to our Company in 1984 and formed part of the first batch of dealerships awarded by Maruti Suzuki across India. Our Maruti Suzuki dealerships are operated under the 'Popular' brand and cater to economy and premium passenger vehicles under the brands, 'Arena' and 'Nexa'. Our Maruti Suzuki dealerships are operated through 19 showrooms, 82 sales outlets and booking offices, 29 pre-owned vehicle showrooms and outlets and 70 authorised service centres located across Kerala and Tamil Nadu, as of July 31, 2023. In Fiscal 2023, we were recognised as the seventh largest selling Maruti Suzuki dealership in India under the Arena network (by volume), and the ninth largest selling Maruti Suzuki dealership in India under the Nexa network (by volume). Maruti Suzuki was the highest contributor to sales of passenger vehicles in Kerala and Tamil Nadu, accounting for 49.00% and 37.00%, respectively, of the total sales volume mix in these states in Fiscal 2023. (Source: CRISIL Report)

We commenced our Honda dealership in 2008 in Kerala. Our Honda dealership is operated under the 'Vision' brand and caters to the premium vehicle sub-segment of our passenger vehicle offerings. Our Honda dealership was operated through 8 showrooms, 3 sales outlets and booking offices and 8 authorised service centres located across 6 districts in Kerala as of July 31, 2023. In Fiscal 2023, we were recognised as the sixth largest Honda dealership in India in terms of volume of sales. In Fiscal 2023, we contributed to the sale of 35.44% of Honda's total sales volume mix in Kerala.

We commenced our JLR dealership in 2010 in Karnataka. Our JLR dealership is operated under the 'Marqland' brand and caters to the luxury vehicle sub-segment of our passenger vehicle offerings. Our JLR dealership was operated through 2 showrooms and 3 authorised service centres and 1 pre-owned vehicle outlet in Karnataka as of July 31, 2023. In Fiscal 2023, our total revenue from sale of luxury passenger vehicles was ₹1,873.02 million.

### 2. Commercial Vehicles

We operate commercial vehicle dealerships of Tata Motors (Commercial) and BharatBenz.

We were awarded our first commercial vehicle dealership by Tata Motors (Commercial) in 1997. Our Tata Motors (Commercial) dealership is operated under the 'Popular Mega Motors' brand and caters to a wide range of commercial vehicles offered by Tata Motors. Our Tata Motors (Commercial) dealership was operated through 13 showrooms, 33 sales outlets and booking offices and 27 authorised service centres across 14 districts of Kerala and 5 districts of Tamil Nadu as of July 31, 2023. We were the fourth largest commercial vehicle dealership of Tata Motors (Commercial) in terms of sales volumes in Fiscal 2023. In Fiscal 2023, we contributed to the sale of 81.26% and 51.45% of the total Tata Motors (Commercial) vehicles sold in Kerala and Tamil Nadu, respectively.

Our BharatBenz dealership is operated under the 'Prabal Trucking' brand and caters to a range of commercial vehicles. As of Fiscal 2023, our BharatBenz dealership was operated through 8 showrooms, 2 sales outlets and booking offices and 17 authorised service centres, across 7 districts in Maharashtra and 8 districts in Tamil Nadu. In Fiscal 2023, we sold 391 BharatBenz vehicles.

We also sell commercial vehicles of Maruti Suzuki since February 2019, and sold 200 commercial vehicles, as of Fiscal 2023.

### 3. Electric Two-Wheeler and Three-Wheeler Vehicles

We entered the electric two-wheeler and three-wheeler vehicles segment in 2021 and we operate our electric two-wheeler and three-wheeler vehicle dealerships of Ather and Piaggio, respectively.

Our Piaggio dealership is operated under the 'Ecomarq' brand and caters to a wide range of electric three-wheeler vehicles. Our Piaggio dealership was operated through 6 showrooms and 6 authorised service centres across 6 districts in Kerala as of July 31, 2023. As of September 25, 2023, KGPL was recognised as the biggest dealer of Piaggio electric three-wheeler vehicles in Kerala and the fifth largest dealer at an all-India level.

Our Ather dealership is operated under the 'Ecomarq' brand and caters to a wide range of electric two-wheeler vehicles. Our Ather dealership was operated through 3 showrooms, 5 sales outlets and booking offices, and 3 authorised service centres across 2 districts in Kerala and 1 district in Tamil Nadu as of July 31, 2023.

The total number of showrooms, sales outlets and booking offices and authorised service centres, across our three business segments is as follows:

Particulars	Fiscal 20	)23	Fiscal 2022		Fiscal 2021	
	No. of showrooms and	No. of service	No. of showrooms	No. of service	No. of showrooms	No. of service
	sales outlets	centres	and sales	centres	and sales	centres
	and booking		outlets and		outlets and	
	offices		booking offices		booking offices	
Passenger Vehicles						
Maruti Suzuki (New Vehicles)	97	68	96	63	84	48
Maruti Suzuki (Pre-Owned)	30	N/A	27	N/A	22	N/A
Honda	11	8	9	8	8	7
JLR	2	3	2	3	3	3
Commercial Vehicles						
Tata Motors	48	27	44	25	41	25
Bharat Benz	10	17	N/A	N/A	N/A	N/A
Electric Two-wheeler and Three-wheeler						
Piaggio	6	5	5	4	N/A	N/A
Ather	7	2	1	N/A	N/A	N/A
Totals	211	130	184	103	158	83

### Our other business verticals are as follows:

Services and Repairs: Our services, repairs and maintenance under each of our dealerships include work undertaken during warranty period, outside warranty period paid by the customer, running repair and collision repair services. In Fiscal 2023, we serviced 791,360 passenger vehicles including 5,212 luxury vehicles, 163,013 commercial vehicles, 1,918 electric two-wheeler vehicles and 857 electric three-wheeler vehicles through our network of 130 authorised service centres across our dealerships. In fiscal 2023, we were ranked (i) number one at national level, in terms of volume of services (Arena and Nexa) handled for Maruti Suzuki, (ii) number one dealership for Honda in terms of volume of services in Kerala, (iii) third largest retailer of JLR in terms of the service volume, by the combined service volume of both outlets at Bangalore and Mangalore, (iv) third largest commercial vehicle dealership group for Tata Motors in terms of services handled, (v) first, on a national level, in terms of the service satisfaction index for BharatBenz, (vi) twenty seventh on a national level in terms of volume of services handled for Ather, and (vii) fifth biggest dealer, all India level, for Piaggio.

*Pre-Owned Vehicles:* We deal in the exchange, acquisition and sale of pre-owned passenger vehicles across our vehicle dealerships. In Fiscal 2023, we sold an aggregate of 11,806 pre-owned vehicles through 31 dedicated pre-owned vehicle showrooms and sales outlets and booking offices and 29 of our new passenger vehicles showrooms in Kerala, Tamil Nadu and Karnataka.

Spare Parts and Accessories Distribution: We commenced our spare parts and accessories distribution business in 2005, through our Subsidiary, PADL. As on July 31, 2023, our spare parts and accessories distribution business was operated through 65 touch points comprising of 1 multi-brand pre-owned vehicle retail outlet under the brand name 'Kartrenz', 40 retail outlets and 24 warehouses across Kerala and Karnataka. We have catered to 3,200 customers including active sellers, independent workshops, authorised service centres and vehicle dealers over the last 18 years.

Facilitating the Sale of Third-party Financial and Insurance Products: As part of our bouquet of offerings, we also facilitate the sale of various third-party finance and insurance products in relation to the vehicles sold by us, extended warranty and maintenance contracts, as well as replacement and aftermarket services for automobile products. As of July 31, 2023, we facilitated the sale of 11,923, and renewal of 67,717, third-party insurance policies, aggregating to a gross premium of ₹926.02 million and facilitated financial assistance aggregating to ₹6,138.94 million to our customers through our empanelled lenders.

*Driving Schools:* We set up our first driving school in Ernakulam in the year 2006. Over the years, we expanded our network of driving schools by setting up a total of 7 driving schools across Kerala.

With leading diversified automobile dealerships and a fully integrated business model, the Kuttukaran Group (the group of entities and business operated by our Promoters and their immediate relatives) has over 70 years of experience in the automobile industry. John K. Paul, our Whole Time Director and one of our Promoters has over 49 years of experience in the automobile sector. He is currently the President of the Kerala Automobiles Dealers Association. Francis K Paul, our Whole Time Director and one of our Promoters has over 49 years of experience in the automobile sector. Naveen Philip, our Managing Director and one of our Promoters has over 26 years of experience in the automobile industry. The experience and diversity of our management team and our Promoters and the long-standing presence of the Kuttukaran Group in the automobile industry have enabled us to become valued partners of each of our OEMs giving us a distinct competitive advantage in the industry in which we operate and has also helped us expand our business considerably by making strategic acquisitions over the years.

We have demonstrated financial performance, with our PAT growing from ₹324.55 million in Fiscal 2021, to ₹640.74 million in Fiscal 2023. A snapshot of our key performance indicators for Financial Years ended 2023, 2022 and 2021 are set out below:

Sr. No.	Metric	Unit	Financial Year ended 2023	Financial Year ended 2022	Financial Year ended 2021
1.	Sales Volumes		ended 2025		ended 2021
1.	-Number of new vehicles sold	#	47,820	37,871	35,105
	-Number of pre-owned vehicles sold	#	11,806	10,594	10,098
	-Number of vehicles serviced	#	957,148	721,400	646,280
2.	Revenue from Operations	₹ million	48,750.02	34,658.79	28,935.25
	-Sales of new vehicles	₹ million	33,305.06	23,222.61	19,395.41
	-Sale of spare parts and accessories	₹ million	6,820.19	4,687.13	3,783.64
	-Sale of pre-owned vehicles	₹ million	3,705.97	2,872.81	2,473.08
	-Sale of services	₹ million	2,872.91	2,183.97	1,803.63
	-Other Operating income	₹ million	2,045.89	1,692.27	1,479.49
3.	Total Income	₹ million	48,926.28	34,841.99	29,192.52
4.	Profit for the year	₹ million	640.74	336.69	324.55
5.	Earnings Per Share				
	- Basic	₹	10.22	5.37	5.17
	- Diluted	₹	10.22	5.37	5.17
6.	Inventory turnover days	days	38	45	47
7.	Working capital days	days	34	37	35
8.	Net cash generated from operating activities	₹ million	1,088.93	696.92	951.74
9.	Gross Profit	₹ million	7,324.03	5,491.10	4,604.97
10.	Gross Margin	%	15.02%	15.84%	15.91%
11.	EBITDA	₹ million	2,348.46	1,786.63	1,748.53
12.	EBITDA Margin	%	4.80%	5.13%	5.99%
13.	PAT Margin	%	1.31%	0.97%	1.11%
14.	RoE	%	18.68%	12.03%	13.19%
15.	RoCE	%	18.32%	16.79%	17.09%
16.	Net Debt / EBITDA	times	2.03	1.97	1.68
17.	Debt to Equity	times	1.47	1.33	1.44
18.	Net worth	₹ million	3,430.44	2,798.86	2,460.02

### Significant factors affecting our financial condition and results of operations

Our financial condition and results of operations are affected by numerous factors and uncertainties, including those discussed in the section titled "*Risk Factors*" on page 26. The following is a discussion of certain factors that have had, and we expect will continue to have, a significant effect on our financial condition and results of operations.

### Market and economic conditions

The automotive retail industry is sensitive to changing economic conditions and various other factors. General economic factors that can affect demands in the automotive retail industry, include, among others:

- global oil prices, which impact the automotive sectors;
- global and local economic or fiscal instability;
- global and local political and regulatory measures and developments, such as tax incentives or other subsidies, environmental policies, the phasing out of older vehicles or other developing trends, such as the move towards electrification and emissions reduction;
- global and local fiscal and monetary dynamics, such as rises or falls in interest rates (resulting in greater or lesser ability by customers to borrow money, including for automotive purchases), foreign exchange rates and inflation rates;
- general levels of GDP growth in India or the regions in which we operate, and growth in personal disposable income in India or the regions in which we operate; demographic conditions and population dynamics, such as the absolute size of a market, the growth rates of the population and rate of employment in that market; and

• economic development, shifting of wealth in India, in particular growth in the middle class, and change in customer preferences in favour of more fuel efficient and environmentally friendly vehicles.

The cyclical nature of general economic conditions and, therefore, of the automotive retail industry means that our results of operations can fluctuate substantially from period to period. We expect that these economic factors and conditions in our industry, particularly changes in consumer confidence, employment levels, fuel prices, consumer spending on passenger and commercial vehicles, urbanisation, changes in customer preferences, government policies and interest rates and introduction of new technologies will continue to be the most important factors affecting our revenues and results of operations. Other factors, such as competitiveness, quality and pricing and the regular launch of new models of our OEMs, quality of after sales support have an effect on our ability to win customers in competitive situations.

The automobile industry is one of the primary contributors to the Indian economy. Its current contribution to India's GDP is 7.10%. India's domestic market is one of the largest auto markets in the world, with annual domestic sales of over 20 million vehicles in Fiscal 2023. Domestic automobile industry is dominated by the two-wheeler sub-segment which contributes more than 70.00% to the overall automotive industry, followed by passenger vehicles at 27.00% by sales volume in Fiscal 2023. Tractors, commercial vehicles and electric three-wheelers contributed the rest 3.00%. However, Indian dealerships are still in the development stages with significant room for expansion.

In the event that there is an overall downward trend in the purchase of vehicles, or a trend towards types of vehicles that we do not offer, this could adversely impact our business and results of operations.

# Ability to renew and maintain our dealership agreements, and the ability of our OEM partners to maintain their business operations

We have entered into dealership agreements with 7 OEMs pursuant to which we have been authorized as a dealer of such OEMs' products on a non-exclusive and non-transferable basis, in the identified geographies/markets. We are among the top six dealerships in India, in terms of sales by volume, as of March 31, 2023, with respect to each of our passenger and commercial vehicles dealerships. Further, we have also entered into dealership agreements for spare parts and accessories distribution with various OEMs.

Since our ability to sell new vehicles is dependent on the ability of our OEMs to produce and allocate an attractive and desirable product mix to our showrooms, the success of our dealerships is dependent on the success and continued financial stability of our OEMs, namely Maruti Suzuki, Honda, JLR, Tata Motors (Commercial), Ather, Piaggio and BharatBenz. We would expect successful new model launches by our OEMs to increase our revenues and results of operations. For instance, Maruti Suzuki dominated the domestic sales market with 41.00% share of domestic sales for FY 2023 (*Source: CRISIL Report*). New launches have helped OEMs expand their market presence.

Further, in the event that the brand or reputation of our OEMs is adversely affected, the demand for the products of our OEMs may decline. In addition, if there is a decline in demand for the spare parts of any or all of these OEMs, it may adversely impact our spare parts and accessories distribution business. Any or all of these events may result in a decline in our revenues and performance of our business.

Further, while our dealership agreements have been executed for fixed periods of time, the respective OEMs are entitled to unilaterally terminate such dealership agreements without cause. Any breach by us of the terms of the dealership agreements could also result in a termination of the agreements. In the event that our association with any OEM ceases, we may not be able to substitute such arrangement with another OEM, immediately or at all. The loss of any OEM including as a result of a dispute with or termination or non-renewal of dealership agreements by them may materially affect our business and results of operations.

### Working capital management

Our working capital management efficiency plays a key role in determining our capital efficiency and profitability across all segments of our business. Our purchases of stock in trade for FY 2023, 2022 and 2021 amounted to ₹41,751.51 million, ₹29,671.24 million and ₹24,573.83 million, respectively. Further, we had trade receivables (current) of ₹2,237.84 million, ₹1,766.01 million and ₹1,607.27 million, respectively, as of March 31, 2023, 2022 and 2021 from counter-parties we believe are well established, including our OEMs, and trade payables of ₹907.74 million, ₹868.30 million and ₹663.43 million, respectively, as of March 31, 2023, 2022 and 2021.

Our ability to successfully manage our working capital will depend on accurately predicting stock in trade requirements for new vehicles, spare parts and accessories and used vehicles, requirements across our segment of operations, as well as managing our debtors days and creditor days. Successfully anticipating inventory requirements will enable us to cater to our customer requirements in a timely manner, while reducing our debtor days will improve our cash flow cycle and enable us to redeploy working capital in an efficient manner.

### Pricing policy

In fiscal 2023, we were ranked (i) number one at national level, in terms of volume of services (Arena and Nexa) handled for Maruti Suzuki, (ii) number one dealership for Honda in terms of volume of services in Kerala, (iii) third largest retailer of JLR

in terms of the service volume, by the combined service volume of both outlets at Bangalore and Mangalore, (iv) third largest commercial vehicle dealership group for Tata Motors in terms of services handled, (v) first, on a national level, in terms of the service satisfaction index for BharatBenz, (vi) twenty seventh on a national level in terms of volume of services handled for Ather, and (vii) fifth biggest dealer, all India level, for Piaggio.

Sales of new passenger vehicles, sales of new commercial vehicles, sale of new electric two wheeler and three wheeler vehicles, sales of pre-owned passenger vehicles and services and repairs contributed to 19.38%, 14.85%, 0.34, 2.71% and 55.48%, respectively of our total EBITDA for FY 2023. Our pricing policy for new vehicles is based on the pricing policy of our OEMs. Further, any discounts or incentives provided by us are also linked to the schemes and incentives offered by our OEMs. The pricing policy for pre-owned vehicles is determined by us, based on the sales required for a particular product. We have limited price variations in relation to each vehicle dealership and the prices of spare parts and accessories. Some of our OEMs also prescribe guidelines on pricing of services offerings and fix the per hour labour charges for services and repair work undertaken by us which varies from city to city. We are therefore subject to any fluctuations in the pricing policies of our OEMs.

Given that the pricing policy for our business of sale of new vehicles and servicing and repairs of vehicles is driven by our OEMs, our ability to manage our operating costs would determine our profitability and growth. Further, in the case of preowned vehicles, our ability to pass on increased operating costs to our customers in the form of increased prices, while balancing customer expectations would enable us to achieve better operating results.

### Operating costs and service revenues

Given the nature of our business, managing operating costs and efficiencies are critical to maintaining our competitiveness and profitability. We believe that we are uniquely positioned to leverage our scale of operations to achieve competitive operating margins by centralizing and streamlining various business processes. For example, our profit for the year increased by 90.31% to ₹640.74 million for FY 2023 from ₹336.69 million for FY 2022, reflecting the efficiencies in management of operating costs that we have implemented.

We continually undertake efforts to streamline our costs, such as undertaking centralised purchase of, *inter alia*, lubricants and paint from our vendors, centralisation of our human resources department, finance department and the information technology department. We are also able to capitalise on our economies of scale in purchasing lubricants, paint, etc. through pan-India vendor relationships. Additionally, we are able to improve financial controls and lower servicing costs by maintaining administrative activities in our dealership's main office. Our ability to optimize our operating costs in line with customer demand is subject to risks and uncertainties, as our costs depend, in part, on external factors beyond our control, including the pricing of passenger and commercial vehicles determined by our OEMs.

Our sizeable and growing service revenues help insulate us from downturns in vehicle sales in the short-term. We offer fully integrated services and repair offerings through our authorised service centres that contribute to higher-margin revenues at our dealerships and our presence across the customer vehicle ownership lifecycle helps mitigate the cyclicality that has historically impacted some elements of the automotive sector. Our authorised service centres contributed to 14.60%, 15.29% and 14.82% of our total revenue and 55.48%, 54.10% and 53.44% of our EBITDA during FY 2023, 2022 and 2021, respectively. Our operations have demonstrated a growth in EBITDA from ₹1,748.53 million in FY 2021 to ₹2,348.46 million in FY 2023, primarily attributable to higher margin revenues generated through our authorised service centres. As service revenues will continue even during a decline in sales of new vehicles, our overall performance and results of operations will in part be determined by how successful we are in maintaining our service offerings and quality levels, as well as our ability to leverage other revenue streams such as distribution of spare parts and sales of third party financial products.

### Lease rental agreements for our dealership network

We have a deep penetration in the semi-urban and rural areas in the states we operate in. Our vehicle dealership network is spread across all 14 districts of Kerala, 2 districts in Karnataka and in 12 districts in Tamil Nadu and 7 districts in Maharashtra. Further, our spares parts and accessories distribution dealerships are located across Karnataka, Kerala and Tamil Nadu. As of July 31, 2023, our network comprised of 29 showrooms and 85 sales outlets and booking offices for sale of new passenger vehicles, 21 showrooms and 36 sales outlets for sale of commercial vehicles; 9 showrooms and 5 sales outlets for two wheeler and three wheeler electric vehicles; 81 authorised service centres for servicing and repair of passenger vehicles, 44 authorised service centres for servicing and repair of two wheeler and three wheeler electric vehicles; and 9 dedicated showrooms and 22 sales outlets for sale of pre-owned passenger vehicles. Further, as on July 31, 2023, our spare parts and distribution business operated through 64 touch points which comprises of 40 retail outlets, 24 warehouses and offices.

Our Company owned the premises for 2 of our Arena showrooms. In addition, our Company owns one authorised service centre in Kollam, which has been leased to PMMIL. Certain of our showrooms and authorised service centres, and a warehouse are located on premises that are held by our Promoters on a freehold basis. All our other showrooms, sales outlets and booking offices, authorised service centres, retail outlets, warehouses and driving schools, across Kerala, Tamil Nadu, Karnataka and Maharashtra, are located on lease hold, leave and license and licensed premises. All our leased properties are in the name of our Company or our Subsidiaries. The term of our leases ranges from 11 months to 30 years. Our rent expense is generally affected by the availability of suitable locations and has been increasing in-line with macro-economic trends in India. The continued availability of suitable locations and premises for our retail stores, at commercially viable terms, will directly impact our ability to expand our dealership network in the manner that we plan.

### Competition

We operate in a competitive automobile dealership landscape and face competition in each of our business verticals from several companies that operate numerous automobile retail stores, including online platforms for sale of new and pre-owned vehicles. We also compete with other dealerships that sell the same vehicle brands that we sell, as well as dealers and certain manufacturers that sell other vehicle brands that we do not represent in a particular market. Other dealerships have agreements with various OEMs and, as such, generally have access to new vehicles on the same terms as we have. We also compete with other dealers for qualified employees, particularly for general managers and sales and service personnel. We also compete with independent automobile service shops and service centre chains. We believe that the principal competitive factors in the parts and service business are price, location, expertise with the particular vehicle lines, and customer service. We also compete with a broad range of financial institutions in our business of facilitating sale of finance and insurance products. We believe that the long standing presence of the Kuttukaran Group in the automotive industry, and the trust enjoyed by us with our customers has enabled us to become valued partners of each of our OEMs which is a distinct competitive advantage in the industry in which we operate.

### Acquisitions and their successful integration

Our business strategies are focused on enhancing our market position by penetrating deeper into markets in which we operate and expanding into new markets through a combination of organic growth and inorganic acquisitions. We generally seek to acquire dealerships with high-growth automotive brands which may or may not be part of our existing portfolio in highly concentrated or growing demographic areas that will benefit from our management expertise, manufacturer relations and scale of operations, as well as smaller, single location dealerships that can be effectively integrated into our existing operations. For instance, we took over all 11 service centres and two showrooms from a dealer of Maruti Suzuki in Kerala in 2021. We also acquired Tata Motors (Commercial) dealership in North Kerala in 2015. Further, as part of our strategic plans to expand our business into other territories and states, we acquired the entire operations of a sizeable spare parts and accessories distributorship in Karnataka, in FY 2019 which helped us gain established business channels and a steady foothold in Karnataka with a presence in Bengaluru, Hubballi, Vijayapur, Hosapete, Shivamoga, Mysuru, Bijapur, Belagum and Mangaluru.

Further, in FY 2023, we acquired 100% equity shares of Keracon Equipments Private Limited ('Keracon') at a consolidated price of Rs 301.46 million, which significantly contributes to our ability to create revenue. Keracon has a 100% subsidiary - Prabal Motors Private Limited ('Prabal') which is in the business of trading and servicing of commercial vehicles (BharatBenz). The acquisition from Keracon falls within the ambit of Ind AS 103 "Business Combination". Consequent to this acquisition, Keracon and Prabal have become our wholly-owned & Step down subsidiaries respectively, with effect from February 1, 2023. This acquisition expanded by 8 showrooms, 17 service centres and 2 sales outlets for BharatBenz in Tamil Nadu and Maharashtra in FY 2023. This is expected to increase our footprint to other states in India We continue to evaluate inorganic growth opportunities to grow our business. Each new acquisition that we complete, and our ability to successfully integrate it into our existing business, may materially affect our overall results of operations and financial profile.

### Basis of preparation of financial statements

The Restated Financial Information has been prepared and presented in accordance with Ind AS, in each case restated in accordance with the requirements of Section 26 of the Companies Act, 2013 read with Rule 4 of Companies (Prospectus and Allotment of Securities) Rules 2014, as amended, the SEBI ICDR Regulations and the Guidance Note.

### Significant accounting policies

### Property, plant and equipment

### Recognition and measurement

Items of property, plant and equipment are measured at cost, which includes capitalized borrowing costs, less accumulated depreciation and accumulated impairment losses, if any.

Cost of an item of property, plant and equipment comprises its purchase price, including import duties and non-refundable purchase taxes, after deducting trade discounts and rebates, any directly attributable cost of bringing the item to its working condition for its intended use and estimated costs of dismantling and removing the item and restoring the site on which it is located.

The cost of a self-constructed item of property, plant and equipment comprises the cost of materials and direct labour, any other costs directly attributable to bringing the item to working condition for its intended use, and estimated costs of dismantling and removing the item and restoring the site on which it is located.

If significant parts of an item of property, plant and equipment have different useful lives, then they are accounted for as separate items (major components) of property, plant and equipment.

Any gain or loss on disposal of an item of property, plant and equipment is recognised in profit or loss.

Advances paid towards the acquisition of property, plant and equipment, outstanding at each balance sheet date are shown under long-term loans and advances. The cost of property, plant and equipment not ready for its intended use at each balance sheet date are disclosed as capital work-in-progress.

Borrowing costs directly attributable to the acquisition, construction of production or those property, plant and equipment that necessarily take a substantial period to get ready for their intended use, are capitalised. Other borrowing costs are accounted as an expense in the statement of profit and loss.

### Transition to Ind AS

The cost property, plant and equipment at 1 April 2018, the Group's date of transition to Ind AS, was determined with reference to its carrying value recognised as per the previous GAAP (deemed cost), as at the date of transition to Ind AS.

### Subsequent expenditure

Subsequent expenditure is capitalized only if it is probable that the future economic benefits associated with the expenditure will flow to the Group.

### **Depreciation**

Depreciation is calculated on cost of items of property, plant and equipment less their estimated residual values over their estimated useful lives using the straight-line method, and is generally recognised in the profit or loss. Leasehold improvements are amortized over the lease term or useful lives of assets, whichever is lower. Freehold land is not depreciated.

The estimated useful lives of items of property, plant and equipment are as follows:

Class of assets	Useful life*
Building owned	60
Motor cars	8
Motor cycles and trucks	10
Office Equipment	5
Plant and machinery	15-25
Tools and Equipment	5-15
Electrical fittings	10
Furniture and fittings	10
Computer equipment	3

<sup>\*</sup> The useful life of items of property, plant and equipment is in line with the Schedule II of the Companies Act 2013.

The useful life of items of property, plant and equipment is in line with the Schedule II of the Companies Act 2013.

Depreciation method, useful lives and residual values are reviewed at each financial year end and adjusted, if appropriate.

Depreciation on additions/ disposals is provided on a pro-rata basis i.e, from/ upto the date on which the asset is ready for use/disposed off

### Intangible assets and goodwill

Intangible assets other than goodwill:

Intangibles assets are stated at cost less accumulated amortization and impairment. Intangible assets are amortised over their respective individual estimated useful lives on a straight-line basis, commencing from the date the asset is available to the Group for its use and is included in amortisation in profit or loss.

The estimated useful lives are as follows:

Class of assets	Years
Software	3
Supplier Relationship	5
Brand and Non-compete fee	2-15

Amortisation method, useful lives and residual values are reviewed at the end of each financial year and adjusted if appropriate.

The estimated useful life of an identifiable intangible asset is based on a number of factors including the effects of obsolescence, demand, competition and other economic factors (such as the stability of the industry and known technological advances) and the level of maintenance expenditures required to obtain the expected future cash flows from the asset.

Subsequent expenditure is capitalised only when it increases the future economic benefits embodied in the specific asset to which it relates. All other expenditure is recognized in profit or loss as incurred.

Goodwill:

For measurement of goodwill that arise from business combination see note 3.1 (i) of the Restated Financial Statements. Subsequent measurement is at cost less any accumulated impairment loss.

### Intangible assets and goodwill

Transition to Ind AS

The cost Intangible assets at 1 April 2018, the Group's date of transition to Ind AS, was determined with reference to its carrying value recognised as per the previous GAAP (deemed cost), as at the date of transition to Ind AS.

### **Employee benefits**

Short-term employee benefits

Employee benefits payable wholly within twelve months of receiving employee services are classified as short-term employee benefits. These benefits include salaries and wages, bonus and ex-gratia. Short-term employee benefit obligations are measured on an undiscounted basis and are expensed as the related service is provided. A liability is recognized for the amount expected to be paid e.g., under short-term cash bonus, if the Group has a present legal or constructive obligation to pay this amount as a result of past service provided by the employee and the amount of obligation can be estimated reliably.

Post-employment benefits

### Defined contribution plans

A defined contribution plan is a post-employment benefit plan under which an entity pays fixed contributions into a separate entity and will have no legal or constructive obligation to pay further amounts. The Group makes specified monthly contributions towards Government administered provident fund scheme and employee state insurance scheme. Obligations for contributions to defined contribution plans are recognised as an employee benefit expense in profit or loss in the periods during which the related services are rendered by employees.

If the contribution already paid is less than the contribution payable under the scheme for service received before the balance sheet date, the deficit payable under the scheme is recognized as a liability after deducting the contribution already paid

Prepaid contributions are recognised as an asset to the extent that a cash refund or a reduction in future payments is available.

### Defined benefit plans

A defined benefit plan is a post-employment benefit plan other than a defined contribution plan. Our net obligation in respect of defined benefit plan is calculated by estimating the amount of future benefit that employees have earned in the current and prior periods and discounting that amount and deducting the fair value of any plan assets, if any

The Group's gratuity scheme is a defined benefit plan. The calculation of defined benefit obligation is performed annually by a qualified actuary using the projected unit credit method. When the calculation results in a potential asset for the Group, the recognised asset is limited to the present value of economic benefits available in the form of any future refunds from the plan or reductions in future contributions to the plan ('the asset ceiling').

The obligation is measured at the present value of estimated future cash flows. The discount rates used for determining the present value of obligation under defined benefit plans, are based on the market yields on government securities as at the balance sheet date, having maturity period approximating to the terms of related obligations.

Re-measurements of the net defined benefit liability, which comprise actuarial gains and losses, the return on plan assets (excluding interest) and the effect of the asset ceiling (if any, excluding interest), are recognised in other comprehensive income (OCI). We determine the net interest expense on the net defined benefit liability for the period by applying the discount rate used to measure the defined benefit obligation at the beginning of the annual period to the then-net defined benefit liability, taking into account any changes in the net defined benefit liability during the period as a result of contributions and benefit payments. Net interest expense and other expenses related to defined benefit plans are recognized in profit or loss.

 $Other\ long\ term\ employee\ benefits-compensated\ absences$ 

The employees can carry forward a portion of the unutilised accrued compensated absences and utilise it in future service periods or receive cash compensation on termination of employment. Since the compensated absences do not fall due wholly within 12 months after the end of the period in which the employees render the related service and are also not expected to be utilised wholly within 12 months after the end of such period, the benefit is classified as a long term employee benefit. The Group records an obligation for such compensated absences in the period in which the employee renders the services that increase this entitlement. The obligation is measured on the basis of independent actuarial valuation using the projected unit credit method. Remeasurement as a result of experience adjustments and changes in actuarial assumptions are recognized in the profit or loss

### **Provisions**

A provision is recognized if, as a result of a past event, the Group has a present legal or constructive obligation that can be estimated reliably, and it is probable that an outflow of economic benefits will be required to settle the obligation. Provisions are determined by discounting the expected future cash flows (representing the best estimate of the expenditure required to settle the present obligation at the balance sheet date) at a pre-tax rate that reflects current market assessments of the time value of money and the risks specific to the liability. The unwinding of the discount is recognized as finance cost. Expected future operating losses are not provided for.

A contract is considered to be onerous when the expected economic benefits to be derived by the Group from the contract are lower than the unavoidable cost of meeting its obligations under the contract. The provision for an onerous contract is measured at the present value of the lower of the expected cost of terminating the contract and the expected net cost of continuing with the contract. Before such a provision is made, the Group recognizes any impairment loss on the assets associated with that contract.

#### Revenue

#### Sale of products

Revenue on sale of vehicles, spare parts and accessories is recognised when the control is transferred to the customer and is accounted net of goods and services tax and trade discounts, if any. Revenues are recognised when collectability of the resulting receivable is reasonably assured.

The Group generates revenue from sale of vehicles, services, spare parts and accessories and other operating avenues. Under Ind AS 115, revenue is recognized when a customer obtains control of the goods or services and revenue is recognized point in time.

Contract asset represents the Group's right to consideration in exchange for services that the Group has transferred to a customer when that right is conditioned on something other than the passage of time.

When there is unconditional right to receive cash, and only passage of time is required to do invoicing, the same is presented as Unbilled revenue.

A contract liability is the obligation to transfer goods or services to a customer for which the Group has received consideration (or an amount of consideration is due) from the customer. If a customer pays consideration before the Group transfers goods or services to the customer, a contract liability is recognised when the payment is made or the payment is due (whichever is earlier). Contract liabilities are recognised as revenue when the Group performs its obligation under the contract.

# Rendering of services

Revenues from services, including income from the driving school are recognised when services are rendered and related costs are incurred.

### Commission, discount and incentive income

Commission income is recognised when services are rendered and in accordance with the commission agreements.

Discounts and incentive income is recognised when the services are rendered and as per the relevant scheme/ arrangement provided by the manufacturer. In respect of other heads of income, the Group follows the practice of recognising income on an accrual basis.

## Inventories

Inventories are carried at lower of cost and net realisable value. Cost comprises purchase price, cost of conversion and other costs incurred in bringing the inventory to its present location and condition. The cost is calculated on specific identification, except for spares, lubricants and accessories which is based on weighted average cost adjusted for indirect taxes.

Net realizable value is the estimated selling price in the ordinary course of business, less estimated costs of completion and the estimated cost necessary to make the sale.

The comparison of cost and net realisable value of inventory is made on an item by item basis.

The provision for inventory obsolescence is assessed annually and is provided as considered necessary.

## **Financial instruments**

# Recognition and initial measurement

Trade receivables and debt securities issued are initially recognized when they are originated. All other financial assets and financial liabilities are initially recognised when the Group becomes a party to the contractual provisions of the instrument.

A financial asset or financial liability is initially measured at fair value plus, for an item not at fair value through profit and loss (FVTPL), transaction costs that are directly attributable to its acquisition or issue.

### Classification and subsequent measurement

#### Financial assets

On initial recognition, a financial asset is classified as measured at either at amortized cost, FVTPL or fair value in other comprehensive income (FVOCI).

Financial assets are not reclassified subsequent to their initial recognition, except if and in the period the Group changes its business model for managing financial assets.

A financial asset is measured at amortized cost if it meets both of the following conditions and is not designated as at FVTPL:

- the asset is held within a business model whose objective is to hold assets to collect contractual cash flows; and
- the contractual terms of the financial asset give rise on specified dates to cash flows that are solely payments of principal and interest on the principal amount outstanding.

On initial recognition of an equity investment that is not held for trading, the Group may irrevocably elect to present subsequent changes in the investment's fair value in OCI (designated as FVOCI – equity investment). This election is made on an investment by investment basis.

All financial assets not classified as measured at amortized cost or FVOCI as described above are measured at FVTPL. This includes all derivative financial assets. On initial recognition, the Group may irrevocably designate a financial asset that otherwise meets the requirements to be measured at amortized cost or at FVOCI as at FVTPL if doing so eliminates or significantly reduces an accounting mismatch that would otherwise arise.

Financial assets: Business model assessment

The Group makes an assessment of the objective of the business model in which a financial asset is held at investment level because this best reflects the way the business is managed and information is provided to management. The information considered includes:

- the stated policies and objectives for each of such investments and the operation of those policies in practice.
- the risks that affect the performance of the business model (and the financial assets held within that business model) and how those risks are managed;
- the frequency, volume and timing of sales of financial assets in prior periods, the reasons for such sales and expectations about future sales activity.

Transfers of financial assets to third parties in transactions that do not qualify for derecognition are not considered sales for this purpose, consistent with the Group's continuing recognition of the assets.

Financial assets that are held for trading or are managed and whose performance is evaluated on a fair value basis are measured at FVTPL.

Financial assets: Assessment whether contractual cash flows are solely payments of principal and interest

For the purposes of this assessment, 'principal' is defined as the fair value of the financial asset on initial recognition. 'Interest' is defined as consideration for the time value of money and for the credit risk associated with the principal amount outstanding during a particular period of time and for other basic lending risks and costs (e.g. liquidity risk and administrative costs), as well as a profit margin.

In assessing whether the contractual cash flows are solely payments of principal and interest, the Group considers the contractual terms of the instrument. This includes assessing whether the financial asset contains a contractual term that could change the timing or amount of contractual cash flows such that it would not meet this condition. In making this assessment, the Group considers:

- contingent events that would change the amount or timing of cash flows;
- terms that may adjust the contractual coupon rate, including variable interest rate features;
- prepayment and extension features; and
- terms that limit the Group's claim to cash flows from specified assets (e.g. non-recourse features).

Financial assets at FVTPL	These assets are subsequently measured at fair value. Net gains and losses, including any interest or		
	dividend income, are recognized in profit or loss.		
Financial assets at amortised cost	These assets are subsequently measured at amortized cost using the effective interest method. The		
	amortized cost is reduced by impairment losses. Interest income, foreign exchange gains and losses		
	and impairment are recognized in profit or loss. Any gain or loss on derecognition is recognized in		
	profit or loss.		
Equity investments at FVOCI	These assets are subsequently measured at fair value. Dividends are recognized as income in profit		
	or loss unless the dividend clearly represents a recovery of part of the cost of the investment. Other		
	net gains and losses are recognized in OCI and are not reclassified to profit or loss.		

Financial liabilities: Classification, subsequent measurement and gains and losses

Financial liabilities are classified as measured at amortized cost or FVTPL. A financial liability is classified as at FVTPL if it is classified as held for trading, or it is a derivative or it is designated as such on initial recognition. Financial liabilities at FVTPL are measured at fair value and net gains and losses, including any interest expense, are recognized in profit or loss. Other financial liabilities are subsequently measured at amortized cost using the effective interest method. Interest expense and foreign exchange gains and losses are recognized in profit or loss. Any gain or loss on de recognition is also recognized in profit or loss.

# De recognition

#### Financial assets

The Group derecognizes a financial asset when the contractual rights to the cash flows from the financial asset expire, or it transfers the rights to receive the contractual cash flows in a transaction in which substantially all of the risks and rewards of ownership of the financial asset are transferred or in which the Group neither transfers nor retains substantially all of the risks and rewards of ownership and does not retain control of the financial asset.

If the Group enters into transactions whereby it transfers assets recognized on its balance sheet but retains either all or substantially all of the risks and rewards of the transferred assets, the transferred assets are not derecognized.

#### Financial liabilities

The Group derecognises a financial liability when its contractual obligations are discharged or cancelled or expire.

The Group also derecognizes a financial liability when its terms are modified and the cash flows under the modified terms are substantially different. In this case, a new financial liability based on the modified terms is recognized at fair value. The difference between the carrying amount of the financial liability extinguished and the new financial liability with modified terms is recognized in profit or loss.

# Off setting

Financial assets and financial liabilities are offset and the net amount presented in the balance sheet when, and only when, the Group currently has a legally enforceable right to set off the amounts and it intends either to settle them on a net basis or to realize the asset and settle the liability simultaneously.

# **Impairment**

### **Impairment of financial instruments**

The Group recognises loss allowances for expected credit losses on financial assets measured at amortized cost.

At each reporting date, the Group assesses whether financial assets carried at amortized cost are credit impaired. A financial asset is 'credit impaired' when one or more events that have a detrimental impact on the estimated future cash flows of the financial asset have occurred.

Loss allowances for trade receivables are always measured at an amount equal to lifetime expected credit losses. Lifetime expected credit losses are the expected credit losses that result from all possible default events over the expected life of a financial instrument.

In all cases, the maximum period considered when estimating expected credit losses is the maximum contractual period over which the Group is exposed to credit risk.

# Measurement of expected credit losses

Expected credit losses are a probability weighted estimate of credit losses. Credit losses are measured as the present value of all cash shortfalls (i.e. the difference between the cash flows due to the Group in accordance with the contract and the cash flows that the Group expects to receive).

Presentation of allowance for expected credit losses in the balance sheet

Loss allowances for financial assets measured at amortized cost are deducted from the gross carrying amount of the assets.

# Write-off

The gross carrying amount of a financial asset is written off (either partially or in full) to the extent that there is no realistic prospect of recovery. This is generally the case when the Group determines that the debtor does not have assets or sources of income that could generate sufficient cash flows to repay the amounts subject to the write off.

#### Impairment of non-financial assets

The Group's non-financial assets, other than inventories and deferred tax assets, are reviewed at each reporting date to determine whether there is any indication of impairment. If any such indication exists, then the asset's recoverable amount is estimated.

Goodwill is tested annually for impairment.

For impairment testing, assets that do not generate independent cash inflows are grouped together into cash-generating units (CGUs). Each CGU represents the smallest group of assets that generates cash inflows that are largely independent of the cash inflows of other assets or CGUs. Goodwill arising from a business combination is allocated to CGUs or groups of CGUs that are expected to benefit from the synergies of the combination.

The recoverable amount of a CGU (or an individual asset) is the higher of its value in use and its fair value less costs to sell. Value in use is based on the estimated future cash flows, discounted to their present value using a pre-tax discount rate that reflects current market assessments of the time value of money and the risks specific to the CGU (or the asset).

An impairment loss is recognized if the carrying amount of an asset or CGU exceeds its estimated recoverable amount. Impairment losses are recognized in profit or loss.

In respect of assets for which impairment loss has been recognized in prior periods, the Group reviews at each reporting date whether there is any indication that the loss has decreased or no longer exists. An impairment loss is reversed if there has been a change in the estimates used to determine the recoverable amount. Such a reversal is made only to the extent that the asset's carrying amount does not exceed the carrying amount that would have been determined, net of depreciation or amortization, if no impairment loss had been recognized.

# Leases

### Determining whether an arrangement contains a lease

At inception of an arrangement, it is determined whether the arrangement is or contains a lease. At inception or on reassessment of the arrangement that contains a lease, the payments and other consideration required by such an arrangement are separated into those for the lease and those for other elements on the basis of their relative fair values.

## Group as a lessee

The Group accounts for each lease component within the contract as a lease separately from non-lease components of the contract and allocates the consideration in the contract to each lease component on the basis of the relative stand-alone price of the lease component and the aggregate stand-alone price of the non-lease components.

The Group recognises right-of-use asset representing its right to use the underlying asset for the lease term at the lease commencement date. The cost of the right-of-use asset measured at inception shall comprise of the amount of the initial measurement of the lease liability adjusted for any lease payments made at or before the commencement date less any lease incentives received, plus any initial direct costs incurred and an estimate of costs to be incurred by the lessee in dismantling and removing the underlying asset or restoring the underlying asset or site on which it is located. The right-of-use assets is subsequently measured at cost less any accumulated depreciation, accumulated impairment losses, if any and adjusted for any remeasurement of the lease liability. The right-of-use assets is depreciated using the straight-line method from the commencement date over the shorter of lease term or useful life of right-of-use asset.

The estimated useful lives of right-of-use assets are determined on the same basis as those of property, plant and equipment. Right-of-use assets are tested for impairment whenever there is any indication that their carrying amounts may not be recoverable. Impairment loss, if any, is recognised in the statement of profit and loss. The Group measures the lease liability at the present value of the lease payments that are not paid at the commencement date of the lease. The lease payments are discounted using the interest rate implicit in the lease, if that rate can be readily determined. If that rate cannot be readily determined, the Group uses incremental borrowing rate. The lease payments shall include fixed payments, variable lease payments, residual value guarantees, exercise price of a purchase option where the Group is reasonably certain to exercise that option and payments of penalties for terminating the lease, if the lease term reflects the lessee exercising an option to terminate the lease.

The Group determines its incremental borrowing rate by obtaining interest rates from various external financing sources and makes certain adjustments to reflect the terms of the lease and type of the asset leased.

The lease liability is subsequently remeasured by increasing the carrying amount to reflect interest on the lease liability, reducing the carrying amount to reflect the lease payments made and remeasuring the carrying amount to reflect any reassessment or lease modifications or to reflect revised in-substance fixed lease payments. The Group recognises the amount of the re-measurement of lease liability due to modification as an adjustment to the right-of-use asset and statement of profit and loss depending upon the nature of modification. Where the carrying amount of the right-of-use asset is reduced to zero and there is a further reduction in the measurement of the lease liability, the Group recognises any remaining amount of the remeasurement in statement of profit and loss.

The Group has elected not to apply the requirements of Ind AS 116 Leases to short-term leases of all assets that have a lease term of 12 months or less. The lease payments associated with these leases are recognized as an expense on a straight-line basis over the lease term.

#### Group as a lessor

At the inception of the lease the Group classifies each of its leases as either an operating lease or a finance lease. The Group recognises lease payments received under operating leases as income on a straight-line basis over the lease term. In case of a finance lease, finance income is recognised over the lease term based on a pattern reflecting a constant periodic rate of return on the lessor's net investment in the lease. When the Group is an intermediate lessor it accounts for its interests in the head lease and the sub-lease separately. It assesses the lease classification of a sub-lease with reference to the right-of-use asset arising from the head lease, not with reference to the underlying asset. If a head lease is a short term lease to which the Group applies the exemption described above, then it classifies the sub-lease as an operating lease.

If an arrangement contains lease and non-lease components, the Group applies Ind AS 115 Revenue from contracts with customers to allocate the consideration in the contract.

# Recognition of interest income or interest expense

Interest income or expense is recognized using the effective interest method.

The 'effective interest rate' is the rate that exactly discounts estimated future cash payments or receipts through the expected life of the financial instrument to the gross carrying amount of the financial asset or the amortized cost of the financial liability.

In calculating interest income and expense, the effective interest rate is applied to the gross carrying amount of the asset (when the asset is not credit-impaired) or to the amortized cost of the liability.

Dividend income on mutual fund is recognised in profit or loss on the date on which the right to receive payment is established.

# **Income tax**

Income tax comprises current and deferred tax. It is recognized in profit or loss except to the extent that it relates to an item recognized directly in equity or in other comprehensive income.

#### **Current tax**

Current tax comprises the expected tax payable or receivable on the taxable income or loss for the year and any adjustment to the tax payable or receivable in respect of previous years. The amount of current tax reflects the best estimate of the tax amount expected to be paid or recoverable from tax authorities after considering the uncertainty, if any, related to income taxes. It is measured using tax rates (and tax laws) enacted or substantively enacted by the reporting date.

Current tax assets and current tax liabilities are offset only if there is a legally enforceable right to set off the recognized amounts, and it is intended to realize the asset and settle the liability on a net basis or simultaneously.

## **Deferred** tax

Deferred tax is recognised in respect of temporary differences between the carrying amounts of assets and liabilities for financial reporting purposes and the corresponding amounts used for taxation purposes. Deferred tax is also recognized in respect of carried forward tax losses and tax credits.

Deferred tax assets are recognized to the extent that it is probable that future taxable profits will be available against which they can be used. The existence of unused tax losses is strong evidence that future taxable profit may not be available. Therefore, in case of a history of recent losses, the Group recognizes a deferred tax asset only to the extent that it has sufficient taxable temporary differences or there is convincing other evidence that sufficient taxable profit will be available against which such deferred tax asset can be realized.

Deferred tax assets – unrecognized or recognized, are reviewed at each reporting date and are recognized/reduced to the extent that it is probable/no longer probable respectively that the related tax benefit will be realized.

Deferred tax is measured at the tax rates that are expected to apply to the period when the asset is realized or the liability is settled, based on the laws that have been enacted or substantively enacted by the reporting date. The measurement of deferred tax reflects the tax consequences that would follow from the manner in which the Group expects, at the reporting date, to recover or settle the carrying amount of its assets and liabilities.

Deferred tax assets and liabilities are offset if there is a legally enforceable right to offset current tax liabilities and assets, and they relate to income taxes levied by the same tax authority on the same taxable entity, or on different tax entities, but they intend to settle current tax liabilities and assets on a net basis or their tax assets and liabilities will be realized simultaneously.

#### **Borrowing cost**

Borrowing costs are interest and other costs (including exchange differences relating to foreign currency borrowings to the extent that they are regarded as an adjustment to interest costs) incurred in connection with the borrowing of funds. Borrowing costs directly attributable to acquisition or construction of an asset which necessarily take a substantial period of time to get ready for their intended use are capitalized as part of the cost of that asset. Other borrowing costs are recognized as an expense in the period in which they are incurred.

# Earnings per share

The basic Earnings Per Share is computed by dividing the net profit after tax for the year attributable to equity shareholders by the weighted average number of equity shares outstanding during the year.

The number of shares used in computing diluted Earnings Per Share comprises the weighted average number of shares considered for deriving basic Earnings Per Share and also the weighted average number of equity shares that could have been issued on the conversion of all dilutive potential equity shares. Dilutive potential equity shares are deemed converted as of the beginning of the period unless issued at a later date. In computing dilutive earning per share, only potential equity shares that are dilutive i.e. which reduces Earnings Per Share or increases loss per share are included.

#### **Cash-flow statement**

Cash flows are reported using the indirect method, whereby net profit before tax is adjusted for the effects of transactions of a non-cash nature and any deferrals or accruals of past or future cash receipts or payments. The cash flows from regular revenue generating, investing and financing activities of the Group are segregated.

# Cash and cash equivalents

Cash and cash equivalents comprise cash at bank and on hand and short-term deposits with an original maturity of three months or less which are subject to insignificant risk of changes in value.

### Contingent liabilities and assets

Contingent liabilities are disclosed when there is a possible obligation arising from past events, the existence of which will be confirmed only by the occurrence or non-occurrence of one or more uncertain future events not wholly within the control of the Company or a present obligation that arises from past events where it is either not probable that an outflow of resources will be required to settle or a reliable estimate of the amount cannot be made, is termed as a contingent liability. The existence of a contingent liability is disclosed in the notes to the financial statements.

Contingent asset is not recognised in consolidated financial statements since this may result in the recognition of income that may never be realised. However, when the realisation of income is virtually certain, then the related asset is not a contingent asset and is recognized.

Provisions, contingent liabilities and contingent assets are reviewed at each Balance Sheet date.

## Non-current assets classified as held for sale

Assets are classified as held for disposal and stated at the lower of carrying amount and fair value less costs to sell. To classify any Asset as "Asset held for sale" the asset must be available for immediate sale and its sale must be highly probable. Such assets or group of assets are presented separately in the Balance Sheet, in the line "Assets held for sale". Once classified as held for sale, intangible assets and Property Plant Equipment are no longer amortised or depreciated.

### Principle components of income and expenditure

#### Income

### Revenue from operations

Our revenue from operations comprises:

- (a) sale of products;
- (b) sale of services; and
- (c) other operating revenues

#### Sale of products

Our revenue from sale of products comprises sales of new vehicles, sale of spare parts and accessories and sale of pre-owned vehicles. We generate revenue from sale of new passenger, luxury, commercial and other vehicles of our OEMs through our dealership network, and through sale of dealer approved spare parts and accessories to our customers. Further, we also generate revenue from sale of pre-owned vehicles, through our dealership network.

Sale of services

Our revenue from sale of services comprises the revenue generated from servicing and repair of vehicles manufactured by our OEMs. Further, any sale of products, including spare parts or accessories during servicing of vehicles is included in revenue from sale of products (sale of spare parts and accessories).

Other operating revenues

Our revenue from other operating revenues comprises income from schemes and incentives offered by our OEMs from time to time in relation to the sale of their vehicles, finance and insurance commission which is received by our Company from third party finance companies and insurance providers for marketing their financing and insurance products to customers who purchase new and pre-owned vehicles from our dealership network and income from driving school, which is operated by our Company, under the Maruti Suzuki dealership.

A major portion of our total income arises from our sale of new vehicles through our dealerships and sale of spare parts and accessories. In FY 2023, 2022 and 2021, revenue from sale of new vehicles and sale of spare parts and accessories contributed 68.32%, 67.00% and 67.03% and 13.99%, 13.52% and 13.08%, respectively, of our revenue from operations.

#### Other income

Our recurring other income includes interest on fixed deposits with banks, interest income based on rent deposits, gain on sale of property, plant and equipment (net), gain on sale of property, plant and equipment (net), while our non-recurring other income includes liabilities/ provisions no longer required written back, net gain on financial assets measured at fair value through profit and loss, interest on income tax refund, rent concession received, gain on de-recognition of right of use assets, and other non-operating income.

#### **Expenses**

Total expenses includes (i) purchases of stock-in-trade; (ii) change in inventories of stock in trade; (iii) employee benefits expense; (iv) finance costs; (v) depreciation and amortisation; (vi) impairment loss on financial assets and contract assets; and (vii) other expenses.

Purchases of stock-in-trade

Purchase of stock-in-trade represents the cost of acquisition of new vehicles, pre-owned vehicles and spare parts, lubricants and accessories from our OEMs for onward sale to our customers.

Change in inventories of stock in trade

Change in inventories of stock reflects the change in inventory maintained by us during each fiscal year.

Employee benefits expense

Employee benefits of our Company and Subsidiaries include salaries and allowances paid to our staff, contribution to provident fund and other funds and staff welfare expenses borne by us.

Finance costs

Our finance cost includes interest on borrowings (term loans and working capital loans) of our Company and Subsidiaries from banks for our business operations, interest on lease liability and other borrowing costs, which comprises commission on bank guarantees, processing charges and other interests paid.

Depreciation and amortisation expense

Depreciation and amortisation expenses include depreciation on property, plant and equipment of our Company and Subsidiaries, depreciation on right of use assets and amortisation on intangible assets.

### Other Expense

Other expenses primarily include rent expenses for our dealership network, advertising and sales promotion expenses, consumables, repairs and maintenance (including of plant and machinery, buildings and others), power, water and fuel, travelling and conveyance, housekeeping and security, office expenses, communication, refurbishment charges on pre-owned vehicles, loss on sale of property, plant and equipment (net), pre-delivery inspection charges, rates and taxes, transportation charges, insurance, bank charges, management fee on pre-owned vehicles, legal and professional fees, donation and charity, expenditure on corporate social responsibility (CSR) and miscellaneous expenses, etc.

# **Results of Operations**

The following table sets forth certain information with respect to our results of operations for the periods indicated:

Particular	Financial Year					
	2023 20		022 2021			
	(₹ In million)	Percentage of total income (in %)	(₹ In million)	Percentage of total income (in %)	(₹ In million)	Percentage of total income (in %)
Income						
Revenue from Operations	48,750.02	99.64	34,658.79	99.47	28,935.25	99.12
Other income	176.26	0.36	183.20	0.53	257.27	0.88
<b>Total Income</b>	48,926.28	100.00	34,841.99	100.00	29,192.52	100.00
Expenses						
Purchases of stock-in-trade	41,751.51	85.34	29,671.24	85.16	24,573.83	84.18
Change in inventories of stock in trade	(325.52)	(0.67)	(503.55)	(1.45)	(243.55)	(0.83)
Employee benefits expenses	3,082.06	6.30	2,420.12	6.95	2,035.07	6.97
Finance costs	705.34	1.44	608.6	1.75	551.10	1.89
Depreciation and amortisation expense	794.45	1.62	692.57	1.99	724.91	2.48
Impairment loss on trade receivables and contract assets	30.53	0.06	9.42	0.03	24.76	0.08
Other expenses	2,039.24	4.17	1,458.13	4.18	1,053.88	3.61
Total Expenses	48,077.61	98.27	34,356.53	98.61	28,720.00	98.38
Profit/(Loss) before tax and exceptional item	848.67	1.73	485.46	1.39	472.52	1.62
Profit before tax	848.67	1.73	485.46	1.39	472.52	1.62
Income tax expense						
Current tax	240.1	0.49	129.42	0.37	99.86	0.34
Deferred tax charge/ (credit)	(32.17)	(0.07)	19.35	0.06	48.11	0.16
Total tax expense/ (income)	207.93	0.42	148.77	0.43	147.97	0.51
Profit for the year	640.74	1.31	336.69	0.97	324.55	1.11
Other comprehensive income						
Items that will not be reclassified subsequently to profit or loss						
Remeasurement of net defined benefit plan income/ (loss)	(12.47)	(0.03)	2.94	0.01	9.09	0.03
Income tax charge/ (credit) relating to the above	3.31	0.01	(0.79)	0.00	(1.34)	0.00
Other comprehensive income/ (loss) for	(9.16)	(0.02)	2.15	0.01	7.75	0.03
the year, net of income tax						
Total comprehensive income for the year	631.58	1.29	338.84	0.97	332.30	1.14
<b>Earnings per share</b> (equity share of face value of ₹2 each)						
Basic (in ₹)	10.22	-	5.37	-	5.17	-
Diluted (in ₹)	10.22	-	5.37	-	5.17	-

### FY 2023 compared to FY 2022

## Revenues

Our total income for FY 2023 was ₹48,926.28 million, as compared to ₹34,841.99 million for FY 2022, reflecting an increase of 40.42%, mainly owing to an increase in the volume of sale of new passenger vehicles and commercial vehicles and enhancement of revenue from sale of services.

# Revenue from operations

# Sale of products

Sales of new vehicles Our revenue from sales of new vehicles for FY 2023 was ₹33,305.06 million, as compared to ₹23,222.61 million for FY 2022, reflecting an increase of 43.42%, was primarily due to increase in demand and prices of commercial

vehicles and passenger vehicles leading to an increase in our revenue from sales. Further, we acquired Prabal Motors (BharatBenz) in the last quarter of FY 2023 which also contributed to the increase in our revenue from sales.

Sale of spare parts and accessories Our revenue from sale of spare parts and accessories increased by 45.51% to ₹6,820.19 million for FY 2023 from ₹4,687.13 million for FY 2022. The increase was mainly due to the increase in sale of new vehicle which is interlinked to the sale of spare parts and accessories and due to an increase in our service operations. Also, we operate the sales of spare parts and accessories business through our Subsidiary, PADL, which also reported a growth of 44.43% in the revenue from operations mainly due to the commencement of distribution of JCB spare parts in FY 2023.

Sale of pre-owned vehicles Our revenue from sale of pre-owned vehicles increased by 29.00% to ₹3,705.97 million for FY 2023, as compared to ₹2,872.81 million for FY 2022. Our new vehicle customers exchange their old vehicles which we sell through our pre-owned sales showrooms and outlets. Further, we also procure pre-owned vehicles from the open market, sales of which also contributed to the increase in revenue from sale of pre-owned vehicles.

#### Sale of services

Our revenue from sale of services increased by 31.55% to ₹2,872.91 million for FY 2023 from ₹2,183.97 million for FY 2022, owing to additions in new service centres in the passenger vehicles segment and an increase in the sales from the existing service centres.

### Other operating revenues

*Income from schemes and incentives* Our income from schemes and incentives increased significantly by 15.30% to ₹1,358.23 million for FY 2023 from ₹1,177.95 million for FY 2022. The schemes and incentives are provided by our OEMs for our enhanced performance. Accordingly, our income from schemes and incentives increased primarily owing to an increase in our volume of vehicle sales.

Finance and insurance commission Our revenue from finance and insurance commission increased by 31.48% to ₹613.84 million for FY 2023, as compared to ₹466.88 million for FY 2022. An increase in the sale of new vehicle let to increase in the purchase of financial and insurance products.

*Income from driving school* Our income from driving school for FY 2023 was ₹30.50 million, as compared to ₹18.04 million for FY 2022, reflecting an increase of 69.07% owing to the reduction in the impact of COVID-19 enabling the business to be fully functional in FY 2023.

## Other income

Other income decreased by 3.79% to ₹176.26 million in FY 2023 from ₹183.20 million in FY 2022. In FY 2022 we received rent concessions due to COVID-19 impact. The same was discontinued in FY 2023.

# Expenses

Our total expenses increased by 39.94% to ₹48,077.61 million for FY 2023 from ₹34,356.53 million for FY 2022, primarily owing to various reason like, setting up of new business outlets, acquisition of Keracon (Prabal Motors), and an increase in the COGS of 42.03%.

*Purchase of stock-in-trade:* Our purchase of stock-in-trade increased by 40.71% to ₹41,751.51 million for FY 2023 from ₹29,671.24 million for FY 2022. This was primarily as a result of an increase in our total revenue by 40.66%.

Change in inventories of stock in trade: In relation to change in inventories of stock in trade, we saw a decrease in our closing inventory of ₹325.52 million for FY 2023, compared to closing inventory of ₹503.55 million for FY 2022. This was primarily a result of increase in sale of new vehicles and services.

*Employee benefits expense*: Our employee benefits expense increased by 27.35% to ₹3,082.06 million for FY 2023 from ₹2,420.12 million for FY 2022, owing primarily due to staff recruitment in new business locations, regular increments and increased staff incentives in line with the enhanced revenues.

Finance cost: Our finance cost increased by 15.90% to ₹705.34 million for FY 2023 from ₹608.60 million for FY 2022, owing primarily due to an increase in interest expense on bank borrowings to ₹319.35 million for FY 2023 from ₹267.19 million for FY 2022. This was mainly due to an increase in the procurement of new vehicle in FY 2023 and interest rate hike in FY 2023. Further interest on lease liabilities increased by ₹40.83 million due to renewal/addition of lease properties.

Depreciation and amortisation expense: Our depreciation and amortisation expense increased by 14.71% to ₹794.45 million for FY 2023 from ₹692.57 million for FY 2022, primarily owing to addition of new business locations and incidental capital expenditure. Further, there was a deprecation on the ROU leading to an increase in the expenses by ₹57.27 million due to renewal/addition on lease properties.

Other expenses: Our other expenses increased by 39.85% to ₹2,039.24 million for FY 2023 from ₹1,458.13 million for FY 2022, primarily due to an increase in the expenses for the addition of new business locations. Further, in FY 2022 there were

limited expenses due to subdued business due to the impact of COVID-19, which increased in FY 2023, with our business being fully functional.

*Impairment loss on financial assets and contract assets:* Our impairment loss on financial assets and contract assets increased by 224.10% to ₹30.53 million in FY 2023 from ₹9.42 million in FY 2022, primarily due to the change in the provision policy for debtors in FY 2023 and recovery of previously written off bad debts in FY 2022.

*Profit/(loss) before tax:* As a result of the foregoing, our profit before tax increased by 74.82% to ₹848.67 million for FY 2023 from ₹485.46 million for FY 2022.

Tax expenses: Our total tax expense for FY 2023 was ₹207.93 million compared to tax of ₹148.77 million for FY 2022.

*Profit/* (*loss*) for the year: Our profit after tax increased by 90.31% to ₹640.74 million for FY 2023 from ₹336.69 million for FY 2022, reflecting enhanced revenues, cost efficiencies, improved productivity and increase in overall PBT.

### FY 2022 compared to FY 2021

#### Revenues

Our total income for FY 2022 was ₹34,841.99 million, as compared to ₹29,192.52 million for FY 2021, reflecting an increase of 19.35%, mainly owing to an increase in the volume of sale of new vehicles and sale of services during this period.

#### Revenue from operations

### Sale of products

Sales of new vehicles Our revenue from sales of new vehicles for FY 2022 was ₹23,222.61 million, as compared to ₹19,395.41 million for FY 2021, reflecting an increase of 19.73%, primarily due to an increase in the sales of new vehicles of Tata Motors (Commercial) by our Subsidiary, PMMIL.

Sale of spare parts and accessories Our revenue from sale of spare parts and accessories increased by 23.88% to ₹4,687.13 million for FY 2022 from ₹3,783.64 million for FY 2021. This was due to increase in the servicing of passenger vehicles and commercial vehicles which in turn led to the increase in the sale of spare parts and accessories distribution business by 23.88%.

Sale of pre-owned vehicles Our revenue from sale of pre-owned vehicles increased by 16.16% to ₹2,872.81 million for FY 2022, as compared to ₹2,473.08 million for FY 2021. Our new vehicle customers exchange their old vehicles which we sell through our pre-owned sales showrooms and outlets. We also made sales of pre-owned vehicles purchased from the open market, leading to an increase in the overall sales of pre-owned vehicles.

# Sale of services

Our revenue from sale of services increased by 21.09% to ₹2,183.97 million for FY 2022 from ₹1,803.63 million for FY 2021, owing to addition of new services centres and increase in the sales from existing service centres.

#### Other operating revenues

*Income from schemes and incentives* Our income from schemes and incentives increased by 18.86% to ₹1,177.95 million for FY 2022 from ₹991.02 million for FY 2021. The schemes and incentives are provided by our OEMs for our enhanced performance. Accordingly, our income from schemes and incentives increased primarily owing to an increase in our volume of vehicle sales.

Finance and insurance commission Our revenue from finance and insurance commission increased by 2.39% to ₹466.88 million for FY 2022, as compared to ₹455.99 million for FY 2021, due to the sale of new vehicles and sale of services which in turn led to an increase in the purchase of finance and insurance products by our customers.

*Income from driving school* Our income from driving school for FY 2022 was ₹18.04 million, as compared to ₹13.14 million for FY 2021, reflecting an increase of 37.29% owing to a reduction in the impact of COVID-19 in FY2022.

### Other income

Other income decreased by 28.79% to ₹183.20 million in FY 2022 from ₹257.27 million in FY 2021. In FY2021, we received lease concessions amounting to ₹70.35 million on account of the COVID-19 pandemic, which were reduced to ₹34.82 million in FY2022. Further, there was a gain on derecognition of right-to-use assets amounting to ₹28.10 million during FY 2021.

### Expenses

Our total expenses increased by 19.63% to ₹34,356.53 million for FY 2022 from ₹28,720.00 million for FY 2021, primarily FY2021 was not fully operational compared to FY2022 on account of COVID-19. Accordingly, once the business was fully functional again in FY 2022, our expenses also increased.

Purchase of stock-in-trade: Our purchase of stock-in-trade increased by 20.74% to ₹29,671.24 million for FY 2022 from ₹24,573.83 million for FY 2021. This was primarily a result of an increase in our total revenue of 19.78%.

Change in inventories of stock in trade: In relation to change in inventories of stock in trade, we saw an increase in our closing inventory of ₹503.55 million for FY 2022, compared to a closing inventory of ₹243.55 million for FY 2021. This was primarily a result of increase in sale of new vehicles and services.

*Employee benefits expense:* Our employee benefits expense increased by 18.92% to ₹2,420.12 million for FY 2022 from ₹2,035.07 million for FY 2021, owing primarily to an increase in salaries and due to increase in staff incentives.

*Finance cost:* Our finance cost increased to ₹608.60 million for FY 2022 from ₹551.10 million for FY 2021, owing primarily to an increase in interest on bank borrowings to ₹267.19 million for FY 2022 from ₹237.62 million for FY 2021. Increase in interest on bank borrowings was primarily due to increase in short term borrowing and increase in lease liabilities.

Depreciation and amortisation expense: Our depreciation and amortisation expense decreased by 4.46% to ₹692.57 million for FY 2022 from ₹724.91 million for FY 2021, primarily owing to writing off assets due to relocation of showrooms in our Subsidiary, PAWL (JLR) in FY2021.

Other expenses: Our other expenses increased by 38.36% to ₹1,458.13 million for FY 2022 from ₹1,053.88 million for FY 2021, primarily because FY2021 was not fully operational compared to FY22 on account of COVID-19. Accordingly, once the business was fully functional again in FY 2022, our expenses also increased.

*Impairment loss on financial assets and contract assets*: The impairment loss on financial assets and contract assets decreased by 61.95% to ₹9.42 million in FY 2022 from ₹24.76 million in FY 2021, primarily due to the recovery of previously written off bad debts of FY 2022.

*Profit/* (*loss*) before tax: As a result of the foregoing, our profit before tax increased by 2.74% to ₹485.46 million for FY 2022 from ₹472.52 million for FY 2021. This was largely driven by the increase the overall revenue from operations.

Tax expenses: Our total tax expense for FY 2022 was ₹148.77 million compared to tax of ₹147.97 million for FY 2021.

*Profit/* (loss) for the year: Our profit after tax increased by 3.74% to ₹336.69 million for FY 2022 from ₹324.55 million for FY 2021, reflecting the efficiencies in management of operating costs.

#### **Liquidity and Capital Resources**

# Cash flows

(in ₹ million)

Particulars Particulars		FY	
	2023	2022	2021
Net cash generated from/(used in) operating activities	1,088.93	696.92	951.74
Net cash generated from/(used in) investing activities	(796.20)	(413.84)	(66.50)
Net cash (used in)/generated from financing activities	(238.44)	(652.53)	(706.76)
Net increase/(decrease) in cash and cash equivalents	54.29	(369.45)	178.48
Cash and cash equivalents at the beginning of the year	183.96	553.41	374.93
Cash and cash equivalents at the end of the Year/ period	238.25	183.96	553.41

Operating Activities

#### FY 2023

The net cash generated from operating activities for FY 2023 was ₹1,088.93 million. While our restated profit before tax was ₹848.67 million for FY 2023, we had operating cash inflow before working capital changes amounting to ₹2,267.95 million, primarily as a result of adjustment for finance costs of ₹705.34 million and depreciation and amortisation expense of ₹794.45 million. Working capital changes primarily consisted of increase in inventories of ₹(325.52) million and increase in trade receivables of ₹(394.47) million, and increase in loans and other financial assets and other assets of ₹(30.04) million and a decrease in liabilities and provisions of ₹(175.76) million.

# FY 2022

The net cash generated from operating activities for FY 2022 was ₹ 696.92 million. While our restated profit before tax was ₹485.46 million for FY 2022, we had operating cash flow before working capital changes amounting to ₹1,653.37 million, primarily as a result of adjustment for finance costs of ₹608.60 million and depreciation and amortisation expense of ₹692.57 million. Working capital changes primarily consisted of increase in inventories of ₹(503.55) million and increase in trade receivables of ₹(168.16) million, and increase in loans and other financial assets and other assets of ₹(236.19) million.

# FY 2021

The net cash generated from operating activities for FY 2021 was ₹951.74 million. While our restated profit before tax was ₹472.52 million for FY 2021, we had operating cash flow before working capital changes amounting to ₹1,552.06 million, primarily as a result of adjustment for finance costs of ₹551.10 million and depreciation and amortisation expense of ₹724.91 million. Working capital changes primarily consisted of increase in inventories of ₹(243.55) million and trade receivables of ₹(543.12) million. This was on account of our FY2021 opening inventory and trade receivables being impacted due to the slowdown in our operations as a result of the impact of the COVID-19 pandemic. There was also a decrease in liabilities and provision of ₹(423.10) million, which were partially offset by a decrease in loans and other financial assets and other assets of ₹604.90 million. The losses incurred due to the COVID-19 induced lockdown have been partially offset by rent waivers and various other cost control measures including rationalizing discretionary spending and employee costs. The market improved substantially in the third and fourth quarter of FY 2021 due to pent up demand of vehicles, increase in customer preferences for personal vehicles, thus resulting in an increased cash flow.

**Investing Activities** 

### FY 2023

The net cash used in investing activities for FY 2023 was  $\ref{196.20}$  million, which primarily comprised of acquisition of property, plant and equipment of  $\ref{196.20}$  million, acquisition of subsidiaries net of cash of  $\ref{285.84}$  million and acquisition of intangible assets including intangible assets under development of  $\ref{196.86}$  million which was partially offset by proceeds from sale of property, plant and equipment of  $\ref{196.86}$  million, interest received of  $\ref{196.93}$  million and sale of investments of  $\ref{196.93}$  million.

## FY 2022

The net cash used in investing activities for FY 2022 was  $\xi(413.84)$  million, which primarily comprised of acquisition and sale of investments aggregating  $\xi(4.10)$  million and acquisition of property, plant and equipment including capital advances of  $\xi(478.57)$  million and acquisition of intangible assets including intangible assets under development of  $\xi(2.47)$  million primarily comprising of amounts invested in purchase/ leasing of buildings, machinery, vehicles and furniture which was partially offset by proceeds from sale of property, plant and equipment of  $\xi(39.32)$  million and interest received of  $\xi(31.98)$  million.

# FY 2021

The net cash used in investing activities for FY 2021 was  $\xi(66.50)$  million, which primarily comprised of purchase of property, plant and equipment including capital advances of  $\xi(273.41)$  million and acquisition of intangible assets including intangible assets under development of  $\xi(20.87)$  million primarily comprising of amounts invested in purchase/ leasing of buildings, machinery, vehicles and furniture which was partially offset by proceeds from sale of property, plant and equipment of  $\xi(20.87)$  million, and sale of investments of  $\xi(20.87)$  million and interest received of  $\xi(20.87)$  million.

Financing Activities

# FY 2023

The net cash used in financing activities for FY 2023 was  $\gtrless$  (238.44) million, which primarily comprised of finance costs paid of  $\gtrless$  (332.46) million, long-term borrowings repaid of  $\gtrless$  (359.89) million, interest on lease liabilities of  $\gtrless$  (363.40) million and principal payment of lease liabilities of  $\gtrless$  (297.75) million. This was partially offset by long-term borrowings availed of  $\gtrless$  352.19 million and short-term borrowings availed of  $\gtrless$  762.87 million.

### FY 2022

The net cash used in financing activities for FY 2022 was  $\not\in$  (652.53) million, which primarily comprised of finance costs paid of  $\not\in$  (286.70) million, long-term borrowings repaid of  $\not\in$  (250.32) million, interest on lease liabilities of  $\not\in$  (322.57) million and principal payment of lease liabilities of  $\not\in$  (231.94) million. This was partially offset by long-term borrowings availed of  $\not\in$  266.43 million and short-term borrowings availed of  $\not\in$  172.57 million.

# FY 2021

The net cash used in financing activities for FY 2021 was  $\[Tilde{7}\]$  million, which primarily comprised of finance costs paid of  $\[Tilde{7}\]$  million, long-term borrowings repaid of  $\[Tilde{7}\]$  million, interest on lease liabilities of  $\[Tilde{7}\]$  million and short-term borrowings availed of  $\[Tilde{7}\]$  million. This was partially offset by long-term borrowings availed of  $\[Tilde{7}\]$  million. The increase in borrowings was mainly due to ECLGS loans availed by us during this period.

# Indebtedness

As at March 31, 2023, we had total borrowings of ₹5,050.06 million which primarily consisted of secured and unsecured short term loans from banks and financial institutions, term loans from banks and financial institutions and vehicle loans from banks and financial institutions and loan from directors. For details of our borrowings as on July 31, 2023, see "Financial Indebtedness" on page 337.

Our loan agreements generally contain covenants, including limitations on the use of proceeds and restrictions on indebtedness, liens, asset sales, investments, transfer or ownership interests and certain changes in business. These covenants may limit our ability to pay dividends or make loans or advances to us, subject to the lender's waiver or consent. There were no defaults in repayment of principal or interest to lenders during FYs 2023, 2022 and 2021.

## Contingent Liabilities and Commitments

As of March 31, 2023, we had the following contingent liabilities and commitments:

Particulars	As of March 31, 2023 (in ₹ million)
Contingent Liabilities	
Claims against the Group not acknowledged as debts	
Service tax related matters	18.93
KVAT related matters	112.54
Income tax matters	38.04
Employee's state insurance / provident fund demand	7.95
Excise related matters	3.03
Customer claims	106.82
GST related matters	7.43
Commitments	
Estimated amount of contracts remaining to be executed on capital account (net of advances) and not provided for	346.53

## **Contractual Obligations**

Except as disclosed as part of our contingent liabilities and commitments, we did not have any contractual obligations as of March 31, 2023.

For further information, see our Restated Financial Information on page 231.

Except as disclosed in our Restated Financial Information or this Draft Red Herring Prospectus, there are no off-balance sheet arrangements that have or are reasonably likely to have a current or future effect on our financial condition, revenues or expenses, results of operations, liquidity, capital expenditures or capital resources that we believe are material to investors.

### **Capital Expenditures**

Our historical capital expenditures were, and we expect our future capital expenditures to be, primarily for purchase of plant and equipment. In FYs 2023, 2022 and 2021, our capital expenditures (comprising of payments for acquisition of property, plant and equipment, intangible assets including intangibles under development and acquisition of subsidiary net of cash) were ₹852.90 million, ₹481.04 million and ₹294.28 million, respectively.

# **Related Party Transactions**

We enter into various transactions with related parties in the ordinary course of business. These transactions principally include remuneration to directors and key managerial personnel, payment of rent to our Promoters etc. For details, see "Other Financial Information - Related Party Transactions" on page 311.

## Auditors' Qualifications and Emphasis of Matters

There are no auditor qualifications which have not been given effect to in the Restated Financial Information.

The following sets forth the emphasis of matter included in the examination report of our Statutory Auditors for the periods indicated:

"As more fully described in Note 39 to the audited consolidated financial statements, the extent to which the COVID-19 pandemic will have impact on the Company's financial performance is dependent on future developments, which are highly uncertain.

Our opinion is not modified in respect of this matter."

### **Recent Accounting Pronouncements**

As of the date of this Draft Red Herring Prospectus, there are no recent accounting pronouncements, which would have a material effect on our financial condition or results of operations.

### Quantitative and qualitative disclosures about market risk

Market risk is the risk of loss related to fall in revenues from change in the demand of passenger and/or commercial vehicles manufactured by our OEMs and sold through our dealerships. In the normal course of business, we are exposed to certain market risks including credit risk, liquidity risk and market risk (fluctuations in interest rate).

#### Credit Risk

Credit risk is the risk that the counterparty will not meet its obligation under a financial instrument or customer contract, leading to financial loss. The credit risk arises principally from our operating activities (primarily trade receivables) and from our investing activities, including deposits with banks and financial institutions and other financial instruments.

Credit risk is controlled by analysing credit limits and creditworthiness of customers on a continuous basis to whom credit has been granted after obtaining necessary approvals for credit. The collection from the trade receivables are monitored on a continuous basis by the receivables team. As of March 31, 2023, our trade receivables amounted to ₹2,237.84 million.

#### Impairment analysis

The aging of trade receivables is as follows:

Particulars	As at March 31, 2023
Not due	13.42
Less than six months	2,200.71
Six months - 1 year	38.99
1-2 years	31.35
2-3 years	4.33
More than 3 years	9.98
Total	2,298.78

### Liquidity risk

Liquidity risk is the risk that the company will encounter difficulty in meeting the obligations associated with its financial liabilities that are settled by delivering cash or another financial asset. The Company's approach to managing liquidity is to ensure, as far as possible, that it will always have sufficient liquidity to meet its liabilities when due, under both normal and stressed conditions, without incurring unacceptable losses or risking damage to the Company's reputation.

We believe that the working capital is sufficient to meet its current requirements. Accordingly, no liquidity risk is perceived.

The table below provides details regarding the undiscounted contractual maturities of significant financial liabilities as of March 31, 2023:

Particulars	Payable within 1 year	More than one year	Total
Trade payables	907.74	ı	907.74
Borrowings	4,238.01	1,016.22	5,254.23
Lease liabilities	671.02	6 ,750.63	7,421.65
Other financial liabilities	228.00	-	228.00

## Cash flow and fair value interest rate risk

The Company's main interest rate risk arises from long-term borrowings with variable rates, which expose the Company to cash flow interest rate risk. The interest rate on the Company's financial instalments is based on market rates. The Company monitors the movement in interest rates on an ongoing basis.

#### Significant economic changes that materially affect or are likely to affect income from continuing operations

Our business has been subject, and we expect it to continue to be subject, to significant economic changes that materially affect or are likely to affect income from continuing operations identified above in "Significant Factors Affecting our Results of Operations" and the uncertainties described in the section titled "Risk Factors" on page 315 and 26, respectively.

# **Unusual or Infrequent Events or Transactions**

Except as described in this Draft Red Herring Prospectus, there have been no other events or transactions that, to our knowledge, may be described as "unusual" or "infrequent" that have in the past or may in the future affect our business operations or future financial performance.

#### **Known trends or uncertainties**

Our than as described in the section "Risk Factors" on page 26, to our knowledge, there are no known trends or uncertainties that have or had or are expected to have a material adverse impact on revenues or income of our Company from continuing operations.

# Future relationship between cost and income

Other than as described in the sections "Risk Factors", "Our Business" and "Management's Discussion and Analysis of Financial Condition and Results of Operations" on pages 26, 161 and 312 respectively, to our knowledge there are no known factors that may adversely affect our business prospects, results of operations and financial condition.

## Significant dependence on single or few customers

Given the nature of our business, no single customer accounted for more than 10% of our revenue. Accordingly, we believe that our business is dependent on any single or a few customers.

### Seasonality of business

We are impacted by seasonal variations in sales volumes, which may cause our revenues to vary significantly between different quarters in a FY. Typically, there is an increase in our business during the second and third quarters of each FY. Therefore, our results of operations and cash flows across quarters in a FY may not be comparable and any such comparisons may not be meaningful or may not be indicative of our annual financial results or our results in any future quarters or periods. For details see, "Risk Factors – Our passenger vehicles and commercial vehicles sales is subject to seasonality, which may contribute to fluctuations in our results of operations and financial condition" on page 38.

### **Competitive conditions**

We operate in a competitive environment. Please refer to the sections "Our Business", "Industry Overview" and "Risk Factors" on pages 161, 121 and 26, respectively for further information on our industry and competition.

### Significant developments after March 31, 2023 that may affect our future results of operations

Except the sub-division of equity shares undertaken by our Company pursuant to a resolution passed by our Board on August 31, 2023 and a resolution passed by the Shareholders on September 8, 2023, wherein each equity share of face value of ₹10 each has been sub-divided into 5 Equity Shares of face value of ₹2 each, as stated in "Capital Structure" on page 71 and elsewhere in this Draft Red Herring Prospectus, no circumstances have arisen since the date of the last financial statements disclosed in this DRHP which materially and adversely affect or are likely to affect, our operations or profitability, or the value of our assets or our ability to pay our material liabilities within the next 12 months.

#### **CAPITALISATION STATEMENT**

The following table sets forth the capitalisation of our Company as at March 31, 2023, derived from our Restated Financial Information, and as adjusted for the Offer. This table should be read in conjunction with the sections titled "Management's Discussion and Analysis of Financial Condition and Results of Operations", "Restated Financial Information" and "Risk Factors" on pages 312, 231 and 26, respectively.

(₹ in million)

Particulars	Pre-Offer	Post Offer*
	(as at March 31, 2023)	
Total borrowings		
Current borrowings (A)	4,138.74	[•]
Non-current borrowings (B)	911.32	
Total borrowings (C = A+B)	5,050.06	[•]
Equity		
Equity Share capital (D) <sup>@</sup>	125.44	[•]
Other equity (E)	3,305.00	[•]
Total Equity $(F = D+E)$	3,430.44	[•]
Total capitalisation (G = C+F)	8,480.50	[•]
Ratio: Total non-current borrowings) / Total Equity (B/F)	0.27	[•]
Ratio: Total borrowings/ Total Equity (C/F)	1.47	[•]

Notes:

The amounts disclosed above are based on Restated Financial Information of our Company.

Pursuant to a resolution passed by our Board on August 31, 2023 and a resolution passed by the Shareholders on September 8, 2023, each equity share of face value of ₹10 each has been sub-divided into 5 Equity Shares of face value of ₹2 each. Accordingly, the authorised share capital of our Company was sub-divided from 15,000,000 equity shares of face value of ₹10 each to 75,000,000 Equity Shares of face value of ₹2 each. Further, issued, subscribed and paid-up capital of our Company was sub-divided from 12,544,289 equity shares of face value of ₹10 each to 62,721,445 Equity Shares of face value of ₹2 each.

<sup>\*</sup> The corresponding post-Offer capitalization data for each of the amounts given in the above table is not determinable at this stage, pending the completion of the book building process and hence, the same has not been provided in the above table. To be updated upon finalization of the Offer Price.

#### FINANCIAL INDEBTEDNESS

Our Company and our Subsidiaries have availed loans in the ordinary course of business for purposes such as inventory funding, expansion of services and for general corporate purposes. Our Company and our Subsidiaries have obtained the necessary consents required under the relevant loan documentation for undertaking activities in relation to the Offer. For details regarding the borrowing powers of our Board, see "Our Management –Borrowing Powers of our Board" on page 212.

As of July 31, 2023, the outstanding borrowings of our Company and certain of our Subsidiaries aggregated to ₹6,836.72 million. Set forth below is a brief summary of our aggregate borrowings (on a consolidated basis) as of July 31, 2023:

Category of borrowing	Sanctioned amount (in ₹ million)#	Outstanding amount (in ₹ million)#		
Company				
Term Loans	1,081.20	731.54		
Trade Advance	275.50	61.98		
Inventory Funding	2,545.00	2,416.52		
Cash Credit	100.00	-		
Vehicle Loans	7.47	3.21		
Working Capital Loans	100.00	99.94		
Total (A)	4,109.17	3,313.19		
Subsidiaries*				
Term Loans	662.64	385.69		
Trade Advance	75.00	5.71		
Inventory Funding	4,553.50	2,464.50		
Cash Credit	450.18	209.14		
Vehicle Loans	137.34	100.19		
Working Capital Loans	12.10	12.10		
Loan from Directors	98.85	98.85		
Total (B)	5,989.61	3,276.17		
Bank Guarantees				
Company	120.00	118.27		
Subsidiaries*	190.10	129.10		
Total Non-Fund Based Limit (C)	310.10	247.36		
Total Fund Based and Non-Fund Based Limit (A)+(B)+(C)	10,408.87	6,836.72		

As certified by R.G.N Price & Co., Chartered Accountants by way of certificate dated September 28, 2023.

## Principal terms of the facilities sanctioned to our Company and Subsidiaries:

- 1. **Interest:** The applicable rate of interest for the various facilities in India availed by us are typically linked to benchmark rates, such as the marginal cost of lending rate, London interbank offered rate, repo rate or T-bill over a specific period of time and spread per annum and are subject to mutual discussions between the relevant lenders. In terms of the loans availed by us, the interest rate typically ranges from 5.95% per annum to 13.25% per annum. For certain loans, the interest rate is the base rate of a specified lender and spread per annum. The spread varies among different loans for different banks.
- 2. **Penal Interest:** We are typically bound to pay additional interest to our lenders for defaults in the payment of interest or other monies due and payable. This additional interest is charged as per the terms of our loan agreements and is typically from 2% to 24% over the applicable interest rate.
- 3. **Tenor:** The tenor of certain working capital facilities availed by our Company and Subsidiaries typically ranges from up to 12 months, whereas the tenor of the term loan facilities availed by our Company and Subsidiaries typically ranges from up to 84 months.
- 4. Security: In terms of our borrowings where security needs to be created, we are typically required to, inter alia:
  - a) Create security by way of an exclusive first charge on (i) all fixed assets of the Company and Subsidiaries; (ii) the stock of vehicles; and (iii) spares and accessories, and certain current assets of the Company and Subsidiaries;
  - b) Create equitable mortgage over some of our properties;
  - c) Provide corporate guarantees and personal guarantees by Directors, Promoters and the Promoter Group;
  - d) Execute demand promissory notes for a specified amount in the form approved by the relevant lender;
  - e) Execute post-dated cheques for the full value of the facility; and
  - f) Provide indemnities.

Subsidiaries who have outstanding borrowings include KCPL, KGPL, PADL, PAWL, PMMIL, KEPL, PMPL and VMPL.

- g) Obtain comprehensive insurance policies on secured assets.
- h) The credit facilities availed by us are secured by guarantees issued by our Promoters in favour of the lenders. For further details of the security issued by our Company, see "*Restated Financial Information*" on page 231.

This is an indicative list and there may be additional requirements for creation of security under the various borrowing arrangements entered into by us.

- 5. **Prepayment:** The prepayment penalty attracted in respect of certain loans typically ranges from Nil to 4% of the outstanding amount of the term loan or sanctioned amount of the working capital loan.
- 6. **Re-payment:** The inventory funding facilities are typically repayable within 45 to 180 days from the date of drawdown, as per the terms mutually agreed upon between the lender and us, forming part of the loan documentation entered into between the lenders and us, or on demand.
- 7. **Events of Default:** Borrowing arrangements entered into by us contain certain standard events of default (as defined in the relevant agreements), including, *inter alia*:
  - a) Creation of any further charge on the secured assets or providing any guarantees to other lenders without prior approval of the relevant lender;
  - b) Creation of any charge, lien or encumbrance over the borrower's properties or any part thereof in favor of any financial institution, bank, company or firm or persons without the prior consent of the lender in writing;
  - c) Non-compliance with any of the terms of the relevant agreements or any other borrowing agreements;
  - d) Undertaking or permitting any reconstitution/ diversification/ expansion/ modernization plans of the business without prior permission of the lender;
  - e) Declaration of dividend or distribution of profits without the consent of the lender;
  - f) Utilisation of funds for purposes other than the sanctioned purpose;
  - g) Failure to provide for additional security when requested by the financial institutions;
  - h) Cessation of all or substantial part of the business of our Company or our Subsidiary;
  - i) Occurrence of a material adverse effect (as defined in the relevant financing document); and/or
  - j) Initiation of insolvency, bankruptcy, winding-up or liquidation proceedings of the Company, and seizure of the Company's equipment/plant machinery under any process of law.

The details above are indicative and there may be additional terms that may amount to an event of default under the various borrowing arrangements entered into by us.

Additionally our Company and Subsidiaries are required to ensure that the aforementioned events of default and other events of default as specified under the various binding documents and agreements entered into by our Company and Subsidiaries for the purpose of availing of loans are not triggered.

- 8. **Restrictive Covenants:** Certain borrowing arrangements entered into by us and our Subsidiaries contain restrictive covenants, including, *inter alia*:
  - a) Change in capital structure of the borrower without prior permission of the lender;
  - b) Change in material ownership structure of the borrower;
  - c) Change in management or control of the relevant Subsidiary or reduction in Promoter shareholding below a prescribed limit;
  - d) Dilution of the shareholding of the existing Promoters below current levels or dilution in their controlling stake for any reason without the prior permission of the lender;
  - e) Pledging of Promoters' shares with any bank/NBFC/institution without prior consent of the lender;
  - f) Requirement of obtaining a no-objection certificate from the lender before availing any other facility and for ceding *pari-passu* charge on secured assets to any new lender and informing the lender of any fresh borrowing arrangement either secured or unsecured with any other lender;
  - g) Amending the charter documents including but not limited to the articles of association and memorandum of association of the borrower without the prior consent of the lender;

- h) Entering into any profit sharing or royalty agreement whereby the borrower's income or profits may be shared with any other entity or person without the prior consent of the lender;
- i) Permitting any transfer of the controlling interest or making any drastic change in the management set-up without the prior consent of the lender in writing;
- j) The lenders' right to nominate directors on our Board under the borrowing arrangements;
- k) Undertaking or permitting any reorganization, amalgamation, reconstruction, takeover or any other scheme of compromise or arrangement, merger or demerger, or amending any provision of the borrower's major constitutive documents without prior notice to the relevant lender; and
- l) Business being confined to such activity as has been notified to the lender and for which the lender has sanctioned the credit facilities.

This is an indicative list and there may be additional restrictive covenants under the various borrowing arrangements entered into by us and our Subsidiaries.

- 9. *Consequences of occurrences of Events of Default:* In terms of our borrowing arrangements, due to the occurrence of events of default, our lenders may:
  - a) Declare all amounts outstanding in respect of facility due and immediately payable;
  - b) Demand to furnish more security;
  - c) Recall advance and take any recovery action;
  - d) Enforce security or change any of the terms of sanction;
  - e) Impose penal interest on the principal amount; and/or
  - f) Require the Company to reconstitute its Board.

The above is an indicative list and there may be additional consequences of an event of default under the various borrowing arrangements entered into by us and our Subsidiaries.

#### SECTION VI: LEGAL AND OTHER INFORMATION

# OUTSTANDING LITIGATION AND MATERIAL DEVELOPMENTS

Except as disclosed in this section, there is no outstanding (i) criminal proceeding; (ii) action taken by regulatory or statutory authorities; (iii) claim related to direct and indirect taxes; and (iv) other pending litigation as determined to be material as per the policy dated August 14, 2023 and September 28, 2023, approved by the Board of Directors, in each case involving our Company, Subsidiaries, Promoters and Directors ("Relevant Parties"). Further, except as disclosed in this section, there are no disciplinary actions including penalties imposed by SEBI or the Stock Exchanges against our Promoters in the last five financial years including any outstanding action.

For the purpose of material litigation in (iv) above, our Board has considered and adopted the following policy on materiality with regard to outstanding litigation pursuant to Board resolutions dated August 14, 2023 and September 28, 2023.

All outstanding litigation, including any litigation involving the Relevant Parties, other than criminal proceedings, actions by regulatory authorities and statutory authorities, disciplinary action including penalty imposed by SEBI or stock exchanges against the Promoters in the last five financial years including any outstanding action and tax matters (direct or indirect), would be considered 'material' if: (i) the monetary amount of claim by or against the entity or person in any such pending proceeding is in excess of 1.00% of the profit for the year of our Company for the recent financial year, as per the latest Restated Financial Information (i.e. ₹6.41 million); or (ii) where monetary liability is not quantifiable, the outcome of any such pending proceedings may have a material bearing on the business, operations, performance, financial conditions, prospects, results of operations, cash flows or reputation of the Company.

Except as stated in this section, there are no outstanding material dues to creditors of the Company. For this purpose, our Board has pursuant to the Board resolutions dated August 14, 2023 and September 28, 2023, considered and adopted a policy of materiality for identification of material outstanding dues to creditors. In terms of this materiality policy, outstanding dues to any creditor of our Company having monetary value which exceed 5.00% of the total consolidated trade payables of our Company as per the latest Restated Financial Information of our Company disclosed in the Offer Documents shall be considered as 'material'. Accordingly, as on March 31, 2023, any outstanding dues exceeding ₹45.39 million have been considered as material outstanding dues for the purposes of disclosure in this section. For outstanding dues to any micro, small or medium enterprise, the disclosure shall be based on information available with our Company regarding the status of the creditor as defined under the Micro, Small and Medium Enterprises Development Act, 2006, as amended read with the rules and notifications thereunder, as has been relied upon by its statutory auditors.

It is clarified that for the purposes of the above, pre-litigation notices received by the Relevant Parties from third parties (excluding those notices issued by statutory/regulatory/tax authorities or notices threatening criminal action) shall, unless otherwise decided by our Board, not be considered as material until such time that the Relevant Parties, as applicable, is impleaded as defendant in litigation proceedings before any judicial forum.

## Litigation involving our Company

# Litigations filed against our Company

# Civil Litigations

1. A suit dated April 7, 2022 ("Suit") bearing number 38 of 2022, has been filed by the State of Kerala, the District Collector, Civil Station, Kollam and others (collectively, the "Plaintiffs") against Harrison's Malayalam Limited and our Company represented by John K. Paul, in his capacity as the director of the Company (collectively, the "Defendants") before the Sub-Court, Kollam ("Court") for declaration of the title, ownership, recovery of possession and injunction of the property having an extent of 3.17 hectares of land in Mundakkal Village ("Scheduled Property") from the Defendants. Our Company had been transferred a portion − 80.95 acres − of the Schedule Property by way of a sale deed dated August 19, 2004. In terms of the Suit, it was alleged that the Defendants falsely and fraudulently claimed the ownership and possession of the Scheduled Property on the basis of false, fabricated, fraudulently created, executed and registered sale deed. The Plaintiffs *inter alia* prayed before the Court to (i) set aside the sale deeds as null and void and not binding on the Plaintiffs; (ii) allow the Plaintiffs to recover the possession of the Scheduled Property with a mesne profit of ₹1.20 million per year; and (iii) grant such other interim relief which the Court may consider fit and proper. This matter is currently pending.

# Criminal Litigations

1. A criminal miscellaneous case dated January 27, 2016, bearing no. CRLMC 909 of 2016 has been filed under Section 482 of the CrPC, by M.P. Chothy ("**Petitioner**") against the order of the Principal Sessions Court, Ernakulam dated October 5, 2015, before the High Court of Kerala ("**High Court**") at Ernakulam against our Company, its Directors and Promoters, Francis K. Paul and John K. Paul and our employees namely, Shamin M., Rafees, Lijo, Goldi, Sandeep N.S. and the State of Kerala. Pursuant to this case, the Petitioner has alleged and accused the Directors and the other respondents of cheating and dishonestly inducing the Petitioner to sell the Petitioner's car to our Company, in lieu of a new car which was allegedly never delivered to the Petitioner. Subsequently, the Petitioner filed a private complaint which was dismissed by the Court of the Sessions Judge, Ernakulam citing that the dispute is of a civil nature.

Aggrieved by it, the Petitioner filed a revision petition before the Principal Sessions Court, Ernakulam which was again dismissed. Pursuant to this criminal miscellaneous case, the Petitioner has *inter alia* prayed before the High Court, to direct our Company's Directors and Promoters, John K. Paul and Francis K. Paul to pay a sum of ₹1.36 million along with 9.00% interest per annum from August 20, 2013 till the date of payment. The matter is currently pending.

- 2. A final report charge sheet (in FIR no. 68 of 2019) dated March 17, 2019 ("Charge Sheet") has been filed with the Vellathooval police station based on the complaint received by Ambily ("Complainant") before the Judicial First Class Magistrate Court, Adimali against officials of our Company and others ("Accused"). Pursuant to the Charge Sheet, the Complainant has alleged the accused of *inter alia* house trespassing, criminal intimidation, voluntary causing hurt under Sections 451, 506(1), 294(b), 323 and 34 of IPC. The matter is currently pending.
- 3. An FIR bearing number 339/2019 was registered by the Cheranallooor Police Station regarding a death of a security guard of our Company. Pursuant to this, a final charge sheet report dated September 30, 2020 ("Final Report") was filed by the Cheranallooor Police Station before the Judicial First Class Magistrate Court IX, Ernakulam wherein one of our Promoters, John.K.Paul was named as an alleged accused under Sections 304A and 34 of IPC and Regulation 12 and 39 of the Central Electricity Authority Regulation. In terms of the Final Report, our Company has been accused of having an unauthorised electrical connection to the cabin of the security guard of our Company. Further, it has been alleged that while attempting to repair the broken wiring of the electrical connection, the security guard of our Company was electrocuted to death. While our Company has not been named as an accused to the final report, the alleged incident took place on the premises taken on rent by our Company. The matter is currently pending.
- 4. A complaint dated September 30, 2021 ("Complaint") has been filed by N. Vijayan ("Complainant") before the Judicial First Class Magistrate Court-I, Thiruvananthapuram against certain sales officer of our Company ("Accused"). In terms of the Complaint, it was alleged that the Accused cheated the Complainant by removing the original inbuilt music system from the car purchased by the Complainant and replacing it with a new music system in lieu of charging the additional amount from the Complainant and thereby causing an unlawful gain. The Karamana Police has registered an FIR no. 1549/2021 dated November 5, 2021 against the Accused under Sections 34 and 420 of the IPC on the grounds that the Accused committed cheating. The matter is currently pending.
- 5. An FIR bearing number 1923/2023 was registered by Palarivattom Police Station under Sections 34, 383, 403, 415, 418, 420, 463, 464 and 468 of the IPC against Naveen Philip, our Managing Director, one of the employees of our Company and others (collectively, the "Accused"). In terms of the FIR, it was alleged that the Accused despite of soliciting the sale of a new car to the complainant, forged the documents and transferred the registration of the vehicle in name of one of the accused and thereby cheated the complainant by misappropriating his assets. The matter is currently pending.
- 6. For details in relation to the Crl. MC 1678 of 2018 filed by Remya G. Krishnan before the High Court of Kerala, see "-Litigations filed by our Company Criminal litigations" on page 344.

Actions taken by Regulatory and Statutory Authorities

Except as disclosed below, as of the date of this Draft Red Herring Prospectus, there are no pending actions by regulatory and statutory authorities against our Company:

- 1. The Insurance Inspector, pursuant to its regular inspection of our factory at Kannur, had noted that an amount of ₹0.51 million was recorded under the head 'incentive paid' which was not taken for reckoning the ESI contribution for the year 2001-2002 equivalent to ₹0.03 million for which a demand was made ("Demand"). Disputing the Demand, our Company filed IC 35/2009 before the Employees' Insurance Court, Alappuzha pursuant to which the court held that (i) 'incentives' constitute wages under Section 2(22) of the Employees' State Insurance Act, 1948 and contribution is payable on the same; and (ii) excess amount paid to the ESI Corporation by way of contribution in respect of employees is to be refunded as prescribed under Regulation 40 of Employees' State Insurance (General) Regulations, 1950 ("Order"). Aggrieved by the Order, an insurance appeal bearing number 7 of 2013 dated January 19, 2013 has been filed by the Regional Director, ESI Corporation & another before the High Court of Kerala, Ernakulam against our Company. This matter is currently pending.
- 2. An insurance appeal bearing number 52 of 2010 dated June 28, 2010 has been filed by our Company before the High Court of Kerala, Ernakulam ("**High Court**"), against the Regional Director, Employees' State Insurance Corporation ("**ESIC**"). The ESIC had issued a C18 notice, directing our Company to pay contribution of ₹0.79 million for employee insurance for the incentive paid to the employees. Subsequently, our Company challenged the said notice by filing I.C. 116 of 2005 before the EIC, Alappuzha ("**ESI Court**"). The ESI Court, pursuant to a judgement dated January 7, 2010 held that the incentive paid to the employees on a monthly basis would constitute wages under Section 2(22) of the Employees State Insurance Act, 1948. Our Company has preferred an appeal before the High Court of, challenging the order passed by ESIC Court. The insurance appeal is currently pending.
- 3. An application bearing number M.C.P 12 of 2014 dated July 15, 2014 ("Application") has been filed by the Assistant Labour Officer, Vatakkara ("ALO Vatakkara"), before the Court of the Authority Appointed under the Minimum Wages Act, 1948, Kozhikode against our Company and one of our Promoters, Francis K. Paul. Pursuant to the

Application, the ALO Vatakkara has directed our Company to pay a sum of ₹0.23 million for allegedly not complying with the provisions of the Minimum Wages Act, 1948 ("Act") in relation to payment of wages to our employees at a rate which is less than the minimum rate of wages as prescribed under the Act. Subsequently, the Deputy Labour Commissioner, Kozhikode, pursuant to its order dated August 17, 2023 ("Order") held that the employees of our Company are entitled to receive the minimum wage arrears of ₹0.23 million and directed our Company to deposit such amount within 30 days from the date of the Order. The matter is currently pending.

- 4. The High Court of Kerala at Ernakulam ("High Court"), pursuant to a connected judgement (in WA 1651 of 2018) dated January 23, 2020 had decided that Rule 21(A)(2) of the Kerala Minimum Wages Rules, 1958 ("Rules") which mandated payment of wages through electronic mode as *ultra vires* and challenged the amendments made to the Rules by notification dated July 8, 2015 which introduced a procedure by which *inter alia* the payment of wages has been enabled through 'wage payment system' facilitated under the information technology ("Judgement"). Pursuant to this the State of Kerala has filed a special leave petition ("SLP") bearing number 15209 of 2020 challenging the Judgement before the Supreme Court of India *inter alia* on the grounds that (i) the amendments introduced by the State of Kerala in the Rules are in tune with current technological advancement and (ii) government can insist the payment of minimum wages to the employees coming under the scheduled establishments through their bank accounts in order to make proper assessment by the authorities about the payment of minimum wages. Further, our Subsidiaries, namely VMPL, PADL and PMMIL have also been made a party to a similar SLP. The matter is currently pending.
- 5. The Regional Provident Fund Commissioner, Kochi passed an interim order dated March 11, 2015 ("Order I"), wherein it had concluded that our Company had not enrolled all eligible employees under the Employee's Provident Fund Scheme and ordered our Company to remit an amount of ₹7.16 million towards the contribution on the stipend paid to the trainees engaged by our Company. Our Company filed an appeal bearing number 185 of 2019 dated January 20, 2020 ("Appeal") before the Central Government Industrial Tribunal-cum Labour Court, Ernakulam, New Delhi ("CGIT") against the Regional Provident Fund Commissioner, Employees Provident Fund Commissioner, Employees' Provident Fund Organisation challenging the Order I claiming that the amount paid to the trainees are treated as stipend and not wages. The CGIT pursuant to its order dated November 16, 2021 dismissed the Appeal ("Order II"). Subsequently, our Company filed a writ petition dated March 17, 2022 before the High Court of Kerala at Ernakulam praying *inter alia* to issue a writ of certiorari or any other writ or direction quashing Order I and Order II, declare that these orders ate not sustainable under the law and grant an interim relief to stay the operations and implementations of Order I and Order II pending disposal of the writ petition. The matter is currently pending.
- 6. An insurance appeal bearing number 17 of 2013 dated March 23, 2013 has been filed by our Company before the High Court of Kerala, Ernakulum ("**High Court**"), against the Regional Director, Employees State Insurance Corporation ("**ESI**") and another. The Employees Insurance Court ("**Court**") had passed a judgement dated November 8, 2012 in I.C. No. 35 of 2009, and held that the incentives, which our Company had paid to the employees (to boost the Company's sales) would constitute 'wages' in terms of Section 22(2) of the Employees' State Insurance Act, 1948, and hence, our Company is liable to pay extra contribution of ₹0.03 million, on the incentives paid to the employees. Pursuant to this petition, our Company has prayed before the High Court to set aside the judgement passed by the Court in I.C. 35 of 2009. The matter is currently pending.
- 7. A writ petition bearing number 37194 of 2008 dated December 16, 2008 has been filed by our Company against the State of Kerala, the Labour Commissioner, Trivandrum and the Assistant Labour Officer (III Circle), Palakkad ("ALO Palakkad") and others ("Respondents") before the High Court of Kerala ("High Court"). Pursuant to a notice issued by the ALO Palakkad dated February 22, 2008 ("Notice"), our Company was directed to register our Company's employees under the welfare fund scheme constituted under the Kerala Shops and Commercial Establishments Worker's Welfare Fund Act, 2006 ("Act"), which was contrary to the proviso under Section 2(g) of the Act. Subsequently, the provisions of the Act were amended further taking into ambit the establishments covered under the Kerala Welfare Fund Act, 1975 thereby imposing compulsory payment of contribution by our Company under the Act. Pursuant to this writ petition, our Company *inter alia* has challenged that the amendments introduced in the Act as arbitrary, illegal and unreasonable and also violative of Article 14 and 19(1)(g) of the Constitution of India.

In relation to writ petition 37194 of 2008, our Company has also filed a similar writ petition bearing number 10409 of 2008, challenging the Notice. Both the writ petitions, W.P. 37194 of 2008 and W.P. 10409 of 2008 are currently pending. Further, pursuant to an order dated March 27, 2008 the High Court has granted an interim stay in W.P. 10409 of 2008. The matter is currently pending.

8. An appeal bearing number 39 of 2021 dated April 27, 2021 filed by our Company before the Central Government Industrial Tribunal-Cum Court, Ernakulam, against the Regional Provident Fund Commissioner, Employees Provident Fund Organisation, Kaloor, Ernakulam ("**Defendant**") against the order dated March 22, 2021 ("**Order**") passed by the Defendant. The Defendant passed the Order holding that our Company is liable to pay damages under Section 14B of the Employees Provident Funds and Miscellaneous Provisions Act, 1952 for the delayed payment from March 1, 1998 to March 31, 2020 of contribution amounting to ₹0.59 million. Our Company contends that there is no delay on its account and it has paid the required contribution within the time prescribed and there was no deliberate or wilful delay. The matter is currently pending.

- 9. A notice dated March 7, 2019 bearing number MCP 36/2019 ("Notice") has been issued by Assistant Labour Officer, Kozhikode, 2<sup>nd</sup> Circle ("ALO, Kozhikode") to John K. Paul, in his capacity as the owner of scheduled establishment i.e. our Company under the Minimum Wages Act, 1948. Pursuant to an inspection conducted by the ALO, Kozhikode, it was alleged that certain employees of our Company were not paid minimum wages fixed for their category of employment and our Company is liable to pay minimum wages as per the statutory requirement amounting to ₹0.10 million. In terms of the Notice, our Company was directed to pay the difference between the eligible wages and the wages actually paid along with the maximum amount of compensation. Subsequently, the Deputy Labour Commissioner, Kozhikode, pursuant to its order dated August 26, 2023 ("Order") held that the employees of our Company are entitled to receive the minimum wage arrears of ₹0.10 million and directed our Company to deposit such amount within 30 days from the date of the Order. The matter is currently pending.
- 10. An order dated October 3, 2018 bearing MCOP number 170 of 2017 ("Order") has been passed by Kerala State Commission for Minorities, Thiruvananthapuram ("Commission") under Section 12(2) of the Kerala State Commission for Minorities Act, 2014 ("Minorities Act") requiring Shamir Ahamad, erstwhile manager of our Company to furnish certain information/report relating to the complaint filed before the Commission for Minorities. In terms of the Order, the Commission required our Company to provide explanation as to why prosecution shall not be initiated against our Company for alleged offence under Section 176 of the IPC. Our Company, pursuant to the objection filed on November 6, 2018 before the Commission submitted *inter alia* that our Company is not in violation of Section 9 of the Minorities Act and the dispute between the parties in purely civil in nature and is not maintainable before the Commission. The matter is currently pending.

#### *Notices issued to our Company*

- 1. A show cause notice dated July 20, 2022 has been issued by the Environmental Engineer, Kerala State Pollution Control Board ("Kerala SPCB") to our Company for not obtaining consent from the Kerala SPCB for operating the units of our Company and alleged that it is liable for penal action including imposition of environmental compensation for the period of violation and closure of the unit under the applicable provisions of the Water (Prevention and Control of Pollution) Act, 1947, Air (Prevention and Control of Pollution) Act, 1981 and Environment Protection Act, 1986 and thereunder including Hazardous and other Wastes (Management Transboundary Movement) Rules, 2016. In terms of the notice, our Company was directed to show cause as to why an action against the Company shall not be initiated including imposition of environmental compensation and disconnection/ cancellation of license obtained by the unit of our Company. The matter is currently pending.
- 2. A show cause notice dated June 6, 2023 has been issued to one of our Promoters, John K. Paul in his capacity as the managing director of Kuttukaran Group by the Municipal Secretary, Thiruvananthapuram ("Authority") alleging the unauthorised construction by the group without obtaining the permission from Thiruvananthapuram municipality. In terms of the notice, it was directed to demolish the building within 15 days of receipt of the notice and to inform the Authority under Section 406(1) and (2) of the Kerala Municipality Act. The matter is currently pending.
- 3. A notice dated July 22, 2023 has been issued by the District Officer, Ground Water, Wayanad to our Company in relation to the application dated March 24, 2023 submitted by our Company directing it to furnish certain additional documents for the purpose of groundwater research for digging the bore well as a part of infrastructure project. The matter is currently pending.
- 4. A notice dated January 20, 2022 has been issued by the fire and rescue station, Cherthala to our Company alleging that fire and safety equipment are not fully functional in unit operated by our Company. Our Company was directed to install necessary fully functional fire and safety equipment within 15 days of receipt of the notice. The matter is currently pending.
- 5. Two show cause notices, each dated January 24, 2023 ("SCNs") has been issued by the District Environmental Engineer, Tamil Nadu Pollution Control Board ("Tamil Nadu PCB") under Section 25 of the Water (Prevention and Control of Pollution) Act, 1974 ("Water Act") and Section 21 of the Air (Prevention and Control of Pollution) Act, 1981 ("Air Act") to our Company for alleged violation of conditions imposed in consent to operate/ renewal consent order issued to the unit of our Company. In terms of the SCNs, it was alleged that the unit of our Company has not applied for renewal of consent and was operating without obtaining valid consent of the Tamil Nadu PCB in violation of Section 25 of the Water Act and Section 21 of the Air Act which are offences punishable under Section 44 of the Water Act and Section 37 of the Air Act. Our Company was required to show cause as to why penal action for offences under the Water Act and Air Act should not be taken against it and directions should not be issued under Section 33A of the Water Act and Section 31A of the Air Act. Our Company pursuant to its letter dated February 9, 2023 replied to the SCNs inter alia submitting that online applications for renewal of consent under applicable law were timely submitted by our Company but the application was found deleted from the required platform. Our Company requested the Tamil Nadu PCB to allow two months to resubmit the applications along with the prescribed fees. The matter is currently pending.
- 6. A notice dated September 19, 2023 ("Notice") has been issued by the Environmental Engineer, Kerala State Pollution Control Board, District Office-I, Ernakulam ("Kerala SPCB") to our Company. In terms of the Notice, it was alleged that the effluent treatment plant ("ETP") had not been set up by one of the units of our Company ("Unit") and operation of such Unit without ETP is violation of environmental laws and approval of Kerala SPCB. The Kerala SPCB further

directed our Company that ETP should be made functional and the explanation in this regard shall be submitted. Our Company pursuant to its letter dated September 21, 2023 responded to the Notice stating *inter alia* that (i) no water pollution is reported from the Unit; (ii) it will install a new ETP, as per the parameters instructed by the Kerala SPCB and submit a project report; and (iii) it will submit the commissioning report and performance guarantee to the concerned authority. The matter is currently pending.

### Litigations filed by our Company

### Civil Litigations

1. A plaint dated October 20, 2022 ("Plaint") has been filed by our Company against S. Sankar Krishnan ("Defendant") before the High Court of Judicature at Madras (Commercial Division) under Section 6 of the Commercial Courts Act read with Order VII Rule 1 of CPC. In terms of the Plaint, it was alleged that the Defendant committed forgery and cheating with a view to siphoning off the funds from our Company with support of forged cash vouchers. Our Company *inter alia* prayed to direct the Defendant to pay the suit claim of ₹15.00 million and to grant such other relief as the High Court may deem fit and proper. The matter is currently pending.

# Criminal Litigations

- 1. Pursuant to an FIR bearing number 936 of 2015 dated November 1, 2015 registered by the Elamakkara Police Station under Sections 403, 406, 408, 420, 465, 120-B and 34 of the IPC against Remya G. Krishnan and Shilson Thomas, former employees of the Company ("Accused"), for alleged misappropriation of an amount of ₹1.02 million by fabricating forged receipts, mishandling of cash during their time as employees of the Company, a final report charge sheet was filed under 420 and 465 of the IPC, before the Judicial First Class Magistrate Court − II, Aluva. Subsequently, a criminal miscellaneous petition bearing number Crl. M.C. 1678 of 2018-H was also filed by Remya G. Krishnan before the High Court of Kerala ("High Court"), against the State of Kerala and Rajesh A. Nair, an employee of our Company, seeking to quash the pending criminal complaint. The matters are currently pending.
- 2. An FIR bearing number 124 of 2017 dated October 21, 2017 has been registered at the Kadampuza Police Station, Malappuram, by our Company, against Azad ("Accused") under Section 420 of the IPC pursuant to a complaint made our Company to the Kadampuza police station, Malappuram. The Accused was a collection agent of our Company from August 1, 2015 to October 18, 2017 and had allegedly committed fraud and criminal breach of trust by not remitting the insurance policy amount in our Company's account to the tune of ₹0.09 million which the Accused collected from our Company's customers. The matter is currently pending.
- 3. An FIR bearing number 314 of 2018 dated July 4, 2018 has been registered by the Chevayoor Police Station ("**Police**") against certain unknown persons before the Judicial First Class Magistrate I, Kozhikode ("**Court**"), for a theft of a vehicle owned by our Company which was priced at ₹0.33 million. During investigation of the matter, the said vehicle was recovered by the Police and the vehicle has been in their custody since the date of the recovery. Subsequently, our Company has filed a criminal petition bearing no. CMP 2484 of 2019 dated May 14, 2019 before the Court against the Station House Officer, Chevayoor Police Station and the State of Kerala and has prayed before the Court to pass an order to handover the custody of the vehicle to our Company from the Police. The matter is currently pending.
- 4. An FIR bearing number 0147 of 2019 dated February 25, 2019 has been registered by Adimali Police Station, Idukki under Sections 34, 420, 468, 469 and 471 of the IPC against Deepu and Ajith, former employees of the Company ("Accused"), for misappropriating an amount aggregating to ₹0.75 million of our Company which was given to the Accused by the customers of the Company for purchase of cars. A final report charge sheet bearing number 247 of 2019 dated April 2, 2019 was filed against the Accused before the Judicial First Class Magistrate Court, Admiali. The matter is currently pending.
- 5. A police complaint bearing number 1655 of 2015 dated February 21, 2015 has been registered by the Cherthala Police Station ("Police") before the Judicial Magistrate First Class, Cherthala ("Court") against Anoop P.R. ("Accused"). Subsequently, the Police has also registered an FIR bearing number 696/2015 under sections 406, 408 and 420 of the IPC. The Accused has been working with our Company as a sales officer and had allegedly *inter alia* fabricated false bills of our Company and collected a sum of ₹0.75 million from our customers by promising them of new vehicles and providing the customers of our Company with fake vehicle registration numbers and assurances or payment of road tax. The matter is currently pending.
- 6. An FIR bearing number 294 of 2020 dated October 21, 2020 has been registered by the Karipur police station, Malappuram, under Sections 457 and 380 of the IPC, for the alleged theft of the new vehicle which was displayed in the showroom of our Company located at Kulathur Neettaanimal. The vehicle has since been recovered and handed over to Edacherry Police Station The matter is currently pending.
- 7. Our Company filed a criminal miscellaneous petition dated February 2, 2022 before the Judicial First Class Magistrate-I, Vatakara ("Court") against the Sub-Inspector of Police, Edachery Police Station requesting for the interim custody of a Wagonr car. The Court allowed the petition subject to certain conditions *inter alia* including execution of bond of ₹0.30 million with two solvent securities, producing temporary registration certificate, insurance certificate in relation to the vehicle ("Order"). Subsequently, a criminal miscellaneous petition dated March 8, 2022 has been filed by our

Company before the Court to amend certain conditions stipulated in the Order. The Court partly allowed to amend certain conditions of the Order subject to our Company submitting bank guarantee of ₹0.30 million. Our Company submitted the required bank guarantee on April 16, 2022. This matter is currently pending.

- 8. Our Company filed a criminal miscellaneous petition no. 4738/2023 dated June 3, 2023 ("Criminal Miscellaneous Petition") before the Judicial First Class Magistrate, Payyannur against Umesh Kumar Sharma ("Accused"), to direct the police to register an FIR. The Accused as a result of negligently and recklessly driving, hit a pillar which resulted in the damage of vehicles parked in the Company's premises causing damages amounting to ₹0.40 million to the Company. Pursuant to the Criminal Miscellaneous Petition, an FIR bearing number 540 of 2023 dated June 6, 2023 has been registered with the Pariyaram Medical College Police Station under Section 279 of the IPC. This matter is currently pending.
- 9. Our Company filed a criminal miscellaneous petition no. 4204 of 2013 dated June 5, 2013 ("Criminal Miscellaneous Petition") before the Judicial First Class Magistrate, Ranni against Anil K.O ("Accused"). The Accused was an employee of the Company and had allegedly misappropriated funds amounting ₹0.44 million of our Company which was given to the Accused by the customers of the Company for purchase of cars. Pursuant to the Criminal Miscellaneous Petition, an FIR bearing number 769/2013 dated July 29, 2013 has been registered with the Ranny Police Station under Sections 405,406,409 and 420 of the IPC. The matter is currently pending.
- 10. An FIR bearing number 1759/2022 dated November 15, 2022 was registered with the Gandhi Nagar Police Station against Vipin Panicker under Section 380 of the IPC alleging, *inter alia*, the theft of certain accessories from one of our Company's stores. This matter is currently pending.
- 11. A police complaint dated June 13, 2023 was submitted by our Company to the office of the Commissioner of Police, Chennai against D. Sankar Krishnan ("Accused") alleging, *inter alia*, cheating, fraud and forgery by the Accused in the creation of cash vouchers to defraud and make wrongful gains against the Company. This matter is currently pending.

There are nine cases filed by our Company pending before various forums for alleged violation of Section 138 of NI Act for recovery of amounts due to our Company for which cheques issued in favour of our Company by our customers/debtors have been dishonoured. The total pecuniary value involved in all these matters aggregates to ₹2.86 million.

## Litigation involving our Subsidiaries

## Litigations filed against our Subsidiaries

Civil Litigations

# **PAWL**

- 1. A complaint bearing number 259 of 2018 ("Complaint") has been filed by Rajesh Shanbagh and N Ravindranath Kamath ("Complainants") before the Karnataka State Consumer Commission, Bengaluru ("Commission") against PAWL and others (collectively, the "Defendants"). Pursuant to the Complaint, the Complainants alleged the Defendants of unfair trade practice and deficiency of services while carrying out the services of the car. The Complainants have also prayed before the Commission *inter alia* to direct the Defendants to pay a sum of ₹8.38 million as compensation towards alleged deficiency of service and causing hardship to the Complainant. The matter is currently pending.
- 2. A complaint bearing number CC 129 of 2016 ("Complaint") has been filed by Vishwas Enterprises and Anand B. Doddamani ("Complainants") before the Karnataka State Consumer Disputes Redressal Commission, Bengaluru ("Commission") against PAWL and Jaguar Land Rover India Limited ("Defendants"). Pursuant to the Complaint, the Complainants have alleged the Defendants of selling a defective car, having defects *inter alia* with the air conditioning system and the brake pads of the car. The Complainants have also prayed before the Commission to direct the Defendants to pay a sum of ₹10.00 million as compensation (along with a future interest of 24%). By a notice dated July 13, 2016, the Commission asked the Defendants to appear or in person or through authorised agent for producing evidences (both oral and documentary). Pursuant to this, PAWL has also filed a written statement before the Commission stating *inter alia* that such Complaint is a vague and has been filed with a malafide intention. The matter is currently pending.
- 3. A complaint bearing number CC 136 of 2020 ("Complaint") has been filed by Tanisujan Infra Private Limited (represented by its managing director) ("Complainant") before the District Consumer Disputes Redressal Commission at Mysuru ("Commission") against PAWL and another ("Defendant"). Pursuant to the Complaint, the Complainant has alleged the Defendants of selling a defective car and of unfair trade practice & deficiency of services leading to malfunctioning of the vehicle. The Complainants have also prayed before the Commission to direct the Defendants to pay a sum of ₹7.34 million as compensation. Subsequently, PAWL has also filed a written statement before the Commission refuting all the allegations made by the Complainant, against PAWL. The matter is currently pending.

- 4. Two claim petitions bearing MVC No. 4266/2019 and MVC No. 4267/2019 ("Claims") have been filed by Sandhya Sagar and others (collectively, the "Complainant") against PAWL and others (collectively, the "Respondents") before the Motor Accident Claims Tribunal, Bangalore ("MACT") claiming compensation for loss of future income by considering the dependency of the Complainant towards the income of the deceased and for the injuries suffered by her in a road traffic accident, respectively. Pursuant to the Claims, Presiding Officer of MACT vide its orders, each dated October 21, 2021 ("Orders") awarded a compensation of ₹7.24 million and ₹11.50 million, respectively. Subsequently, the Complainant filed memorandum of miscellaneous first appeals bearing no. 4012/2022 and 4574/2022 in MVC No. 4266/2019; and (ii) 4008/2022 and 4578/2022 in MVC No. 4267/2019 before the High Court of Karnataka at Bangalore ("Court") under Section 173(1) of the Motor Vehicles Act, 1988, against the Respondents. Pursuant to memorandum of miscellaneous first appeals, the Complainant challenged the Orders and *inter alia* prayed before the Court for enhancement of compensations granted in such Orders. The matter is currently pending.
- 5. A consumer complaint no. 5 of 2023 has been filed by Abhay Yalloji Mense ("Complainat") before the Goa State Consumer Disputes Redressal Commission ("Commission") against PAWL and others ("Respondents") alleging unfair trade practice of selling a damaged automobile, having inherent manifacturing decet and gross deficiency in service by Respondents. Pursuant to the Complaint, the Complainant prays before the Commission *inter alia* to direct the Respondents to refund an amount of (i) ₹3.59 million together with interest at 12% per annum until realisation of such amount; and (ii) ₹9.61 million towards refund value of the automobile. The matter is currently pending.

### **PMMIL**

1. A memorandum of writ petition dated November 9, 2017 bearing WP(C) No. 36521 of 2017 ("Petition") has been filed by Sheela & another ("Petitioners") before the High Court of Kerala at Ernakulam ("Court") against PMMIL & others (collectively, the "Respondents") challenging the proceedings taken by two of the Respondents under the Securitisation and Reconstruction of Financial Assets and Enforcement of Security Interest Act, 2002 ("SARFAESI Act") against the property of the Petitioners ("Scheduled Property"). In terms of the Petition, after the property was leased to PMMIL, the State Bank of India ("SBI"), one of the Respondents, passed a notice ("Notice") in the Scheduled Property stating that it is in the possession of the SBI under Section 13(4) of the SARFAESI Act and that trespassers will be prosecuted. PMMIL filed an appeal bearing S.A. No. 55/16 before the Debts Recovery Tribunal against the SBI which was dismissed pursuant to the tribunal's order dated September 11, 2017. Subsequently, SBI along with one of the Respondents filed a counter affidavit dated October 20, 2017 contending that one of the Respondents had availed loans from the SBI and that mortgage was created on the Scheduled Property as the loan was classified as non-performing asset. The Petitioners, pursuant to the Petition prayed before the Court inter alia to (i) issue a writ of certiorari or other writ quashing the Notice; and (ii) issue a writ declaring that the SBI have no right to proceed against the Scheduled Property. The matter is currently pending.

Criminal Litigations

#### **KCPL**

1. An FIR no. 0604/2023 dated May 19, 2023 has been filed against KCPL under Sections 406 and 420 of the IPC on the grounds alleging that KCPL cheated and defrauded with an intention to make wrongful gain by concealing the fact that buyer of an electric scooter is entitled to receive an incentive amount from Central Government. Further, it was alleged that KCPL misappropriated the amount including the incentive received from the Central Government and has wilfully cheated and defrauded the complainant. The matter is currently pending.

Actions taken by Regulatory and Statutory Authorities

## **PMMIL**

1. For details in relation to SLP bearing number SLP (C) 13331-13345 of 2020, see, "-Litigation involving our Company – Litigations filed against our Company – Actions taken by Regulatory and Statutory Authorities" on page 341.

# **PADL**

1. For details in relation to SLP bearing number SLP (C) 13462-13471 of 2020, see, "-Litigation involving our Company – Litigations filed against our Company – Actions taken by Regulatory and Statutory Authorities" on page 341.

## **VMPL**

- 1. For details in relation to SLP bearing number SLP (C) 12583 of 2020, see, "-Litigation involving our Company Litigations filed against our Company Actions taken by Regulatory and Statutory Authorities" on page 341.
- 2. A complaint dated November 8, 2019 ("Complaint") filed before the District Labour Officer Pattanamthitta by Somarajan ("Complainant") against one of our Promoters, Naveen Philip and VMPL, alleging *inter alia* wrongful termination of his employment with VMPL and has also alleged that the Complainant was dismissed without giving the provident fund and gratuity, which was due to the Complainant. Further, pursuant to an order passed by the Labour and Skills (A) Department, Thiruvananthapuram dated May 7, 2021, the Complaint has been transferred to the Labour

Court, Kollam. The case is numbered as ID 36/2021 and VMPL has entered appearance through advocate and case posted for workman to file claim statement. The matter is currently pending.

Notices issued to our Subsidiaries

#### **PAWL**

1. An order dated October 14, 2022 has been issued to PAWL by Assistant Director of Factories, Division 12, Bengaluru ("Assistant Director") under Section 40(1) of the Factories Act, 1948, pursuant to the inspection conducted by the Assistant Director subsequent to the electrocution accident that took place in factory premises. In terms of the Order, the Assistant Director directed Francis K. Paul, occupier of the factory premises and others to ensure *inter alia* the following in relation to electrical wiring system (i) validation of all the overload relays in the electrical distribution boards; (ii) checking the entire electrical system for loose writing, leakage current and taking necessary steps to eliminate the same; and (iii) installation of boards of fixed ratings so as to prevent electrocution. PADL pursuant to its letter dated October 27, 2022 submitted required clarifications to the Assistant Director *inter alia* including (i) validation of all the overload relays in the electrical distribution boards; (ii) examination of entire electricity system; and (iii) confirmation on installation of boards of fixed ratings. This matter is currently pending.

### **VMPL**

- 1. A complaint dated August 12, 2020 ("Complaint") has been filed by James Tom ("Complainant") before the Office of the District Labour Officer, Kottayam ("DLO"). Pursuant to the Complaint, the Complainant has alleged unlawful termination of his employment from VMPL. Subsequently, the director of VMPL has also received a notice bearing number 1658/2020, in relation to the Complaint. Further, pursuant to the letter dated February 3, 2021 addressed to the DLO, VMPL has stated that the matter has been mutually concluded and the settlement amount agreed between the Complainant and VMPL has been transferred to the Complainant's account. Subsequently, VMPL has not received any further notice from the DLO. This matter is currently pending.
- 2. A notice dated September 27, 2017 bearing reference number OLK3-3771/17 ("Notice") has been received by our Subsidiary, VMPL from the Thrissur Municipal Corporation ("Corporation"), in relation to the regularisation of constructions under the Kerala Municipality Act, 1994, as amended ("Act"). Pursuant to the Notice, the Corporation treated the construction as unauthorised and demanded an annual property tax of ₹1.28 million. The notice was issued to ascertain if any set back violations are there in the building which were constructed for Honda showroom and service centre ("Construction"), taken on rent by VMPL. The vigilance wing of the Corporation had found that there was a violation under the Act in relation to the Construction and the same was reported to be restructured and rectified. VMPL presented before the Corporation that rectification has been undertaken as instructed by them. Subsequently, VMPL has not received any further notice from the Corporation.

# Litigations filed by our Subsidiaries

Civil Litigations

### **PAWL**

1. A complaint bearing number CC 145 of 2015 ("Complaint") has been filed by PAWL before the Karnataka State Consumer Disputes Redressal Commission ("Commission"), Bengaluru against Escon Elevators Private Limited ("Defendant"). PAWL had purchases automobile lifts for its service station from the Defendant alongside PAWL also had a lift maintenance contract with the Defendants. Pursuant to the Complaint, PAWL has alleged that the automobile lift is defective and suffered frequent breakdowns and the Defendants had failed to provide prompt and speedy service. Due to this, PAWL claimed that they were unable to perform timely delivery of customer vehicles and hence had to shift their service unit to a separate premises. Resultingly, in pursuance to the costs and losses that occurred to PAWL, it claimed a total compensation of ₹9.69 million. The matter is currently pending.

#### **PMMIL**

1. PMMIL had filed an application before the Debts Recovery Tribunal – 2, Kerala at Ernakulam ("**DRT Ernakulam**") against the State Bank of India ("**Bank**"), St. Anthony's Cars Private Limited ("**Anthony's Cars**"), amongst others. PMMIL had entered into a lease agreement for a property located in Kilikoloor village in Kollam Taluk ("**Property**"), for its showroom and service centres. Subsequently, the Bank, pursuant to a notice dated July 20, 2016 informed PMMIL that the property is in its possession under the SARFESI Act and requested PMMIL to vacate the Property, due to a default by Anthony's Cars. Pursuant to an order dated September 11, 2017 ("**Order**"), the DRT ordered that PMMIL has no right over the Property without the permission and conjunction of the Bank. Subsequently, PMMIL has filed an appeal before the High Court of Kerala at Ernakulam challenging the aforesaid Order and has prayed *inter alia* to set aside the Order and pass an order allowing the reliefs sought in the application made before the DRT Ernakulam.

#### **PMMIL**

- 1. An FIR bearing no. 0529 of 2018 dated March 16, 2018 has been registered by the Kollam Police Station before the Chief Judicial Magistrate, Kollam, against Sanu Kuruvila Samuel ("Accused") for offences under Sections 406, 408, 465, 468, 471, 420 of the IPC. The Accused was working with PMMIL from July 2017 to February 2018 and had allegedly committed misappropriation of funds amounting to ₹0.54 million with the fraudulent motive to make illegal profit and unlawful loss to the PMMIL. Furthermore, the Accused had also (i) created fraudulent invoices; (ii) sold spare parts belonging to PMMIL and did not remit the cash for sale to PMMIL; and (iii) committed theft of cash. Subsequently, a final report charge sheet dated April 30, 2018 was filed against the Accused before the Chief Judicial Magistrate Court, Kollam. The matter is currently pending.
- 2. A complaint bearing no. 445/18/PTN/P-26 dated July 11, 2018 has been filed by PMMIL, before Sub Inspector of Police, Thrikkakara Police Station, requesting investigation, against Geevarghese ("Accused"). In terms of the Complaint, the Accused was working as sales executive at PMMIL and had committed misappropriation of fund worth ₹0.09 million by the way of collecting cash from customers and not remitting it to PMMIL. The matter is currently pending.
- 3. The Mancherry Police Station has registered an FIR no. 1003/2022 dated November 8, 2022 filed by PMMIL against Nidheeshkuruppu, a former employee of PMMIL ("Accused") under Sections 381, 408, 420 and 468 of IPC on the grounds that the Accused misappropriated the funds given by the customers to repair and the funds from sale of spare parts. In terms of the FIR, it was alleged that the Accused misappropriated funds amounting to ₹0.42 million in order to mesne profits with the intention to cheat PMMIL. The matter is currently pending.
- 4. The Arroor Police Station has registered an FIR no. 0316/2023 dated April 27, 2023 filed by PMMIL against an unknow person ("Accused") under Sections 457 and 380 of the IPC on the grounds that the Accused *inter alia* stole a vehicle and four jack stand thereby causing a loss to an extent of ₹0.22 million. The matter is currently pending.
- 5. A complaint dated January 12, 2023 has been filed by PMMIL before the Inspector of Police (Crime), Manjambakkam, Chennai against two former employees of PMMIL ("Accused"), on the grounds that the Accused conspired together to and committed an act of theft, misappropriation and committed an act of criminal breach of trust by stealing the spare parts aggregating to ₹2.30 million. Subsequently, PMMIL filed a criminal miscellaneous petition no. 26/2023 dated January 13, 2023 against the Accused before the MM Colony Police Station, Redhills for alleged theft of more than 200 spare parts belonging to PMMIL. The matter is currently pending.

There are 13 cases filed by PMMIL pending before various forums for alleged violation of Section 138 of NI Act for recovery of amounts due to PMMIL for which cheques issued in favour of PMMIL by the debtors of PMMIL have been dishonoured. The total pecuniary value involved in all these matters aggregates to ₹0.81 million.

# **PADL**

1. A complaint dated February 22, 2023 has been filed by PADL before the Judicial First Class Magistrate Court, I, Aluva against Shiju CN, a former employee of PADL ("Accused") on the grounds that the Accused with the intention to cause illegal loss to PADL and for earning illegal gain to himself, dishonestly misappropriated and manipulated the temporary receipts books by misutilising the billing system of PADL. In terms of the complaint, the acts of the Accused amounts to an offence punishable under Sections 403, 406, 409, 420, 477A, 427, 500 and 381 of the IPC. Consequently, an FIR no. 430/2023 dated February 23, 2023 was registered by the Kalamasserry Police Station. The matter is currently pending.

PADL has filed three cases for alleged violation of Section 138 of NI Act, for recovery of amounts due to PADL for recovery of amounts due to PADL for which cheques issued in favour of PADL by the debtors of PADL have been dishonoured. The total pecuniary value involved in all these matters is ₹0.29 million.

## **VMPL**

1. A complaint bearing number CMP 8085 of 2015 ("**Petition**") has been filed by VMPL, before the Judicial First Class Magistrate Court, Changanassery ("**Court**") against Raaji ("**Accused**"). Pursuant to the Petition, VMPL has *inter alia* accused the Accused of cheating and misappropriating funds of VMPL, and not giving the documents to the customers of VMPL against the payment that the customers of VMPL had made to purchase insurance, thereby causing a loss of ₹0.84 million to VMPL. The Chingavanam Police Station, Changanassery has also prepared an FIR no. 2609/2015 dated November 11, 2015 under Sections 406, 408, 417, 418, 420 and 380 of the IPC. The matter is currently pending.

VMPL has filed one case for alleged violation of Section 138 of NI Act, for recovery of amounts due to VMPL for which cheques issued in favour of VMPL by the debtors of VMPL have been dishonoured. The total pecuniary value involved in this matter is  $\ge 0.03$  million.

Actions taken against Regulatory and Statutory Authorities

### **VMPL**

1. VMPL has filed a writ petition number W.P.(C) No. 5118 of 2022 dated January 21, 2022 against the State of Kerala and others ("**Defendants**") at the High Court of Kerala wherein it was prayed, *inter alia*, to strike down the Kerala Shops and Commercial Establishment Workers Welfare Fund Act, 2008, as amended by the Kerala Shops and Commercial Establishment Workers Welfare Fund (Amendment) Act 2008 (the "**Amendment Act**"), on the grounds that the Amendment Act was illegal, arbitrary and unconstitutional. This matter is currently pending.

## **Litigation involving our Promoters**

# Litigations filed against our Promoters

## Civil Litigation

- 1. An appeal bearing number MFA (Forest) No. 18 of 2018 has been filed by the State of Kerala and the Custodian of Ecologically Fragile Lands (Chief Conservator of Forests) ("Appellants") before the High Court of Kerala at Ernakulam ("High Court") against Popular Estates (represented by one of our Promoters, John K. Paul). The Ecologically Fragile Lands Tribunal, Kozhikode ("Tribunal") had passed an order ("Order") against the Appellants in OA no. 7 of 2016 and decided that the 260.60 hectares of land ("Disputed Land") is not ecologically fragile land but a plantation one and the Disputed Land is not vested with the Government as per the provisions of the Kerala Forest (Vesting And Management Of Ecologically Fragile Lands) Act, 2003. The Applicants have challenged the said order before the High Court through MFA (Forest) no. 18 of 2013. Pursuant to this appeal the Appellants have prayed before the High Court to set aside the Order since the Tribunal failed to acknowledge that the Disputed Land is a large piece of fragile ecological and sensitive land and such land should be vested with the Government. The matter is currently pending.
- 2. For details in relation to suit bearing number 38 of 2022, see, "- *Litigation involving our Company Litigations filed against our Company Civil litigations*" on page 340.

### Criminal Litigation

- 1. A criminal miscellaneous case under Section 482 of the CrPC, bearing no. CRLMC 909 of 2016 has been filed by M.P. Chothy ("**Petitioner**") before the High Court of Kerala at Ernakulam against our Company's Directors and Promoters, Francis K. Paul and John K. Paul and our employees namely, Shamin M., Rafees, Lijo, Goldi, Sandeep N.S. and the State of Kerala. For further details see, "— *Litigations involving our Company Litigations filed against our Company Criminal Litigation*" on page 340.
- 2. A final report dated September 30, 2020 in FIR bearing number 339 of 2019 has been filed by Rajesh before the Judicial First Class Magistrate Court IX, Ernakulam against one of our Promoters, John K. Paul and another. For details see "-Litigations involving our Company Litigations filed against our Company Criminal Litigations" on page 340.
- 3. An FIR bearing number 1923/2023 was registered by Palarivattom Police Station under Sections 34, 383, 403, 415, 418, 420, 463, 464 and 468 of the IPC against Naveen Philip, our Managing Director, one of the employees of our Company and others. For details see "-Litigations involving our Company Litigations filed against our Company Criminal Litigations" on page 340.

### Actions taken by Regulatory and Statutory Authorities

- 1. An application has been filed by the Assistant Labour Officer, Vatakkara, against our Company, one of our Promoters, Francis K. Paul, our Company and others before the Court of the Authority Appointed under the Minimum Wages Act, 1948, Kozhikode. For details, see "Outstanding Litigation and Material Developments Litigations filed against our Company Actions taken by Regulatory and Statutory Authorities" on page 341.
- 2. A notice dated March 7, 2019 bearing number MCP 36/2019 has been issued by Assistant Labour Officer, Kozhikode, 2<sup>nd</sup> Circle to John K. Paul, in his capacity as the owner of scheduled establishment i.e. our Company under the Minimum Wages Act, 1948. For details, see "Outstanding Litigation and Material Developments Litigations filed against our Company Actions taken by Regulatory and Statutory Authorities" on page 341.

# Notices issued to our Promoters

1. Three notices dated June 21, 2021 ("Notices") has been issued by the RoC, Ministry of Corporate Affairs, Government of India to one of our Promoters, John Paul, for alleged violation of (i) Section 295(1)(c) read with 295(4) of the Companies Act, 1956 (referred as section 185 of the Companies Act, 2013); (ii) Section 186(7) of the Companies Act, 2013; (iii) Section 292(1)(e) read with Section 294(4) of the Companies Act, 1956 (referred as Section 179 of the Companies Act, 2013) ("Applicable Provisions") by Kerala Chamber of Commerce Industry ("KCCI"). Pursuant to the Notices, it is alleged that Applicable Provisions were violated by KCCI while granting an interest free advance of ₹22.18 million to India Middle East Broadcasting Network Private Limited, when John Paul was a director of KCCI.

- Replies to all the three show cause notices have been submitted by John K. Paul on September 9, 2021 and acknowledged by the ROC. No further proceedings is reported from the ROC.
- 2. For details in relation to notice dated June 6, 2023 issued by the Municipal Secretary, Thiruvananthapuram to one of our Promoters, John K. Paul, see "- *Litigations involving our Company Litigations filed against our Company Notices issued to our Company*" on page 343.
- 3. For details in relation to the notice dated September 27, 2017 bearing reference number OLK3-3771/17 issued to one our Promoters, Naveen Phillip, "Outstanding Litigation and Material Developments Litigations filed against our Subsidiaries Notices issued to our Subsidiaries VMPL" on page 347.

# Litigation involving our Directors

### Litigations filed against our Directors

#### Civil Litigation

- 1. An appeal bearing number MFA (Forest) No. 18 of 2018 has been filed by the State of Kerala and the Custodian of Ecologically Fragile Lands (Chief Conservator of Forests) before the High Court of Kerala at Ernakulam against Popular Estates (represented by one of our Promoters, John K. Paul). For further details, see "- Litigations involving our Promoters Litigations filed against our Promoters Civil litigations" on page 349.
- 3. For details in relation to suit bearing number 38 of 2022, see, "-Litigation involving our Company Litigations filed against our Company Civil litigations" on page 340.

# Criminal Litigation

- 1. A criminal miscellaneous case under Section 482 of the CrPC, bearing no. CRLMC 909 of 2016 has been filed by M.P. Chothy ("**Petitioner**") before the High Court of Kerala at Ernakulam against our Company's Directors and Promoters, Francis K. Paul and John K. Paul and our employees namely, Shamin M., Rafees, Lijo, Goldi, Sandeep N.S. and the State of Kerala. For further details see, "— *Litigations involving our Company Litigations filed against our Company Criminal Litigation*" on page 340.
- 2. A final report dated September 30, 2020 in FIR bearing number 339 of 2019 has been filed by Rajesh before the Judicial First Class Magistrate Court IX, Ernakulam against one of our Promoters, John K. Paul and another. For details see "-Litigations involving our Company Litigations filed against our Company Criminal Litigations" on page 340.
- 3. An FIR bearing number 1923/2023 was registered by Palarivattom Police Station under Sections 34, 383, 403, 415, 418, 420, 463, 464 and 468 of the IPC against Naveen Philip, our Managing Director, one of the employees of our Company and others. For details see "-Litigations involving our Company Litigations filed against our Company Criminal Litigations" on page 340.

# Actions taken by Regulatory and Statutory Authorities

- 1. An application has been filed by the Assistant Labour Officer, Vatakkara, against our Company, one of our Promoters, Francis K. Paul before the Court of the Authority Appointed under the Minimum Wages Act, 1948, Kozhikode. For details, see "Outstanding Litigation and Material Developments Litigations filed against our Company Actions taken by Regulatory and Statutory Authorities" on page 341.
- 2. A notice dated March 7, 2019 bearing number MCP 36/2019 has been issued by Assistant Labour Officer, Kozhikode, 2<sup>nd</sup> Circle to John K. Paul, in his capacity as the owner of scheduled establishment i.e. our Company under the Minimum Wages Act, 1948. For details, see "Outstanding Litigation and Material Developments Litigations filed against our Company Actions taken by Regulatory and Statutory Authorities" on page 341.

### Notices issued to our Directors

- 1. For details in relation to the three notices dated June 21, 2021 issued by the RoC, Ministry of Corporate Affairs, Government of India to one of our Directors, John Paul, see "-Litigations involving our Promoters Litigation filed against our Promoters Notices issued to our Promoters" on page 349.
- 2. For details in relation to notice dated June 6, 2023 issued by the Municipal Secretary, Thiruvananthapuram to one of our Directors, John K. Paul, see "- *Litigations involving our Company Litigations filed against our Company Notices issued to our Company*" on page 343.
- 3. For details in relation to the notice dated September 27, 2017 bearing reference number OLK3-3771/17 issued our Managing Director, Naveen Phillip, "Outstanding Litigation and Material Developments Litigations filed against our Subsidiaries Notices issued to our Subsidiaries VMPL" on page 347.

#### Claims related to direct and indirect taxes

Except as disclosed below, there are no claims related to direct and indirect taxes, involving our Company, Subsidiaries, Directors and Promoters.

Nature of case	Number of cases	<b>Amount involved (in ₹ million)</b>
Company		
Direct Tax	10	4.09
Indirect Tax	62	177.04
Subsidiaries		
Direct Tax	11	11.77
Indirect Tax	48*	746.04
Directors		
Direct Tax	Nil	Nil
Indirect Tax	Nil	Nil
Promoters		
Direct Tax	Nil	Nil
Indirect Tax	Nil	Nil

Includes three material cases involving PMMIL where writ petition has been filed and pending before the concerned High Court

Material tax matters

### **PMMIL**

- 1. An order dated July 23, 2015 ("Order") has been passed by the Assistant Commissioner, Special Circle-I, Commercial Taxes, Ernakulam *inter alia* stating that PMMIL had allegedly conceded interstate stock transfer worth ₹1,529 million, however such stock transfers were stated as nil in the annual return filed by PMMIL. Hence, PMMIL is liable to pay tax on such amount conceded. A writ petition bearing no. 24476 of 2015 has been filed by PMMIL before the High Court of Kerala at Ernakulam ("High Court") against the Order *inter alia* challenging that the Order passed for reopening of assessment has been initiated beyond the time limit prescribed under Section 25(1) of the Kerala Value Added Tax Act, 2003. The matter is currently pending.
- 2. An order March 27, 2017 has been issued by the Assistant Commissioner, Commercial Taxes, Special Circle-I, Ernakulam to PMMIL alleging certain discrepancies in the annual return filed against the annual statements for the assessment year 2009-10 and raised a demand of ₹30.42 million ("Order"). PMMIL has filed a writ petition bearing number 20737 of 2017 before the High Court of Kerala at Ernakulam against the Order *inter alia* challenging that the Order passed for reopening of assessment has been initiated beyond the time limit prescribed under Section 25(1) of the Kerala Value Added Tax Act, 2003. The matter is currently pending.
- 3. An order dated December 26, 2016 ("Order") has been issued by the Assistant Commissioner, Commercial Taxes, Special Circle I, Ernakulam ("Assistant Commissioner") against PMMIL. Pursuant to the Order, the Assistant Commissioner has alleged certain irregularities found in the annual returns filed by PMMIL, *inter alia*, (i) amount against 'warranty and free services' worth ₹65.90 million which was shown in the audited accounts of PMMIL was not included in the return filed; (ii) conversion of security deposits into penalty worth ₹0.07 million etc. Pursuant to the Order, PMMIL has been demanded to pay a sum of ₹41.36 million. Aggrieved by the Order, PMMIL has filed a writ petition bearing number 5356 of 2017 before the High Court of Kerala at Ernakulam. The matter is currently pending.

# **Outstanding dues to Creditors**

In terms of the Materiality Policy, creditors of our Company to whom an amount exceeding 5.00% of the total consolidated trade payables as of March 31, 2023, based on the Restated Financial Information of our Company was outstanding, were considered 'material' creditors. Our total trade payables as of March 31, 2023, was ₹907.74 million and accordingly, creditors to whom outstanding dues as of March 31, 2023, exceed ₹45.39 million have been considered as material creditors for the purposes of disclosure in this Draft Red Herring Prospectus. Details of outstanding dues towards our material creditors are available on the website of our Company at https://www.popularmaruti.com/investor-relations/governance/material-creditors/.

Based on the Materiality Policy, details of outstanding dues owed as of March 31, 2023 by our Company, on a consolidated basis are set out below:

Type of creditors	Number of Creditors	Amount (in ₹ million)
Dues to micro, small and medium enterprises	141	31.25
Dues to material creditors	2	275.84
Dues to other creditors	2,985	600.65
Total	3,128	907.74

As of March 31, 2023, there are two material creditors to whom our Company owes an aggregate amount of ₹275.84 million.

#### **Material Developments**

Except as disclosed in this Draft Red Herring Prospectus, there have not arisen, since the date of the last financial information disclosed in this Draft Red Herring Prospectus, any circumstances which materially and adversely affect, or are likely to affect, our operations, our profitability taken as a whole or the value of our consolidated assets or our ability to pay our liabilities within the next 12 months. For further details, see "Management's Discussion and Analysis of Financial Condition and Results of Operations – Significant Developments after March 31, 2023" on page 335.

#### GOVERNMENT AND OTHER APPROVALS

We have set out below an indicative list of approvals obtained by our Company and Material Subsidiaries which are considered material and necessary for the purpose of undertaking its business activities. In view of these key approvals, our Company and Material Subsidiaries can undertake this Offer and its business activities. In addition, certain of our key approvals may expire in the ordinary course of business and our Company and our Material Subsidiaries will make applications to the appropriate authorities for renewal of such key approvals, as necessary. For details in connection with the regulatory and legal framework within which we operate, see "Key Regulations and Policies" on page 188.

# I. Incorporation details

- Certificate of incorporation dated July 5, 1983 issued by the Registrar of Companies to our Company, in the name of Popular Vehicles and Services Limited.
- Fresh certificate of incorporation dated March 24, 2015 issued by the Registrar of Companies to our Company consequent upon conversion to a private limited company in the name of Popular Vehicles and Services Private Limited.
- Fresh certificate of incorporation dated July 10, 2018 issued by the Registrar of Companies to our Company consequent upon conversion to a public limited company in the name of Popular Vehicles and Services Limited.
- Our Company was allotted a corporate identity number U50102KL1983PLC003741.
- For incorporation details of our Subsidiaries, see "History and Certain Corporate Matters Our Subsidiaries" on page 198.

# II. Approvals in relation to the Offer

For details regarding the approvals and authorisations obtained by our Company in relation to the Offer, see "Other Regulatory and Statutory Disclosures - Authority for the Offer" on page 356.

### III. Labour related approvals

We have obtained registrations under various employee and labour related laws including the Employees' Provident Funds and Miscellaneous Provisions Act, 1952, the Employees State Insurance Act, 1948.

# IV. Key approvals in relation to our Company and Material Subsidiaries

## Tax Related Approvals

We are required to obtain registration under various national tax laws and state specific tax laws such as the Income Tax Act, 1961, Central Goods and Services Tax Act, 2017, Kerala Goods and Services Tax Act, 2017, Tamil Nadu Goods and Services Tax Act, 2017, Karnataka Goods and Services Act, 2017 as applicable. We have obtained the material licenses and approvals from the appropriate regulatory and governing authorities in relation to such tax laws.

### Key approvals obtained for business operations

(i) Approvals in relation to our sales operations:

In respect of the corporate offices, showrooms, sales outlets and booking offices, pre-owned vehicle showrooms and outlets, authorised service centres, retail outlets, and warehouses of our Company and respective Subsidiaries, we are required to obtain and maintain certain registrations and licenses such as certificate of registration for shops and establishments and corporation license under the provisions of relevant legislations of Kerala, Tamil Nadu, Karnataka, and Maharashtra, as applicable. We have obtained all material registrations and licenses in relation to our sales operations. Certain registrations, and licenses, may have lapsed in their normal course and we have either made applications to the appropriate authorities for renewal of such registrations, and/or licenses or are in the process of making such applications. The details for material approvals applied for but not received and material approvals and renewals required and to be applied for, are as mentioned below:

(a) Material approvals and renewals applied for but not received:

Sr. No.	Location	Approval			
Company (Arena showrooms)					
1.	Kottayam	Panchayath/municipal/corporation License			
2.	Kannur	Panchayath/municipal/corporation License			
Compan	Company (Maruti Suzuki pre-owned vehicle showrooms)				
1.	Ernakulam	Panchayath/municipal/corporation license			

Sr. No.	Location	Approval			
2.	Kottayam	Panchayath/municipal/corporation license			
3.	Calicut	Panchayath/municipal/corporation license			
4.	Kattappana	Shops & establishments license			
5.	Palakkad	Panchayath/municipal/corporation license			
Compan	y (Nexa showrooms)				
1.	Cochin	Panchayath/municipal/corporation license			
2.	Alappuzha	Shops & establishments license			
Compan	y (SPC booking offices (Arena))				
1.	Thaliparamba	Panchayath/municipal/corporation license			
2.	Irinjalakuda	Panchayath/municipal/corporation license			
Compan	Company (SPC E-outlets (Arena))				
1.	Chalakkudy, Thrissur	Panchayath/municipal/corporation license			
Compan	Company (Maruti true value outlets)				
1.	Kattappana	Panchayath/municipal/corporation license			
2	Palakkad	Panchayath/municipal/corporation license			
PADL (r	etail outlet)				
1.	Kattappana	Shops & establishments license			
<b>PMMIL</b>	PMMIL (showrooms)				
1.	Ashoknagar, Chennai	Panchayath/municipal/corporation license			
2.	Ernakulam	Panchayath/municipal/corporation license			

## (b) Material approvals and renewals required and to be applied:

Sr. No	Location	Approval		
Company (Arena showrooms)				
1.	Annanagar	Shops & establishments license and panchayath/		
		municipal/ corporation license		

# (ii) Approvals in relation to our service centres:

In respect of the service centres of our Company and Subsidiaries, we are required to obtain and maintain certain permits, registrations, approvals and licenses under the provisions of relevant legislations of Kerala, Tamil Nadu, Karnataka and Maharashtra as applicable, including, *inter alia*, factory licenses, pollution consents and panchayath/municipal/corporation licenses. Further, a few of our service centres are required to obtain legal metrology certificate, clearances from the electrical inspectorate for installation and supply of electricity, relevant consents from the PCBs as well as fire NOCs from the relevant fire services department. Except as stated below, we have obtained all material permits, registrations, approvals and licenses in relation to our service centres and body shops. Certain permits, registrations, approvals and licenses, may have lapsed in their normal course and we have either made applications to the appropriate authorities for renewal of such permits, registrations, approvals and/or licenses or are in the process of making such applications. The details for material approvals and renewals applied for but not received and material approvals and renewals required and to be applied for, are as mentioned below:

# (a) Material approvals and renewals applied for but not received:

Sr. No.	Location	Approval			
Compan	Company (Arena services)				
1.	Calicut	Consent from pollution control board			
2.	Elamakkara	Panchayath/municipal/corporation license and consent from pollution control board			
3.	Vanagaram	Consent from pollution control board			
4.	Ernakulam (North), Kerala	Panchayath/municipal/corporation license and consent from pollution control board			
Compan	Company (Nexa services)				
1.	Porur	Panchayath/municipal/corporation license			
2.	Thrissur, Aranattukara	Panchayath/municipal/corporation license			
<b>PMMIL</b>	PMMIL (commercial vehicles)				
1.	Manjambakkam	Panchayath/municipal/corporation license			
<b>VMPL</b>	VMPL				
1.	Kottayam	Consent from pollution control board			
2.	Thiruvalla	Panchayath/municipal/corporation license			
3.	Thrissur	Panchayath/municipal/corporation license			

### (b) Material approvals and renewals yet to be applied for:

Sr. No.	Location	Approval			
Company (Arena services)					
1.	Keelkkatil Consent from pollution control board				
2.	Thrissur	Panchayath/municipal/corporation license			
3.	Kottayam	Panchayath/municipal/corporation license			
VMPL					
1.	Thrissur	Panchayath/municipal/corporation license			

# (iii) Approvals in relation to our driving schools:

In respect of our driving schools, we are required to obtain and maintain certain permits, registrations, approvals and licenses under the provisions of relevant legislations of Kerala including, *inter alia*, regional transport office driving school license and corporation licenses. Except as stated below, we have obtained all material permits, registrations, approvals and licenses in relation to our driving schools. Certain permits, registrations, approvals and licenses, may have lapsed in their normal course and we have either made applications to the appropriate authorities for renewal of such permits, registrations, approvals and/or licenses or are in the process of making such applications. The details for material approvals applied for but not received are as mentioned below:

(a) Material approvals expired and renewals required and to be applied for:

Sr. No.	Location	Approval		
Company (Maruti driving school)				
1.	Elamkulam	Panchayath/municipal/corporation license		
2.	Kottayam	Panchayath/municipal/corporation license		

# V. Intellectual property

Our Company has registered our "Popular Vehicles and Services" logo as a trademark. For information in relation to our Intellectual Property, please see "Our Business – Intellectual Property" on page 184.

#### OTHER REGULATORY AND STATUTORY DISCLOSURES

## **Authority for the Offer**

Our Board has approved the Offer including the Fresh Issue pursuant to resolutions passed at its meeting held on August 14, 2023 and August 31, 2023 and our Shareholders have approved the Offer pursuant to resolutions dated August 21, 2023 and September 8, 2023 in terms of Section 62(1)(c) of the Companies Act, 2013. Further, our Board has taken on record the approval for the Offer for Sale by the Selling Shareholder pursuant to its resolutions dated August 14, 2023 and September 28, 2023. This Draft Red Herring Prospectus has been approved by our Board and our IPO Committee pursuant to their resolutions passed on September 28, 2023 and September 29, 2023, respectively.

# Authorisation by the Selling Shareholder

The Selling Shareholder has confirmed and authorized its participation in the Offer for Sale in relation to the Offered Shares, as set out below:

Name of the Selling Shareholder	Aggregate amount of Offer for Sale (₹	Number of Equity Shares offered in the Offer for	Date of board resolution/	Date of consent letter		
	million)	Sale	authorization			
Selling Shareholder						
BanyanTree	Up to [●]	Up to 14,275,401	September 22, 2023	September 28, 2023		

The Selling Shareholder confirms that the Equity Shares offered by it as part of the Offer for Sale have been held in compliance with Regulation 8 of the SEBI ICDR Regulations. For details, see "*The Offer*" on page 55.

## **In-principle Listing Approvals**

Our Company has received in-principle approvals from BSE and NSE for the listing of the Equity Shares pursuant to their letters dated [•] and [•], respectively

# Prohibition by SEBI or other Governmental Authorities

Our Company, Promoters, members of the Promoter Group, Directors, persons in control of our Company are not prohibited from accessing the capital market or debarred from buying, selling or dealing in securities under any order or direction passed by SEBI or any securities market regulator in any other jurisdiction or any other authority/court.

None of the companies with which our Promoters and Directors are associated with as promoters, directors or persons in control have been debarred from accessing capital markets under any order or direction passed by SEBI or any other authorities.

None of our Directors are associated with securities market related business, in any manner and there have been no outstanding actions initiated by SEBI against our Directors in the five years preceding the date of this Draft Red Herring Prospectus.

Our Company, Promoters or Directors have not been declared as wilful defaulters by any bank or financial institution or consortium thereof in accordance with the guidelines on wilful defaulters issued by the RBI.

Our Promoters or Directors have not been declared as fugitive economic offenders under section 12 of the Fugitive Economic Offenders Act, 2018.

The Selling Shareholder confirms that it has not been prohibited from accessing the capital market or debarred from buying, selling or dealing in securities under any order or direction passed by SEBI or any securities market regulator in any other jurisdiction or any other authority/court. Further, there have not been any regulatory actions initiated against the Selling Shareholder by SEBI, RBI or any overseas regulator.

### Confirmation in relation to RBI Circular dated July 1, 2016

Neither our Company, nor any of our Promoters or Directors have been declared as fraudulent borrowers by the lending banks or financial institution or consortium, in terms of the Master Directions on Frauds – Classification and Reporting by commercial banks and select FIs dated July 1, 2016, as amended, issued by the Reserve Bank of India.

### Confirmation under Companies (Significant Beneficial Owners) Rules, 2018

Our Company, Promoters, members of the Promoter Group, and the Selling Shareholder confirm that they are in compliance with the Companies (Significant Beneficial Owners) Rules, 2018, to the extent applicable, as on the date of this Draft Red Herring Prospectus.

### Eligibility for the Offer

Our Company is eligible for the Offer in accordance with the eligibility criteria provided in Regulation 6(1) of the SEBI ICDR Regulations, and is in compliance with the conditions specified therein in the following manner:

- Our Company has net tangible assets of at least ₹30 million, calculated on a restated and consolidated basis, in each of the preceding three full years (of 12 months each)(i.e., Financial Years ended March 31, 2023, March 31, 2022 and March 31, 2021), of which not more than 50% are held in monetary assets;
- Our Company has an average operating profit of at least ₹150 million, calculated on a restated and consolidated basis, during the preceding three years (of 12 months each), with operating profit in each of these preceding three years;
- Our Company has a Net worth of at least ₹10 million in each of the preceding three full years (of 12 months each), calculated on a restated and consolidated basis; and
- Our Company has not changed its name in the last one year prior to the date of this Draft Red Herring Prospectus.

Our Company's operating profit, Net worth, net tangible assets and monetary assets derived from the Restated Financial Information included in this Draft Red Herring Prospectus as at, and for the last three Financial Years ended March 31, 2023, March 31, 2022 and March 31, 2021, are set forth below:

Derived from our Restated Financial Information:

(₹ in million, unless otherwise stated)

			1 /	
S.	Particulars	FY 2023	FY 2022	FY 2021
No.				
A.	Net tangible assets, as restated and consolidated (1)	3,130.27	2,748.01	2,398.35
B.	Monetary assets, as restated and consolidated (2)	281.60	203.52	594.00
C.	Monetary assets, as restated and consolidated as a % of net tangible	9.00%	7.41%	24.77%
	assets, as restated and consolidated (B/A)			
D.	Net worth <sup>(3)</sup>	3,430.44	2,798.86	2,460.02
E.	Operating profit for the year ended, as restated and consolidated (4)	1,377.75	910.86	766.35

#### Notes

- Net tangible assets, as restated and consolidated basis, mean the sum of all net assets of the Company on a restated and consolidated basis excluding intangible assets as defined in Indian Accounting Standard 38 and goodwill, of which not more than fifty per cent are held in monetary assets
- 2. Monetary assets, as restated and consolidated = Cash on hand + cheques on hand + balance with banks + balance with banks held as margin money, on restated basis.
- 3. Net worth of the Company, as restated and consolidated, has been defined as the aggregate value of the paid-up share capital and all reserves created out of the profits and securities premium account and debit or credit balance of profit and loss account, after deducting the aggregate value of the accumulated losses, deferred expenditure and miscellaneous expenditure not written off, as per the audited balance sheet, but does not include reserves created out of revaluation of assets, write-back of depreciation and amalgamation.
- 4. Restated and consolidated operating profit has been calculated as restated and consolidated net profit before tax excluding other income and finance cost each on a restated and consolidated basis

The status of compliance of our Company with the conditions as specified under Regulations 5 and 7(1) of the SEBI ICDR Regulations are as follows:

- (i) Our Company, our Promoters, members of the Promoter Group, the Selling Shareholder and our Directors are not debarred from accessing the capital markets by SEBI;
- (ii) The companies with which our Promoters or our Directors are associated as a promoter or director are not debarred from accessing the capital markets by SEBI;
- (iii) Neither our Company, nor our Promoters, or Directors is a wilful defaulter (as defined in the SEBI ICDR Regulations);
- (iv) None of our Directors has been declared as a fugitive economic offender under Section 12 of the Fugitive Economic Offenders Act, 2018;
- (v) There are no outstanding convertible securities of our Company or any other right which would entitle any person with any option to receive Equity Shares of our Company as on the date of filing of this Draft Red Herring Prospectus;
- (vi) Our Company along with Registrar to the Offer has entered into tripartite agreements dated August 14, 2018 and August 24, 2018 with NSDL and CDSL, respectively, for dematerialization of the Equity Shares.
- (vii) The Equity Shares of our Company held by the Promoters are in the dematerialised form;
- (viii) Further, in accordance with Regulation 49(1) of the SEBI ICDR Regulations, our Company shall ensure that the number of Allottees under the Offer shall be not less than 1,000, failing which, the entire application money will be refunded forthwith; and
- (ix) All the Equity Shares are fully paid-up and there are no partly paid-up Equity Shares as on the date of filing of this Draft Red Herring Prospectus.

### DISCLAIMER CLAUSE OF SEBI

IT IS TO BE DISTINCTLY UNDERSTOOD THAT SUBMISSION OF THIS DRAFT RED HERRING PROSPECTUS TO SECURITIES AND EXCHANGE BOARD OF INDIA ("SEBI") SHOULD NOT, IN ANY WAY, BE DEEMED OR CONSTRUED THAT THE SAME HAS BEEN CLEARED OR APPROVED BY SEBI. SEBI DOES NOT TAKE ANY RESPONSIBILITY EITHER FOR THE FINANCIAL SOUNDNESS OF ANY SCHEME OR THE PROJECT FOR WHICH THE OFFER IS PROPOSED TO BE MADE OR FOR THE CORRECTNESS OF THE STATEMENTS MADE OR OPINIONS EXPRESSED IN THIS DRAFT RED HERRING PROSPECTUS. THE BOOK RUNNING LEAD MANAGERS, BEING ICICI SECURITIES LIMITED, CENTRUM CAPITAL LIMITED AND NUVAMA WEALTH MANAGEMENT LIMITED (FORMERLY EDELWEISS SECURITIES LIMITED), HAVE CERTIFIED THAT THE DISCLOSURES MADE IN THIS DRAFT RED HERRING PROSPECTUS ARE GENERALLY ADEQUATE AND ARE IN CONFORMITY WITH THE SEBI ICDR REGULATIONS. THIS REQUIREMENT IS TO FACILITATE INVESTORS TO TAKE AN INFORMED DECISION FOR MAKING AN INVESTMENT IN THE PROPOSED OFFER.

IT SHOULD ALSO BE CLEARLY UNDERSTOOD THAT WHILE THE COMPANY IS PRIMARILY RESPONSIBLE FOR THE CORRECTNESS, ADEQUACY AND DISCLOSURE OF ALL RELEVANT INFORMATION IN THIS DRAFT RED HERRING PROSPECTUS, AND EACH SELLING SHAREHOLDER IS, SEVERALLY AND NOT JOINTLY, WILL BE RESPONSIBLE ONLY FOR THE STATEMENTS SPECIFICALLY CONFIRMED OR UNDERTAKEN BY IT IN THIS DRAFT RED HERRING PROSPECTUS IN RELATION TO ITSELF FOR ITS RESPECTIVE PORTION OF THE OFFERED SHARES, THE BRLMS ARE EXPECTED TO EXERCISE DUE DILIGENCE TO ENSURE THAT THE COMPANY DISCHARGES ITS RESPONSIBILITIES ADEQUATELY IN THIS BEHALF AND TOWARDS THIS PURPOSE, THE BRLMS HAVE FURNISHED TO SEBI, A DUE DILIGENCE CERTIFICATE DATED SEPTEMBER 28, 2023 IN THE FORMAT PRESCRIBED UNDER SCHEDULE V(FORM A) OF THE SEBI ICDR REGULATIONS.

THE FILING OF THIS DRAFT RED HERRING PROSPECTUS DOES NOT, HOWEVER, ABSOLVE THE COMPANY FROM ANY LIABILITIES UNDER THE COMPANIES ACT, 2013, OR FROM THE REQUIREMENT OF OBTAINING SUCH STATUTORY AND/OR OTHER CLEARANCES AS MAY BE REQUIRED FOR THE PURPOSE OF THE OFFER. SEBI FURTHER RESERVES THE RIGHT TO TAKE UP AT ANY POINT OF TIME, WITH THE BRLMS, ANY IRREGULARITIES OR LAPSES IN THIS DRAFT RED HERRING PROSPECTUS.

All legal requirements pertaining to the Offer will be complied with at the time of filing of the Red Herring Prospectus with the Registrar of Companies in terms of Section 32 of the Companies Act, 2013. All legal requirements pertaining to the Offer will be complied with at the time of filing of the Prospectus with the Registrar of Companies in terms of sections 26, 32, 33(1) and 33(2) of the Companies Act, 2013.

## Disclaimer from our Company, our Directors, the Selling Shareholder and BRLMs

Our Company, the Selling Shareholder, our Directors and the BRLMs accept no responsibility for statements made otherwise than in this Draft Red Herring Prospectus or in the advertisements or any other material issued by or at our instance and anyone placing reliance on any other source of information, including our Company's website www.popularmaruti.com, or the respective websites of our Promoters or any affiliate of our Company would be doing so at his or her own risk.

The BRLMs accept no responsibility, save to the limited extent as provided in the Offer Agreement, and as will be provided for in the Underwriting Agreement.

All information shall be made available by our Company, Selling Shareholder and the BRLMs to the Bidders and the public at large and no selective or additional information would be made available for a section of the investors in any manner whatsoever, including at road show presentations, in research or sales reports, at the Bidding Centres or elsewhere.

Bidders will be required to confirm and will be deemed to have represented to our Company, the Selling Shareholder, the Underwriters and their respective directors, officers, agents, affiliates, and representatives that they are eligible under all applicable laws, rules, regulations, guidelines and approvals to acquire the Equity Shares and will not issue, sell, pledge, or transfer the Equity Shares to any person who is not eligible under any applicable laws, rules, regulations, guidelines and approvals to acquire the Equity Shares. Our Company, the Selling Shareholder, the Underwriters and their respective directors, officers, agents, affiliates, and representatives accept no responsibility or liability for advising any investor on whether such investor is eligible to acquire the Equity Shares.

The BRLMs and their respective associates and affiliates in their capacity as principals or agents may engage in transactions with, and perform services for, our Company, its subsidiaries, our Promoters, members of the Promoter Group, the Selling Shareholder, and their affiliates or associates or third parties in the ordinary course of business and have engaged, or may in the future engage, in commercial banking and investment banking transactions with our Company, Promoters, the Selling Shareholder, and their respective affiliates or associates or third parties, for which they have received, and may in the future receive, compensation.

### Disclaimer in respect of Jurisdiction

The Offer is being made in India to persons resident in India (who are competent to contract under the Indian Contract Act, 1872, as amended, including Indian nationals resident in India, HUFs, companies, other corporate bodies and societies registered under the applicable laws in India and authorised to invest in shares, domestic Mutual Funds, Indian financial institutions, commercial banks, regional rural banks, co-operative banks (subject to RBI permission), or trusts under applicable trust law and who are authorised under their constitution to hold and invest in equity shares, multilateral and bilateral development financial institutions, state industrial development corporations, insurance companies registered with IRDAI, provident funds (subject to applicable law) and pension funds, National Investment Fund, insurance funds set up and managed by army, navy or air force of Union of India, insurance funds set up and managed by the Department of Posts, Government of India, systemically important NBFCs registered with the RBI) and permitted Non-Residents including FPIs and Eligible NRIs and AIFs that they are eligible under all applicable laws and regulations to purchase the Equity Shares. This Draft Red Herring Prospectus does not constitute an offer to sell or an invitation to subscribe to Equity Shares offered hereby, in any jurisdiction to any person to whom it is unlawful to make an offer or invitation in such jurisdiction. Any person into whose possession this Draft Red Herring Prospectus comes is required to inform himself or herself about, and to observe, any such restrictions. Any dispute arising out of the Offer will be subject to the jurisdiction of appropriate court(s) in Mumbai only. This Draft Red Herring Prospectus does not constitute an invitation to subscribe to or purchase the Equity Shares in the Offer in any jurisdiction, including India. Invitations to subscribe to or purchase the Equity Shares in the Offer will be made only pursuant to the Red Herring Prospectus if the recipient is in India or the preliminary offering memorandum for the Offer, which comprises the Red Herring Prospectus and the preliminary international wrap for the Offer, if the recipient is outside India.

No action has been, or will be, taken to permit a public offering in any jurisdiction where action would be required for that purpose, except that this Draft Red Herring Prospectus has been filed with SEBI for its observations. Accordingly, the Equity Shares represented hereby may not be offered or sold, directly or indirectly, and this Draft Red Herring Prospectus may not be distributed, in any jurisdiction, except in accordance with the legal requirements applicable in such jurisdiction. Neither the delivery of this Draft Red Herring Prospectus nor any offer or sale hereunder shall, under any circumstances, create any implication that there has been no change in the affairs of our Company or the Selling Shareholder since the date hereof or that the information contained herein is correct as of any time subsequent to this date.

No person outside India is eligible to Bid for Equity Shares in the Offer unless that person has received the preliminary offering memorandum for the Offer, which contains the selling restrictions for the Offer outside India.

### **Eligibility and Transfer Restrictions**

The Equity Shares offered in the Offer have not been and will not be registered under the U.S. Securities Act or any state securities laws in the United States, and unless so registered, may not be offered or sold within the United States, except pursuant to an exemption from, or in a transaction not subject to, the registration requirements of the U.S. Securities Act and in accordance with any applicable U.S. state securities laws. Accordingly, the Equity Shares are being offered and sold outside the United States in 'offshore transactions' in compliance with Regulation S under the U.S. Securities Act and the applicable laws of the jurisdictions where such offers and sales are made.

The Equity Shares have not been and will not be registered, listed or otherwise qualified in any other jurisdiction outside India and may not be offered or sold, and Bids may not be made by persons in any such jurisdiction, except in compliance with the applicable laws of such jurisdiction.

### **Disclaimer Clause of BSE**

As required, a copy of this Draft Red Herring Prospectus will be submitted to BSE. The disclaimer clause as intimated by BSE to our Company, post scrutiny of this Draft Red Herring Prospectus, shall be included in the Red Herring Prospectus and the Prospectus prior to the RoC filing.

### **Disclaimer Clause of NSE**

As required, a copy of this Draft Red Herring Prospectus will be submitted to NSE. The disclaimer clause as intimated by NSE to our Company, post scrutiny of this Draft Red Herring Prospectus, shall be included in the Red Herring Prospectus and the Prospectus prior to the RoC filing.

#### Listing

The Equity Shares proposed to be Allotted through the Red Herring Prospectus and the Prospectus are proposed to be listed on BSE and NSE. Applications will be made to the Stock Exchanges for obtaining permission for listing and trading of the Equity Shares. [•] shall be the Designated Stock Exchange with which the Basis of Allotment will be finalised.

If the permission to deal in and for an official quotation of the Equity Shares is not granted by the Stock Exchanges, our Company shall forthwith repay, without interest, all monies received from the applicants in pursuance of the Red Herring Prospectus in accordance with applicable law. Our Company shall ensure that all steps for the completion of the necessary formalities for listing and commencement of trading of Equity Shares at the Stock Exchanges are taken within three Working Days from the Bid/ Offer Closing Date or such period as may be prescribed by SEBI. The Selling Shareholder, confirms that it

shall extend reasonable support and co-operation (to the extent of its portion of the Offered Shares) as required by law for the completion of the necessary formalities for listing and commencement of trading of the Equity Shares on the Stock Exchanges within three Working Days from the Bid/Offer Closing Date, or within such other period as may be prescribed.

If our Company does not allot Equity Shares pursuant to the Offer within such timeline as prescribed by SEBI, it shall repay without interest all monies received from Bidders, failing which interest shall be due to be paid to the Bidders at the rate of 15% per annum for the delayed period in accordance with applicable law.

#### **Consents**

Consents in writing of the Selling Shareholder, our Directors, our Company Secretary and Compliance Officer, Legal Counsel to the Company, Bankers to our Company, the BRLMs, Registrar to the Offer, CRISIL, Statutory Auditors and Independent Chartered Accountant, have been obtained, and such consents have not been withdrawn as of the date of this Draft Red Herring Prospectus. Further, consents in writing of the Syndicate Members, Escrow Collection Bank(s)/Refund Bank(s)/ Public Offer Account/ Sponsor Banks, Monitoring Agency to act in their respective capacities, will be obtained and filed along with a copy of the Red Herring Prospectus with the RoC as required under the Companies Act, 2013. All such consents shall not be withdrawn up to the time of the delivery of the Red Herring Prospectus for filing with the RoC.

### **Expert to the Offer**

Except as stated below, our Company has not obtained any expert opinions:

Our Company has received written consent dated September 28, 2023 from B S R & Associates LLP, Chartered Accountants, to include their name as required under Section 26(1) of the Companies Act, 2013 read with SEBI ICDR Regulations, in this Draft Red Herring Prospectus and as an "expert" as defined under Section 2(38) of the Companies Act, 2013 to the extent and in their capacity as our Statutory Auditors, and in respect of their (i) examination report, dated September 28, 2023 on our Restated Financial Information; and (ii) their report dated September 28, 2023 on the statement of special tax benefits in this Draft Red Herring Prospectus. Such consent has not been withdrawn as on the date of this Draft Red Herring Prospectus. However, the term "expert" shall not be construed to mean an "expert" as defined under the U.S. Securities Act.

Our Company has received written consent dated September 28, 2023 from R.G.N. Price & Co., Chartered Accountants, to include their name as required under Section 26(1) of the Companies Act, 2013 read with the SEBI ICDR Regulations, in this Draft Red Herring Prospectus and as an "expert" as defined under Section 2(38) of the Companies Act, 2013 to the extent and in their capacity as our Independent Chartered Accountants, and in respect of their reports, including the examination report dated September 28, 2023 on the Pro Forma Financial Information and certificates/letters included in this Draft Red Herring Prospectus and such consent has not been withdrawn as on the date of this Draft Red Herring Prospectus. However, the term "expert" shall not be construed to mean an "expert" as defined under the U.S. Securities Act.

### Particulars regarding capital issues by our Company and subsidiaries or associate entities during the last five years

Other than as disclosed in "Capital Structure" on page 71, our Company has not made any capital issues during the five years preceding the date of this Draft Red Herring Prospectus.

Our Company does not have any listed subsidiary or a listed associate entity.

## Particulars regarding public or rights issues by our Company during the last five years

Our Company has not undertaken any rights issue (as defined under the SEBI ICDR Regulations) in the five years preceding the date of this Draft Red Herring Prospectus. Further, our Company has not undertaken any public issue in the last five years preceding the date of this Draft Red Herring Prospectus.

### Commission and Brokerage paid on previous issues of the Equity Shares in the last five years

Since this is the initial public offering of the Equity Shares, no sum has been paid or has been payable as commission or brokerage for subscribing to or procuring or agreeing to procure subscription for any of the Equity Shares for the last five years by our Company.

# Performance vis-à-vis objects - Public/ rights issue of our Company

Our Company has not undertaken any public issue in the five years preceding the date of this Draft Red Herring Prospectus. Other than as disclosed in "*Capital Structure*" on page 71, our Company has not undertaken any rights issue (as defined under SEBI ICDR Regulations) in the five years preceding the date of this Draft Red Herring Prospectus.

### Performance vis-à-vis objects - Public/ rights issue of the listed subsidiaries/listed Promoter of our Company

None of our Subsidiaries or Promoters are listed on any stock exchange.

## Price information of past issues handled by the BRLMs

#### 1) I-Sec

1. Price information of past issues (during current Financial Year and two Financial Years preceding the current Financial Year) handled by I-Sec

Sr.	Issue name	Issue size	<b>Issue price</b> (₹)	Listing date	Opening price	+/- % change in closing	+/- % change in closing	+/- % change in closing
No.		(₹ million)			on listing date		price, [+/- % change in	price, [+/- % change in
					( <b>in</b> ₹)	closing benchmark]- 30th	closing benchmark]- 90th	closing benchmark]- 180th
						calendar days from listing	calendar days from listing	calendar days from listing
1.	Fusion Micro Finance Limited^^	11,039.93	368.00	November 15, 2022	359.50	+9.86%,[+1.40%]	+12.84%,[-2.97%]	+25.52%,[-0.48%]
2.	Five Star Business Finance Limited^^	15,885.12	474.00	November 21, 2022	468.80	+29.72%,[+1.24%]	+19.20%,[-1.19%]	+11.72%,[+0.24%]
3.	Archean Chemical Industries Limited^^	14,623.05	407.00	November 21, 2022	450.00	+25.42%,[+1.24%]	+56.87%,[-1.19%]	+32.68%, [+0.24%]
4.	Landmark Cars Limited^	5,520.00	506.00(1)	December 23, 2022	471.30	+22.83%,[+1.30%]	+1.16%,[-2.72%]	+35.06%,[+5.82%]
5.	KFIN Technologies Limited^^	15,000.00	366.00	December 29, 2022	367.00	-13.55%,[-3.22%]	-24.56%,[-6.81%]	-4.48%,[+2.75%]
6.	Utkarsh Small Finance Bank Limited^^	5,000.00	25.00	July 21, 2023	40.00	+92.80%,[-2.20%]	NA*	NA*
7.	SBFC Finance Limited^^	10,250.00	57.00(2)	August 16, 2023	82.00	+51.75%, [+3.28%]	NA*	NA*
8.	Jupiter Lifeline Hospitals Limited^^	8,690.76	735.00	September 18, 2023	973.00	NA*	NA*	NA*
9.	Zaggle Prepaid Ocean Services	5,633.77	164.00	September 22, 2023	164.00	NA*	NA*	NA*
	Limited^^							
10.	Signatureglobal (India) Limited^^	7,300.00	385.00	September 27, 2023	444.00	NA*	NA*	NA*

<sup>\*</sup> Data not available

- (1) Discount of Rs. 48 per equity share offered to eligible employees. All calculations are based on Issue Price of Rs. 506.00 per equity share.
- (2) Discount of Rs. 2 per equity share offered to eligible employees. All calculations are based on Issue Price of Rs. 57.00 per equity share.
- 2. Summary statement of price information of past issues handled by I-Sec

Financial Year	Total no. of IPOs	Total funds raised (₹ in million)	Nos. of IPOs trading at discount on as on 30th calendar days from listing date		Nos. of IPOs trading at premium on as on 30th calendar days from listing date			Nos. of IPOs trading at discount as on 180th calendar days from listing date			Nos. of IPOs trading at premium as on 180th calendar days from listing date			
			Over 50%	Between 25%-50%		Over 50%	Between 25%-50%		Over 50%	Between 25%-50%		Over 50%	Between 25%-50%	Less than 25%
2023-24*	5	36,874.53	-	-	-	2	ı	-	-	-	-	-	-	-
2022-23	9	2,95,341.82	-	1	3	-	3	2	-	1	1	-	5	2
2021-22	26	7,43,520.19	-	3	6	6	4	7	3	4	5	5	4	5

<sup>\*</sup> This data covers issues up to YTD

#### Notes:

- 1. Data is sourced either from www.nseindia.com or www.bseindia.com, as per the designated stock exchange disclosed by the respective issuer company.
- 2. Similarly, benchmark index considered is "NIFTY 50" where NSE is the designated stock exchange and "S&P BSE SENSEX" where BSE is the designated stock exchange, as disclosed by the respective issuer company.
- 3. 30th, 90th, 180th calendar day from listed day have been taken as listing day plus 29, 89 and 179 calendar days, except wherever 30th, 90th, 180th calendar day is a holiday, in which case we have considered the closing data of the previous trading day.

<sup>^</sup> BSE as designated stock exchange

<sup>&</sup>quot; NSE as designated stock exchange

### 2) Nuvama

1. Price information of past issues handled by Nuvama\*\*\*

Sr.	Issue name	Issue size	Issue price	Listing date	Opening	+/- % change in closing	+/- % change in closing	+/- % change in closing
No.		(₹ million)	(₹)		price on	price, [+/- % change in	price, [+/- % change in	price, [+/- % change in
					listing date	closing benchmark]- 30th	closing benchmark]- 90 <sup>th</sup>	closing benchmark]- 180 <sup>th</sup>
					(in ₹)	calendar days from listing	calendar days from listing	calendar days from listing
1.	Sai Silks (Kalamandir) Limited	12,009.98	222.00	September 27, 2023	230.10	NA	NA	NA
2.	Jupiter Life Line Hospitals Limited	8,690.76	735.00	September 18, 2023	973.00	NA	NA	NA
3.	TVS Supply Chain Solutions Limited	8,800.00	197.00	August 23, 2023	207.05	8.71% [1.53% ]	NA	NA
4.	Inox Green Energy Services Limited	7400.00	65.00	November 23, 2022	60.50	-30.77% [-1.11%]	-32.77% [-1.33%]	-26.85% [0.36%]
5.	Five Star Business Finance Limited	15934.49	474.00	November 21, 2022	468.80	29.72% [1.24%]	19.20% [-1.19%]	11.72% [0.24%]
6.	DCX Systems Limited	5000.00	207.00	November 11, 2022	286.25	17.10% [0.63%]	-12.56% [-1.83%]	-12.32% [-0.05%]
7.	Vedant Fashions Limited	31,491.95	866.00	February 16, 2022	935.00	3.99% [-0.20%]	14.53% [-8.54%]	37.67% [2.17%]
8.	MedPlus Health Services Limited	13,982.95	796.00 <sup>@</sup>	December 23, 2021	1,015.00	53.22% [3.00%]	23.06% [1.18%]	-6.55% [-9.98%]
9.	Tarsons Products Limited	10,234.74	662.00\$	November 26, 2021	700.00	-4.16% [0.03%]	-4.46% [0.22%]	0.20% [-5.35%]
10.	S. J. S. Enterprises Limited	8,000.00	542.00	November 15, 2021	542.00	-24.99% [-4.33%]	-29.33% [-4.06%]	-30.67% [-12.85%]

Source: www.nseindia.com and www.bseindia.com

#### Notes

- Based on date of listing.
- 2. % of change in closing price on 30<sup>th</sup> / 90<sup>th</sup> / 180<sup>th</sup> calendar day from listing day is calculated vs issue price. % change in closing benchmark index is calculated based on closing index on listing day vs closing index on 30<sup>th</sup> / 90<sup>th</sup> / 180<sup>th</sup> calendar day from listing day.
- 3. Wherever 30th/90th / 180th calendar day from listing day is a holiday, the closing data of the previous trading day has been considered.
- 4. Designated Stock Exchange as disclosed by the respective Issuer at the time of the issue has been considered for disclosing the price information and benchmark index.
- 5. Not Applicable. Period not completed
- 6. Disclosure in Table-1 restricted to 10 issues.
- 2. Summary statement of price information of past issues handled by Nuvama

Fiscal Year	Total no. of IPOs	Total amount of funds		No. of IPOs trading at discount - 30 <sup>th</sup> calendar days from listing			No. of IPOs trading at premium - 30 <sup>th</sup> calendar days from listing			No. of IPOs trading at discount - 180 <sup>th</sup> calendar days from listing			No. of IPOs trading at premium - 180 <sup>th</sup> calendar days from listing		
			Over 50%	Between	Less than	Over 50%	Between	Less than	Over 50%	Between	Less than	Over 50%	Between	Less than	
		(₹ Mn.)#		25-50%	25%		25-50%	25%		25-50%	25%		25-50%	25%	
2023-24*	3	29,500.74	-	1	-	-	-	1	-	-	-	-	-	-	
2022-23	3	28,334.49	-	1	-	-	1	1	-	1	1	-	-	1	
2021-22	9	2,31,182.63	-	-	3	1	2	3	-	1	2	2	1	3	

The information is as on the date of the document

<sup>\$</sup> Tarsons Products Limited - A discount of ₹61 per equity share was offered to eligible employees bidding in the employee reservation portion. All calculations are based on the offer price of ₹62 per equity share.

<sup>MedPlus Health Services Limited - A discount of ₹78 per equity share was offered to eligible employees bidding in the employee reservation portion. All calculations are based on the offer price of ₹796 per equity share.</sup> 

<sup>#</sup> As per Prospectus

<sup>\*\*\*</sup> Pursuant to order passed by Hon'ble National Company Law Tribunal, Mumbai Bench dated April 27, 2023, the merchant banking business of Edelweiss Financial Services Limited ("Edelweiss") has demerged and now transferred to Nuvama Wealth Management Limited ("Nuvama") and therefore the said merchant banking business is part of Nuvama.

Based on date of listing.

Wherever 30th and 180th calendar day from listing day is a holiday, the closing data of the previous trading day has been considered.

<sup>3.</sup> Designated Stock Exchange as disclosed by the respective Issuer at the time of the issue has been considered for disclosing the price information and benchmark index.

<sup>\*</sup>For the financial year 2023-24, 1 issue has completed 30 calendar days and none have completed 180 calendar days.

<sup>#</sup>As per Prospectus

# 3) Centrum

1. Price information of past issues (during current Financial Year and two Financial Years preceding the current Financial Year) handled by Centrum

S.	Issue Name	Issue Size (₹	Issue Price (₹)	Listing Date	Opening	+/- % change in closing	+/- % change in closing	+/- % change in closing
No.		million)			Price on	price, [+/- % change in	price, [+/- % change in	price, [+/- % change in
					listing date	closing benchmark]- 30th	closing benchmark]- 90th	closing benchmark]- 180th
						calendar days from listing	calendar days from listing	calendar days from listing
1.	-	-	-	-	-	-	-	-

2. Summary statement of price information of past issues (during current Financial Year and two Financial Years preceding the current Financial Year) handled by Centrum

Financial Year	Total no. of IPOs	Total amount of	Nos. of IPOs trading at discount as on 30th calendar day from listing				U .			Nos. of IPOs trading at discount as on 180th calendar day from listing			Nos. of IPOs trading at premium as on 180th calendar day from		
		funds raised		date			listing date			date			listing date		
		(in ₹ million)	Over 50%	Between	Less than	Over 50%	Between	Less than	Over 50%	Between	Less than	Over 50%	Between	Less than	
				25%-50%	25%		25%-50%	25%		25%-50%	25%		25%-50%	25%	
2023-24	-	-	-	-	-	-	-	-	-	-	-	-	-	-	
2022-23	-	-	-	-	-	-	-	-	-	_	-	-	-	-	
2021-22	-	-	-	-	-	-	-	-	-	_	-	-	-	-	

### Track record of past issues handled by the BRLMs

For details regarding the track record of the BRLMs, as specified in the SEBI circular dated January 10, 2012, bearing reference number CIR/MIRSD/1/2012, please see the websites of the BRLMs, as provided in the table below:

S. No.	Name of the BRLM	Website
1.	ICICI Securities Limited	www.icicisecurities.com
2.	Nuvama Wealth Management Limited (formerly Edelweiss Securities Limited)	www.nuvama.com
3.	Centrum Capital Limited	www.centrum.co.in

### **Stock Market Data of Equity Shares**

This being an initial public offer of Equity Shares of our Company, the Equity Shares are not listed on any stock exchange and accordingly, no stock market data is available for the Equity Shares.

#### **Mechanism for Redressal of Investor Grievances**

The Registrar Agreement provides for the retention of records with the Registrar to the Offer for a period of at least eight years from the date of listing and commencement of trading of the Equity Shares on the Stock Exchanges, to enable the Bidders to approach the Registrar to the Offer for redressal of their grievances.

All grievances, other than of Anchor Investors may be addressed to the Registrar to the Offer with a copy to the relevant Designated Intermediary with whom the Bid cum Application Form was submitted, giving full details such as name of the sole or First Bidder, Bid cum Application Form number, Bidder's DP ID, Client ID, PAN, address of Bidder, number of Equity Shares applied for, ASBA Account number in which the amount equivalent to the Bid Amount was blocked or the UPI ID (for UPI Bidders who make the payment of Bid Amount), date of Bid cum Application Form and the name and address of the relevant Designated Intermediary where the Bid was submitted. Further, the Bidder shall enclose the Acknowledgment Slip or the application number from the Designated Intermediary in addition to the documents or information mentioned hereinabove. All grievances relating to Bids submitted through Registered Brokers may be addressed to the Stock Exchanges with a copy to the Registrar to the Offer.

All grievances of the Anchor Investors may be addressed to the Registrar to the Offer, giving full details such as the name of the sole or First Bidder, Bid cum Application Form number, Bidders' DP ID, Client ID, PAN, date of the Bid cum Application Form, address of the Bidder, number of the Equity Shares applied for, Bid Amount paid on submission of the Bid cum Application Form and the name and address of the BRLMs with whom the Bid cum Application Form was submitted by the Anchor Investor.

In case of any delay in unblocking of amounts in the ASBA Accounts exceeding four Working Days from the Bid / Offer Closing Date, the Bidder shall be compensated at a uniform rate of ₹100 per day for the entire duration of delay exceeding three Working Days from the Bid/ Offer Closing Date by the intermediary responsible for causing such delay in unblocking. The BRLMs shall, in their sole discretion, identify and fix the liability on such intermediary or entity responsible for such delay in unblocking.

In terms of SEBI circular SEBI/HO/CFD/DIL2/CIR/P/2021/2480/1/M dated March 16, 2021, as amended pursuant to SEBI circular SEBI/HO/CFD/DIL2/P/CIR/2021/570 dated June 2, 2021, the SEBI circular SEBI/HO/CFD/DIL2/CIR/P/2022/51 dated April 20, 2022, and SEBI master circular no. SEBI/HO/CFD/PoD-2/P/CIR/2023/00094 dated June 21, 2023, and subject to applicable law, any ASBA Bidder whose Bid has not been considered for Allotment, due to failure on the part of any SCSB, shall have the option to seek redressal of the same by the concerned SCSB within three months of the date of listing of the Equity Shares. SCSBs are required to resolve these complaints within 15 days, failing which the concerned SCSB would have to pay interest at the rate of 15% per annum for any delay beyond this period of 15 days. Further, the investors shall be compensated by the SCSBs in accordance with SEBI circular SEBI/HO/CFD/DIL2/CIR/P/2021/2480/1/M dated March 16, 2021 in the events of delayed unblock for cancelled/withdrawn/deleted applications, blocking of multiple amounts for the same UPI application, blocking of more amount than the application amount, delayed unblocking of amounts for nonallotted/partially-allotted applications, for the stipulated period. In an event there is a delay in redressal of the investor grievance in relation to unblocking of amounts, the BRLMs shall compensate the investors at the rate higher of ₹100 or 15% per annum the application amount for the period of such delay. Further, in terms of SEBI circular SEBI/HO/CFD/DIL2/CIR/P/2022/51 dated April 20, 2022, the payment of processing fees to the SCSBs shall be undertaken pursuant to an application made by the SCSBs to the BRLMs, and such application shall be made only after (i) unblocking of application amounts for each application received by the SCSB has been fully completed, and (ii) applicable compensation relating to investor complaints has been paid by the SCSB.

The following compensation mechanism has become applicable for investor grievances in relation to Bids made through the UPI Mechanism for public issues opening on or after May 1, 2021, for which the relevant SCSBs shall be liable to compensate the investor:

Scenario	Compensation amount	Compensation period
Delayed unblock for cancelled / withdrawn / deleted applications	₹100 per day or 15% per annum of the Bid Amount, whichever is higher	From the date on which the request for cancellation / withdrawal / deletion is placed on the bidding platform of the Stock Exchanges till the date of actual unblock
Blocking of multiple amounts for the same Bid made through the UPI Mechanism	<ol> <li>Instantly revoke the blocked funds other than the original application amount and</li> <li>₹100 per day or 15% per annum of the total cumulative blocked amount except the original Bid Amount, whichever is higher</li> </ol>	From the date on which multiple amounts were blocked till the date of actual unblock
Blocking more amount than the Bid Amount	<ol> <li>Instantly revoke the difference amount, i.e., the blocked amount less the Bid Amount and</li> <li>₹100 per day or 15% per annum of the difference amount, whichever is higher</li> </ol>	From the date on which the funds to the excess of the Bid Amount were blocked till the date of actual unblock
Delayed unblock for non – Allotted / partially Allotted applications	₹100 per day or 15% per annum of the Bid Amount, whichever is higher	From the Working Day subsequent to the finalisation of the Basis of Allotment till the date of actual unblock

Further, in the event there are any delays in resolving the investor grievance beyond the date of receipt of the complaint from the investor, for each day delayed, the BRLMs shall be liable to compensate the investor ₹100 per day or 15% per annum of the Bid Amount, whichever is higher. The compensation shall be payable for the period ranging from the day on which the investor grievance is received till the date of actual unblock.

Our Company, the BRLMs and the Registrar to the Offer accept no responsibility for errors, omissions, commission or any acts of SCSBs including any defaults in complying with its obligations under the applicable provisions of SEBI ICDR Regulations. In terms of the SEBI master circular no. SEBI/HO/CFD/PoD-2/P/CIR/2023/00094 dated June 21, 2023, any ASBA Bidder whose Bid has not been considered for Allotment, due to failure on the part of any SCSB, shall have the option to seek redressal of the same by the concerned SCSB within three months of the date of listing of the Equity Shares. SCSBs are required to resolve these complaints within 15 days, failing which the concerned SCSB would have to pay interest at the rate of 15% per annum for any delay beyond this period of 15 days.

For helpline details of the BRLMs pursuant to the SEBI/HO/CFD/DIL-2/OW/P/2021/2481/1/M dated March 16, 2021, see "General Information – Book Running Lead Managers" on page 65.

Further, the Bidder shall also enclose a copy of the Acknowledgment Slip duly received from the concerned Designated Intermediary in addition to the information mentioned hereinabove.

All grievances relating to Bids submitted with Registered Brokers may be addressed to the Stock Exchanges with a copy to the Registrar to the Offer. The Registrar to the Offer shall obtain the required information from the SCSBs and Sponsor Banks for addressing any clarifications or grievances of ASBA Bidders. Our Company, the Selling Shareholder, the BRLMs and the Registrar to the Offer accept no responsibility for errors, omissions, commission or any acts of SCSBs including any defaults in complying with its obligations under the SEBI ICDR Regulations.

Anchor Investors are required to address all grievances in relation to the Offer to the BRLMs.

Further, the Bidder shall also enclose a copy of the Acknowledgment Slip duly received from the concerned Designated Intermediary in addition to the information mentioned herein.

## Disposal of Investor Grievances by our Company

Our Company has obtained authentication on the SCORES in terms of the SEBI circular no. CIR/OIAE/1/2013 dated April 17, 2013 and shall comply with the SEBI circular (CIR/OIAE/1/2014) dated December 18, 2014 and SEBI circular SEBI/HO/OIAE/IGRD/CIR/P/2021/642 dated October 14, 2021 in relation to redressal of investor grievances through SCORES.

Our Company has not received any investor grievances in the last three Financial Years prior to the filing of this Draft Red Herring Prospectus. As on the date of this Draft Red Herring Prospectus there are no outstanding investor grievances.

Our Company estimates that the average time required by our Company or the Registrar to the Offer or the SCSB in case of ASBA Bidders, for the redressal of routine investor grievances shall be 10 Working Days from the date of receipt of the complaint, provided however, in relation to complaints pertaining to blocking/unblocking of funds, investor complaints shall

be resolved on the date of receipt of the complaint. In case of non-routine complaints and complaints where external agencies are involved, our Company will seek to redress these complaints as expeditiously as possible.

Our Company has also appointed Varun T.V., Company Secretary of our Company, as the Compliance Officer for the Offer. For details, see "General Information" and "Our Management" on pages 64 and 205, respectively. The Selling Shareholder, specifically, severally and not jointly, has authorised our Company Secretary and Compliance Officer and the Registrar to the Offer to redress any complaints received from Bidders in respect of its portion of the Offered Shares.

Investors can contact the Company Secretary and Compliance Officer, the BRLMs or the Registrar to the Offer in case of any pre-Offer or post-Offer related problems such as non-receipt of letters of Allotment, non-credit of Allotted Equity Shares in the respective beneficiary account, non-receipt of refund orders or non-receipt of funds by electronic mode, etc.

Our Company has constituted a Stakeholders' Relationship Committee comprising of George Joseph, Naveen Phillip, Preeti Reddy and Rakesh Kumar Bhutoria as members. For details, see "Our Management - Stakeholders' Relationship Committee" on page 215.

## Exemption from complying with any provisions of SEBI ICDR Regulations

Our Company has not applied for or received any exemption from complying with any provisions of SEBI ICDR Regulations.

### Other confirmations

No person connected with the Offer shall offer any incentive, whether direct or indirect, in any manner, whether in cash or kind or services or otherwise to any person for making an application in the Offer, except for fees or commission for services rendered in relation to the Offer.

#### SECTION VII: OFFER INFORMATION

#### TERMS OF THE OFFER

The Equity Shares being offered, Allotted and transferred pursuant to the Offer shall be subject to the provisions of the Companies Act, the SEBI ICDR Regulations, SCRA, SCRR, the MoA, AoA, SEBI Listing Regulations, the terms of the Red Herring Prospectus, the Prospectus, the Abridged Prospectus, Bid cum Application Form, the Revision Form, the CAN/Allotment Advice and other terms and conditions as may be incorporated in other documents/certificates that may be executed in respect of the Offer. The Equity Shares shall also be subject to applicable laws, guidelines, rules, notifications and regulations relating to the issue of capital, offer for sale, and listing and trading of securities issued from time to time by SEBI, the Government of India, the Stock Exchanges, the RBI, RoC and/or other authorities, as in force on the date of the Offer and to the extent applicable or such other conditions as may be prescribed by the SEBI, the RBI, the Government of India, the Stock Exchanges, the RoC and/or any other governmental, statutory or regulatory authorities while granting its approval for the Offer, to the extent and for such time as these continue to be applicable.

#### The Offer

The Offer comprises a Fresh Issue by our Company and an Offer for Sale by the Selling Shareholder. For details in relation to the sharing of Offer expenses amongst our Company and the Selling Shareholder, see "Objects of the Offer" on page 100.

### **Ranking of the Equity Shares**

The Allottees upon Allotment of Equity Shares under the Offer will be entitled to dividend and other corporate benefits, if any, declared by our Company after the date of Allotment. The Equity Shares being offered and Allotted/ transferred in the Offer shall be subject to the provisions of the Companies Act, the SEBI ICDR Regulations, SCRA, SCRR, our MoA and AoA and shall rank *pari passu* with the existing Equity Shares in all respects including voting and right to receive dividends and other corporate benefits. For further details, see "Description of Equity Shares and Terms of Articles of Association" on page 397.

### Mode of payment of Dividend

Our Company shall pay dividends, if declared, to the Shareholders in accordance with the provisions of the Companies Act, the Memorandum and Articles of Association and provisions of the SEBI Listing Regulations and any other guidelines, regulations or directions which may be issued by the Government in this regard. Dividends, if any, declared by our Company after the date of Allotment (pursuant to the transfer of Equity Shares from the Offer for Sale), will be payable to the Bidders who have been Allotted or transferred Equity Shares pursuant to the Offer, for the entire year, in accordance with applicable laws. For further details, in relation to dividends, see "Dividend Policy" and "Description of Equity Shares and Terms of Articles of Association" on pages 230 and 397, respectively.

# Face Value, Offer Price, Floor Price and Price Band

The face value of each Equity Share is ₹2 and the Offer Price at the lower end of the Price Band is ₹[•] per Equity Share and at the higher end of the Price Band is ₹[•] per Equity Share. The Anchor Investor Offer Price is ₹[•] per Equity Share.

The Offer Price, Price Band, Employee Discount and the minimum Bid Lot size for the Offer will be decided by our Company and the Selling Shareholder in consultation with the BRLMs, and advertised in all editions of [●], an English national daily newspaper and all editions of [●], a Hindi national daily newspaper and [●] editions of [●], a Malayalam daily newspaper (Malayalam being the regional language of Kerala, where our Registered Office is located), each with wide circulation, at least two Working Days prior to the Bid/ Offer Opening Date and shall be made available to the Stock Exchanges for the purpose of uploading the same on their websites. The Price Band, along with the relevant financial ratios calculated at the Floor Price and at the Cap Price, shall be pre-filled in the Bid cum Application Forms available on the respective websites of the Stock Exchanges. The Offer Price shall be determined by our Company and the Selling Shareholder in consultation with the Book Running Lead Managers, after the Bid/ Offer Closing Date on the basis of assessment of market demand for the Equity Shares offered through the Book Building Process.

At any given point of time, there shall be only one denomination of Equity Shares, unless otherwise permitted by law.

## Compliance with disclosure and accounting norms

Our Company shall comply with all disclosure and accounting norms as specified by SEBI from time to time.

## **Rights of the Equity Shareholders**

Subject to applicable laws, rules, regulations and guidelines and the provisions of the Articles of Association, our Shareholders shall have the following rights:

- Right to receive dividends, if declared;
- Right to attend general meetings and exercise voting rights, unless prohibited by law;

- Right to vote on a poll either in person or by proxy or "e-voting", in accordance with the provisions of the Companies Act:
- Right to receive offers for rights shares and be allotted bonus shares, if announced;
- Right to receive surplus on liquidation, subject to any statutory and preferential claim being satisfied;
- Right of free transferability of their Equity Shares, subject to applicable laws including any RBI rules and regulations;
- Such other rights, as may be available to a shareholder of a listed public company under the Companies Act, the SEBI Listing Regulations and the Articles of Association of our Company.

For a detailed description of the main provisions of the Articles of Association of our Company relating to voting rights, dividend, forfeiture and lien, transfer, transmission, consolidation or sub-division, see "Description of Equity Shares and Terms of Articles of Association" on page 397.

### Allotment only in dematerialised form

Pursuant to Section 29 of the Companies Act, 2013 the Equity Shares shall be Allotted only in dematerialised form. As per the SEBI Listing Regulations, the trading of the Equity Shares shall only be in dematerialised form on the Stock Exchanges. In this context, our Company has entered into the following agreements with the respective Depositories and Registrar to the Offer:

- Tripartite agreement dated August 14, 2018 between our Company, NSDL and the Registrar to the Offer; and
- Tripartite agreement dated August 24, 2018 between our Company, CDSL and the Registrar to the Offer.

For details in relation to the Basis of Allotment, see "Offer Procedure" on page 377.

## **Employee Discount**

Employee discount, if any, may be offered to Eligible Employees bidding in the Employee Reservation Portion respectively. Eligible Employees bidding in the Employee Reservation Portion respectively at a price within the Price Band can make payment at Bid Amount, that is, Bid Amount net of employee discount, if any, as applicable at the time of making a Bid. Eligible Employees bidding in the Employee Reservation Portion respectively at the Cut-Off Price have to ensure payment at the Cap Price, less employee discount, if any, as applicable, at the time of making a Bid.

# **Market Lot and Trading Lot**

Since trading of the Equity Shares on the Stock Exchanges is in dematerialised form, the tradable lot is one Equity Share. Allotment in the Offer will be only in dematerialised and electronic form in multiples of one Equity Share subject to a minimum Allotment of [•] Equity Shares. For further details on the Basis of Allotment, see "Offer Procedure" on page 377.

# **Joint Holders**

Subject to the provisions contained in our Articles of Association, where two or more persons are registered as the holders of the Equity Shares, they will be deemed to hold such Equity Shares as joint tenants with benefits of survivorship.

## Jurisdiction

Exclusive jurisdiction for the purpose of the Offer is with the competent courts/authorities in Ernakulam, India.

The Equity Shares offered in the Offer have not been and will not be registered under the U.S. Securities Act or any state securities laws in the United States, and unless so registered, may not be offered or sold within the United States, except pursuant to an exemption from, or in a transaction not subject to, the registration requirements of the U.S. Securities Act and in accordance with any applicable U.S. state securities laws. Accordingly, the Equity Shares are being offered and sold outside the United States in 'offshore transactions' in reliance on Regulation S under the U.S. Securities Act and the applicable laws of the jurisdictions where such offers and sales are made.

The Equity Shares have not been and will not be registered, listed or otherwise qualified in any other jurisdiction outside India and may not be offered or sold, and Bids may not be made by persons in any such jurisdiction, except in compliance with the applicable laws of such jurisdiction.

Bidders are advised to ensure that any Bid from them does not exceed investment limits or the maximum number of Equity Shares that can be held by them under applicable law. Further, each Bidder where required must agree in the Allotment Advice that such Bidder will not sell or transfer any Equity Shares or any economic interest therein, including any off-shore derivative instruments, such as participatory notes, issued against the Equity Shares or any similar security, other than in accordance with applicable laws.

### Nomination facility to Bidders

In accordance with Section 72 of the Companies Act, 2013, read with the Companies (Share Capital and Debentures) Rules, 2014, as amended, the Sole Bidder, or the First Bidder along with other joint Bidders, may nominate any one person in whom, in the event of the death of Sole Bidder or in case of joint Bidders, death of all the Bidders, as the case may be, the Equity Shares Allotted, if any, shall vest to the exclusion of all other persons, unless the nomination is modified or cancelled in the prescribed manner. A person, being a nominee, entitled to the Equity Shares by reason of the death of the original holder(s), shall be entitled to the same advantages to which he or she would be entitled if he or she were the registered holder of the Equity Share(s). Where the nominee is a minor, the holder(s) may make a nomination to appoint, in the prescribed manner, any person to become entitled to Equity Share(s) in the event of his or her death during the minority. A nomination shall stand rescinded upon a sale/transfer/alienation of Equity Share(s) by the person nominating. A nomination may be cancelled or modified by nominating any other person in place of the present nominee, by the holder of the Equity Shares who made the nomination, by giving a notice of such cancellation or variation to our Company. A buyer will be entitled to make a fresh nomination in the manner prescribed. Fresh nomination can be made only on the prescribed form available on request at our Registered Office or to the Registrar and Transfer Agent of our Company.

Any person who becomes a nominee by virtue of the provisions of Section 72 of the Companies Act, 2013 shall upon the production of such evidence as may be required by our Board, elect either:

- a) to register himself or herself as the holder of the Equity Shares; or
- b) to make such transfer of the Equity Shares, as the deceased holder could have made.

Further, our Board may at any time give notice requiring any nominee to choose either to be registered himself or herself or to transfer the Equity Shares, and if the notice is not complied with within a period of 90 days, the Board may thereafter withhold payment of all dividends, interests, bonuses or other monies payable in respect of the Equity Shares, until the requirements of the notice have been complied with.

Since the Allotment of Equity Shares in the Offer will be made only in dematerialised mode, there is no need to make a separate nomination with our Company. Nominations registered with respective Depository Participant of the Bidder would prevail. If the Bidder wants to change the nomination, they are requested to inform their respective Depository Participant.

Our Company shall comply with such disclosure and accounting norms as may be specified by SEBI from time to time.

## **Bid/Offer Programme**

BID/OFFER OPENS ON	$[ullet]^{(1)}$
BID/OFFER CLOSES ON	$[\bullet]^{(2)(3)}$

- (1) Our Company and the Selling Shareholder in consultation with the BRLMs, may consider participation by Anchor Investors. The Anchor Investor Bid/Offer Period shall be one Working Day prior to the Bid/Offer Opening Date in accordance with the SEBI ICDR Regulations
- Our Company and the Selling Shareholder in consultation with the BRLMs, may consider closing the Bid/Offer Period for QIBs one day prior to the Bid/Offer Closing Date in accordance with the SEBI ICDR Regulations
- (3) UPI mandate end time and date shall be at 5:00 pm IST on Bid/ Offer Closing Date, i.e. [•]

An indicative timetable in respect of the Offer is set out below:

Event	Indicative Date
Finalisation of Basis of Allotment with the Designated Stock Exchange	On or about [●]
Initiation of refunds (if any, for Anchor Investors)/unblocking of funds from ASBA Account*	On or about [●]
Credit of Equity Shares to dematerialized accounts of Allottees	On or about [●]
Commencement of trading of the Equity Shares on the Stock Exchanges	On or about [●]

In case of (i) any delay in unblocking of amounts in the ASBA Accounts (including amounts blocked through the UPI Mechanism) exceeding three Working Days from the Bid/Offer Closing Date for cancelled/ withdrawn/ deleted ASBA Forms, the Bidder shall be compensated at a uniform rate of ₹100 per day or 15% per annum of the Bid Amount, whichever is higher from the date on which the request for cancellation/ withdrawal/ deletion is placed in the Stock Exchanges bidding platform until the date on which the amounts are unblocked (ii) any blocking of multiple amounts for the same ASBA Form (for amounts blocked through the UPI Mechanism), the Bidder shall be compensated at a uniform rate ₹100 per day or 15% per annum of the total cumulative blocked amount except the original application amount, whichever is higher from the date on which such multiple amounts were blocked till the date of actual unblock; (iii) any blocking of amounts more than the Bid Amount, the Bidder shall be compensated at a uniform rate of ₹100 per day or 15% per annum of the difference in amount, whichever is higher from the date on which such excess amounts were blocked till the date of actual unblock; (iv) any delay in unblocking of non-allotted/ partially allotted Bids, exceeding threeWorking Days from the Bid/Offer Closing Date, the Bidder shall be compensated at a uniform rate of ₹100 per day or 15% per annum of the Bid Amount, whichever is higher for the entire duration of delay exceeding three Working Days from the Bid/ Offer Closing Date by the SCSB responsible for causing such delay in unblocking. The BRLMs shall, in their sole discretion, identify and fix the liability on such intermediary or entity responsible for such delay in unblocking. The Bidders shall be compensated in the manner specified in the SEBI circular no. SEBI/HO/CFD/DIL2/CIR/P/2021/2480/1/M dated March 16, 2021, as amended pursuant to SEBI circular no. SEBI/HO/CFD/DIL2/P/CIR/2021/570 dated June 2, 2021, and SEBI circular no. SEBI/HO/CFD/DIL2/CIR/P/2022/51 dated April 20, 2022, read with SEBI master circular no. SEBI/HO/CFD/PoD-2/P/CIR/2023/00094 dated June 21, 2023, which for the avoidance of doubt, shall be deemed to be incorporated in the deemed agreement of our Company with the SCSBs, to the extent applicable, issued by SEBI, and any other applicable law in case of delays in resolving investor grievances in relation to blocking/unblocking of funds. The processing fees for applications made by the UPI Bidders using the UPI Mechanism may be released to the remitter banks (SCSBs) only after such banks provide a written confirmation on compliance with SEBI circular no. SEBI/HO/CFD/DIL2/P/CIR/2021/570 dated June 2, 2021 read with SEBI circular no. SEBI/HO/CFD/DIL2/CIR/P/2021/2480/1/M dated March 16, 2021 and SEBI circular no. SEBI/HO/CFD/DIL2/CIR/P/2022/51 dated April 20, 2022 and SEBI Circular No. SEBI/HO/CFD/DIL2/P/CIR/2022/75 dated May 30, 2022.

The above timetable other than the Bid/Offer Closing Date, is indicative and does not constitute any obligation or liability on our Company, the Selling Shareholder or the BRLMs.

Any circulars or notifications from the SEBI after the date of this Draft Red Herring Prospectus may result in changes to the timelines. Further, the offer procedure is subject to change to any revised circulars issued by the SEBI to this effect.

Whilst our Company shall ensure that all steps for the completion of the necessary formalities for the listing and the commencement of trading of the Equity Shares on the Stock Exchanges are taken within such time as prescribed by SEBI, the timetable may be extended due to various factors, such as extension of the Bid/Offer Period by our Company and the Selling Shareholder in consultation with the BRLMs, revision of the Price Band or any delay in receiving the final listing and trading approval from the Stock Exchanges. In terms of the SEBI master circular no. SEBI/HO/CFD/PoD-2/P/CIR/2023/00094 dated June 21, 2023, our Company shall within three days from the closure of the Offer, refund the subscription amount received in case of non – receipt of minimum subscription or in case our Company fails to obtain listing or trading permission from the Stock Exchanges for the Equity Shares. The commencement of trading of the Equity Shares will be entirely at the discretion of the Stock Exchanges and in accordance with the applicable laws. The Shareholder, severally and not jointly, has specifically confirmed that it shall extend such reasonable support and co-operation required by our Company and the BRLMs for completion of the necessary formalities for listing and commencement of trading of the Equity Shares at the Stock Exchanges within such time as prescribed by SEBI.

The Registrar to the Offer shall submit the details of cancelled/withdrawn/deleted applications to the SCSB's on daily basis within 60 minutes of the Bid closure time from the Bid/ Offer Opening Date till the Bid/Offer Closing Date by obtaining the same from the Stock Exchanges. The SCSB's shall unblock such applications by the closing hours of the Working Day.

In terms of the UPI Circulars, in relation to the Offer, the BRLMs will be required to submit reports of compliance with timelines and activities prescribed by SEBI in connection with the allotment and listing procedure within such time as prescribed by SEBI, identifying non-adherence to timelines and processes and an analysis of entities responsible for the delay and the reasons associated with it.

## **Submission of Bids (other than Bids from Anchor Investors):**

Bid/Offer Period (except the Bid/Offer Closing Date)					
Submission and Revision in Bids	Only between 10.00 a.m. and 5.00 p.m. IST				
Bid/Offer Closing Date*					
Submission and Revision in Bids	Only between 10.00 a.m. and 3.00 p.m. IST				

<sup>\*</sup> UPI mandate end time and date shall be at 5:00 pm IST on [•]

# On the Bid/ Offer Closing Date, the Bids shall be uploaded until:

- (i) 4.00 p.m. IST in case of Bids by QIBs and Non-Institutional Bidders, and
- (ii) until 5.00 p.m. IST or such extended time as permitted by the Stock Exchanges, in case of Bids by RIBs and Eligible Employees Bidding in the Employee Reservation Portion.

On Bid/Offer Closing Date, extension of time may be granted by Stock Exchanges only for uploading Bids received RIBs and Eligible Employees under the Employee Reservation Portion, after taking into account the total number of Bids received and as reported by the BRLMs to the Stock Exchanges.

It is clarified that Bids not uploaded on the electronic bidding system or in respect of which the full Bid Amount is not blocked by SCSBs, or not blocked under the UPI Mechanism in the relevant ASBA Account, as the case may be, would be rejected.

Due to limitation of time available for uploading the Bids on the Bid/Offer Closing Date, Bidders are advised to submit their Bids one day prior to the Bid/Offer Closing Date and in any case no later than 3:00 p.m. IST on the Bid/Offer Closing Date. Any time mentioned in this Draft Red Herring Prospectus is IST. Bidders are cautioned that, in the event a large number of Bids are received on the Bid/Offer Closing Date, some Bids may not get uploaded due to lack of sufficient time. Such Bids that cannot be uploaded will not be considered for allocation under the Offer. Bids and any revision in Bids will be accepted only during Working Days during the Bid/ Offer Period. Bidders may please note that as per letter no. List/SMD/SM/2006 dated July 3, 2006 and letter no. NSE/IPO/25101-6 dated July 6, 2006 issued by BSE and NSE, respectively, Bids and any revision in Bids shall not be accepted on Saturdays and public holidays as declared by the Stock Exchanges. Bids by ASBA Bidders shall be uploaded by the relevant Designated Intermediary in the electronic system to be provided by the Stock Exchanges.

Our Company and the Selling Shareholder in consultation with the BRLMs reserves the right to revise the Price Band during the Bid/Offer Period, in accordance with the SEBI ICDR Regulations. The revision in the Price Band shall not exceed 20% on either side, i.e. the Floor Price can move up or down to the extent of 20% of the Floor Price and the Cap Price will be revised accordingly but the Floor Price shall not be less than the Face Value of the Equity Shares. In all circumstances, the Cap Price shall be at least 105% of the Floor Price and less than or equal to 120% of the Floor Price.

In case of revision in the Price Band, the Bid/Offer Period shall be extended for at least three additional Working Days after such revision, subject to the Bid/Offer Period not exceeding 10 Working Days. In cases of force majeure, banking strike or similar circumstances, our Company and the Selling Shareholder in consultation with the BRLMs, for reasons to be recorded in writing, may extend the Bid/Offer Period for a minimum of three Working Days, subject to the Bid/Offer Period not exceeding 10 Working Days. Any revision in Price Band, and the revised Bid/Offer Period, if applicable, shall be widely disseminated by notification to the Stock Exchanges, by issuing a public announcement and also by indicating the change on the respective websites of the BRLMs and at the terminals of the Syndicate Members and by intimation to the Designated Intermediaries and the Sponsor Bank(s), as applicable. In case of revision of Price Band, the Bid Lot shall remain the same.

In case of discrepancy in data entered in the electronic book vis-vis data contained in the Bid cum Application Form for a particular Bidder, the details as per the Bid file received from the Stock Exchanges shall be taken as the final data for the purpose of Allotment.

## **Minimum Subscription**

If our Company does not receive (i) the minimum subscription of 90% of the Fresh Issue; or (ii) minimum subscription in the Offer as specified under Rule 19(2)(b) of the SCRR, including through devolvement of Underwriters, if any, in accordance with applicable laws, or if the subscription level falls below the thresholds mentioned above after the Bid/Offer Closing Date, on account of withdrawal of applications or after technical rejections, or if the listing or trading permission is not obtained from the Stock Exchanges for the Equity Shares being issued or offered under the Red Herring Prospectus, our Company shall forthwith refund the entire subscription amount received in accordance with applicable law including the SEBI master circular no. SEBI/HO/CFD/PoD-2/P/CIR/2023/00094 dated June 21, 2023. If there is a delay beyond four days after our Company becomes liable to pay the amount, our Company and our Directors, who are officers in default, shall pay interest at the rate of 15% per annum. In the event of an under-subscription in the Offer, Equity Shares offered pursuant to the Fresh Issue shall be allocated in the Offer prior to the Equity Shares offered pursuant to the Offer for Sale.

However, in case of under-subscription in the Offer, after meeting the minimum subscription requirement of 90% of the Fresh Issue, the balance subscription in the Offer will be met in the following order of priority: (i) through the sale of Offered Shares being offered by the Selling Shareholder in the Offer for Sale in a proportional manner; and (ii) through the issuance of balance part of the Fresh Issue.

The Selling Shareholder shall reimburse, severally and not jointly, and only to the extent of the Equity Shares offered by the Selling Shareholder in the Offer, any expenses and interest incurred by our Company on behalf of the Selling Shareholder for any delays in making refunds as required under the Companies Act and any other applicable law, provided that the Selling Shareholder shall not be responsible or liable for payment of such expenses or interest, unless such delay is solely and directly attributable to an act or omission of the Selling Shareholder in relation to its portion of the Offered Shares.

Further, in terms of Regulation 49(1) of the SEBI ICDR Regulations, our Company shall ensure that the number of Bidders to whom the Equity Shares will be Allotted will be not less than 1,000.

No liability to make any payment of interest or expenses shall accrue to the Selling Shareholder unless the delay in making any of the payments/refund hereunder or the delay in obtaining listing or trading approvals or any other approvals in relation to the Offer is caused solely by, and is directly attributable to, an act or omission of Selling Shareholder and to the extent of its portion of the Offered Shares.

### **Arrangements for Disposal of Odd Lots**

There are no arrangements for disposal of odd lots since our Equity Shares will be traded in dematerialised form only and market lot for our Equity Shares will be one Equity Share.

## Withdrawal of the Offer

The Offer shall be withdrawn in the event the requirement of the minimum subscription as prescribed under Regulation 45 of the SEBI ICDR Regulations is not fulfilled. Our Company and the Selling Shareholder in consultation with the BRLMs, reserves the right not to proceed with the Fresh Issue and the Selling Shareholder, reserve the right not to proceed with the Offer for Sale, in whole or in part thereof, to the extent of the Offered Shares, after the Bid/ Offer Opening Date but before the Allotment. In such an event, our Company would issue a public notice in the newspapers in which the pre-Offer advertisements were published, within two days of the Bid/ Offer Closing Date or such other time as may be prescribed by SEBI, providing reasons for not proceeding with the Offer and inform the Stock Exchanges promptly on which the Equity Shares are proposed to be listed. The BRLMs, through the Registrar to the Offer, shall notify the SCSBs and the Sponsor Banks (in case of UPI Bidders), to unblock the bank accounts of the ASBA Bidders within one Working Day from the date of receipt of such notification and also inform the Bankers to the Offer to process refunds to the Anchor Investors, as the case may be. The notice of withdrawal will be issued in the same newspapers where the pre-Offer advertisements have appeared, and the Stock Exchanges will also be informed promptly. In terms of the UPI Circulars, in relation to the Offer, the BRLMs will submit reports of compliance with the applicable listing timelines and activities, identifying non-adherence to timelines and processes and an analysis of entities responsible for the delay and the reasons associated with it. Further, in case of any delay in unblocking of amounts in the ASBA Accounts (including amounts blocked through the UPI Mechanism) exceeding three Working Days

from the Bid/ Offer Closing Date, the Bidder shall be compensated at a uniform rate of ₹100 per day for the entire duration of delay exceeding three Working Days from the Bid/ Offer Closing Date by the intermediary responsible for causing such delay in unblocking. The BRLMs shall, in their sole discretion, identify and fix the liability on such intermediary or entity responsible for such delay in unblocking.

If our Company and the Selling Shareholder in consultation with the BRLMs withdraws the Offer after the Bid/ Offer Closing Date and thereafter determines that it will proceed with an issue of the Equity Shares, our Company shall file a fresh draft red herring prospectus with SEBI. Notwithstanding the foregoing, the Offer is also subject to obtaining (i) the final listing and trading approvals of the Stock Exchanges, which our Company shall apply for after Allotment; and (ii) the filing of the Prospectus with the RoC.

## Restrictions, if any on transfer and transmission of Equity Shares

Except for lock-in of the pre-Offer capital of our Company, lock-in of our Promoters' minimum contribution under the SEBI ICDR Regulations and the Anchor Investor lock-in as provided in "Capital Structure" on page 71 and except as provided under the Articles of Association, there are no restrictions on transfer of the Equity Shares. Further, there are no restrictions on transmission of any shares of our Company and on their consolidation or splitting, except as provided in the Articles of Association. For details, see "Description of Equity Shares and Terms of Articles of Association" on page 397.

### New financial instruments

Our Company is not issuing any new financial instruments through this Offer.

#### **OFFER STRUCTURE**

The Offer is of up to  $[\bullet]$  Equity Shares for cash at a price of  $\{\bullet\}$  per Equity Share (including a share premium of  $\{\bullet\}$  per Equity Share) aggregating up to  $\{\bullet\}$  million comprising a Fresh Issue of up to  $\{\bullet\}$  Equity Shares aggregating up to  $\{\bullet\}$  million and an Offer for Sale of up to 14,275,401 Equity Shares aggregating up to  $\{\bullet\}$  million by the Selling Shareholder.

The Offer includes a reservation of up to [●] Equity Shares, aggregating up to ₹[●] million, for subscription by Eligible Employees. The Employee Reservation Portion shall not exceed [●]% of our post-Offer paid-up Equity Share capital. The Offer less the Employee Reservation Portion is the Net Offer.

The Offer and Net Offer shall constitute  $[\bullet]$ % and  $[\bullet]$ % of the post-Offer paid-up Equity Share capital of our Company, respectively.

Our Company and the Selling Shareholder in consultation with the Book Running Lead Managers, may consider Pre-IPO Placement prior to the filing of the Red Herring Prospectus with the RoC. The price of the securities allotted pursuant to the Pre-IPO Placement shall be determined by our Company and the Selling Shareholder in consultation with the Book Running Lead Managers. If the Pre-IPO Placement is undertaken, the Fresh Issue size will be reduced to the extent of such Pre-IPO Placement, subject to the minimum Offer constituting at least [•]% of the post-offer paid-up Equity Share capital of the Company in compliance with rule 19(2)(b) of the SCRR. On utilization of proceeds from the Pre-IPO Placement (if any) prior to the completion of the Offer, our Company shall appropriately intimate the subscribers to the Pre-IPO Placement that there is no guarantee that our Company may proceed with the Offer or the Offer may be successful and will result into listing of the Equity Shares on the Stock Exchanges. Further, relevant disclosures in relation to such intimation to the subscribers to the Pre-IPO Placement (if any) shall be appropriately made in the relevant sections of the Red Herring Prospectus and Prospectus.

The Offer is being made through the Book Building Process.

Particulars	Eligible Employees#	QIBs <sup>(1)</sup>	Non-Institutional Bidders	Retail Individual Bidders
Number of Equity Shares available for Allotment/allocation*	Up to [●] Equity Shares##	Not more than [●] Equity Shares	Not less than [•] Equity Shares available for allocation or Net Offer less allocation to QIB Bidders and RIBs	Shares available for
Percentage of Offer Size available for Allotment/allocation	Portion shall constitute up to [•]% of the post-Offer	Not more than 50% of the Net Offer shall be available for allocation to QIB Bidders. However, up to 5% of the Net QIB Portion shall be available for allocation on a proportionate basis to Mutual Funds only. Mutual Funds participating in the Mutual Fund Portion will also be eligible for allocation in the remaining QIB Portion. The unsubscribed portion will be added to the Net QIB Portion	Net Offer.  The allotment to each Non-Institutional Bidder shall not be less than the minimum application size, subject to availability of Equity Shares in the Non-Institutional Portion and the remaining available Equity Shares, if any, shall be available for allocation out of which (a) one third of	Not less than 35% of the Net Offer

Particulars	Eligible Employees#	QIBs <sup>(1)</sup>	Non-Institutional Bidders	Retail Individual Bidders
Basis of Allotment/allocation if respective category is oversubscribed	Employee Reservation	(excluding the Anchor Investor Portion):  a) up to [●] Equity Shares shall be available for allocation on a proportionate basis to Mutual Funds only; and	available for allocation to Non-Institutional Bidders under the Non- Institutional Portion, shall be subject to the following:  a) one third of the portion available to Non-Institutional Bidders being [●] Equity Shares are reserved for Bidders Biddings more than ₹0.20 million and up to ₹1.00 million; and  b) two third of the portion available to Non-Institutional Bidders being [●] Equity Shares are reserved for Bidders Bidding more than ₹1.00 million.  Provided that the unsubscribed portion in either of the categories	RIB shall not be less than the minimum Bid Lot, subject to availability of Equity Shares in the Retail Portion and the remaining available Equity Shares if any, shall be Allotted on a proportionate basis. For further details, see "Offer"
Minimum Bid	Such number of Equity Shares in multiples of [●] Equity Shares	multiples of [●] Equity Shares such that the Bid		multiples of [●] Equity
Maximum Bid	maximum Bid Amount by each Eligible Employee in	portion) subject to applicable	Shares in multiples of [•] Equity Shares not exceeding the size of the Offer, (excluding the QIB	Shares in multiples of [●] Equity Shares so that the

Particulars	Eligible Employees#	QIBs <sup>(1)</sup>	Non-Institutional Bidders	Retail Individual Bidders	
Mode of Bidding	Through ASBA process only (except Anchor Investors). In case of UPI Bidders, ASBA process will include the UPI Mechanism.				
Bid Lot	[●] Equity Shares and in multiples of [●] Equity Shares thereafter				
Mode of Allotment	Compulsorily in dematerialised form				
Allotment Lot	A minimum of [●] Equity Shares and in multiples of one Equity Share thereafter				
Trading Lot	One Equity Share				
Who can apply <sup>(4)</sup>	Eligible Employees	Public financial institutions as specified in Section 2(72) of the Companies Act, scheduled commercial banks, Mutual Funds, FPIs (other than individuals, corporate bodies and family offices), VCFs, AIFs, FVCIs registered with SEBI, multilateral and bilateral development financial institutions, state industrial development corporation, insurance companies registered with IRDAI, provident funds (subject to applicable law) with minimum corpus of ₹250 million, pension funds with minimum corpus of ₹250 million, registered with the Pension Fund Regulatory and Development Authority established under sub-section (1) of section 3 of the Pension Fund Regulatory and Development Authority Act, 2013, National Investment Fund set up by the GoI through resolution F. No.2/3/2005-DD-II dated November 23, 2005, the insurance funds set up and managed by army, navy or air force of the Union of India, insurance funds set up and managed by the Department of Posts, India and Systemically Important NBFCs, in accordance with applicable laws.	individuals, Eligible NRIs, HUFs (in the name of the karta), companies, corporate bodies, scientific institutions, societies, trusts, family offices and FPIs who are individuals, corporate bodies and family offices which are recategorised as Category II FPIs and registered with SEBI.		
Terms of Payment	of their Bids <sup>(3)</sup> In case of all other Bidder Bidder or by the Sponsor Ba	s: Full Bid Amount shall be pay s: Full Bid Amount shall be bl unk(s) through the UPI Mechani ubmission of the ASBA Form	ocked by the SCSBs in the b	ank account of the ASBA	

<sup>\*</sup> Assuming full subscription in the Offer.

Eligible Employees Bidding in the Employee Reservation Portion can Bid up to a Bid Amount of ₹0.50 million. However, a Bid by an Eligible Employee in the Employee Reservation Portion will be considered for allocation, in the first instance, for a Bid Amount of up to ₹0.20 million. In the event of undersubscription in the Employee Reservation Portion the unsubscribed portion will be available for allocation and Allotment, proportionately to all Eligible Employees who have Bid in excess of ₹0.20 million, subject to the maximum value of Allotment made to such Eligible Employee not exceeding ₹0.50 million (net of the Employee Discount). Further, an Eligible Employee Bidding in the Employee Reservation Portion can also Bid in the Net Offer and such Bids will not be treated as multiple Bids subject to applicable limits. However, Bids by Eligible Employees in the Employee Reservation Portion and in the Non-Institutional Portion shall be treated as multiple Bids, only if Eligible Employee has made an application of more than ₹0.20 million (net of Employee Discount) in the Employee Reservation Portion. The undersubscribed portion, if any, in the Employee Reservation Portion shall be added back to the Net Offer. In case of under-subscription in the Net Offer, spill-over to the extent of such under-subscription shall be permitted from the Employee Reservation Portion.

- \*\*\* Our Company and the Selling Shareholder in consultation with the BRLMs, may offer a discount of up to [●]% to the Offer Price (equivalent of ₹[●] per Equity Share) to Eligible Employees Bidding in the Employee Reservation Portion, subject to necessary approvals as may be required, and which shall be announced at least two Working Days prior to the Bid / Offer Opening Date.
- (1) Our Company and the Selling Shareholder in consultation with the BRLMs may allocate up to 60% of the QIB Portion to Anchor Investors at the Anchor Investor Offer Price, on a discretionary basis subject to there being (i) a maximum of two Anchor Investors, where allocation in the Anchor Investor Portion is up to ₹100 million, (ii) minimum of two and maximum of 15 Anchor Investors, where the allocation under the Anchor Investor Portion is more than ₹100 million but up to ₹2,500 million under the Anchor Investor Portion, subject to a minimum Allotment of ₹50 million per Anchor Investor, and (iii) in case of allocation above ₹2,500 million under the Anchor Investor Portion, a minimum of five such investors and a maximum of 15 Anchor Investors for allocation up to ₹2,500 million, and an additional 10 Anchor Investors for every additional ₹2,500 million or part thereof will be permitted, subject to minimum allotment of ₹50 million per Anchor Investor. An Anchor Investor will make a minimum Bid of such number of Equity Shares, that the Bid Amount is at least ₹100 million. One-third of the Anchor Investor Portion will be reserved for domestic Mutual Funds, subject to valid Bids being received at or above the price at which allocation is made to Anchor Investors, which price shall be determined by our Company and the Selling Shareholder in consultation with the BRLMs.
- (2) Subject to valid Bids being received at or above the Offer Price. This Offer is made in accordance with the Rule 19(2)(b) of the SCRR and is being made through the Book Building Process, in compliance with Regulation 6(1) of the SEBI ICDR Regulations.
- (3) Full Bid Amount shall be payable by the Anchor Investors at the time of submission of the Anchor Investor Application Forms, provided that any difference between the price at which Equity Shares are allocated to the Anchor Investors and the Anchor Investor Offer Price, shall be payable by the Anchor Investor Pay-in Date as mentioned in the CAN. For details of terms of payment of applicable to Anchor Investors, see General Information Document available on the website of the Stock Exchanges and the BRLMs. Anchor Investors are not permitted to participate in the Offer through the ASBA process.
- (4) In case of joint Bids, the Bid cum Application Form should contain only the name of the First Bidder whose name should also appear as the first holder of the beneficiary account held in joint names. The signature of only such First Bidder is required in the Bid cum Application Form and such First Bidder will be deemed to have signed on behalf of the joint holders. Bidders will be required to confirm and will be deemed to have represented to our Company, the Selling Shareholder, the Underwriters, their respective directors, officers, agents, affiliates and representatives that they are eligible under applicable law, rules, regulations, guidelines and approvals to acquire the Equity Shares. Further, a Bidder Bidding in the Employee Reservation Portion may also Bid under the Net Offer and such Bids shall not be treated as multiple Bids. To clarify, an Eligible Employee Bidding in the Employee Reservation Portion above ₹[●] (net of Employee Discount, if any) shall not be allowed to Bid in the Net Offer as such Bids shall be treated as multiple Bids.
- (5) Subject to valid bids being received at or above the Offer Price, undersubscription, if any, in any category, except in the QIB Portion, would be allowed to be met with spill-over from any other category or combination of categories of Bidders at the discretion of our Company and the Selling Shareholder in consultation with the BRLMs, and the Designated Stock Exchange, subject to applicable laws. In case of under-subscription in the Offer, after meeting the minimum subscription requirement of 90% of the Fresh Issue, the balance subscription in the Offer will be met in the following order of priority: (i) through the sale of Offered Shares being offered by the Selling Shareholder in the Offer for Sale in a proportional manner; and (ii) through the issuance of balance part of the Fresh Issue. In the event of under-subscription in the Offer, Equity Shares shall be allocated in the manner specified in "Terms of the Offer" on page 367.

Eligible Employees Bidding in the Employee Reservation Portion at a price within the Price Band can make payment based on Bid Amount, at the time of making a Bid. Eligible Employees Bidding in the Employee Reservation Portion at the Cut-Off Price have to ensure payment at the Cap Price, at the time of making a Bid.

Any unsubscribed portion remaining in the Employee Reservation Portion shall be added to the Net Offer. Allotment to an Eligible Employee in the Employee Reservation Portion may not exceed ₹0.20 million in value.

Only in the event of an under-subscription in the Employee Reservation Portion, post the initial Allotment, such unsubscribed portion may be Allotted on a proportionate basis to Eligible Employees Bidding in the Employee Reservation Portion, subject to the total Allotment to an Eligible Employee not exceeding ₹0.50 million in value. Subsequent under-subscription, if any, in the Employee Reservation Portion shall be added back to the Net Offer.

The Bids by FPIs with certain structures as described under "Offer Procedure - Bids by FPIs" on page 383 and having same PAN will be collated and identified as a single Bid in the Bidding process. The Equity Shares Allocated and Allotted to such successful Bidders (with same PAN) will be proportionately distributed.

Bidders will be required to confirm and will be deemed to have represented to our Company, the Selling Shareholder, the Underwriters, their respective directors, officers, agents, affiliates and representatives that they are eligible under applicable law, rules, regulations, guidelines and approvals to acquire the Equity Shares.

Subject to valid Bids being received at or above the Offer Price, under-subscription, if any, in the Non-Institutional Portion or the Retail Portion would be allowed to be met with spill-over from other categories or a combination of categories at the discretion of our Company and the Selling Shareholder in consultation with the BRLMs and the Designated Stock Exchange, on a proportionate basis. However, under-subscription, if any, in the QIB Portion will not be allowed to be met with spill-over from other categories or a combination of categories. For further details, see "*Terms of the Offer*" on page 367.

In case of any revision in the Price Band, the Bid/ Offer Period shall be extended for at least three additional Working Days after such revision of the Price Band, subject to the total Bid/ Offer Period not exceeding 10 Working Days. Any revision in the Price Band, and the revised Bid/ Offer Period, if applicable, shall be widely disseminated by notification to the Stock Exchanges by issuing a public announcement and also by indicating the change on the websites of the BRLMs and at the terminals of the members of the Syndicate.

In case of discrepancy in the data entered in the electronic book vis- $\grave{a}$ -vis the data contained in the physical Bid cum Application Form for a particular Bidder, the details as per the Bid file received from the Stock Exchanges may be taken as the final data for the purpose of Allotment.

#### **OFFER PROCEDURE**

All Bidders should read the General Information Document which highlights the key rules, processes and procedures applicable to public issues in general in accordance with the provisions of the Companies Act, the SCRA, the SCRA and the SEBI ICDR Regulations which is part of the Abridged Prospectus accompanying the Bid cum Application Form. The General Information Document is available on the websites of the Stock Exchanges and the BRLMs. Please refer to the relevant provisions of the General Information Document which are applicable to the Offer, including in relation to the process for Bids by UPI Bidders. The investors should note that the details and process provided in the General Information Document should be read along with this section.

Additionally, all Bidders may refer to the General Information Document for information in relation to (i) category of investors eligible to participate in the Offer; (ii) maximum and minimum Bid size; (iii) price discovery and allocation; (iv) payment instructions for ASBA Bidders/Applicants; (v) issuance of CAN and Allotment in the Offer; (vi) general instructions (limited to instructions for completing the Bid cum Application Form); (vii) submission of Bid cum Application Form; (viii) other instructions (limited to joint bids in cases of individual, multiple bids and instances when an application would be rejected on technical grounds); (ix) applicable provisions of the Companies Act, 2013 relating to punishment for fictitious applications; (x) mode of making refunds; (xi) Designated Date; (xii) disposal of applications; and (xiii) interest in case of delay in Allotment or refund.

SEBI vide its circular no. SEBI/HO/CFD/DIL2/CIR/P/2018/138 dated November 1, 2018 read with its circular no. SEBI/HO/CFD/DIL2/CIR/P/2019/50 dated April 3, 2019, has introduced an alternate payment mechanism using Unified Payments Interface ("UPI") and consequent reduction in timelines for listing in a phased manner. From January 1, 2019, the UPI Mechanism for RIBs applying through Designated Intermediaries was made effective along with the existing process and existing timeline of T+6 days. ("UPI Phase I"). The UPI Phase I was effective until June 30, 2019.

With effect from July 1, 2019, SEBI vide its circular no. SEBI/HO/CFD/DIL2/CIR/P/2019/76 dated June 28, 2019, read with circular bearing number SEBI/HO/CFD/DIL2/CIR/P/2019/85 dated July 26, 2019 with respect to Bids by UPI Bidders through Designated Intermediaries (other than SCSBs), the existing process of physical movement of forms from such Designated Intermediaries to SCSBs for blocking of funds has been discontinued and only the UPI Mechanism for such Bids with existing timeline of T+6 days was mandated for a period of three months or launch of five main board public issues, whichever is later ("UPI Phase II"). Subsequently, however, SEBI vide its circular no. SEBI/HO/CFD/DCR2/CIR/P/2019/133 dated November 8, 2019 extended the timeline for implementation of UPI Phase II till March 31, 2020. However, given the prevailing uncertainty due to the COVID-19 pandemic, SEBI vide its circular no. SEBI/HO/CFD/DIL2/CIR/P/2020/50 dated March 30, 2020, had decided to continue with the UPI Phase II till further notice. The final reduced timeline of T+3 days for the UPI Mechanism for applications by UPI Bidders ("UPI Phase III") and modalities of the implementation of UPI Phase III was notified by SEBI vide its circular no. SEBI/HO/CFD/TPD1/CIR/P/2023/140 dated August 9, 2023 and made effective on a voluntary basis for all issues opening on or after September 1, 2023 and on a mandatory basis for all issues opening on or after December 1, 2023. The Offer will be undertaken pursuant to the processes and procedures under UPI Phase III, subject to any circulars, clarification or notification issued by the SEBI from time to time.

In terms of Regulation 23(5) and Regulation 52 of SEBI ICDR Regulations, the timelines and processes mentioned in SEBI RTA Master Circular, shall continue to form part of the agreements being signed between the intermediaries involved in the public issuance process and lead managers shall continue to coordinate with intermediaries involved in the said process.

Further, SEBI vide its circular no. SEBI/HO/CFD/DIL2/CIR/P/2021/2480/1/M dated March 16, 2021, as amended pursuant to SEBI circular no. SEBI/HO/CFD/DIL2/P/CIR/2021/570 dated June 2, 2021 and SEBI circular no. SEBI/HO/CFD/DIL2/CIR/P/2022/51 dated April 20, 2022, has introduced certain additional measures for streamlining the process of initial public offers and redressing investor grievances, including the reduction of time period for unblocking of application monies from 15 days to four days. This circular is effective for initial public offers opening on/or after May 1, 2021, except as amended pursuant to SEBI circular SEBI/HO/CFD/DIL2/P/CIR/2021/570 dated June 2, 2021, and the provisions of this circular, as amended, are deemed to form part of this Draft Red Herring Prospectus.

Furthermore, pursuant to SEBI circular no. SEBI/HO/CFD/DIL2/P/CIR/P/2022/45 dated April 5, 2022, all individual bidders in initial public offerings (opening on or after May 1, 2022) whose application sizes are up to ₹0.50 million shall use the UPI Mechanism and shall also provide their UPI ID in the Bid cum Application Form submitted with Syndicate Members, Registered Brokers, Collecting Depository Participants and Registrar has introduced certain additional measures for streamlining the process of initial public offers and redressing investor grievances. Pursuant to SEBI circular no. SEBI/HO/CFD/DIL2/P/CIR/2022/75 dated May 30, 2022, applications made using the ASBA facility in initial public offerings shall be processed only after application monies are blocked in the bank accounts of investors (all categories).

In case of any delay in unblocking of amounts in the ASBA Accounts (including amounts blocked through the UPI Mechanism) exceeding three Working Days from the Bid/Offer Closing Date, in accordance with the SEBI master circular no. SEBI/HO/CFD/PoD-2/P/CIR/2023/00094 dated June 21, 2023, the Bidder shall be compensated at a uniform rate of ₹100 per day for the entire duration of delay exceeding three Working Days from the Bid/Offer Closing Date by the intermediary responsible for causing such delay in unblocking. The BRLMs shall, in their sole discretion, identify and fix the liability on such intermediary or entity responsible for such delay in unblocking. Further, SEBI vide its master circular no. SEBI/HO/CFD/PoD-2/P/CIR/2023/00094 dated June 21, 2023, has reduced the timelines for refund of Application money to four days.

The BRLMs shall be the nodal entity for any issues arising out of public issuance process.

Our Company, the Selling Shareholder and the BRLMs, members of the syndicate do not accept any responsibility for the completeness and accuracy of the information stated in this section and the GID and are not liable for any amendment, modification or change in the applicable law which may occur after the date of this Draft Red Herring Prospectus. Bidders are advised to make their independent investigations and ensure that their Bids are submitted in accordance with applicable laws and do not exceed the investment limits or maximum number of the Equity Shares that can be held by them under applicable law or as specified in the Red Herring Prospectus and the Prospectus, when filed.

Further, our Company, the Selling Shareholder and the Members of the Syndicate are not liable for any adverse occurrences consequent to the implementation of the UPI Mechanism for application in the Offer.

### **Book Building Procedure**

This Offer is being made in terms of Rule 19(2)(b) of the SCRR read with Regulation 31 of the SEBI ICDR Regulations. The Offer is being made through the Book Building Process and is in compliance with Regulation 6(1) of the SEBI ICDR Regulations, wherein in terms of Regulation 32(1) of the SEBI ICDR Regulations, not more than 50% of the Net Offer shall be allocated on a proportionate basis to QIBs, provided that our Company and the Selling Shareholder in consultation with the BRLMs, may allocate up to 60% of the QIB Portion to Anchor Investors at the Anchor Investor Allocation Price on a discretionary basis in accordance with the SEBI ICDR Regulations, of which one-third shall be reserved for domestic Mutual Funds, subject to valid Bids being received from domestic Mutual Funds at or above the Anchor Investor Allocation Price. In the event of under-subscription, or non-allotment in the Anchor Investor Portion, the balance Equity Shares shall be added to the Net QIB Portion. Further, 5% of the Net QIB Portion shall be available for allocation on a proportionate basis only to Mutual Funds, and the remainder of the Net QIB Portion shall be available for allocation on a proportionate basis to all QIBs (other than Anchor Investors), including Mutual Funds, subject to valid Bids being received at or above the Offer Price. Further, subject to availability of Equity Shares in the respective categories, not less than 15% of the Net Offer shall be available for allocation to Non-Institutional Bidders out of which (a) one third of such portion shall be reserved for applicants with application size of more than ₹0.20 million and up to ₹1.00 million; and (b) two third of such portion shall be reserved for applicants with application size of more than ₹1.00 million, provided that the unsubscribed portion in either of such sub-categories may be allocated to applicants in the other sub-category of Non-Institutional Bidders and not less than 35% of the Net Offer shall be available for allocation to RIBs in accordance with the SEBI ICDR Regulations, subject to valid Bids being received at or above the Offer Price. Further, up to [•] Equity Shares, aggregating up to ₹[•] million shall be made available for allocation on a proportionate basis only to Eligible Employees Bidding in the Employee Reservation Portion, subject to valid Bids being received at or above the Offer Price, if any.

Subject to valid Bids being received at or above the Offer Price, under-subscription, if any, in any category, except in the QIB Portion, would be allowed to be met with spill over from any other category or combination of categories of Bidders at the discretion of our Company and the Selling Shareholder in consultation with the BRLMs, and the Designated Stock Exchange subject to receipt of valid Bids received at or above the Offer Price. Under-subscription, if any, in the QIB Portion, would not be allowed to be met with spill-over from any other category or a combination of categories.

Further, in the event of an under-subscription in the Employee Reservation Portion, such unsubscribed portion may be Allotted on a proportionate basis to Eligible Employees Bidding in the Employee Reservation Portion, for a value in excess of  $\gtrless 0.20$  million, subject to the total Allotment to an Eligible Employee not exceeding  $\gtrless 0.50$  million. The unsubscribed portion, if any, in the Employee Reservation Portion shall be added to the Net Offer.

Bidders must ensure that their PAN is linked with Aadhaar and are in compliance with CBDT notification dated February 13, 2020 and press release dated June 25, 2021 read with press release dated September 17, 2021, and CBDT circular no.7 of 2022, dated March 30, 2022, read with press release dated March 28, 2023.

The Equity Shares, on Allotment, shall be traded only in the dematerialized segment of the Stock Exchanges.

Investors should note that the Equity Shares will be Allotted to all successful Bidders only in dematerialised form. The Bid cum Application Forms which do not have the details of the Bidders' depository account, including DP ID, Client ID, PAN and UPI ID (for UPI Bidders), shall be treated as incomplete and will be rejected. Bidders will not have the option of being Allotted Equity Shares in physical form.

However, they may get the Equity Shares rematerialised subsequent to Allotment of the Equity Shares in the Offer, subject to applicable laws. Phased implementation of UPI

SEBI has issued the UPI Circulars in relation to streamlining the process of public issue of, *inter alia*, equity shares. Pursuant to the SEBI circular bearing number. SEBI/HO/CFD/DIL2/CIR/P/2018/138 dated November 1, 2018, SEBI circular bearing number. SEBI/HO/CFD/DIL2/CIR/P/2019/50 dated April 3, 2019, SEBI circular bearing number. SEBI/HO/CFD/DIL2/CIR/P/2019/76 dated June 28, 2019, SEBI circular bearing number SEBI/HO/CFD/DIL2/CIR/P/2019/85 dated July 26, 2019, SEBI circular bearing number. SEBI/HO/CFD/DIL2/CIR/P/2020/50 dated March 30, 2020 ("**Previous UPI Circulars**") and the UPI Circulars, the UPI Mechanism has been introduced in a phased manner as a payment mechanism (in addition to mechanism of blocking funds in the account maintained with SCSBs under ASBA) for applications by RIBs through Designated Intermediaries with the objective to reduce the time duration from public issue closure to listing from six

Working Days to up to three Working Days. Considering the time required for making necessary changes to the systems and to ensure complete and smooth transition to the UPI payment mechanism, the UPI Circulars have introduced the UPI Mechanism in three phases in the following manner:

**Phase I:** This phase was applicable from January 1, 2019 until March 31, 2019 or floating of five main board public issues, whichever was later. Subsequently, the timeline for implementation of Phase I was extended till June 30, 2019. Under this phase, an RIB had the option to submit the ASBA Form with any of the Designated Intermediary and use his/her UPI ID for the purpose of blocking of funds. The time duration from public issue closure to listing continued to be six Working Days.

**Phase II:** This phase has become applicable from July 1, 2019. and was to initially continue for a period of three months or floating of five main board public issues, whichever is later. SEBI vide its circular no. SEBI/HO/CFD/DCR2/CIR/P/2019/133 dated November 8, 2019 has decided to extend the timeline for implementation of UPI Phase II until March 31, 2020. Subsequently, SEBI vide its circular no. SEBI/HO/CFD/DIL2/CIR/P/2020/50 dated March 30, 2020 extended the timeline for implementation of UPI Phase II until further notice. Under this phase, submission of the ASBA Form by RIBs through Designated Intermediaries (other than SCSBs) to SCSBs for blocking of funds has been discontinued and replaced by the UPI Mechanism. However, the time duration from public issue closure to listing continues to be six Working Days during this phase.

**Phase III:** This phase has become applicable on a voluntary basis for all issues opening on or after September 1, 2023 and on a mandatory basis for all issues opening on or after December 1, 2023, vide SEBI circular bearing number SEBI/HO/CFD/TPD1/CIR/P/2023/140 dated August 9, 2023 ("T+3 Notification"). In this phase, the time duration from public issue closure to listing has been reduced from six Working Days to three Working Days. The Offer shall be undertaken pursuant to the processes and procedures as notified in the T+3 Notification as applicable, subject to any circulars, clarification or notification issued by SEBI from time to time, including any circular, clarification or notification which may be issued by SEBI.

The processing fees for applications made by UPI Bidders using the UPI Mechanism may be released to the SCSBs only after such banks provide a written confirmation, in compliance with the SEBI RTA Master Circular in a format as prescribed by SEBI, from time to time, and such payment of processing fees to the SCSBs shall be made in compliance with circulars prescribed by SEBI and applicable law. The Offer will be made under UPI Phase III of the UPI Circular.

All SCSBs offering facility of making application in public issues shall also provide facility to make application using UPI. Our Company will be required to appoint one of the SCSBs as the Sponsor Bank(s) to act as a conduit between the Stock Exchanges and NPCI in order to facilitate collection of requests and / or payment instructions of the UPI Bidders.

Individual investors bidding under the Non-Institutional Portion bidding for more than ₹0.20 million and up to ₹0.50 million, using the UPI Mechanism, shall provide their UPI ID in the Bid-cum-Application Form for Bidding through Syndicate, subsyndicate members, Registered Brokers, RTAs or CDPs, or online using the facility of linked online trading, demat and bank account (3 in 1 type accounts), provided by certain brokers.

Pursuant to the SEBI circular no. SEBI/HO/CFD/DIL2/CIR/P/2021/2480/1/M dated March 16, 2021 as amended pursuant to SEBI circular no. SEBI/HO/CFD/DIL2/P/CIR/2021/570 dated June 2, 2021 and SEBI circular no. SEBI/HO/CFD/DIL2/CIR/P/2022/51 dated April 20, 2022 ("UPI Streamlining Circular"), SEBI has set out specific requirements for redressal of investor grievances for applications that have been made through the UPI Mechanism. The requirements of the UPI Streamlining Circular include, appointment of a nodal officer by the SCSB and submission of their details to SEBI, the requirement for SCSBs to send SMS alerts for the blocking and unblocking of UPI mandates, the requirement for the Registrar to submit details of cancelled, withdrawn or deleted applications, and the requirement for the bank accounts of unsuccessful Bidders to be unblocked no later than one Working Day from the date on which the Basis of Allotment is finalised. Failure to unblock the accounts within the timeline would result in the SCSBs being penalised under the relevant securities law. Further, in terms of the UPI Circulars, the payment of processing fees to the SCSBs shall be undertaken pursuant to an application made by the SCSBs to the BRLMs, and such application shall be made only after (i) unblocking of application amounts for each application received by the SCSB has been fully completed, and (ii) applicable compensation relating to investor complaints has been paid by the SCSB.

For further details, refer to the General Information Document available on the websites of the Stock Exchanges and the BRLMs. Additionally, if there is any delay in the redressal of investors' complaints, the relevant SCSB as well as the post – Offer BRLM will be required to compensate the concerned investor.

All SCSBs offering facility of making application in public issues shall also provide facility to make application using the UPI Mechanism. The Company has appointed certain of the SCSBs as the Sponsor Bank(s) to act as a conduit between the Stock Exchanges and NPCI in order to facilitate collection of requests and/ or payment instructions of the UPI Bidders.

### **Bid cum Application Form**

Copies of the Bid cum Application Form (other than for Anchor Investors) and the Abridged Prospectus will be available with the Designated Intermediaries at the Bidding Centres, and our Registered Office. An electronic copy of the Bid cum Application Form will also be available for download on the websites of the Stock Exchanges (www.nseindia.com and www.bseindia.com) at least one day prior to the Bid/ Offer Opening Date.

Copies of the Anchor Investor Application Form will be available at the offices of the BRLMs.

UPI Bidders Bidding using the UPI Mechanism must provide the valid UPI ID in the relevant space provided in the Bid cum Application Form and the Bid cum Application Forms that do not contain the UPI ID are liable to be rejected. Applications made by the UPI Bidders using third party bank account or using third party linked bank account UPI ID are liable for rejection

All Bidders (other than Anchor Investors) shall mandatorily participate in the Offer only through the ASBA process, ASBA Bidders (other than UPI Bidders using the UPI Mechanism) must provide the bank account details and authorisation to block funds in their respective ASBA Accounts in the relevant space provided in the ASBA Form. The ASBA Forms that do not contain such details will be rejected. Anchor Investors are not permitted to participate in the Offer through the ASBA process.

The ASBA Bidders, including UPI Bidders, shall ensure that they have sufficient balance in their bank accounts to be blocked through ASBA for their respective Bid as the application made by a Bidder shall only be processed after the Bid amount is blocked in the ASBA account of the Bidder pursuant to SEBI circular number SEBI/HO/CFD/DIL2/P/CIR/2022/75 dated May 30, 2022, which shall be effective from September 1, 2022.

ASBA Bidders shall ensure that the Bids are made on ASBA Forms bearing the stamp of the Designated Intermediary, submitted at the Bidding Centres only (except in case of electronic ASBA Forms) and the ASBA Forms not bearing such specified stamp are liable to be rejected. UPI Bidders using UPI Mechanism, may submit their ASBA Forms, including details of their UPI IDs, with the Syndicate, sub-syndicate members, Registered Brokers, RTAs or CDPs. RIBs authorising an SCSB to block the Bid Amount in the ASBA Account may submit their ASBA Forms with the SCSBs (except UPI Bidders). ASBA Bidders must ensure that the ASBA Account has sufficient credit balance such that an amount equivalent to the full Bid Amount can be blocked by the SCSB or the Sponsor Bank(s), as applicable at the time of submitting the Bid pursuant to SEBI circular bearing number SEBI/HO/CFD/DIL2/P/CIR/2022/75 dated May 30, 2022.

In order to ensure timely information to investors, SCSBs are required to send SMS alerts to investors intimating them about Bid Amounts blocked/ unblocked. The prescribed colour of the Bid cum Application Form for the various categories is as follows:

Category	Colour of Bid cum Application Form*
Resident Indians, including resident QIBs, Non-Institutional Bidders, Retail Individual Bidders and Eligible NRIs applying on a non-repatriation basis	[•]
Non-Residents including Eligible NRIs, their sub-accounts (other than sub-accounts which are foreign corporates or foreign individuals under the QIB Portion), FPIs or FVCIs registered multilateral and bilateral development financial institutions applying on a repatriation basis	[•]
Anchor Investors	[•]
Eligible Employees Bidding in the Employee Reservation Portion	[•]

<sup>\*</sup> Excluding electronic Bid cum Application Forms

Notes:

- (2) Bid cum Application Forms for Anchor Investors shall be available at the offices of the BRLMs.
- (3) Bid cum Application Forms for Eligible Employees shall be available at the Registered Office of the Company.

In case of ASBA forms, the relevant Designated Intermediaries (other than SCSBs) shall submit/deliver the Bid cum Application Form to the respective SCSB, where the Bidder has a bank account and shall not submit it to any non-SCSB bank or any Escrow Bank. Further, SCSBs shall upload the relevant Bid details (including UPI ID in case of ASBA Forms under the UPI Mechanism) in the electronic bidding system of the Stock Exchanges and the Stock Exchanges validate the electronic bids with the records of the CDP for DP ID/Client ID and PAN, on a real time basis and bring inconsistencies to the notice of the relevant Designated Intermediaries, for rectification and re-submission within the time specified by Stock Exchanges. The Stock Exchanges shall accept the ASBA applications in their electronic bidding system only with a mandatory confirmation on application monies blocked. For UPI Bidders, the Stock Exchanges shall allow modification of either DP ID/Client ID or PAN ID, bank code and location code in the Bid details already uploaded. The Stock Exchanges shall share the Bid details (including UPI ID) with the Sponsor Bank(s) on a continuous basis to enable the Sponsor Bank(s) to initiate UPI Mandate Request to UPI Bidders for blocking of funds. For ASBA Forms (other than UPI Bidders) Designated Intermediaries (other than SCSBs) shall submit/ deliver the ASBA Forms to the respective SCSB where the Bidder has an ASBA bank account and shall not submit it to any non-SCSB bank or any Escrow Collection Bank.

For UPI Bidders, the Stock Exchanges shall share the Bid details (including UPI ID) with the Sponsor Bank(s) on a continuous basis through API integration to enable the Sponsor Bank(s) to initiate UPI Mandate Request to UPI Bidders for blocking of funds. The Sponsor Bank(s) shall initiate request for blocking of funds through NPCI to UPI Bidders, who shall accept the UPI Mandate Request for blocking of funds on their respective mobile applications associated with UPI ID linked bank account. The NPCI shall maintain an audit trail for every Bid entered in the Stock Exchanges bidding platform, and the liability to compensate the UPI Bidders in case of failed transactions shall be with the concerned entity (i.e., the Sponsor Bank(s), NPCI or the Bankers to the Offer) at whose end the lifecycle of the transaction has come to a halt. The NPCI shall share the audit trail of all disputed transactions/ investor complaints to the Sponsor Bank(s) and the issuer bank. The Sponsor Bank(s) and the Bankers to the Offer shall provide the audit trail to the Book Running Lead Managers for analysing the same and fixing liability.

The Sponsor Bank(s) will undertake a reconciliation of Bid responses received from Stock Exchanges and sent to NPCI and will also ensure that all the responses received from NPCI are sent to the Stock Exchanges platform with detailed error code

<sup>(1)</sup> Electronic Bid cum Application forms and the Abridged Prospectus will also be available for download on the websites of the Stock Exchanges (www.nseindia.com and www.bseindia.com).

and description, if any. Further, the Sponsor Bank(s) will undertake reconciliation of all Bid requests and responses throughout their lifecycle on daily basis and share reports with the Book Running Lead Managers in the format and within the timelines as specified under the SEBI UPI Circulars. Sponsor Bank(s) and issuer banks shall download UPI settlement files and raw data files from the NPCI portal after every settlement cycle and do a three-way reconciliation with Banks UPI switch data, CBS data and UPI raw data. NPCI is to coordinate with issuer banks and Sponsor Bank(s) on a continuous basis.

For ensuring timely information to investors, SCSBs shall send SMS alerts for mandate block and unblock including details specified in SEBI circular no. SEBI/HO/CFD/DIL2/CIR/P/2021/2480/1/M dated March 16, 2021, as amended pursuant to SEBI circular no. SEBI/HO/CFD/DIL2/P/CIR/2021/570 dated June 2, 2021 and the SEBI circular no. SEBI/HO/CFD/DIL2/CIR/P/2022/51 dated April 20, 2022. For all pending UPI Mandate Requests, the Sponsor Bank(s) shall initiate requests for blocking of funds in the ASBA Accounts of relevant Bidders with a confirmation cut-off time of 5:00 pm IST on the Bid/Offer Closing Date ("Cut-Off Time"). Accordingly, UPI Bidders should accept UPI Mandate Requests for blocking off funds prior to the Cut-Off Time and all pending UPI Mandate Requests at the Cut-Off Time shall lapse. Further, modification/cancellation of Bids (if any) shall be allowed in parallel during the Bid/Offer Period until the Cut-Off Time.

Pursuant to NSE circular dated August 3, 2022 with reference no. 25/2022, the following is applicable to all initial public offers opening on or after September 1, 2022:

- a) Cut-off time for acceptance of UPI mandate shall be up to 5:00 pm on the initial public offer closure date and existing process of UPI bid entry by syndicate members, registrars to the offer and Depository Participants shall continue till further notice;
- b) There shall be no T+1 mismatch modification session for PAN-DP mismatch and bank/ location code on T+1 day for already uploaded bids. The dedicated window provided for mismatch modification on T+1 day shall be discontinued;
- c) Bid entry and modification/ cancellation (if any) shall be allowed in parallel to the regular bidding period up to 5 pm on the initial public offer closure day;
- d) The Stock Exchanges shall display Offer demand details on its website and for UPI bids the demand shall include/consider UPI bids only with latest status as RC 100-black request accepted by Investor/ client, based on responses/status received from the Sponsor Bank(s).

The Sponsor Bank(s) shall host a web portal for intermediaries (closed user group) from the date of Bid/ Offer Opening Date until the date of listing of the Equity Shares with details of statistics of mandate blocks/unblocks, performance of apps and UPI handles, down-time/network latency (if any) across intermediaries and any such processes having an impact/bearing on the Offer Bidding process.

The processing fees for applications made by UPI Bidders may be released to the remitter banks (SCSBs) only after such banks provide a written confirmation in accordance with SEBI circular no: SEBI/HO/CFD/DIL2/P/CIR/2021/570 dated June 2, 2021 read with SEBI circular no: SEBI/HO/CFD/DIL2/CIR/P/2021/2480/1/M dated March 16, 2021 and SEBI circular no. SEBI/HO/CFD/DIL2/CIR/P/2022/51 dated April 20, 2022 and SEBI circular no. SEBI/HO/CFD/DIL2/P/CIR/2022/75 dated May 30, 2022 and any subsequent circulars or notifications issued by SEBI in this regard.

### **Electronic registration of Bids**

- a) The Designated Intermediary may register the Bids using the on-line facilities of the Stock Exchanges. The Designated Intermediaries can also set up facilities for off-line electronic registration of Bids, subject to the condition that they may subsequently upload the off-line data file into the on-line facilities for Book Building on a regular basis before the closure of the Offer, subject to applicable laws.
- b) On the Bid/Offer Closing Date, the Designated Intermediaries may upload the Bids until such time as may be permitted by the Stock Exchanges and as disclosed in the Red Herring Prospectus.
- c) Only Bids that are uploaded on the Stock Exchanges Platform are considered for allocation/Allotment. The Designated Intermediaries are given until 5:00 pm IST on the Bid/Offer Closing Date to modify select fields uploaded in the Stock Exchange Platform during the Bid/Offer Period after which the Stock Exchange(s) send the bid information to the Registrar to the Offer for further processing.

## Participation by Promoters and Promoter Group of the Company, the BRLMs and the Syndicate Members

The BRLMs and the Syndicate Members shall not be allowed to purchase Equity Shares in this Offer in any manner, except towards fulfilling their underwriting obligations. However, the associates and affiliates of the BRLMs and the Syndicate Members may Bid for Equity Shares in the Offer, either in the QIB Portion or in the Non-Institutional Portion as may be applicable to such Bidders, where the allocation is on a proportionate basis or in any other manner as introduced under applicable laws and such subscription may be on their own account or on behalf of their clients. All categories of investors, including associates or affiliates of the BRLMs and Syndicate Members, shall be treated equally for the purpose of allocation to be made on a proportionate basis.

Neither (i) the BRLMs or any associates of the BRLMs (except Mutual Funds sponsored by entities which are associates of the BRLMs or insurance companies promoted by entities which are associate of BRLMs or AIFs sponsored by the entities which are associate of the BRLMs or FPIs other than individuals, corporate bodies and family offices which are associates of the BRLMs) or pension fund sponsored by entities which are associate of the BRLMs nor; (ii) any person related to the Promoters or Promoter Group shall apply in the Offer under the Anchor Investor Portion.

For the purposes of this section, a QIB who has any of the following rights shall be deemed to be a "person related to the Promoter or Promoter Group": (a) rights under a shareholders' agreement or voting agreement entered into with the Promoter or Promoter Group; (b) veto rights; or (c) right to appoint any nominee director on our Board.

Further, an Anchor Investor shall be deemed to be an associate of the BRLMs, if: (a) either of them controls, directly or indirectly through its subsidiary or holding company, not less than 15% of the voting rights in the other; or (b) either of them, directly or indirectly, by itself or in combination with other persons, exercises control over the other; or (c) there is a common director, excluding a nominee director, amongst the Anchor Investor and the BRLMs. Further, persons related to our Promoters and Promoter Group shall not apply in the Offer under the Anchor Investor Portion.

Except to the extent of participation in the Offer for Sale by the Promoter, the Promoter Group will not participate in the Offer.

## **Bids by Mutual Funds**

With respect to Bids by Mutual Funds, a certified copy of their SEBI registration certificate must be lodged along with the Bid cum Application Form. Failing this, our Company and the Selling Shareholder in consultation with the Book Running Lead Managers reserve the right to reject any Bid without assigning any reason thereof, subject to applicable law.

Bids made by asset management companies or custodians of Mutual Funds shall specifically state names of the concerned schemes for which such Bids are made.

In case of a Mutual Fund, a separate Bid can be made in respect of each scheme of the Mutual Fund registered with SEBI and such Bids in respect of more than one scheme of the Mutual Fund will not be treated as multiple Bids provided that the Bids clearly indicate the scheme concerned for which the Bid has been made.

No Mutual Fund scheme shall invest more than 10% of its NAV in equity shares or equity related instruments of any single company provided that the limit of 10% shall not be applicable for investments in case of index funds or sector or industry specific schemes. No Mutual Fund under all its schemes should own more than 10% of any company's paid-up share capital carrying voting rights.

# **Bids by Eligible Employees**

The Bid must be for a minimum of [●] Equity Shares and in multiples of [●] Equity Shares thereafter so as to ensure that the Bid Amount payable by the Eligible Employee does not exceed ₹0.50 million (net the Employee Discount).

However, the initial allocation to an Eligible Employee in the Employee Reservation Portion shall not exceed ₹0.20 million. Allotment in the Employee Reservation Portion will be as detailed in the section "Offer Structure" on page 373.

However, Allotments to Eligible Employees in excess of ₹0.20 million shall be considered on a proportionate basis, in the event of under-subscription in the Employee Reservation Portion, subject to the total Allotment to an Eligible Employee not exceeding ₹0.50 million. Subsequent under-subscription, if any, in the Employee Reservation Portion shall be added back to the Net Offer.

Eligible Employees Bidding in the Employee Reservation Portion may Bid at the Cut-off Price.

Bids under the Employee Reservation Portion by Eligible Employees shall be:

- (i) Made only in the prescribed Bid cum Application Form or Revision Form (i.e. [●] colour form).
- (ii) Only Eligible Employees (excluding such other persons not eligible under applicable laws, rules, regulations and guidelines) would be eligible to apply in this Offer under the Employee Reservation Portion.
- (iii) In case of joint bids, the Sole Bidder or the First Bidder shall be the Eligible Employee.
- (iv) Bids by Eligible Employees may be made at Cut-off Price.
- (v) Only those Bids, which are received at or above the Offer Price (net the Employee Discount) would be considered for allocation under this portion.
- (vi) The Bids must be for a minimum of [•] Equity Shares and in multiples of [•] Equity Shares thereafter so as to ensure that the Bid Amount payable by the Eligible Employee subject to a maximum Bid Amount of ₹0.50 million (net the Employee Discount).
- (vii) Eligible Employees bidding in the Employee Reservation Portion can Bid through the UPI mechanism

- (viii) If the aggregate demand in this portion is less than or equal to [●] Equity Shares at or above the Offer Price, full allocation shall be made to the Eligible Employees to the extent of their demand.
- (ix) Bids by Eligible Employees in the Employee Reservation Portion and in the Net Offer portion shall not be treated as multiple Bids. Our Company reserves the right to reject, in its absolute discretion, all or any multiple Bids in any or all categories.
- (x) Eligible Employees should mention their employee number at the relevant place in the Bid cum Application Form or Revision Form

In the event of under-subscription in the Employee Reservation Portion, the unsubscribed portion will be available for allocation and Allotment, proportionately to all Eligible Employees who have Bid in excess of ₹0.20 million, subject to the maximum value of Allotment made to such Eligible Employee not exceeding ₹0.50 million.

If the aggregate demand in this portion is greater than [•] Equity Shares at or above the Offer Price, the allocation shall be made on a proportionate basis. For the method of proportionate basis of Allotment, see "Offer Procedure" on page 377.

### Bids by Eligible NRIs

Eligible NRIs Bidding on non-repatriation basis are advised to use the Bid cum Application Form for residents ([•] in colour). Eligible NRIs Bidding on a repatriation basis are advised to use the Bid cum Application Form meant for Non-Residents ([•] in colour). Only Bids accompanied by payment in Indian Rupees or freely convertible foreign exchange will be considered for Allotment.

Eligible NRIs may obtain copies of Bid cum Application Form from the Designated Intermediaries. Eligible NRI Bidders Bidding on a repatriation basis by using the Non-Resident Forms should authorise their respective SCSB (if they are Bidding directly through the SCSB) or confirm or accept the UPI Mandate Request (in case of UPI Bidders) to block their NRE accounts, or FCNR accounts, and eligible NRI Bidders Bidding on a non-repatriation basis by using Resident Forms should authorize their respective SCSBs (if they are Bidding directly through SCSB) or confirm or accept the UPI Mandate Request (in case of UPI Bidders Bidding through the UPI Mechanism) to block their Non-Resident Ordinary ("NRO") accounts for the full Bid Amount, at the time of the submission of the Bid cum Application Form. Eligible NRIs applying on a non-repatriation basis in the Offer through the UPI Mechanism are advised to enquire with their relevant bank, whether their account is UPI linked, prior to submitting a Bid cum Application Form.

Participation of Eligible NRIs in the Offer shall be subject to compliance with the FEMA NDI Rules. In accordance with the FEMA NDI Rules, the total holding by any individual NRI, on a repatriation basis, shall not exceed 5% of the total paid-up Equity Share capital on a fully diluted basis or shall not exceed 5% of the paid-up value of each series of debentures or preference shares or share warrants issued by an Indian company and the total holdings of all NRIs and OCIs put together shall not exceed 10% of the total paid-up equity capital on a fully diluted basis or shall not exceed 10% of the paid-up value of each series of debentures or preference shares or share warrant. Further, pursuant to the special resolution passed by our Shareholders dated July 8, 2021, the aggregate ceiling limit has been raised to 24% of the paid-up Equity Share capital of our Company.

NRIs will be permitted to apply in the Offer through Channel I or Channel II (as specified in the UPI Circulars). Further, subject to applicable law, NRIs may use Channel IV (as specified in the UPI Circulars) to apply in the Offer, provided the UPI facility is enabled for their NRE/ NRO accounts.

For further details of restrictions on investment by NRIs, see "Restrictions on Foreign Ownership of Indian Securities" on page 396.

Participation of Eligible NRIs in the Offer shall be subject to the FEMA NDI Rules. Only Bids accompanied by payment in Indian rupees or fully converted foreign exchange will be considered for Allotment.

## **Bids by HUFs**

Bids by Hindu Undivided Families or HUFs should be made, in the individual name of the *Karta*. The Bidder/Applicant should specify that the Bid is being made in the name of the HUF in the Bid cum Application Form/Application Form as follows: "Name of sole or first Bidder/applicant: XYZ Hindu Undivided Family applying through XYZ, where XYZ is the name of the *Karta*". Bids/Applications by HUFs may be considered at par with Bids/Applications from individuals.

## **Bids by FPIs**

An FPI may purchase or sell equity shares of an Indian company which is listed or to be listed on a recognised stock exchange in India, and/or may purchase or sell securities other than equity instruments.

FPIs are permitted to participate in the Offer subject to compliance with conditions and restrictions which may be specified by the Government from time to time.

In terms of the SEBI FPI Regulations, the investment in Equity Shares by a single FPI or an investor group (which means multiple entities registered as FPIs and directly or indirectly having common ownership of more than 50% or common control)

must be below 10% of our total paid-up Equity Share capital on a fully diluted basis. Further, in terms of the FEMA NDI Rules, the total holding by each FPI (or a group) shall be less than 10% of the total paid-up Equity Share capital of our Company on a fully diluted basis and the aggregate limit for FPI investments shall be sectoral caps applicable to our Company, which is 100% of the total paid-up Equity Share capital of our Company on a fully diluted basis.

In terms of the FEMA Non-debt Instruments Rules, for calculating the aggregate holding of FPIs in a company, holding of all registered FPIs shall be included.

In case the total holding of an FPI increases beyond 10% of the total paid-up Equity Share capital, on a fully diluted basis or 10% or more of the paid-up value of any series of debentures or preference shares or share warrants issued that may be issued by our Company, the total investment made by the FPI will be re-classified as FDI subject to the conditions as specified by SEBI and the RBI in this regard and our Company and the investor will be required to comply with applicable reporting requirements.

In case of Bids made by FPIs, a certified copy of the certificate of registration issued under the SEBI FPI Regulations is required to be attached to the Bid cum Application Form, failing which our Company and the Selling Shareholder reserves the right to reject any Bid without assigning any reason. FPIs who wish to participate in the Offer are advised to use the Bid cum Application Form for Non-Residents ([•] in colour).

As specified in the General Information Document, it is hereby clarified that bids received from FPIs bearing the same PAN shall be treated as multiple Bids and are liable to be rejected, except for Bids from FPIs that utilize the multiple investment manager structure in accordance with the Operational Guidelines for Foreign Portfolio Investors and Designated Depository Participants issued to facilitate implementation of SEBI FPI Regulations ("MIM Structure"), provided such Bids have been made with different beneficiary account numbers, Client IDs and DP IDs. Accordingly, it should be noted that multiple Bids received from FPIs, who do not utilize the MIM Structure, and bear the same PAN, are liable to be rejected. In order to ensure valid Bids, FPIs making multiple Bids using the same PAN, and with different beneficiary account numbers, Client IDs and DP IDs, are required to provide a confirmation along with each of their Bid cum Application Forms that the relevant FPIs making multiple Bids utilize the MIM Structure and indicate the name of their respective investment managers in such confirmation. In the absence of such confirmation from the relevant FPIs, such multiple Bids are liable to be rejected. Further, in the following cases, the bids by FPIs will not be considered as multiple Bids: involving (i) the MIM Structure and indicating the name of their respective investment managers in such confirmation; (ii) offshore derivative instruments ("ODI") which have obtained separate FPI registration for ODI and proprietary derivative investments; (iii) sub funds or separate class of investors with segregated portfolio who obtain separate FPI registration; (iv) FPI registrations granted at investment strategy level/sub fund level where a collective investment scheme or fund has multiple investment strategies/sub-funds with identifiable differences and managed by a single investment manager; (v) multiple branches in different jurisdictions of foreign bank registered as FPIs; (vi) Government and Government related investors registered as Category 1 FPIs; and (vii) Entities registered as Collective Investment Scheme having multiple share classes.

To ensure compliance with the above requirement, SEBI, pursuant to its circular dated July 13, 2018, has directed that at the time of finalisation of the Basis of Allotment, the Registrar shall (i) use the PAN issued by the Income Tax Department of India for checking compliance for a single FPI; and (ii) obtain validation from Depositories for the FPIs who have invested in the Offer to ensure there is no breach of the investment limit, within the timelines for issue procedure, as prescribed by SEBI from time to time.

Subject to compliance with all applicable Indian laws, rules, regulations, guidelines and approvals in terms of Regulation 21 of the SEBI FPI Regulations, an FPI, may issue, subscribe to or otherwise deal in offshore derivative instruments (as defined under the SEBI FPI Regulations as any instrument, by whatever name called, which is issued overseas by a FPI against securities held by it in India, as its underlying) directly or indirectly, only in the event (i) such offshore derivative instruments are issued only by persons registered as Category I FPIs; (ii) such offshore derivative instruments are issued only to persons eligible for registration as Category I FPIs; (iii) such offshore derivative instruments are issued after compliance with 'know your client' norms; and (iv) such other conditions as may be specified by SEBI from time to time.

An FPI issuing offshore derivative instruments is also required to ensure that any transfer of offshore derivative instruments issued by or on its behalf, is carried out subject to *inter alia* the following conditions:

- such offshore derivative instruments are transferred only to persons in accordance with Regulation 21(1) of the SEBI FPI Regulations; and
- (b) prior consent of the FPI is obtained for such transfer, except when the persons to whom the offshore derivative instruments are to be transferred to are pre-approved by the FPI.

Participation of FPIs in the Offer shall be subject to the FEMA NDI Rules.

Please note that in terms of the General Information Document, the maximum Bid by any Bidder including QIB Bidder should not exceed the investment limits prescribed for them under applicable laws. Further, MIM Bids by an FPI Bidder utilising the MIM Structure shall be aggregated for determining the permissible maximum Bid. Further, please note that as disclosed in this Draft Red Herring Prospectus read with the General Information Document, Bid Cum Application Forms are liable to be rejected in the event that the Bid in the Bid cum Application Form "exceeds the Offer size and/or investment limit or maximum

number of the Equity Shares that can be held under applicable laws or regulations or maximum amount permissible under applicable laws or regulations, or under the terms of the Red Herring Prospectus."

For example, an FPI must ensure that any Bid by a single FPI and/ or an investor group (which means the same multiple entities having common ownership directly or indirectly of more than 50% or common control) (collective, the "FPI Group") shall be below 10% of the total paid-up Equity Share capital of our Company on a fully diluted basis. Any Bids by FPIs and/ or the FPI Group (including but not limited to (a) FPIs Bidding through the MIM Structure; or (b) FPIs with separate registrations for offshore derivative instruments and proprietary derivative instruments) for 10% or more of our total paid-up post Offer Equity Share capital shall be liable to be rejected.

#### **Bids under Power of Attorney**

In case of Bids made pursuant to a power of attorney or by limited companies, corporate bodies, registered societies, eligible FPIs, AIFs, Mutual Funds, insurance companies, insurance finds set up by the army, navy or air force of India, insurance funds set up by the Department of Posts, India or the National Investment Fund and provident funds with a minimum corpus of ₹250 million and pension funds with a minimum corpus of ₹250 million, registered with the Pension Fund Regulatory and Development Authority established under sub-section (1) of section 3 of the Pension Fund Regulatory and Development Authority Act, 2013 (in each case, subject to applicable law and in accordance with their respective constitutional documents), a certified copy of the power of attorney or the relevant resolution or authority, as the case may be, along with a certified copy of the memorandum of association and articles of association and/or bye laws, as applicable must be lodged along with the Bid cum Application Form. Failing this, our Company and the Selling Shareholder reserve the right to accept or reject any Bid in whole or in part, in either case, without assigning any reasons thereof.

Our Company and the Selling Shareholder in consultation with the BRLMs in their absolute discretion, reserve the right to relax the above condition of simultaneous lodging of the power of attorney along with the Bid cum Application Form.

## Bids by SEBI registered VCFs, AIFs and FVCIs

The SEBI FVCI Regulations as amended, *inter alia*, prescribe the investment restrictions on VCFs, and FVCIs registered with SEBI. Further, the SEBI AIF Regulations prescribe, amongst others, the investment restrictions on AIFs. Accordingly, the holding in any company by any individual VCF or FVCI registered with SEBI should not exceed 25% of the corpus of the VCF or FVCI. Further, subject to FEMA NDI Rules, VCFs and FVCIs can invest only up to 33.33% of the investible funds in various prescribed instruments, including in public offerings.

Category I AIFs and Category II AIFs cannot invest more than 25% of the investible funds in an investee company directly or through investment in the units of other AIF. A Category III AIFs cannot invest more than 10% of the investible funds in an investee company directly or through investment in the units of other AIF. A VCF registered as a Category I AIF, as defined in the SEBI AIF Regulations, cannot invest more than one-third of its investible funds by way of subscription to an initial public offering of a venture capital undertaking. Pursuant to the repeal of the SEBI VCF Regulations, the VCFs which have not reregistered as an AIF under the SEBI AIF Regulations shall continue to be regulated by the SEBI VCF Regulations until the existing fund or scheme managed by the fund is wound up and such fund shall not launch any new scheme after the notification of the SEBI AIF Regulations. Our Company, the Selling Shareholder, severally and not jointly, and the Book Running Lead Managers will not be responsible for loss, if any, incurred by the Bidder on account of conversion of foreign currency.

Participation of VCFs, AIFs or FVCIs in the Offer shall be subject to the FEMA NDI Rules.

All non-resident investors should note that refunds (in case of Anchor Investors), dividends and other distributions, if any, will be payable in Indian Rupees only and net of bank charges and commission.

# **Bids by Limited Liability Partnerships**

In case of Bids made by limited liability partnerships registered under the Limited Liability Partnership Act, 2008, a certified copy of certificate of registration issued under the Limited Liability Partnership Act, 2008, must be attached to the Bid cum Application Form. Failing this, our Company and the Selling Shareholder in consultation with the BRLMs reserve the right to reject any Bid without assigning any reason thereof.

### Bids by banking companies

In case of Bids made by banking companies registered with RBI, certified copies of: (i) the certificate of registration issued by RBI, and (ii) the approval of such banking company's investment committee are required to be attached to the Bid cum Application Form, failing which our Company and the Selling Shareholder in consultation with the BRLMs reserves the right to reject any Bid without assigning any reason.

The investment limit for banking companies in non-financial services companies as per the Banking Regulation Act, 1949, as amended ("Banking Regulation Act"). and the Master Direction - Reserve Bank of India (Financial Services provided by Banks) Directions, 2016, as amended, is 10% of the paid-up share capital of the investee company, not being its subsidiary engaged in non-financial services, or 10% of the banking company's own paid-up share capital and reserves, whichever is less.

Further, the aggregate investment by a banking company in subsidiaries and other entities engaged in financial and non-financial services company cannot exceed 20% of the bank's paid-up share capital and reserves.

However, a banking company would be permitted to invest in excess of 10% but not exceeding 30% of the paid-up share capital of such investee company, subject to prior approval of the RBI, if (i) the investee company is engaged in non-financial activities permitted for banking companies in terms of Section 6(1) of the Banking Regulation Act; (ii) the additional acquisition is through restructuring of debt, or to protect the banking company's interest on loans/investments made to a company; (iii) hold along with its subsidiaries, associates or joint ventures or entities directly or indirectly controlled by the bank; and mutual funds managed by asset management companies controlled by the bank, more than 20% of the investee company's paid-up share capital engaged in non-financial services. However, this cap doesn't apply to the cases mentioned in (i) and (ii) above.

Further, the aggregate investment by a banking company in all its subsidiaries and other entities engaged in financial services and non-financial services, including overseas investments, cannot exceed 20% of the banking company's paid-up share capital and reserves.

The banking company is required to submit a time-bound action plan for disposal of such shares within a specified period to RBI. A banking company would require a prior approval of RBI to make investment in a (i) subsidiary or a financial services company that is not a subsidiary (with certain exceptions prescribed); and (ii) non-financial services company in excess of 10% of such investee company's paid-up share capital as stated in para 5(a)(v)(c)(i) of the Master Direction - Reserve Bank of India (Financial Services provided by Banks) Directions, 2016, as amended.

## **Bids by SCSBs**

SCSBs participating in the Offer are required to comply with the terms of the circulars bearing numbers CIR/CFD/DIL/12/2012 and CIR/CFD/DIL/1/2013 dated September 13, 2012 and January 2, 2013, respectively, issued by SEBI. Such SCSBs are required to ensure that for making applications on their own account using ASBA, they should have a separate account in their own name with any other SEBI registered SCSBs. Further, such account shall be used solely for the purpose of making application in public issues and clear demarcated funds should be available in such account for such applications.

### **Bids by Insurance Companies**

In case of Bids made by insurance companies registered with the IRDAI, a certified copy of certificate of registration issued by IRDAI must be attached to the Bid cum Application Form. Failing this, our Company sand the Selling Shareholder in consultation with the BRLMs reserve the right to reject any Bid without assigning any reason thereof, subject to applicable law.

The exposure norms for insurers are prescribed under the Insurance Regulatory and Development Authority of India (Investment) Regulations, 2016, as amended ("**IRDAI Investment Regulations**"), based on investments in the equity shares of a company, the entire group of the investee company and the industry sector in which the investee company operates.

Insurance companies participating in the Offer are advised to refer to the IRDAI Investment Regulations for specific investment limits applicable to them and shall comply with all applicable regulations, guidelines and circulars issued by IRDAI from time to time.

## **Bids by Provident Funds/Pension Funds**

In case of Bids made by provident funds/pension funds with minimum corpus of ₹250 million, registered with the Pension Fund Regulatory and Development Authority established under sub-section (1) of section 3 of the Pension Fund Regulatory and Development Authority Act, 2013, subject to applicable law, a certified copy of a certificate from a chartered accountant certifying the corpus of the provident fund/pension fund must be attached to the Bid cum Application Form. Failing this, our Company and the Selling Shareholder in consultation with the BRLMs reserve the right to reject any Bid, without assigning any reason thereof.

### Bids by Systemically Important Non-Banking Financial Companies

In case of Bids made by Systemically Important Non-Banking Financial Companies registered with RBI, certified copies of: (i) the certificate of registration issued by RBI, (ii) certified copy of its last audited financial statements on a standalone basis, (iii) a net worth certificate from its statutory auditor, and (iv) such other approval as may be required by the Systemically Important Non-Banking Financial Companies, are required to be attached to the Bid cum Application Form. Failing this, our Company and the Selling Shareholder in consultation with the BRLMs, reserves the right to reject any Bid without assigning any reason thereof, subject to applicable law. Systemically Important NBFCs participating in the Offer shall comply with all applicable regulations, guidelines and circulars issued by RBI from time to time.

The investment limit for Systemically Important NBFCs shall be as prescribed by RBI from time to time.

## **Bids by Anchor Investors**

In accordance with the SEBI ICDR Regulations, in addition to details and conditions mentioned in this section, the key terms for participation by Anchor Investors are provided below.

- 1. Anchor Investor Application Forms will be made available for the Anchor Investor Portion at the offices of the Book Running Lead Managers.
- 2. The Bid must be for a minimum of such number of Equity Shares so that the Bid Amount exceeds ₹100 million. A Bid cannot be submitted for over 60% of the QIB Portion. In case of a Mutual Fund, separate Bids by individual schemes of a Mutual Fund will be aggregated to determine the minimum application size of ₹100 million.
- 3. One-third of the Anchor Investor Portion will be reserved for allocation to domestic Mutual Funds.
- 4. Bidding for Anchor Investors will open one Working Day before the Bid/Offer Opening Date, and will be completed on the same day.
- 5. Our Company and the Selling Shareholder in consultation with the BRLMs will finalize allocation to the Anchor Investors on a discretionary basis, provided that the minimum number of Allottees in the Anchor Investor Portion will not be less than: (a) maximum of two Anchor Investors, where allocation under the Anchor Investor Portion is up to ₹100 million; (b) minimum of two and maximum of 15 Anchor Investors, where the allocation under the Anchor Investor Portion is more than ₹100 million but up to ₹2,500 million, subject to a minimum Allotment of ₹50 million per Anchor Investor; and (c) in case of allocation above ₹2,500 million under the Anchor Investor Portion, a minimum of five such investors and a maximum of 15 Anchor Investors for allocation up to ₹2,500 million, and an additional 10 Anchor Investors for every additional ₹2,500 million, subject to minimum Allotment of ₹50 million per Anchor Investor.
- 6. Allocation to Anchor Investors will be completed on the Anchor Investor Bidding Date. The number of Equity Shares allocated to Anchor Investors and the price at which the allocation is made, will be made available in the public domain by the Book Running Lead Managers before the Bid/Offer Opening Date, through intimation to the Stock Exchanges.
- 7. Anchor Investors cannot withdraw or lower the size of their Bids at any stage after submission of the Bid.
- 8. If the Offer Price is greater than the Anchor Investor Allocation Price, the additional amount being the difference between the Offer Price and the Anchor Investor Allocation Price will be payable by the Anchor Investors on the Anchor Investor Pay-in Date specified in the CAN. If the Offer Price is lower than the Anchor Investor Allocation Price, Allotment to successful Anchor Investors will be at the higher price, i.e., the Anchor Investor Offer Price.
- 9. Equity Shares Allotted in the Anchor Investor Portion will be locked in, in accordance with the SEBI ICDR Regulations. 50% Equity Shares allotted to Anchor Investors shall be locked—in for a period of 90 days from the date of Allotment, whereas, the remaining 50% shall be locked-in for a period of 30 days from the date of Allotment.
- 10. Neither the (a) Book Running Lead Managers (s) or any associate of the Book Running Lead Managers (other than mutual funds sponsored by entities which are associate of the Book Running Lead Managers or insurance companies promoted by entities which are associate of the Book Running Lead Managers or Alternate Investment Funds (AIFs) sponsored by the entities which are associates of the Book Running Lead Managers or FPIs, other than individuals, corporate bodies and family offices, sponsored by the entities which are associate of the Book Running Lead Managers) or pension fund sponsored by entities which are associate of the Book Running Lead Managers nor (b) the Promoters, Promoter Group or any person related to the Promoters or members of the Promoter Group shall apply under the Anchor Investors category.
- 11. Bids made by QIBs under both the Anchor Investor Portion and the QIB Portion will not be considered multiple Bids.

For more information, please read the General Information Document.

The information set out above is given for the benefit of the Bidders. Our Company, the Selling Shareholder, severally and not jointly and the Book Running Lead Managers are not liable for any amendments or modification or changes to applicable laws or regulations, which may occur after the date of this Draft Red Herring Prospectus. Bidders are advised to make their independent investigations and ensure that any single Bid from them does not exceed the applicable investment limits or maximum number of the Equity Shares that can be held by them under applicable law or regulations, or as will be specified in the Red Herring Prospectus and the Prospectus.

### **Information for Bidders**

The relevant Designated Intermediary will enter a maximum of three Bids at different price levels opted in the Bid cum Application Form and such options are not considered as multiple Bids. It is the Bidder's responsibility to obtain the acknowledgment slip from the relevant Designated Intermediary. The registration of the Bid by the Designated Intermediary does not guarantee that the Equity Shares shall be allocated/Allotted. Such Acknowledgement Slip will be non-negotiable and by itself will not create any obligation of any kind. When a Bidder revises his or her Bid, he /she shall surrender the earlier Acknowledgement Slip and may request for a revised acknowledgment slip from the relevant Designated Intermediary as proof of his or her having revised the previous Bid.

In relation to electronic registration of Bids, the permission given by the Stock Exchanges to use their network and software of the electronic bidding system should not in any way be deemed or construed to mean that the compliance with various statutory and other requirements by our Company, the Selling Shareholder and/or the Book Running Lead Managers are cleared or approved by the Stock Exchanges; nor does it in any manner warrant, certify or endorse the correctness or completeness of compliance with the statutory and other requirements, nor does it take any responsibility for the financial or other soundness of our Company, the management or any scheme or project of our Company; nor does it in any manner warrant, certify or endorse the correctness or completeness of any of the contents of this Draft Red Herring Prospectus or the Red Herring Prospectus; nor does it warrant that the Equity Shares will be listed or will continue to be listed on the Stock Exchanges

#### **General Instructions**

QIB Bidders and Non-Institutional Bidders are not allowed to withdraw their Bid(s) or lower the size of their Bid(s) (in terms of quantity of Equity Shares or the Bid Amount) at any stage. Anchor Investors are not allowed to withdraw their Bids after the Anchor Investor Offer Period. RIBs and Eligible Employees Bidding in the Employee Reservation Portion can revise their Bids during the Bid/ Offer Period and withdraw their Bids until Bid/ Offer Closing Date.

#### Do's:

- 1. Ensure that your PAN is linked with Aadhaar and you are in compliance with Central Board of Direct Taxes notification dated February 13, 2020 and press release dated June 25, 2021;
- 2. Check if you are eligible to apply as per the terms of the Red Herring Prospectus and under applicable law, rules, regulations, guidelines and approvals. All Bidders (other than Anchor Investors) should submit their Bids through the ASBA process only;
- 3. Ensure that you have Bid within the Price Band;
- 4. Read all the instructions carefully and complete the Bid cum Application Form in the prescribed form;
- 5. Ensure that you (other than in the case of Anchor Investors) have mentioned the correct details of ASBA Account (i.e. bank account number) in the Bid cum Application Form if you are not an UPI Bidder using the UPI Mechanism in the Bid cum Application Form and if you are an UPI Bidder using the UPI Mechanism ensure that you have mentioned the correct UPI ID (with maximum length of 45 characters including the handle), in the Bid cum Application Form;
- 6. UPI Bidders using the UPI Mechanism through the SCSBs and mobile applications shall ensure that the name of the bank appears in the list of SCSBs which are live on UPI, as displayed on the SEBI website. UPI Bidders shall ensure that the name of the app and the UPI handle which is used for making the application appears in Annexure 'A' to the SEBI circular no. SEBI/HO/CFD/DIL2/COR/P/2019/85 dated July 26, 2019;
- 7. Ensure that your Bid cum Application Form bearing the stamp of a Designated Intermediary is submitted to the Designated Intermediary at the relevant Bidding Centre (except in case of electronic Bids) within the prescribed time. Bidders (other than Anchor Investors) shall submit the Bid cum Application Form in the manner set out in the GID;
- 8. Ensure that you mandatorily have funds equal to or higher than the Bid Amount in the ASBA Account maintained with the SCSB before submitting the ASBA Form to the relevant Designated Intermediaries;
- 9. If the First Bidder is not the bank account holder, ensure that the Bid cum Application Form is signed by the account holder. Ensure that you have an account with an SCSB and have mentioned the correct bank account number in the Bid cum Application Form (for all ASBA Bidders other than UPI Bidders using the UPI Mechanism);
- 10. Ensure that the signature of the First Bidder in case of joint Bids, is included in the Bid cum Application Forms;
- 11. Ensure that you request for and receive a stamped acknowledgement counterfoil or acknowledgment specifying the application number as a proof of having accepted Bid cum Application Form for all your Bid options from the concerned Designated Intermediary;
- 12. The ASBA bidders shall ensure that bids above ₹0.50 million, are uploaded only by the SCSBs;
- 13. Ensure that the name(s) given in the Bid cum Application Form is/are exactly the same as the name(s) in which the beneficiary account is held with the Depository Participant. In case of joint Bids, the Bid cum Application Form should contain only the name of the First Bidder whose name should also appear as the first holder of the beneficiary account held in joint names. Ensure that the signature of the First Bidder is included in the Bid cum Application Forms;
- 14. UPI Bidders Bidding in the Offer to ensure that they shall use only their own ASBA Account or only their own bank account linked UPI ID) to make an application in the Offer and not ASBA Account or bank account linked UPI ID of any third party;
- 15. Bidders not using the UPI Mechanism, should submit their Bid cum Application Form directly with SCSBs and/or the designated branches of SCSBs or the relevant Designated Intermediary, as applicable;

- 16. UPI Bidders in the Offer to ensure that they shall use only their own ASBA Account or only their own bank account linked UPI ID which is UPI 2.0 certified by NPCI to make an application in the Offer and not ASBA Account or bank account linked UPI ID of any third party;
- 17. Ensure that you submit the revised Bids to the same Designated Intermediary, through whom the original Bid was placed and obtain a revised acknowledgment;
- 18. Ensure that you have correctly signed the authorisation/undertaking box in the Bid cum Application Form, or have otherwise provided an authorisation to the SCSB or Sponsor Banks, as applicable, via the electronic mode, for blocking funds in the ASBA Account equivalent to the Bid Amount mentioned in the Bid cum Application Form, as the case may be, at the time of submission of the Bid. In case of UPI Bidders submitting their Bids and participating in the Offer through the UPI Mechanism, ensure that you authorise the UPI Mandate Request, including in case of any revision of Bids, raised by the Sponsor Banks for blocking of funds equivalent to Bid Amount and subsequent debit of funds in case of Allotment;
- Except for Bids (i) on behalf of the Central or State Governments and the officials appointed by the courts, who, in terms of the SEBI circular no. MRD/Dop/Cir-20/2008 dated June 30, 2008, may be exempt from specifying their PAN for transacting in the securities market, (ii) submitted by investors who are exempt from the requirement of obtaining/specifying their PAN for transacting in the securities market, and (iii) Bids by persons resident in the state of Sikkim, who, in terms of a SEBI circular no. MRD/DoP/SE/Cir- 8 /2006 dated July 20, 2006, may be exempted from specifying their PAN for transacting in the securities market, all Bidders should mention their PAN allotted under the IT Act. The exemption for the Central or the State Government and officials appointed by the courts and for investors residing in the State of Sikkim is subject to (a) the Demographic Details received from the respective depositories confirming the exemption granted to the beneficial owner by a suitable description in the PAN field and the beneficiary account remaining in "active status"; and (b) in the case of residents of Sikkim, the address as per the Demographic Details evidencing the same. All other applications in which PAN is not mentioned will be rejected;
- 20. Ensure that the Demographic Details are updated, true and correct in all respects;
- 21. Ensure that thumb impressions and signatures other than in the languages specified in the Eighth Schedule to the Constitution of India are attested by a Magistrate or a Notary Public or a Special Executive Magistrate under official seal:
- 22. Ensure that the category and the investor status is indicated in the Bid cum Application Form to ensure proper upload of your Bid in the electronic Bidding system of the Stock Exchanges;
- 23. Ensure that in case of Bids under power of attorney or by limited companies, corporates, trust, etc., relevant documents including a copy of the power of attorney, if applicable, are submitted;
- 24. Ensure that Bids submitted by any person resident outside India is in compliance with applicable foreign and Indian laws;
- 25. UPI Bidders who wish to Bid through the UPI Mechanism should submit Bid with the Designated Intermediaries, pursuant to which the UPI Bidder should ensure acceptance of the UPI Mandate Request received from the Sponsor Bank(s) to authorise blocking of funds equivalent to the revised Bid Amount in the UPI Bidder's ASBA Account;
- 26. Since the Allotment will be in demat form only, ensure that the Bidder's depository account is active, the correct DP ID, Client ID, the PAN, UPI ID, if applicable, are mentioned in their Bid cum Application Form and that the name of the Bidder, the DP ID, Client ID, the PAN and UPI ID, if applicable, entered into the online IPO system of the Stock Exchanges by the relevant Designated Intermediary, as applicable, matches with the name, DP ID, Client ID, PAN and UPI ID, if applicable, available in the Depository database;
- 27. RIBs who wish to revise their Bids using the UPI Mechanism, should submit the revised Bid with the Designated Intermediaries, pursuant to which RIBs should ensure acceptance of the UPI Mandate Request received from the Sponsor Banks to authorise blocking of funds equivalent to the revised Bid Amount in the RIB's ASBA Account;
- 28. Ensure that you have accepted the UPI Mandate Request received from the Sponsor Banks prior to 12:00 p.m. IST of the Working Day immediately after the Bid/ Offer Closing Date;
- 29. Anchor Investors should submit the Anchor Investor Application Forms to the BRLMs;
- 30. FPIs making MIM Bids using the same PAN, and different beneficiary account numbers, Client IDs and DP IDs, are required to submit a confirmation that their Bids are under the MIM structure and indicate the name of their investment managers in such confirmation which shall be submitted along with each of their Bid cum Application Forms. In the absence of such confirmation from the relevant FPIs, such MIM Bids shall be rejected;

- 31. Bids by Eligible NRIs for a Bid Amount of less than ₹0.20 million would be considered under the retail category for the purposes of allocation and Bids for a Bid Amount exceeding ₹0.20 million would be considered under the non-institutional category for allocation in the Offer;
- 32. Investors must ensure that their PAN is linked with Aadhaar and are in compliance with the notification by the CBDT dated February 13, 2020 read with press releases dated June 25, 2021 and September 17, 2021, read with press release dated September 17, 2021. CBDT circular no.7 of 2022, dated March 30, 2022, read with press release dated March 28, 2023;
- 33. UPI Bidders shall ensure that details of the Bid are reviewed and verified by opening the attachment in the UPI Mandate Request and then proceed to authorise the UPI Mandate Request using his/her UPI PIN. Upon the authorisation of the mandate using his/her UPI PIN, an UPI Bidder may be deemed to have verified the attachment containing the application details of the UPI Bidder in the UPI Mandate Request and have agreed to block the entire Bid Amount and authorised the Sponsor Banks to block the Bid Amount mentioned in the Bid Cum Application Form; and
- 34. Ensure that while Bidding through a Designated Intermediary, the Bid cum Application Form (other than for Anchor Investors and UPI Bidders using the UPI Mechanism) is submitted to a Designated Intermediary in a Bidding Centre and that the SCSB where the ASBA Account, as specified in the ASBA Form, is maintained has named at least one branch at that location for the Designated Intermediary to deposit ASBA Forms (a list of such branches is available on the website of SEBI at www.sebi.gov.in).
- 35. Bidders (except UPI Bidders) should instruct their respective banks to release the funds blocked in the ASBA account under the ASBA process. In case of RIBs, once the Sponsor Bank(s) issues the Mandate Request, the RIBs would be required to proceed to authorize the blocking of funds by confirming or accepting the UPI Mandate Request to authorize the blocking of funds equivalent to application amount and subsequent debit of funds in case of Allotment, in a timely manner.
- 36. UPI Bidders who have revised their Bids subsequent to making the initial Bid should also approve the revised UPI Mandate Request generated by the Sponsor Bank(s) to authorize blocking of funds equivalent to the revised Bid Amount and subsequent debit of funds in case of Allotment in a timely manner.

The Bid cum Application Form is liable to be rejected if the above instructions, as applicable, are not complied with. Application made using incorrect UPI handle or using a bank account of an SCSB or SCSBs which is not mentioned in the Annexure 'A' to the SEBI circular no. SEBI/HO/CFD/DIL2/CIR/P/2019/85 dated July 26, 2019 is liable to be rejected.

### Don'ts:

- 1. Do not Bid for lower than the minimum Bid size;
- 2. Do not pay the Bid Amount in cheques, demand drafts or by cash, money order, postal order or by stock invest;
- 3. Do not send Bid cum Application Forms by post; instead submit the same to the Designated Intermediary only;
- 4. Do not Bid at Cut-off Price (for Bids by QIBs and Non-Institutional Bidders);
- 5. Do not instruct your respective banks to release the funds blocked in the ASBA Account under the ASBA process;
- 6. Do not submit the Bid for an amount more than funds available in your ASBA account;
- 7. Do not submit Bids on plain paper or on incomplete or illegible Bid cum Application Forms or on Bid cum Application Forms in a colour prescribed for another category of a Bidder;
- 8. In case of ASBA Bidders, do not submit more than one ASBA Form ASBA Account;
- 9. If you are an UPI Bidder are using the UPI Mechanism, do not submit more than one Bid cum Application Form for each UPI ID;
- 10. Anchor Investors should not Bid through the ASBA process;
- 11. Do not submit the ASBA Forms to any Designated Intermediary that is not authorised to collect the relevant ASBA Forms or to our Company;
- 12. Do not Bid on a Bid cum Application Form that does not have the stamp of the relevant Designated Intermediary;
- 13. Do not submit the General Index Register (GIR) number instead of the PAN;
- 14. Do not submit incorrect details of the DP ID, Client ID, PAN and UPI ID, if applicable, or provide details for a beneficiary account which is suspended or for which details cannot be verified by the Registrar to the Offer;

- 15. Do not submit a Bid in case you are not eligible to acquire Equity Shares under applicable law or your relevant constitutional documents or otherwise;
- 16. Do not Bid if you are not competent to contract under the Indian Contract Act, 1872 (other than minors having valid depository accounts as per Demographic Details provided by the depository);
- 17. Do not submit a Bid/revise a Bid Amount, with a price less than the Floor Price or higher than the Cap Price;
- 18. Do not submit a Bid using UPI ID, if you are not a UPI Bidder;
- 19. Do not Bid on another Bid cum Application Form or the Anchor Investor Application Form, as the case may be, after you have submitted a Bid to any of the Designated Intermediaries;
- 20. Do not Bid for Equity Shares more than what is specified for each category;
- 21. If you are a QIB, do not submit your Bid after 3 p.m. IST on the QIB Bid/Offer Closing Date;
- 22. Do not fill up the Bid cum Application Form such that the number of Equity Shares Bid for, exceeds the Offer size and/or investment limit or maximum number of the Equity Shares that can be held under applicable laws or regulations or maximum amount permissible under applicable laws or regulations, or under the terms of the Red Herring Prospectus;
- 23. Do not withdraw your Bid or lower the size of your Bid (in terms of quantity of the Equity Shares or the Bid Amount) at any stage, if you are a QIB or a Non-Institutional Bidder. RIBs or Eligible Employees Bidding in the Employee Reservation Portion can revise or withdraw their Bids on or before the Bid/Offer Closing Date;
- 24. Do not submit Bids to a Designated Intermediary at a location other than the Bidding Centres. If you are UPI Bidder and are using UPI Mechanism, do not submit the ASBA Form directly with SCSBs;
- 25. If you are an UPI Bidder which is submitting the ASBA Form with any of the Designated Intermediaries and using your UPI ID for the purpose of blocking of funds, do not use any third party bank account or third party linked bank account UPI ID;
- 26. Do not Bid if you are an OCB;
- 27. UPI Bidders using UPI Mechanism using the incorrect UPI handle or using a bank account of an SCSB and/or mobile applications which is not mentioned in the list provided on the SEBI website is liable to be rejected;
- 28. Do not submit the Bid cum Application Forms to any non-SCSB bank;
- 29. Do not submit a Bid cum Application Form with third party ASBA Bank Account or UPI ID (in case of Bids submitted by UPI Bidder using UPI Mechanism);
- 30. Do not Bid for a Bid Amount exceeding ₹0.20 million (for Bids by Retail Individual Bidders) and ₹0.50 million for Bids by Eligible Employees Bidding in the Employee Reservation Portion (net of Employee Discount);
- 31. Do not link the UPI ID with a bank account maintained with a bank that is not UPI 2.0 certified by the NPCI in case of Bids submitted by UPI Bidders using UPI Mechanism; and
- 32. In case of ASBA Bidders (other than 3 in 1 Bids) Syndicate Members shall ensure that they do not upload any bids above ₹0.50 million.

The Bid cum Application Form is liable to be rejected if the above instructions, as applicable, are not complied with.

## Grounds for technical rejection

In addition to the grounds for rejection of Bids on technical grounds as provided in the GID, Bidders are requested to note that Bids maybe rejected on the following additional technical grounds:

- (a) Bids submitted without instruction to the SCSBs to block the entire Bid Amount;
- (b) Bids which do not contain details of the Bid Amount and the bank account details in the ASBA Form;
- (c) Bids submitted on a plain paper;
- (d) Bids submitted by UPI Bidders through an SCSBs and/or using a mobile application or UPI handle, not listed on the website of SEBI;
- (e) Bids under the UPI Mechanism submitted by UPI Bidders using third-party bank accounts or using a third-party linked bank account UPI ID (subject to availability of information regarding third-party account from Sponsor Bank(s));

- (f) Anchor Investors should submit Anchor Investor Application Form only to the Book Running Lead Managers;
- (g) Do not Bid on another Bid cum Application Form and the Anchor Investor Application Form, as the case may be, after you have submitted a Bid to any of the Designated Intermediary;
- (h) ASBA Form by the UPI Bidders using third party bank accounts or using third party linked bank account UPI IDs;
- (i) ASBA Form submitted to a Designated Intermediary does not bear the stamp of the Designated Intermediary;
- (j) Bids submitted without the signature of the First Bidder or Sole Bidder;
- (k) The ASBA Form not being signed by the account holders, if the account holder is different from the Bidder;
- (l) Bids by persons for whom PAN details have not been verified and whose beneficiary accounts are "suspended for credit" in terms of SEBI circular CIR/MRD/DP/ 22 /2010 dated July 29, 2010;
- (m) GIR number furnished instead of PAN;
- (n) Bids by RIBs with Bid Amount of a value of more than ₹0.20 million;
- (o) Bids by persons who are not eligible to acquire Equity Shares in terms of all applicable laws, rules, regulations, guidelines and approvals;
- (p) Bids accompanied by stock invest, money order, postal order, or cash; and
- (q) Bids uploaded by QIBs after 4.00 pm on the QIB Bid/Offer Closing Date and by Non-Institutional Bidders uploaded after 4.00 p.m. on the Bid/Offer Closing Date, and Bids by RIBs and Eligible Employees uploaded after 5.00 p.m. on the Bid/Offer Closing Date, unless extended by the Stock Exchanges. On Bid/Offer Closing Date, extension of time may be granted by Stock Exchanges only for uploading Bids received RIBs and Eligible Employees under the Employee Reservation Portion, after taking into account the total number of Bids received and as reported by the BRLMs to the Stock Exchanges.

Further, in case of any pre-Offer or post -Offer related issues regarding share certificates/ demat credit/refund orders/unblocking etc., investors can reach out the Company Secretary and Compliance Officer. For further details of the Company Secretary and Compliance Officer, see "General Information" and "Our Management" on pages 64 and 205, respectively.

In case of any delay in unblocking of amounts in the ASBA Accounts (including amounts blocked through the UPI Mechanism) exceeding three Working Days from the Bid/ Offer Closing Date, the Bidder shall be compensated at a uniform rate of ₹100 per day for the entire duration of delay exceeding three Working Days from the Bid/ Offer Closing Date by the intermediary responsible for causing such delay in unblocking. The Book Running Lead Managers shall, in their sole discretion, identify and fix the liability on such intermediary or entity responsible for such delay in unblocking. Further, Bidders shall be entitled to compensation in the manner specified in the SEBI circular no. SEBI/HO/CFD/DIL2/CIR/P/2021/2480/1/M dated March 16, 2021 as amended pursuant to SEBI circular SEBI/HO/CFD/DIL2/P/CIR/2021/570 dated June 2, 2021, the SEBI circular SEBI/HO/CFD/DIL2/CIR/P/2022/51 dated April 20, 2022 in case of delays in resolving investor grievances in relation to blocking/unblocking of funds.

For details of grounds for technical rejections of a Bid cum Application Form, please see the General Information Document.

## Names of entities responsible for finalising the basis of allotment in a fair and proper manner

The authorised employees of the Designated Stock Exchanges, along with the BRLMs and the Registrar, shall ensure that the Basis of Allotment is finalised in a fair and proper manner in accordance with the procedure specified in SEBI ICDR Regulations.

## Method of allotment as may be prescribed by SEBI from time to time

Our Company will not make any allotment in excess of the Equity Shares offered through the Offer through the Red Herring Prospectus and the Prospectus except in case of oversubscription for the purpose of rounding off to make allotment, in consultation with the Designated Stock Exchange. Further, upon oversubscription, an allotment of not more than 1% of the Offer may be made for the purpose of making allotment in minimum lots.

The allotment of Equity Shares to applicants other than to the RIBs, Non-Institutional Bidders and Anchor Investors shall be on a proportionate basis within the respective investor categories and the number of securities allotted shall be rounded off to the nearest integer, subject to minimum allotment being equal to the minimum application size as determined and disclosed. The Allotment of Equity Shares to Anchor Investors shall be on a discretionary basis.

The allocation to each NIB shall not be less than ₹0.20 million, subject to availability of Equity Shares in the Non-Institutional Portion, the Allotment to each Non-Institutional Bidders shall not be less than the minimum application size, subject to the

availability of Equity Shares in the Non-Institutional Portion, and the remaining Equity Shares, if any, shall be allotted on a proportionate basis, in accordance with the conditions specified in the SEBI ICDR Regulations.

Not less than 15% of the Net Offer shall be available for allocation to Non-Institutional Bidders. The Equity Shares available for allocation to Non-Institutional Bidders under the Non-Institutional Portion, shall be subject to the following: (i) one-third of the portion available to Non-Institutional Bidders shall be reserved for applicants with an application size of more than ₹0.20 million and up to ₹1.00 million, and (ii) two-third of the portion available to Non-Institutional Bidders shall be reserved for applicants with an application size of more than ₹1.00 million, provided that the unsubscribed portion in either of the aforementioned sub-categories may be allocated to applicants in the other sub-category of Non-Institutional Bidders. The Allotment to each Non-Institutional Bidders shall not be less than the minimum application size, subject to the availability of Equity Shares in the Non-Institutional Portion, and the remaining Equity Shares, if any, shall be allotted on a proportionate basis, in accordance with the conditions specified in the SEBI ICDR Regulations.

The allotment of Equity Shares to each RIB shall not be less than the minimum bid lot, subject to the availability of shares in RIB category, and the remaining available shares, if any, shall be allotted on a proportionate basis.

## **Payment into Anchor Investor Escrow Accounts**

Our Company and the Selling Shareholder in consultation with the BRLMs will decide the list of Anchor Investors to whom the CAN will be sent, pursuant to which, the details of the Equity Shares allocated to them in their respective names will be notified to such Anchor Investors. For Anchor Investors, the payment instruments for payment into the Anchor Investor Escrow Account should be drawn in favour of:

- (a) In case of resident Anchor Investors: "[●]"
- (b) In case of Non-Resident Anchor Investors: "[•]"

Anchor Investors should note that the escrow mechanism is not prescribed by SEBI and has been established as an arrangement between our Company, the Selling Shareholder, the Syndicate, the Escrow Banks and the Registrar to the Offer to facilitate collections of Bid amounts from Anchor Investors.

### **Pre-Offer Advertisement**

Subject to Section 30 of the Companies Act, our Company shall, after filing the Red Herring Prospectus with the RoC, publish a pre-Offer advertisement, in the form prescribed under the SEBI ICDR Regulations, in all editions of  $[\bullet]$ , an English national daily newspaper, all editions of  $[\bullet]$ , a Hindi national daily newspaper and  $[\bullet]$  editions of  $[\bullet]$ , a Malayalam daily newspaper (Malayalam being the regional language of Kerala, where our Registered Office is located) each with wide circulation.

In the pre-Offer advertisement, we shall state the Bid/ Offer Opening Date and the Bid/ Offer Closing Date. This advertisement, subject to the provisions of Section 30 of the Companies Act, shall be in the format prescribed in Part A of Schedule X of the SEBI ICDR Regulations.

# Allotment advertisement

Our Company, the Book Running Lead Managers and the Registrar shall publish an allotment advertisement before commencement of trading, disclosing the date of commencement of trading in all editions of  $[\bullet]$ , an English national daily newspaper, all editions of  $[\bullet]$ , a Hindi national daily newspaper and  $[\bullet]$  editions of  $[\bullet]$ , a Malayalam daily newspaper (Malayalam being the regional language of Kerala, where our Registered Office is located) each with wide circulation

The information set out above is given for the benefit of the Bidders/applicants. Our Company, the Selling Shareholder, severally and not jointly and the Book Running Lead Managers are not liable for any amendments or modification or changes in applicable laws or regulations, which may occur after the date of this Draft Red Herring Prospectus. Bidders/applicants are advised to make their independent investigations and ensure that the number of Equity Shares Bid for do not exceed the prescribed limits under applicable laws or regulations.

# Signing of the Underwriting Agreement and Filing with the RoC

- (a) Our Company, the Selling Shareholder and the Underwriters intend to enter into an Underwriting Agreement after the finalisation of the Offer Price, but prior to filing of the Prospectus.
- (b) After signing the Underwriting Agreement, a Prospectus will be filed with the RoC in accordance with applicable law. The Prospectus will contain details of the Offer Price, the Anchor Investor Offer Price, the Offer size, and underwriting arrangements and will be complete in all material respects.

# **Depository Arrangements**

The Allotment of the Equity Shares in the Offer shall be only in a dematerialised form, (i.e., not in the form of physical certificates but be fungible and be represented by the statement issued through the electronic mode). For more information, see "Terms of the Offer" on page 367.

## **Undertakings by our Company**

Our Company undertakes the following:

- adequate arrangements shall be made to collect all Bid cum Application Forms submitted by Bidders.
- the complaints received in respect of the Offer shall be attended to by our Company expeditiously and satisfactorily;
- all steps for completion of the necessary formalities for listing and commencement of trading at the Stock Exchanges
  where the Equity Shares are proposed to be listed shall be taken within three Working Days of the Bid/ Offer Closing
  Date or such other period as may be prescribed;
- if Allotment is not made within the prescribed time period under applicable law, the entire subscription amount received will be refunded/unblocked within the time prescribed under applicable law. If there is delay beyond the prescribed time, our Company shall pay interest prescribed under the Companies Act, the SEBI ICDR Regulations and applicable law for the delayed period;
- the funds required for making refunds (to the extent applicable) as per the mode(s) disclosed shall be made available to the Registrar to the Offer by our Company;
- where refunds (to the extent applicable) are made through electronic transfer of funds, a suitable communication shall
  be sent to the unsuccessful Bidder within three Working Days from the Bid/ Offer Closing Date or such other
  prescribed under applicable law, giving details of the bank where refunds shall be credited along with amount and
  expected date of electronic credit of refund;
- Promoters' contribution, if any, shall be brought in advance before the Bid/ Offer Opening Date and the balance, if any, shall be brought in on a pro rata basis before calls are made on the Allottees;
- that if our Company does not proceed with the Offer after the Bid/ Offer Closing Date but prior to Allotment, the reason thereof shall be given as a public notice within two days of the Bid/ Offer Closing Date. The public notice shall be issued in the same newspapers where the pre-Offer advertisements were published. The Stock Exchanges shall be informed promptly;
- that if the Offer is withdrawn after the Bid/ Offer Closing Date, our Company shall be required to file a fresh offer document with SEBI, in the event a decision is taken to proceed with the Offer subsequently; and
- Except for Pre-IPO Placement, no further issue of Equity Shares shall be made till the Equity Shares offered through the Red Herring Prospectus are listed or until the Bid monies are unblocked in ASBA Account/refunded on account of non-listing, under-subscription, etc.

## Undertakings by the Selling Shareholder

Each Selling Shareholder severally and not jointly, in respect of itself as a Selling Shareholder and its portion of the Equity Shares offered by it in the Offer, undertakes the following in respect of itself and its respective portion of the Offered Shares:

- its Offered Shares are eligible for being offered in the Offer for Sale in terms of Regulation 8 of the SEBI ICDR Regulations;
- it shall provide reasonable cooperation to our Company in relation to the Offered Shares, (a) for the completion of the necessary formalities for listing and commencement of trading at the Stock Exchanges, and/ or (b) refund orders (if applicable);
- that it shall provide such reasonable assistance to our Company and the BRLMs in redressal of such investor grievances that pertain to the respective portion of the Offered Shares;
- it shall deposit its portion of Offered Shares in an escrow demat account in accordance with the Share Escrow Agreement;
- it is the legal and beneficial owner of the Offered Shares that such Offered Shares shall be transferred in the Offer, free from liens, charges and encumbrances; and
- it shall not have recourse to the proceeds of the Offer, which shall be held in escrow in its favour, until the final approval for listing and trading of the Equity Shares from the Stock Exchanges where listing is sought has been received.

### **Utilisation of Offer Proceeds**

Our Company and the Selling Shareholder, severally and not jointly, specifically confirm that all monies received out of the Offer shall be credited/transferred to a separate bank account other than the bank account referred to in sub-section (3) of Section 40 of the Companies Act.

Details of all monies utilized out of the Fresh Issue shall be disclosed, and continue to be disclosed till the time any part of the Net Proceeds remains unutilized, under an appropriate separate head in the balance sheet of our Company indicating the purpose for which such monies have been utilized; and

Details of all unutilized monies out of the Fresh Issue, if any shall be disclosed under an appropriate separate head in the balance sheet of our Company indicating the form in which such unutilized monies have been invested.

## **Impersonation**

Attention of the Bidders is specifically drawn to the provisions of sub-section (1) of Section 38 of the Companies Act, 2013 which is reproduced below:

"Any person who -

- (a) makes or abets making of an application in a fictitious name to a company for acquiring, or subscribing for, its securities; or
- (b) makes or abets making of multiple applications to a company in different names or in different combinations of his name or surname for acquiring or subscribing for its securities; or
- (c) otherwise induces directly or indirectly a company to allot, or register any transfer of, securities to him, or to any other person in a fictitious name, shall be liable for action under Section 447."

The liability prescribed under Section 447 of the Companies Act, 2013 for fraud involving an amount of at least ₹1 million or 1% of the turnover of the company, whichever is lower, includes imprisonment for a term which shall not be less than six months extending up to 10 years and fine of an amount not less than the amount involved in the fraud, extending up to three times such amount (provided that where the fraud involves public interest, such term shall not be less than three years.) Further, where the fraud involves an amount less than ₹1.00 million or 1% of the turnover of the company, whichever is lower, and does not involve public interest, any person guilty of such fraud shall be punishable with imprisonment for a term which may extend to five years or with fine which may extend to ₹5.00 million or with both.

### RESTRICTIONS ON FOREIGN OWNERSHIP OF INDIAN SECURITIES

Foreign investment in Indian securities is regulated through the Industrial Policy, 1991 of the Government of India and FEMA. While the Industrial Policy, 1991 prescribes the limits and the conditions subject to which foreign investment can be made in different sectors of the Indian economy, FEMA regulates the precise manner in which such investment may be made. Under the Industrial Policy, unless specifically restricted, foreign investment is freely permitted in all sectors of the Indian economy up to any extent and without any prior approvals, but the foreign investor is required to follow certain prescribed procedures for making such investment. The RBI and the concerned ministries/departments are responsible for granting approval for foreign investment. The Government has from time to time made policy pronouncements on foreign direct investment ("FDI") through press notes and press releases. The DPIIT, issued the Consolidated FDI Policy Circular of 2020 ("FDI Policy"), which, with effect from October 15, 2020, subsumes and supersedes all press notes, press releases, clarifications, circulars issued by the DPIIT, which were in force as on October 15, 2020. Under the FDI Policy, effective from October 15, 2020, issued by the DPIIT including any modifications thereto or substitutions thereof, issued from time to time, 100% FDI up to 100% is permitted in the services sector, under the automatic route, subject to compliance with the specified conditions. The FDI Policy will be valid and remain in force until superseded in totality or in part thereof.

The transfer of shares between an Indian resident and a non-resident does not require the prior approval of the RBI, provided that (i) the activities of the investee company are under the automatic route under the FDI policy and transfer does not attract the provisions of the Takeover Regulations; (ii) the non-resident shareholding is within the sectoral limits under the FDI policy; and (iii) the pricing is in accordance with the guidelines prescribed by the SEBI/RBI.

As per the existing policy of the Government of India, OCBs cannot participate in this Offer.

# Foreign Exchange Laws

The foreign investment in our Company is governed by *inter alia* the FEMA, the FEMA Non-debt Instruments Rules, the FDI Policy issued and amended by way of press notes, and the SEBI FPI Regulations.

In terms of the FEMA Non-debt Instruments Rules, a person resident outside India may make investments into India, subject to certain terms and conditions, and provided that an entity of a country, which shares land border with India or the beneficial owner of an investment into India who is situated in or is a citizen of any such country, shall invest only with government approval.

In terms of the FEMA Non-debt Instruments Rules, for calculating the aggregate holding of FPIs in a company, holding of all registered FPIs shall be included. The aggregate limit for FPI investments shall be the sectoral cap applicable to our Company. In accordance with the FEMA Non-debt Instruments Rules, the total holding by any individual NRI, on a non-repatriation basis, shall not exceed 5% of the total paid-up equity capital on a fully diluted basis or shall not exceed five percent of the paid-up value of each series of debentures or preference shares or share warrants issued by an Indian company and the total holdings of all NRIs and OCIs put together shall not exceed 10% of the total paid-up equity capital on a fully diluted basis or shall not exceed 10% of the paid-up value of each series of debentures or preference shares or share warrant. Provided that the aggregate ceiling of 10% may be raised to 24% if a special resolution to that effect is passed by the general body of the Indian company.

The Equity Shares offered in the Offer have not been and will not be registered under the Securities Act or any state securities laws in the United States, and unless so registered, may not be offered or sold within the United States, except pursuant to an exemption from, or in a transaction not subject to, the registration requirements of the Securities Act and in accordance with any applicable U.S. state securities laws. Accordingly, the Equity Shares are being offered and sold outside the United States in 'offshore transactions' in compliance with Regulation S under the Securities Act and the applicable laws of the jurisdictions where such offers and sales are made.

The Equity Shares have not been and will not be registered, listed or otherwise qualified in any other jurisdiction outside India and may not be offered or sold, and Bids may not be made by persons in any such jurisdiction, except in compliance with the applicable laws of such jurisdiction.

The above information is given for the benefit of the Bidders. Our Company, the Selling Shareholder and the BRLMs are not liable for any amendments or modification or changes in applicable laws or regulations, which may occur after the date of this Draft Red Herring Prospectus. Bidders are advised to make their independent investigations and ensure that the number of Equity Shares Bid for do not exceed the applicable limits under laws or regulations.

### SECTION VIII: DESCRIPTION OF EQUITY SHARES AND TERMS OF THE ARTICLES OF ASSOCIATION

Capitalized terms used in this section have the meanings that have been given to such terms in the Articles of Association of our Company. The Articles of Association of the Company comprise of two parts, Part A and Part B, which parts shall, unless the context otherwise requires, co-exist with each other. Part B contains the provisions of the Shareholders' Agreement. In case of inconsistency between Part A and Part B, the provisions of Part B shall be applicable. However, Part B, shall automatically stand terminated and cease to have any force and effect from the date of filing of the Red Herring Prospectus with the RoC, without any further action by the Company or by the Shareholders.

### PART A

## **Authorised Share Capital**

The authorised share capital of the Company shall be such amount, divided into such class(es), denomination(s) and number of shares in the Company as may from time to time be provided in Clause V of the Memorandum of Association, with power to the Company to increase or reduce such capital and/or the nominal value of the shares forming part thereof from time to time and power to divide share capital into other classes and to attach thereto respectively such preferential, convertible, deferred, qualified, or other special rights, privileges, conditions or restrictions and to consolidate or sub-divide the shares and issue shares of higher or lower denominations and to vary, modify or abrogate the same in such manner as may be determined by or in accordance with these Articles, subject to the provisions of applicable law for the time being in force.

## Allotment on application to be acceptance of shares

Any application signed by or on behalf of an applicant for shares in the Company followed by an allotment of any shares therein, shall be an acceptance of shares within the meaning of these Articles, and every person who thus or otherwise accepts any shares and whose name is on the Register of Members, shall, for the purpose of these Articles, be a Member.

## **Further Issue of Shares**

- (1) Where at any time the Board or the Company, as the case may be, propose to increase the subscribed capital by the issue of further shares then such shares shall be offered, subject to the provisions of section 62 of the Act, and the rules made thereunder:
  - (A) to the persons who, at the date of offer, are holders of Equity Shares of the Company; such offer shall be deemed to include a right exercisable by the person concerned to renounce the shares offered to him or any of them in favour of any other person; or
  - (B) to employees under any scheme of employees' stock option subject to approval of Shareholders of the Company by way of special resolution as per applicable provisions / law and subject to the rules and such other conditions, as may be prescribed under applicable law; or
  - (C) to any person(s), if it is authorised by approval of the Shareholders of the Company by way of special resolution, whether or not those persons include the persons referred to in clause (A) or clause (B) above either for cash or for a consideration other than cash, including by way of preferential offer or private placement, at such price as may be determined in accordance with law, subject to such conditions as may be prescribed under the Act and the rules made thereunder; or
- (2) Nothing in clause (1)(A) shall be deemed:
  - (i) To extend the time within which the offer should be accepted; or
  - (ii) To authorize any person to exercise the right of renunciation for a second time on the ground that the person in whose favour the renunciation was first made has declined to take the shares compromised in the renunciation.
- (3) Nothing in this Article shall apply to the increase of the subscribed capital of the Company caused by the exercise of an option as a term attached to the debentures issued or loans raised by the Company to convert such debentures or loans into shares in the Company or to subscribe for shares of the Company. Provided that the terms of issue of such debentures or loans containing such an option have been approved before the issue of such debentures or the raising of such loans by approval of Shareholders of the Company in a General Meeting as per applicable provision / law.
- (4) Subject to the provisions of the Act and these Articles, the Company may from time to time issue sweat equity shares.

# Company's Lien on Shares/ Debentures

The Company shall subject to applicable law have a first and paramount lien on every share / debenture (not being a fully paid-up share / debenture) registered in the name of each Member (whether solely or jointly with others) and upon the proceeds of sale thereof for all monies (whether presently payable or not) called, or payable at a fixed time, in respect of that share / debenture and no equitable interest in any share shall be created upon the footing and condition that this Article will have full effect.

Provided that the Board may at any time declare any share/ debenture to be wholly or in part exempt from the provisions of this Article.

The fully paid-up shares/ debentures shall be free from all lien and in the case of partly paid-up shares the Company's lien shall be restricted to monies called or payable at a fixed time in respect of such shares/ debentures.

### Issue of certificate

Every Member shall be entitled, without payment, to one or more certificates in marketable lots, for all the shares of each class or denomination registered in their name, or if the Directors so approve (upon paying such fee as the Directors so determine) to several certificates, each for one or more of such shares and the Company shall complete and have ready for delivery such certificates, unless prohibited by any provision of law or any order of court, tribunal or other authority having jurisdiction, within two (2) months from the date of allotment, or within one (1) month of the receipt of application of registration of transfer, transmission, sub division, consolidation or renewal of any of its shares as the case maybe or within such other period as any other legislation for time being in force may provide or within a period of six (6) months from the date of allotment in the case of any allotment of debenture or within such other period as any other legislation for time being in force may provide. In respect of any share or shares held jointly by several persons, the Company shall not be bound to issue more than one (1) certificate, and delivery of a certificate for a share to one of several joint holders shall be sufficient delivery to all such joint holders. The Company may issue several certificates, each for one or more of their shares, upon payment of twenty rupees for each certificate after the first.

Every certificate shall specify the shares to which it relates and the amount paid-up thereon and shall be signed by two (2) Directors or by a Director and the company secretary, wherever the company has appointed a company secretary.

The Company may sub-divide or consolidate the share certificates.

### **Transfer of Shares**

Subject to the provisions of the Act, any transfer of shares shall not pass the right to any dividend declared thereon before the registration of the transfer.

### **Transmission of Shares**

Subject to the provisions of the Act and these Articles, any person becoming entitled to shares in consequence of the death, lunacy, bankruptcy or insolvency of any Members, or by any lawful means other than by a transfer in accordance with these Articles, may with the consent of the Board (which it shall not be under any obligation to give), upon producing such evidence as the Board thinks sufficient, that he sustains the character in respect of which he proposes to act under this Article, or of their title, elect to either be registered themself as holder of the shares or elect to have some person nominated by them and approved by the Board, registered as such holder or to make such transfer of the share as the deceased or insolvent member could have made. If the person so becoming entitled shall elect to be registered as holder of the share themselves, he shall deliver or send to the Company a notice in writing signed by them stating that he so elects. Provided, nevertheless, if such person shall elect to have their nominee registered, he shall testify that election by executing in favour of their nominee an instrument of transfer in accordance with the provision herein contained and until he does so he shall not be freed from any liability in respect of the shares. Further, all limitations, restrictions and provisions of these Articles relating to the right to transfer and the registration of transfer of shares shall be applicable to any such notice or transfer as aforesaid as if the death or insolvency of the Member had not occurred and the notice or transfer were a transfer signed by that Member.

# **Rights on Transmission**

A person becoming entitled to a share by reason of the death or insolvency of the holder shall, subject to the Directors' right to retain such dividends or money, be entitled to the same dividends and other advantages to which he would be entitled if he were the registered holder of the share, except that he shall not, before being registered as a Member in respect of the share, be entitled in respect of it to exercise any right conferred by membership in relation to meetings of the Company.

Provided that the Board may at any time give a notice requiring any such person to elect either to be registered themselves or to transfer the share and if the notice is not complied with within ninety (90) days, the Board may thereafter withhold payment of all dividends, bonus or other monies payable in respect of such share, until the requirements of notice have been complied with

## **Borrowing Powers**

- Subject to the provisions of the Act and these Articles, the Board may from time to time at their discretion raise or (a) borrow or secure the payment of any such sum of money for the purpose of the Company, in such manner and upon such terms and conditions in all respects as they think fit, and in particular, by promissory notes or by receiving deposits and advances with or without security or by the issue of bonds, debentures, perpetual or otherwise, including debentures convertible into shares of this Company or any other company or perpetual annuities and to secure any such money so borrowed, raised or received, mortgage, pledge or charge the whole or any part of the property, assets or revenue of the Company present or future, including its uncalled capital by special assignment or otherwise or to transfer or convey the same absolutely or in trust and to give the lenders powers of sale and other powers as may be expedient and to purchase, redeem or pay off any such securities; provided however, that the monies to be borrowed, together with the money already borrowed by the Company apart from temporary loans (as defined under section 180(1) of the Act) obtained from the Company's bankers in the ordinary course of business shall not, without the sanction of the Company by approval of Shareholders at a General Meeting as per applicable provisions / laws, exceed the aggregate of the paid-up share capital of the Company, its free reserves and securities premium. Provided that every such approval of Shareholders by the Company in General Meeting as per applicable provisions / laws in relation to the exercise of the power to borrow shall specify the total amount up to which monies may be borrowed by the Board of Directors.
- (b) The Directors may by resolution at a meeting of the Board delegate the above power to borrow money otherwise than on debentures to a Committee of Directors or managing Director or to any other person permitted by applicable law, if any, within the limits prescribed.
- (c) To the extent permitted under the applicable law and subject to compliance with the requirements thereof, the Directors shall be empowered to grant loans to such entities at such terms as they may deem to be appropriate and the same shall be in the interests of the Company.
- (d) Any bonds, debentures, debenture-stock or other securities may if permissible under applicable law be issued at a discount, premium or otherwise by the Company and shall with the consent of the Board be issued upon such terms and conditions and in such manner and for such consideration as the Board shall consider to be for the benefit of the Company, and on the condition that they or any part of them may be convertible into Equity Shares of any denomination, and with any privileges and conditions as to the redemption, surrender, drawing, allotment of shares, attending (but not voting) in the General Meeting, appointment of Directors or otherwise. Provided that debentures with rights to allotment of or conversion into Equity Shares shall not be issued except with, the sanction of the Company in General Meeting accorded by way of a special resolution as per applicable provisions / laws.

## **General Meetings**

# **Annual General Meetings**

- (a) The Company shall in each year hold a General Meeting as its Annual General Meeting in addition to any other meeting in that year and not more than fifteen months shall elapse between the dates of two Annual General Meetings.
- (b) An Annual General Meeting of the Company shall be held in accordance with the provisions of the Act and other applicable law.

# **Extraordinary General Meetings**

All General Meetings other than the Annual General Meeting shall be called "Extraordinary General Meeting". Provided that, the Board may, whenever it thinks fit, call an Extraordinary General Meeting.

## Extraordinary Meetings On Requisition

The Board shall, on the requisition of Members, convene an Extraordinary General Meeting of the Company in the circumstances and in the manner provided under the Act.

## Notice For General Meetings

All General Meetings shall be convened by giving not less than clear twenty one (21) days' notice, in such manner as is prescribed under the Act, specifying the place, date and hour of the meeting and a statement of the business proposed to be transacted at such a meeting, in the manner mentioned in the Act. Notice shall be given to all the Members and to such persons as are under the Act and/or these Articles entitled to receive such notice from the Company but any accidental omission to give

notice to or non-receipt of the notice by any Member or other person to whom it should be given shall not invalidate the proceedings of any General Meetings.

The Members may participate in General Meetings through such modes as permitted by applicable laws.

### Shorter Notice Admissible

Upon compliance with the relevant provisions of the Act, an Annual General Meeting may be convened by giving a notice shorter than twenty one (21) days if consent is given in writing or by electronic mode by not less than 95 (ninety five) percent of the Shareholders entitled to vote at that meeting. Any other General Meeting may be convened by giving a notice shorter than twenty one (21) days if consent is given in writing or by electronic mode by not less (i) the majority in number of Shareholders entitled to vote at that meeting and (ii) who represent not less than 95 (ninety five) percent of such part of the paid-up Share Capital of the Company as gives a right to vote at such meeting.

## **Meetings of the Board**

- (a) The Board of Directors shall meet at least once in every three (3) months with a maximum gap of 120 (one hundred and twenty) days between two (2) meetings of the Board for the dispatch of business, adjourn and otherwise regulate its meetings and proceedings as it thinks fit in accordance with the Act, provided that at least four (4) such meetings shall be held in every year. Place of meetings of the Board shall be at a location determined by the Board at its previous meeting, or if no such determination is made, then as determined by the chairman of the Board.
- (b) The chairman may, at any time, and the secretary or such other Officer of the Company as may be authorised in this behalf on the requisition of Director shall at any time summon a meeting of the Board. Notice of at least seven (7) days in writing of every meeting of the Board shall be given to every Director and every alternate Director at their usual address whether in India or abroad, provided always that a meeting may be convened by a shorter notice to transact urgent business subject to the condition that at least one independent Director, if any, shall be present at the meeting and in case of absence of independent Directors from such a meeting of the Board, decisions taken at such a meeting shall be circulated to all the directors and shall be final only on ratification thereof by at least one independent Director, if any.
- (c) The notice of each meeting of the Board shall include (i) the time for the proposed meeting; (ii) the venue for the proposed meeting; and (iii) an agenda setting out the business proposed to be transacted at the meeting.
- (d) To the extent permissible by applicable law, the Directors may participate in a meeting of the Board or any Committee thereof, through electronic mode, that is, by way of video conferencing or by any other audio visual electronic communication facility. The notice of the meeting must inform the Directors regarding the availability of participation through video conferencing. Any Director participating in a meeting through the use of video conferencing shall be counted for the purpose of quorum.

# Quorum

Subject to the provisions of the Act and other applicable law, the quorum for a meeting of the Board shall be one third of its total strength (any fraction contained in that one-third being rounded off as one) or two Directors whichever is higher and the participation of the directors by video conferencing or by other audio visual means shall also be counted for the purposes of quorum.

At any time the number of interested Directors is equal to or exceeds two-thirds of total strength, the number of remaining Directors, that is to say the number of Directors who are not interested, present at the meeting being not less than two, shall be the quorum during such time. The total strength of the Board shall mean the number of Directors actually holding office as Directors on the date of the resolution or meeting, that is to say, the total strength of Board after deducting there from the number of Directors, if any, whose places are vacant at the time. The term 'interested director' means any Director whose presence cannot, by reason of applicable provisions of the Act be counted for the purpose of forming a quorum at meeting of the Board, at the time of the discussion or vote on the concerned matter or resolution.

## **Number of Directors**

Unless otherwise determined by General Meeting, the number of Directors shall not be less than three (3) and not more than fifteen (15), and at least one (1) Director shall be resident of India in the previous year.

Provided that the Company may appoint more than fifteen (15) Directors after taking approval of the Shareholders as per applicable provisions / laws.

The Board shall have an optimum combination of executive and Independent Directors with at least 1(one) woman Director, as may be prescribed by law from time to time.

The first directors of the company shall be: (1) K.P. Paul; (2) Francis Paul; (3) John Paul; and (4) Saju Thomas.

### **Appointment of Directors**

### Additional Directors

Subject to the provisions of the Act, the Board shall have power at any time, and from time to time, to appoint a person as an additional Director, provided the number of the directors and additional directors together shall not at any time exceed the maximum strength fixed for the Board by the Articles. Any such additional Director shall hold office only up to the date of the upcoming Annual General Meeting.

### Alternate Directors

- (a) The Board may, appoint a person, not being a person holding any alternate directorship for any other director in the Company, to act as an alternate Director for a Director during their absence for a period of not less than 3 (three) months from India (hereinafter in this Article called the "Original Director"). No person shall be appointed as an alternate director for an Independent Director unless he is qualified to be appointed as an Independent Director under the provisions of the Act.
- (b) An alternate Director shall not hold office for a period longer than that permissible to the Original Director in whose place he has been appointed and shall vacate the office if and when the Original Director returns to India. If the term of office of the Original Director is determined before he returns to India the automatic re-appointment of retiring directors in default of another appointment shall apply to the Original Director and not to the alternate Director.

Appointment Of Director To Fill A Casual Vacancy

If the office of any Director appointed by the Company in General Meeting is vacated before their term of office expires in the normal course, the resulting casual vacancy may, be filled by the Board of Directors at a meeting of the Board which shall be subsequently approved by Members in the immediate next General Meeting. The Director so appointed shall hold office only up to the date which the director in whose place he is appointed would have held office if it had not been vacated.

#### Vote of Members

Voting Rights of Members

Subject to any rights or restrictions for the time being attached to any class or classes of shares:

- (a) On a show of hands every Member holding Equity Shares and present in person shall have one vote.
- (b) On a poll, every Member holding Equity Shares therein shall have voting rights in proportion to his share in the paid-up equity share capital.
- (c) A Member may exercise his vote at a meeting by electronic means in accordance with the Act and shall vote only once.

## Proxy

Any Member entitled to attend and vote at a General Meeting may do so either personally or through his constituted attorney or through another person as a proxy on his behalf, for that meeting.

# Instrument of Proxy

An instrument appointing a proxy shall be in the form as prescribed under the Act for this purpose. The instrument appointing a proxy shall be in writing under the hand of appointer or of his attorney duly authorized in writing or if appointed by a body corporate either under its common seal or under the hand of its officer or attorney duly authorized in writing by it. Any person whether or not he is a Member of the Company may be appointed as a proxy.

The instrument appointing a proxy and power of attorney or other authority (if any) under which it is signed or a notarized copy of that power or authority must be deposited at the Office of the Company not less than forty eight (48) hours prior to the time fixed for holding the meeting or adjourned meeting at which the person named in the instrument proposes to vote, or, in case of a poll, not less than twenty four (24) hours before the time appointed for the taking of the poll, and in default the instrument of proxy shall not be treated as valid.

## Dividend

Company in General Meeting may Declare Dividend

The Company in General Meeting may declare dividends, but no dividend shall exceed the amount recommended by the Board.

### Interim Dividends

Subject to the provisions of the Act, the Board may from time to time pay to the members such interim dividends of such amount on such class of shares and at such times as it may think fit and as appear to it to be justified by the profits of the company.

Dividends to be Apportioned

All dividends shall be apportioned and paid proportionately to the amounts paid or credited as paid on the shares during any portion or portions of the period in respect of which the dividend is paid; but if any share is issued on terms providing that it shall rank for dividend as from a particular date such share shall rank for dividend accordingly.

Dividends not to bear interest

No dividends shall bear interest against the Company.

Right to Dividend and Unpaid or Unclaimed Dividend

- (a) Where capital is paid in advance of calls, such capital, whilst carrying interest, shall not confer a right to dividend or to participate in the profits.
- (b) Where the Company has declared a dividend but which has not been paid or claimed within thirty (30) days from the date of declaration, the Company shall within seven (7) days from the date of expiry of the said period of thirty (30) days, transfer the total amount of dividend which remains unpaid or unclaimed within the said period of thirty (30) days, to a special account to be opened by the Company in that behalf in any scheduled bank to be called "Unpaid Dividend Account of India Pesticides Limited".
- (c) Any money transferred to the unpaid dividend account of the Company which remains unpaid or unclaimed for a period of seven (7) years from the date of such transfer, shall be transferred by the Company to the fund known as Investor Education and Protection Fund established under the Act.
- (d) No unclaimed or unpaid dividend shall be forfeited by the Board before the claim becomes barred by law.
- (e) All other provisions under the Act will be complied with in relation to the unpaid or unclaimed dividend.

# Winding Up

Subject to the applicable provisions of the Act-

- (a) If the Company shall be wound up, the liquidator may, with the sanction of a Special Resolution of the Company and any other sanction required by the Act, divide amongst the members, in specie or kind, the whole or any part of the assets of the Company, whether they shall consist of property of the same kind or not.
- (b) For the purpose aforesaid, the liquidator may set such value as he deems fair upon any property to be divided as aforesaid and may determine how such division shall be carried out as between the Members or different classes of Members.
- (c) The liquidator may, with the like sanction, vest the whole or any part of such assets in trustees upon such trusts for the benefit of the contributories if he considers necessary, but so that no member shall be compelled to accept any shares or other securities whereon there is any liability.
- (d) Any person who is or has been a Director or manager, whose liability is unlimited under the Act, shall, in addition to his liability, if any, to contribute as an ordinary member, be liable to make a further contribution as if he were at the commencement of winding up, a member of an unlimited company, in accordance with the provisions of the Act.

## **Indemnity**

Director's and Others' Right to Indemnity

Subject to the provisions of the Act, every Director and Officer of the Company shall be indemnified by the Company against any liability incurred by him in defending any proceedings, whether civil or criminal, in which judgment is given in his favour or in which he is acquitted or in which relief is granted to him by the court or the tribunal. Provided, however, that such indemnification shall not apply in respect of any cost or loss or expenses to the extent it is finally judicially determined to have resulted from the negligence, willful misconduct or bad faith acts or omissions of such Director.

Insurance

The Company may take and maintain any insurance as the Board may think fit on behalf of its present and/or former directors and key managerial personnel for indemnifying all or any of them against any liability for any acts in relation to the Company for which they may be liable but have acted honestly and reasonably.

## PART B

Part B of the Articles of Association of the Company provides for the rights and obligation of the parties to the Shareholders' Agreement.

In case of inconsistency between Part A and Part B, the provisions of Part B shall be applicable. However, Part B, shall automatically stand terminated and cease to have any force and effect from the date of filing of the Red Herring Prospectus with the RoC, without any further action by the Company or by the Shareholders.

## SECTION IX: OTHER INFORMATION

## MATERIAL CONTRACTS AND DOCUMENTS FOR INSPECTION

The following documents and contracts (not being contracts entered into in the ordinary course of business carried on by our Company) which are, or may be deemed material, have been entered or to be entered into by our Company. These contracts, copies of which will be attached to the copy of the Red Herring Prospectus filed with the RoC, and also the documents for inspection referred to hereunder may be inspected at our Registered and Corporate Office, from 10.00 a.m. to 5.00 p.m. IST on Working Days and at www.popularmaruti.com/investor-relations/governance/material-contracts-and-documents-for-inspection/ from the date of the Red Herring Prospectus until the Bid/ Offer Closing Date (except for such documents or agreements executed after the Bid/ Offer Closing Date).

# A. Material contracts for the Offer

- a) Offer Agreement dated September 28, 2023 between our Company, the Selling Shareholder and the BRLMs.
- b) Registrar Agreement dated September 28, 2023 between our Company, the Selling Shareholder and the Registrar to the Offer.
- c) Cash Escrow and Sponsor Banks Agreement dated [●] between our Company, the Selling Shareholder, the Registrar to the Offer, the BRLMs, the Syndicate Members, the Escrow Collection Bank(s), Sponsor Banks, Public Offer Account Bank and the Refund Bank(s).
- d) Share Escrow Agreement dated [●] between our Company, the Selling Shareholder and the Share Escrow Agent.
- e) Syndicate Agreement dated [●] between our Company, the Selling Shareholder, the BRLMs, the Syndicate Members and the Registrar to the Offer.
- f) Monitoring agency agreement dated [●] between our Company and the Monitoring Agency.
- g) Underwriting Agreement dated [●] between our Company, the Selling Shareholder and the Underwriters.

### B. Material documents

- a) Certified copies of updated MoA and AoA, updated from time to time.
- b) Certificate of incorporation dated July 5, 1983 issued to our Company, under the name Popular Vehicles and Services Limited by the RoC.
- c) Certificate of commencement of business dated July 14, 1983.
- d) Fresh certificate of incorporation dated March 24, 2015 issued by the RoC, consequent upon change from Popular Vehicles and Services Limited to Popular Vehicles and Services Private Limited, pursuant to conversion to a public limited company.
- e) Fresh certificate of incorporation dated July 10, 2018 issued by the RoC, consequent upon change from Popular Vehicles and Services Private Limited to Popular Vehicles and Services Limited, pursuant to conversion to a private limited company.
- f) Resolutions of the Board of Directors dated August 14, 2023 and August 31, 2023 authorising the Offer and other related matters.
- g) Resolutions of Board of Directors dated August 14, 2023 and September 28, 2023 taking on record the approval for the Offer for Sale by the Selling Shareholder.
- h) Shareholders' resolution dated August 21, 2023 and September 8, 2023, in relation to the Fresh Issue and other related matters.
- i) Resolution of the Board of Directors dated September 28, 2023 approving this Draft Red Herring Prospectus.
- j) Consent letter dated September 28, 2023 from Selling Shareholder for participation in the Offer for Sale.
- k) Resolution of the board of directors of the Selling Shareholder dated September 22, 2023 authorizing participation in the Offer for Sale.
- l) Share transfer agreement dated February 4, 2023, entered into between John K. Paul, Francis K. Paul, Naveen Philip and our Company.

- m) Agreement for Sale of Undertaking on an as-is where-is slump sale basis between Provincial Trucking Private Limited and Prabal Motors Private Limited.
- n) Agreement for Sale of Undertaking on an as-is where-is slump sale basis between Malayalam Automobiles Private Limited and Vision Motor Private Limited.
- Agreement pursuant to slump sale between Prerana Motors Private Limited and Popular Auto Dealers Private Limited.
- p) Scheme of Arrangement between Prabal Motors Private Limited and Popular Kuttukaran Cars Private Limited as approved by the National Company Law Tribunal, Chennai.
- q) Earmarking agreement (along with the schedules and annexures thereto) dated November 30, 2015 entered into amongst our Company, Promoters, BanyanTree and Axis Trustee Services Limited, as amended by the amendment agreement to the Earmarking Agreement dated September 28, 2023.
- r) Shareholders agreement dated October 13, 2015 entered into amongst our Company, Promoters and BanyanTree, as amended by the deed of amendment executed on November 30, 2015 and letter dated September 5, 2018, between our Company, John K. Paul, Francis K. Paul, Naveen Philip and BanyanTree.
- s) Waiver cum Termination Agreement dated September 15, 2023 entered into amongst our Company, John K. Paul, Francis K. Paul, Naveen Philip and BanyanTree.
- t) Brand license agreement dated November 1, 2015, entered into between Kuttukaran Trading Ventures and our Company.
- u) Deed of assignment dated February 21, 2022, entered into between Regiis Cars Private Limited and PAWL.
- v) Memorandum of Understanding to take over the Maruti Outlets on rental basis between our Company, Hercules Automobiles International Private Limited and Hercules Hospitalities Private Limited.
- w) CRISIL consent letter dated September 27, 2023 for the CRISIL Report.
- x) The report titled "An assessment of the automobile dealership industry in India" dated September, 2023 prepared by CRISIL, which has been commissioned by and paid for by our Company pursuant to an engagement letter with CRISIL dated July 24, 2023, exclusively for the purposes of the Offer.
- y) The examination reports of the Statutory Auditor, on our Company's restated consolidated financial statements dated September 28, 2023 included in this Draft Red Herring Prospectus.
- z) The examination report of the Independent Chartered Accountant, on our Company's Pro Forma Financial Information dated September 28, 2023 included in this Draft Red Herring Prospectus.
- aa) The statement of special tax benefits dated September 28, 2023 from the Statutory Auditors.
- bb) Copies of annual reports of our Company for the last three Financial Years.
- cc) Consent of the Directors, the BRLMs, the Syndicate Members, Domestic Legal Counsel to our Company, Registrar to the Offer, Escrow Collection Bank(s), Public Offer Account Bank(s), Refund Bank(s), Sponsor Bank(s), Monitoring Agency, Bankers to our Company, Company Secretary and Compliance Officer as referred to in their specific capacities.
- dd) Certificate dated September 28, 2023 issued by R.G.N. Price & Co., Chartered Accountants certifying the KPIs of the Company.
- ee) Resolution dated September 28, 2023 passed by the Audit Committee approving the KPIs for disclosure.
- Consent dated September 28, 2023 of our Statutory Auditor, namely, B S R & Associates LLP, Chartered Accountants, holding a valid peer review certificate from ICAI, to: (i) include their name in this Draft Red Herring Prospectus; (ii) include examination reports dated September 28, 2023 and September 28, 2023 on the Restated Financial Information and the statement of special tax benefits in this Draft Red Herring Prospectus, respectively; and (iii) be named as an "Expert" as defined under Section 2(38) of the Companies Act, 2013 to the extent and in their capacity as the Statutory Auditor of our Company and in respect of (a) their examination reports on the Restated Financial Information dated September 28, 2023; and (b) the statement of special tax benefits dated September 28, 2023 included in this Draft Red Herring Prospectus.
- gg) Consent dated September 28, 2023 of our Independent Chartered Accountant, namely, R.G.N. Price & Co., Chartered Accountants to: (i) include examination report dated September 28, 2023 on the Pro Forma Financial Information and read with selected explanatory notes thereon; and (ii) be named as an "Expert" as

defined under Section 2(38) of the Companies Act, 2013 to the extent and in their capacity as the Independent Chartered Accountant of our Company.

- hh) Due Diligence Certificate dated September 28, 2023 addressed to SEBI from the BRLMs.
- ii) In-principle listing approvals dated [●] and [●], issued by BSE and NSE, respectively.
- jj) Tripartite agreement dated August 14, 2018 between our Company, NSDL and the Registrar to the Offer.
- kk) Tripartite agreement dated August 24, 2018 between our Company, CDSL and the Registrar to the Offer.
- ll) SEBI final observation letter dated [●].

Any of the contracts or documents mentioned in this Draft Red Herring Prospectus may be amended or modified at any time if so required in the interest of our Company or if required by the other parties, without reference to the shareholders subject to compliance of the provisions contained in the Companies Act and other relevant statutes.

I hereby confirm, certify and declare that all relevant provisions of the Companies Act and the rules, guidelines/ regulations issued by the Government of India or the rules, guidelines/ regulations issued by the SEBI, established under Section 3 of the SEBI Act, as the case may be, have been complied with and no statement, disclosure and undertaking made in this Draft Red Herring Prospectus is contrary to the provisions of the Companies Act, the SCRA, the SCRR, the SEBI Act, each as amended or rules made or guidelines or regulations issued there under, as the case may be. I further certify that all statements, disclosures and undertakings made in this Draft Red Herring Prospectus are true and correct.

## Signed by the Director of our Company

\_\_\_\_\_

Jacob Kurian

Chairman and Non-Executive Independent Director

Place: Bangalore

I hereby confirm, certify and declare that all relevant provisions of the Companies Act and the rules, guidelines/ regulations issued by the Government of India or the rules, guidelines/ regulations issued by the SEBI, established under Section 3 of the SEBI Act, as the case may be, have been complied with and no statement, disclosure and undertaking made in this Draft Red Herring Prospectus is contrary to the provisions of the Companies Act, the SCRA, the SCRR, the SEBI Act, each as amended or rules made or guidelines or regulations issued there under, as the case may be. I further certify that all statements, disclosures and undertakings made in this Draft Red Herring Prospectus are true and correct.

# Signed by the Director of our Company

John K. Paul

Place: Kochi

Whole-time Director

I hereby confirm, certify and declare that all relevant provisions of the Companies Act and the rules, guidelines/ regulations issued by the Government of India or the rules, guidelines/ regulations issued by the SEBI, established under Section 3 of the SEBI Act, as the case may be, have been complied with and no statement, disclosure and undertaking made in this Draft Red Herring Prospectus is contrary to the provisions of the Companies Act, the SCRA, the SCRR, the SEBI Act, each as amended or rules made or guidelines or regulations issued there under, as the case may be. I further certify that all statements, disclosures and undertakings made in this Draft Red Herring Prospectus are true and correct.

## Signed by the Director of our Company

Francis K. Paul
Whole-time Director

Place: Kochi

I hereby confirm, certify and declare that all relevant provisions of the Companies Act and the rules, guidelines/ regulations issued by the Government of India or the rules, guidelines/ regulations issued by the SEBI, established under Section 3 of the SEBI Act, as the case may be, have been complied with and no statement, disclosure and undertaking made in this Draft Red Herring Prospectus is contrary to the provisions of the Companies Act, the SCRA, the SCRR, the SEBI Act, each as amended or rules made or guidelines or regulations issued there under, as the case may be. I further certify that all statements, disclosures and undertakings made in this Draft Red Herring Prospectus are true and correct.

# Signed by the Director of our Company

Naveen Philip
Managing Director

Place: Kochi

I hereby confirm, certify and declare that all relevant provisions of the Companies Act and the rules, guidelines/ regulations issued by the Government of India or the rules, guidelines/regulations issued by the SEBI, established under Section 3 of the SEBI Act, as the case may be, have been complied with and no statement, disclosure and undertaking made in this Draft Red Herring Prospectus is contrary to the provisions of the Companies Act, the SCRA, the SCRR, the SEBI Act, each as amended or rules made or guidelines or regulations issued there under, as the case may be. I further certify that all statements, disclosures and undertakings made in this Draft Red Herring Prospectus are true and correct.

# Signed by the Director of our Company

Preeti Reddy

Non-Executive Independent Director

Place: New Delhi

I hereby confirm, certify and declare that all relevant provisions of the Companies Act and the rules, guidelines/ regulations issued by the Government of India or the rules, guidelines/ regulations issued by the SEBI, established under Section 3 of the SEBI Act, as the case may be, have been complied with and no statement, disclosure and undertaking made in this Draft Red Herring Prospectus is contrary to the provisions of the Companies Act, the SCRA, the SCRR, the SEBI Act, each as amended or rules made or guidelines or regulations issued there under, as the case may be. I further certify that all statements, disclosures and undertakings made in this Draft Red Herring Prospectus are true and correct.

# Signed by the Director of our Company

Canna Iasanh

George Joseph
Non-Executive Independent Director

Place: Idukki

I hereby confirm, certify and declare that all relevant provisions of the Companies Act and the rules, guidelines/ regulations issued by the Government of India or the rules, guidelines/ regulations issued by the SEBI, established under Section 3 of the SEBI Act, as the case may be, have been complied with and no statement, disclosure and undertaking made in this Draft Red Herring Prospectus is contrary to the provisions of the Companies Act, the SCRA, the SCRR, the SEBI Act, each as amended or rules made or guidelines or regulations issued there under, as the case may be. I further certify that all statements, disclosures and undertakings made in this Draft Red Herring Prospectus are true and correct.

## Signed by the Director of our Company

Rakesh Kumar Bhutoria
Non- Executive Nominee Director

Place: Mumbai

I hereby confirm, certify and declare that all relevant provisions of the Companies Act and the rules, guidelines/ regulations issued by the Government of India or the rules, guidelines/ regulations issued by the SEBI, established under Section 3 of the SEBI Act, as the case may be, have been complied with and no statement, disclosure and undertaking made in this Draft Red Herring Prospectus is contrary to the provisions of the Companies Act, the SCRA, the SCRR, the SEBI Act, each as amended or rules made or guidelines or regulations issued there under, as the case may be. I further certify that all statements, disclosures and undertakings made in this Draft Red Herring Prospectus are true and correct.

# Signed by the Chief Financial Officer of our Company

John Verghese Group Chief Financial Officer

Place: Kochi

## DECLARATION BY SELLING SHAREHOLDER

We, BanyanTree Growth Capital II, LLC, hereby confirm, certify and declare that all statements, disclosures and undertakings specifically made, confirmed or undertaken by us in this Draft Red Herring Prospectus about or in relation to us, as a Selling Shareholder and our portion of the Offered Shares, are true and correct. We assume no responsibility, for any other statements, disclosures and undertakings including, any of the statements, disclosures and undertakings made or confirmed by or relating to the Company or any other person(s) in this Draft Red Herring Prospectus.

Signed for and on behalf of BanyanTree Growth Capital II, LLC

Authorised Signatory: Rajiv Barnard

Place: Mauritius